

Gender recognition certificate statistics October to December 2011

Ministry of Justice Statistics bulletin

Published 29 March 2012

Introduction

This bulletin presents summary statistics on Gender Recognition Certificates applied for and granted by HM Courts and Tribunals Service's Gender Recognition Panel during the quarter **October to December of 2011**, along with quarterly data back to July 2009.

Under United Kingdom law, individuals are considered by the State to be of the gender – either male or female – that is recorded on their birth certificate. The Gender Recognition Act 2004, which came into effect on 4 April 2005, enables transsexual people to apply to the Gender Recognition Panel (GRP) to receive a Gender Recognition Certificate. Successful applicants are considered legally to be of their acquired gender. Such individuals are entitled to all the rights appropriate to a person of their acquired gender, including the right to marry someone of the opposite legal gender, form a civil partnership with someone of the same legal gender, and to retire and receive state pension at an age appropriate to their acquired gender. A person whose birth was registered in the UK is able to obtain a new birth certificate showing their recognised legal gender.

The GRP was established under the Gender Recognition Act 2004. Its function is to assess applications from transsexual people seeking to obtain a Gender Recognition Certificate. Information on the criteria for gender recognition against which the GRP assesses applications can be found in the Explanatory Notes section at the end of this report.

The GRP is comprised of judicially trained legal and medical members. The panel sit in private and consider the documentary evidence supplied by the applicant in support of their application. If a person is successful in their application to the GRP, they will be issued with a full Gender Recognition Certificate, and that person's gender will become, for all purposes, their acquired gender.

More information about the gender recognition process and the work of the GRP can be found on the Ministry of Justice website at

www.justice.gov.uk/tribunals/gender-recognition-panel.

Quarterly figures on the workload of all the tribunals run by HM Courts and Tribunals Service are published in the statistical bulletin "Tribunals Statistics Quarterly", which is available from the Ministry of Justice website at

www.justice.gov.uk/statistics/tribunals/quarterly.

If you have any feedback, questions or requests for further information about this statistical bulletin, please direct them to the appropriate contact given at the end of this report.

Executive summary

In the quarter October to December of 2011, a total of 78 applications for gender recognition were received by the Gender Recognition Panel (GRP).

Some 89 applications were dealt with by the GRP during the quarter October to December 2011. A full Gender Recognition Certificate was issued in 78 cases, of which 55 were to individuals who were registered male at birth, and 23 to individuals who were registered female at birth. Four cases were granted an interim Gender Recognition Certificate, with 4 applications refused.

The certificates granted included to 20 applicants born in the years 1980 onwards, 19 applicants born in 1960-1969 and 17 applicants born in 1950-1959.

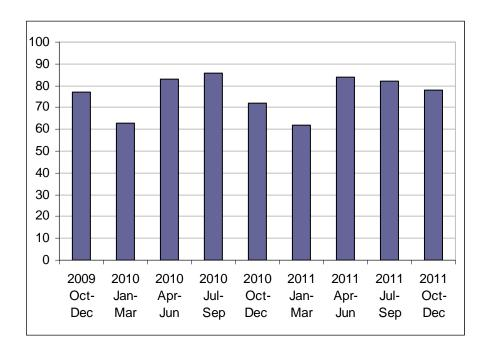
Commentary

Applications received (Table 1)

A total of 78 applications were received by the Gender Recognition Panel (GRP) in the quarter October to December of 2011. Overall the number of applications has followed a broadly flat trend over the past two years (see Figure A).

Of the 78 applications in the quarter, 76 were "standard track" applications, meaning that they were due to follow the standard gender recognition application process. A further 2 were "overseas track" applications, meaning that they were from people who were applying on the basis that they had been recognised in their acquired gender overseas.

Figure A: Applications received by the Gender Recognition Panel, by quarter, October 2009 to December 2011



Initial outcome of applications (Table 2)

A total of 89 applications were dealt with by the GRP during the period October to December 2011, meaning that either a decision had been taken by the GRP to grant or to refuse a Gender Recognition Certificate, or the applicant withdrew their application.

A full Gender Recognition Certificate was granted in 78 cases (88 per cent of the total), meaning that the person was judged by the GRP to have satisfied the criteria for legal recognition in their acquired gender.

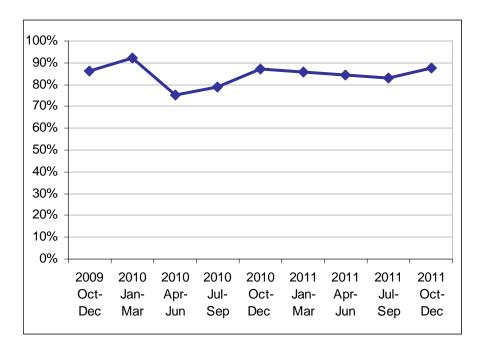
There were 4 cases where an interim Gender Recognition Certificate was granted, which meant that the application was successful but the applicant

was married or in a civil partnership at the time. In such instances, a full Gender Recognition Certificate will be issued when the marriage or civil partnership has ended (although the full certificates which are issued subsequent to an earlier interim certificate are not included within the statistics for full Gender Recognition Certificates, which relate to those issued by the GRP in the first instance).

A further 4 applications were refused during October to December 2011, while 3 applications were withdrawn.

Table 2 now shows separately the outcome of "standard track" and "overseas track" applications.

Figure B: Proportion of applications dealt with where a full Gender Recognition Certificate was granted, by quarter, October 2009 to December 2011



At the end of the quarter, a total of 76 applications were in progress awaiting final resolution.

Gender Recognition Certificates granted – demographic statistics (Table 3)

As noted above, some 78 full Gender Recognition Certificates were granted during the period October to December 2011.

Of these, 55 certificates were granted to individuals who were registered male at birth (who thus legally became female as a result), while 23 were granted to individuals who were registered female at birth.

As in previous quarters, full Gender Recognition Certificates were granted to applicants of a range of ages. Certificates granted included to 20 applicants

born in the years from 1980 onwards, 19 applicants born in 1960-1969, and 17 applicants born in 1950-1959.

Figure C: Full Gender Recognition Certificates granted during October-December 2011, by gender at birth and year of birth

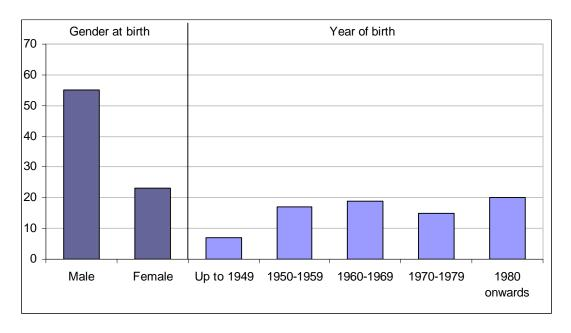


Table 1: Applications received by the Gender Recognition Panel, July 2009 to December 2011

	Total	By track			
Time period	applications received	Standard track (1)	Overseas track (2)		
Year					
2010-11	303	284	19		
Quarter					
2009 Jul-Sep	70	68	2		
2009 Oct-Dec	77	72	5		
2010 Jan-Mar	63	60	3		
2010 Apr-Jun	83	75	8		
2010 Jul-Sep	86	82	4		
2010 Oct-Dec	72	67	5		
2011 Jan-Mar	62	60	2		
2011 Apr-Jun	84	82	2		
2011 Jul-Sep	82	78	4		
2011 Oct-Dec	78	76	2		
Latest 3 months					
Oct-11	25	24	1		
Nov-11	32	31	1		
Dec-11	21	21	0		

^{(1) &}quot;Standard track" applications are those submitted under the standard application process, on the basis of living permanently in the acquired gender.

^{(2) &}quot;Overseas track" applications are those submitted under the overseas application process, on the basis of having changed gender under the law of an approved country or territory outside the United Kingdom.

Table 2: Applications dealt with by the Gender Recognition Panel, July 2009 to December 2011

Time period	Applications dealt with		Outcome of standard track applications (1)				Outcome of overseas track applications (2)				Total	
	Total	Standard track (1)	Overseas track (2)	Full GRC Ir granted	nterim GRC granted	Refused	Application withdrawn	Full GRC In granted	terim GRC granted	Refused	Application p	applications pending at end of period
Year												
2010-11	316	296	20	251	16	23	6	9	0	5	6	78
Quarter												
2009 Jul-Sep	72	70	2	59	5	3	3	1	0	1	0	81
2009 Oct-Dec	79	77	2	67	5	5	0	1	0	1	0	79
2010 Jan-Mar	51	48	3	44	3	1	0	3	0	0	0	91
2010 Apr-Jun	61	60	1	46	7	5	2	0	0	1	0	113
2010 Jul-Sep	80	73	7	62	0	8	3	1	0	0	6	119
2010 Oct-Dec	85	81	4	74	5	2	0	0	0	4	0	106
2011 Jan-Mar	90	82	8	69	4	8	1	8	0	0	0	78
2011 Apr-Jun	58	54	4	49	3	1	1	0	0	4	0	104
2011 Jul-Sep	99	95	4	78	1	11	5	4	0	0	0	87
2011 Oct-Dec	89	86	3	76	4	4	2	2	0	0	1	76
Latest 3 months												
Oct-11	38	36	2	35	0	1	0	1	0	0	1	74
Nov-11	25	24	1	19	4	0	1	1	0	0	0	81
Dec-11	26	26	0	22	0	3	1	0	0	0	0	76

^{(1) &}quot;Standard track" applications are those submitted under the standard application process, on the basis of living permanently in the acquired gender.

^{(2) &}quot;Overseas track" applications are those submitted under the overseas application process, on the basis of having changed gender under the law of an approved country or territory outside the United Kingdom.

Table 3: Gender at birth and year of birth for full Gender Recognition Certificates granted, by quarter, July 2009 to December 2011

Time period	Total full GRCs granted	Gender at birth		Year of birth					
		Male	Female	Up to 1949	1950-1959	1960-1969	1970-1979	1980 onwards	
Year									
2010-11	260	186	74	27	63	69	50	51	
Quarter									
2009 Jul-Sep	60	45	15	8	15	8	18	11	
2009 Oct-Dec	68	58	10	10	14	21	16	7	
2010 Jan-Mar	47	35	12	9	13	14	4	7	
2010 Apr-Jun	46	36	10	6	12	19	3	6	
2010 Jul-Sep	63	42	21	7	20	14	10	12	
2010 Oct-Dec	74	55	19	7	11	19	20	17	
2011 Jan-Mar	77	53	24	7	20	17	17	16	
2011 Apr-Jun	49	38	11	2	18	12	12	5	
2011 Jul-Sep	82	69	13	6	24	18	20	14	
2011 Oct-Dec	78	55	23	7	17	19	15	20	

Explanatory notes

- The statistics in this bulletin relate to applications to, and decisions made by, the Gender Recognition Panel (GRP) in the quarter October to December of 2011. They are published by the Ministry of Justice, with assistance from officials at the GRP. This is the sixth edition in this series.
- 2. Under UK law, individuals are considered by the State to be of the gender either male or female that is recorded on their birth certificate. The Gender Recognition Act 2004, which came into effect on 4 April 2005, enables transsexual people to apply to the GRP to receive a Gender Recognition Certificate. Successful applicants who are issued with a certificate are considered legally to be of their acquired gender. Such individuals are entitled to all the rights appropriate to a person of their acquired gender, including the right to marry someone of the opposite legal gender, form a civil partnership with someone of the same legal gender, and to receive state pension at an age appropriate to their acquired gender. A person whose birth was registered in the UK is able to obtain a new birth certificate showing their recognised legal gender.
- 3. An application for a Gender Recognition Certificate requires applicants to demonstrate that:
 - They have, or have had, gender dysphoria.
 - They have lived fully for the last two years in their acquired gender.
 - They intend to live permanently in their acquired gender.

The overseas process requires applicants to demonstrate that they have been legally recognised in their acquired gender in a country or territory that is listed in the Gender Recognition (Approved Countries and Territories) Order 2005. The list is available on the Ministry of Justice website (www.justice.gov.uk/tribunals/gender-recognition-panel/overseas-application-process). Under all circumstances, an applicant must also prove that they are at least 18 years of age.

- 4. A full Gender Recognition Certificate issued by the GRP shows that a person has satisfied the criteria for legal recognition in the acquired gender. It is issued to a successful applicant if he or she is not married or in a civil partnership. From the date of issue, the holder's gender becomes the acquired gender for all purposes.
- 5. An interim Gender Recognition Certificate is issued to a successful applicant if he or she is married or in a civil partnership at the time of the application. The interim certificate is issued to allow the applicant and his or her spouse or civil partner to end their marriage or civil partnership easily. It has no legal significance beyond this use. When the marriage or civil partnership is ended, a full Gender Recognition Certificate will be issued to the successful applicant. Please note, however, that the

statistics for full certificates issued presented in this bulletin do not count those issued subsequent to an earlier interim certificate; the statistics relate to those full certificates which are issued in the *first* instance.

6. The Gender Recognition Panel is part of Her Majesty's Courts and Tribunals Service, which is an executive agency of the Ministry of Justice, and provides administrative support for the tribunals' judiciary who hear cases and decide appeals. More information about the work of HM Courts and Tribunals Service can be found on the Ministry of Justice website at www.justice.gov.uk/about/hmcts.

Contact points for further information

Press enquiries on the contents of this bulletin should be directed to the HM Courts and Tribunals Service press office:

Tel: 020 3334 6510

Queries regarding the work of the Gender Recognition Panel should be directed to:

GRP PO Box 9300 Leicester LE1 8DJ

Tel: 0845 355 5155

Email: grpenquiries@hmcts.gsi.gov.uk

Other enquiries about these statistics should be directed to:

Justice Statistics Analytical Services division Ministry of Justice 7th Floor 102 Petty France London SW1H 9AJ

Tel: 020 3334 3737

Email: statistics.enquiries@justice.gsi.gov.uk

General enquiries about the statistical work of the Ministry of Justice can be e-mailed to: statistics.enquiries@justice.gsi.gov.uk

General information about the official statistics system of the UK is available from www.statistics.gov.uk