

UK Armed Forces Monthly Personnel Report



1 November 2012

Statistical release

Published: 20 December 2012

Contents	i	Page
Commen	tary	1
Full Time	UK Armed Forces strength	
Table 1	Trained strengths and requirements	4
Graph 1.1	Naval Service: Trained strength and requirement	5
Graph 1.2	Army: Trained strength and requirement	5
Graph 1.3	Royal Air Force: Trained strength and requirement	5
Table 2	Full time trained and untrained personnel strength	6
UK Regu	lar Forces intake and outflow	,
Table 3	Intake and Outflow	7
Graph 3.1	Naval Service: Intake and outflow	8
Graph 3.2	Army: Intake and outflow	8
Graph 3.3	Royal Air Forces: Intake and outflow	8
Voluntary	y Outflow	
Table 4	Voluntary Outflow from trained UK Regular Forces	9
Graph 4.1	Naval Service: Voluntary Outflow	10
Graph 4.2	Army: Voluntary Outflow	10
Graph 4.3	Royal Air Force: Voluntary Outflow	10
Glossarv		11

Release notes:

DASA undertook a major review of all Armed Forces personnel data from the Joint Personnel Administration system. Some figures for the period 1 May 2009 to 1 October 2011 will not match those published prior to 12 December 2012. Please refer to Page 3 for more details.

This is a monthly publication of the strength, intake and outflow of UK Regular and Non-Regular Forces broken down by training indicator. It complements the UK Armed Forces Quarterly Personnel Report by providing higher-level figures on strength, intake and outflow for the UK Armed Forces.

The tables provide information about the patterns of change in the composition of the UK's Armed Forces for the four most recent months. The three most recent financial years are also presented to provide context. The graphs that accompany tables extend the timeseries to provide a monthly picture of the longer term patterns.

Armed Forces Personnel Key Points and Trends

- The full time trained strength of the UK Armed Forces was 165,170 at 1 November 2012. This was a 1.6% deficit against the requirement of 167,900.
- Intake into the UK Regular Forces was 14,590 in the 12 months to 31 October 2012; a decrease of 1.4% compared with the 12 months to 31 March 2012.
- Outflow from the UK Regular Forces was 22,830 in the 12 months to 31 October 2012; an increase of 6.8% compared with the 12 months to 31 March 2012.
- In the 12 months to 31 October 2012; 2,660 personnel had left the UK Regular Armed Forces under the Armed Forces Redundancy Programme.

Further Information: DASA Tri Service Tel: 020-780-78896 Email: dasa-quad-enquiries@mod.uk

General Public Enquiries: www.dasa.mod.uk

Revisions to historic data from the Joint Personnel Administration System

DASA has recently undertaken a major review of all personnel data from the Joint Personnel Administration system. This has resulted in changes to the strengths, intake and outflow data reported in the Quarterly and Monthly Personnel Reports, affecting the following periods:

- Naval Service flow statistics from the period ending 31 March 2009 to the period ending 30
 September 2011 and strength statistics from 1 May 2009 to 1 October 2011 (inclusive)
- Army flow statistics from the period ending 31 March 2009 to the period ending 30 September 2011 and strength statistics from 1 May 2009 to 1 October 2011 (inclusive)
- Royal Air Force flow statistics from the period ending 31 March 2009 to the period ending 30 September 2011 and strength statistics from 1 May 2009 to 1 October 2011 (inclusive)

The revised data are considered finalised and are therefore no longer marked provisional. Data for 1 November 2011 and subsequent dates are considered final.

Commentary

Surplus / Deficit in trained strength of the UK Armed Forces against the requirement

1. The deficit in the UK Armed Forces trained strength was 2,730 (1.6% of the Requirement for trained UK Armed Forces) at 1 November 2012; compared with 3,000 (1.8% of the Requirement for trained UK Armed Forces) at 1 October 2012 and 2,390 (1.3% of the Requirement for trained UK Armed Forces) at 1 April 2011. (Table 1).

Requirement for UK Armed Forces

 The requirement for the UK Armed Forces is the number of service personnel needed, based on the Defence Planning Round liabilities set for each of the three Services. The requirement for UK Armed Forces was 167,900 at 1 November 2012; down from 168,890 at 1 October 2012, and down from 179,250 at 1 April 2011. (Table 1).

Trained and Untrained Strength of UK Armed Forces

3. The total trained and untrained strength of the UK Armed Forces was 181,350 at 1 November 2012; down from 181,710 at 1 October 2012 and down from 192,330 at 1 April 2011. (Table 2).

Intake into and outflow from the UK Regular Armed Forces (trained and untrained)

- 4. The intake into the UK Regular Forces was 14,590 in the 12 months to 31 October 2012; up from 14,530 in the 12 months to 30 September 2012 and up from 12,730 in the 12 months to 31 March 2011. (Table 3).
- 5. The outflow from the UK Regular Forces was 22,830 in the 12 months to 31 October 2012; up from 22,670 in the 12 months to 30 September 2012 and up from 18,140 in the 12 months to 31 March 2011. (Table 3).
- 6. In the 12 months to 31 October 2012, 2,660 personnel had left the UK Regular Armed Forces under the Armed Forces Redundancy Programme. (Table 3).
- 7. Excluding all flow to and from Long Term Absentee in the 12 months ending 31 October 2012, 8,240 more people left the UK Regular Armed Forces than joined. In the 12 months ending 30 September 2012, 8,140 more people left the UK Regular Armed Forces than joined. And in the 12 months ending 31 March 2011, 5,410 more people left the UK Armed Forces than joined. (Table 3).

Voluntary Outflow (VO) from the trained UK Regular Armed Forces

- 8. The Voluntary Outflow rate for Officers was 3.8% of the trained strength in the 12 months to 31 October 2012; remained static at 3.8% in the 12 months to 30 September 2012 and up from 2.9% in the 12 months to 31 March 2011. (Table 4).
- 9. The Voluntary Outflow rate from the Other Ranks was 5.3% of the trained strength in the 12 months to 31 October 2012; up from 5.2% in the 12 months to 30 September 2012 and up from 4.0% in the 12 months to 31 March 2011. (Table 4).

Data Sources:

Armed Forces statistics prior to March 2006 are compiled from pay records (Naval Service) or personnel records (Army and RAF) held by the Service Personnel and Veterans Agency (SPVA, formerly the Armed Forces Personnel Administration Agency). In March 2006 the transfer of all Service personnel records to the Joint Personnel Administration (JPA) system began. Statistics are compiled from JPA for the RAF from April 2006, for the Naval Service from November 2006 and for the Army from April 2007.

<u>Data Issues – Strengths/Weaknesses (Data Quality):</u>

- 1. All tables presented in this publication meet the high standards of quality and integrity demanded by the Code of Practice for Official Statistics.
- 2. Data on reason for leaving the Army have not been available on JPA since 1 April 2007. This is due to: a) data being poorly entered onto JPA; b) problems processing outflow and c) incomplete Queens Regulations on JPA. These issues are being dealt with by Army Personnel Centre (APC), Service Personnel and Veterans Agency (SPVA) and DASA but further work is required until they are fully resolved. DASA have merged JPA data with a nominal roll from APC of Notices to Terminate as well as DASA (Health Information) statistics on medical discharges and deaths and have provided Voluntary Outflow (VO) for Army Other Ranks for the 12 months to 31 March 2009 onwards. DASA aim to continue to provide these on a monthly basis.
- 3. Requirements figures from 1 June 2009 to 1 April 2010 are derived by interpolation between the Defence Planning Round 09 (DP09) April 2009 and April 2010 Requirements. The Naval Service liability for April 2010 increased with effect from January 2010, affecting interpolated liabilities from 1 Jan 10. Requirements from 1 May 2010 to 1 April 2011 are interpolated between the April 2010 levels set in DP09 (including the Naval Service increase) and the April 2011 levels set in Defence Planning Round 10. Requirements from 1 May 2011 are interpolated on a monthly basis between April 11 levels set in Defence Planning Round 10, and April 12 levels set in Defence Planning Round liabilities set for each of the three Services. Naval Service requirements from 1 May 2012 to 1 July 2012 are interpolated on a monthly basis between April 12 levels set in Defence Planning Round 11, and April 13 levels set in Defence Planning Round, from 1 August 2012 the Naval Service requirement has been updated to reflect Planning Liability 1 of 12 scaled to Defence Planning Round 12. Army and RAF requirements are interpolated on a monthly basis between April 12 levels set in Defence Planning Round 11, and April 13 levels set in Defence Planning Round 12.

DASA welcome feedback on our statistical products. If you have any comments or questions about this publication or about DASA statistics in general, you can contact us as follows: Tel 0207 807 8896.

Email DASA-quad-enquiries@mod.uk

Visit our website at www.dasa.mod.uk and complete the feedback form there.

Symbols and Conventions

Symbols

- || discontinuity in time series
- * not applicable
- .. not available
- p provisional
- r revised
- rp revised but still provisional
- e estimate
- zero or rounded to zero

Italic figures are used for percentages and other rates, except where otherwise indicated.

Rounding

Where rounding has been used, totals and sub-totals have been rounded separately and so totals may not equal the sums of their rounded parts. When rounding to the nearest 10, numbers ending in "5" have been rounded to the nearest multiple of 20 to prevent systematic bias.

Table 1 - Full time trained strengths and requirements of UK Armed Forces¹

	2010 1 Apr	2011 1 Apr	2012 1 Apr	2012 1 Aug	2012 1 Sep	2012 1 Oct	2012 1 Nov
All Services							
Requirement ² Trained Strength ³ Surplus/Deficit	178 750 177 890 ^r - 860 ^r	179 250 176 860 「 -2 390 「	174 840 170 010 -4 830	170 870 ^p 167 650 -3 220 ^p	169 880 ^p 166 720 -3 160 ^p	168 890 ^p 165 890 -3 000 ^p	167 900 ^p 165 170 -2 730 ^p
Naval Service							
Requirement ² Trained Strength Surplus/Deficit	35 790 35 500 - 290	35 700 35 420 ^r - 280 ^r	34 800 33 290 -1 510	33 380 32 720 - 660	33 020 32 520 - 500	32 660 32 140 - 530	32 310 32 010 - 300
Army							
Requirement ² Trained Strength ³ Surplus/Deficit	102 160 102 260 ^r 100 ^r	102 210 101 340 「 - 870 「	101 210 98 600 -2 610	99 740 97 590 -2 150	99 370 97 230 -2 140	99 000 96 960 -2 040	98 630 96 490 -2 140
Royal Air Force							
Requirement ² Trained Strength Surplus/Deficit	40 800 40 130 ^r - 670 ^r	41 340 40 090 -1 250	38 830 38 120 - 700	37 760 ^p 37 350 - 410 ^p	37 490 ^p 36 970 - 520 ^p	37 220 ^p 36 790 - 430 ^p	36 960 ^p 36 670 - 290 ^p

Source: DASA (Tri-Service)

Data from the Joint Personnel Administration System for May 2009 to October 2011 have been reviewed and finalised, therefore some figures may differ from previous publications. Please see the introduction for more details.

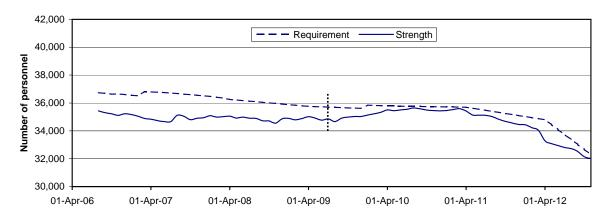
^{1.} Full time trained strength and trained requirement comprises trained UK Regular Forces, trained Gurkhas and from 1 July 2009 onwards elements of the Full Time Reserve Service (FTRS) that may be deployed overseas, including Full Commitment (FC), Limited Commitment (LC), Home Commitment (HC) personnel. See Glossary for more details.

^{2.} Requirements are based on Defence Planning Round liabilities set for each of the three Services. Naval Service requirements from 1 May 2012 to 1 July 2012 are interpolated on a monthly basis between April 12 levels set in Defence Planning Round 11, and April 13 levels set in Defence Planning Round 12, from 1 August 2012 the Naval Service requirement has been updated to reflect Planning Liability 1 of 12 scaled to Defence Planning Round 12. Army and RAF requirements are interpolated on a monthly basis between April 12 levels set in Defence Planning Round 11, and April 13 levels set in Defence Planning Round 12.

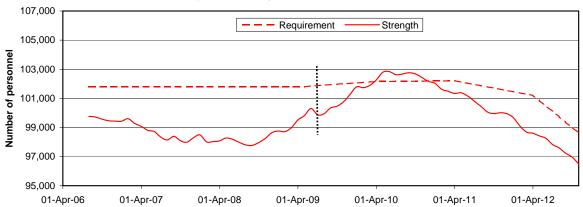
^{3.} From 1 September 2011, the Army has changed its definition of 'trained Officer' to exclude those who have not yet passed Phase II training. This change brings it into line with the other Services.

Trained strength and requirement of UK Armed Forces

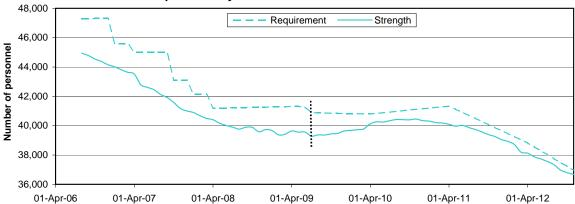
Graph 1.1 - Naval Service officers and other ranks



Graph 1.2 - Army officers and other ranks



Graph 1.3 - Royal Air Force officers and other ranks



Prior to 1 July 2009 strength and requirement figures include some FTRS personnel that were not deployable overseas. This is shown in the graphs as a dotted line representing a break in series. See Glossary for more details.

Tables showing data on the trained strength and requirement from 1 April 2006 to 1 April 2009 are shown in TSP 3 which can be found at www.dasa.mod.uk.

For graphs showing the three services full time trained strength and requirement split by officer/rank, see graphs 1.1-1.9 in the UK Armed Forces Quarterly Personnel Report which can be found at www.dasa.mod.uk.

Table 2 - Strength of UK Armed Forces¹ - full time trained and untrained personnel

As at 1 November 2012 the UK Armed Forces comprised 181,350 personnel of which 165,170 were trained and counted against the requirement. There were 14,180 untrained personnel.

	2010	2011	2012	2012	2012	2012	2012
	1 Apr	1 Apr	1 Apr	1 Aug	1 Sep	1 Oct	1 Nov
UK Armed Forces ¹	197 820 ^r	192 330 ^r	185 690	183 310	181 500	181 710	181 350
Trained and serving against requirement ²	179 210 ^r	176 860 ^r	170 010	167 650	166 720	165 890	165 170
FTRS serving against additional requirement	1 320	1 530	1 810	1 900	1 940	1 960	2 000
Untrained	18 610	13 950	13 870	13 760	12 850	13 860	14 180
LIK Damilar Farras ³	191 710 [°]	400 000	470.000	477 400	475 700	475.040	475 540
UK Regular Forces ³	191 /10	186 360	179 800	177 430	175 730	175 940	175 540
Trained	173 300 ^r	172 600 ^r	166 110	163 840	163 060	162 160	161 450
Untrained	18 400	13 770	13 700	13 580	12 670	13 770	14 100
Naval Service	38 730	37 660	35 540	35 160	34 900	34 680	34 580
Trained	35 180 ^r	35 250	33 190	32 590	32 400	32 020	31 880
Untrained	3 560	2 410	2 360	2 560	2 500	2 670	2 700
Army	108 920 ^r	106 240 ^r	104 250	102 960	102 120	102 760	102 590
Trained ⁴	98 040 ^r	97 280 ^r	94 800	93 910	93 690	93 360	92 900
Untrained ⁴	10 890 ^r	8 960 ^r	9 450	9 050	8 440	9 400	9 690
Royal Air Force	44 050	42 460	40 000	39 310	38 700	38 500	38 370
Trained	40 090 ^r	40 070	38 120	37 340	36 970	36 790	36 660
Untrained	3 960 ^r	2 400	1 880	1 960	1 740	1 710	1 710
Full Time UK Non-Regular Forces ⁵	6 120	5 970 ^r	5 890	5 880	5 780	5 770	5 800
Trained	5 900	5 790 ^r	5 710	5 700	5 600	5 690	5 720
Gurkhas	3 620 ′	3 740 ^r	3 650	3 560	3 420	3 490	3 470
FTRS serving against the requirement ²	960	520	260	250	240	240	250
FTRS serving against additional requirement	1 320	1 530	1 810	1 900	1 940	1 960	2 000
Untrained	210	180	180	180	180	80	80
Gurkhas	210	180	180	180	180	80	80
FTRS ⁶	*	*	*	*	*	*	*

Source: DASA (Tri-Service)

- 1. UK Armed Forces comprises all UK Regular Forces and full time UK Non-Regular Forces but excludes mobilised reservists.
- 2. Prior to 1 July 2009 figures include some FTRS personnel that were not deployable overseas. See Glossary for more details.
- 3. UK Regular Forces comprises trained and untrained personnel. It does not include Gurkhas, Full Time Reserve Service (FTRS) personnel and mobilised reservists.
- 4. From 1 September 2011, the Army has changed its definition of 'trained Officer' to exclude those who have not yet passed Phase II training. This change brings it into line with the other Services.
- 5. Full Time UK Non-Regular Forces comprises Gurkhas and Full Time Reserve Service Personnel (FTRS). Mobilised Reservists are not classed as Full Time UK Non-Regular Forces.
- 6. For a reservist to serve full time they are required to be trained.

Data from the Joint Personnel Administration System for May 2009 to October 2011 have been reviewed and finalised, therefore some figures may differ from previous publications. Please see the introduction for more details.

For more information on the total strength of the UK Armed Forces, broken down by trained and untrained, and Regular and Non-Regular components see tables 2a, 2b and 2c of the UK Armed Forces Quarterly Personnel Report which can be found at www.dasa.mod.uk.

Table 3 - Intake¹ to and Outflow² from UK Regular Forces³ by Service

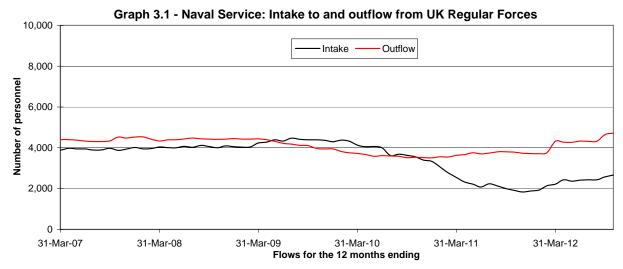
	Financial Yea	r		12 months end	ding: 2012	2012	2012	Financial Year to 2012
	2009/10	2010/11	2011/12	31 Jul	31 Aug	30 Sep	31 Oct	31 Oct
All Services								
Strength at start of period	188 600	191 710 ^r	186 360	184 030	183 430 ^r	183 980 ^r	183 710	179 800
Intake (+)	21 500 ^r	12 730 ^r	14 800	14 910 ^r	14 380 ^r	14 530	14 590	8 910
LTA Intake (+) 4	980 ^r	820 ^r	630 ^r	620 ^r	610 ^r	600	590	310
Outflow (-)	18 270 °	18 140 ^r	21 370	21 580	22 170	22 670	22 830	13 230
of which Voluntary Outflow ⁵	6 400 °	6 660 °	7 750 °	8 050	8 110	8 260	8 410	5 330
of which Redundancy ⁶	-	-	1,650	1 770	2 300	2 620	2 660	1 020
LTA Outflow (-) ⁴	1,110 °	750 ^r	640 ^r	580	560	530	510	260
Strength at end of period 7	191 710 ^r	186 360	179 800	177 430	175 730	175 940	175 540	175 540
Naval Service								
Strength at start of period	38 340	38 730	37 660	37 040	36 800	36 760	36 640	35 540
Intake (+)	4 130 ^r	2 550	2 220	2 440	2 430	2 570	2 670	1 700
LTA Intake (+) 4	20	20	10	10	10	10	10	10
Outflow (-)	3 720 ^r	3 630	4 320	4 320	4 320	4 650	4 720	2 650
of which Voluntary Outflow 5	1 380 °	1 330 °	1 45 0 「	1 530 °	1 550	1 600	1 660	1 140
of which Redundancy ⁶	-	-	660	680	690	970	970	310
LTA Outflow (-) ⁴	20 r	20	10	10	10	10	10	10
Strength at end of period 7	38 730	37 660	35 540	35 160	34 900	34 680	34 580	34 580
Army								
Strength at start of period	106 700	108 920 ^r	106 240 ^r	105 180	104 910 ^r	105 640 ^r	105 740	104 250
Intake (+) ⁸	13 910 ^r	8 760 ^r	11 190	11 100 ^r	10 670 ^r	10 740	10 600	6 400
LTA Intake (+) 4	960 ^r	790 ^r	620 ^r	610 ^r	600 ^r	590	570	300
Outflow (-)	11 560 '	11 500	13 200	13 400	13 560	13 730	13 840	8 130
of which Voluntary Outflow ⁵	3 950 °	4 260	4 980	5 150	5 200	5 280	5 380	3 350
of which Redundancy 6	-	-	550	600	720	740	780	230
LTA Outflow (-) 4	1,080 r	730 ^r	630 ^r	560 ^r	540 ^r	520	500	250
Strength at end of period 7	108 920 ^r	106 240 ^r	104 250	102 960	102 120	102 760	102 590	102 590
Royal Air Force								
Strength at start of period	43 560	44 050	42 460	41 800	41 720	41 580	41 330	40 000
Intake (+)	3 460 ^r	1 410 ^r	1 390 ^r	1 370 ^r	1 280	1 220	1 320	820
LTA Intake (+) ⁴	-	-	-	-	-	-	-	-
Outflow (-)	2 990 r	3 010 ^r	3 850	3 860 ^r	4 290	4 300	4 270	2 450
of which Voluntary Outflow 5	1 070	1 070	1 320	1 370	1 370	1 370	1 370	850
of which Redundancy ⁶	-	-	440	490	900	910	920	480
LTA Outflow (-) 4	10 °	-	-	-	-	-	-	-
Strength at end of period 7	44 050	42 460	40 000	39 310	38 700	38 500	38 370	38 370

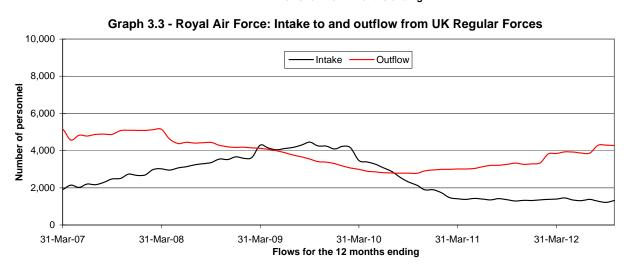
Source: DASA (Tri-Service)

- 1. Figures show Intake to UK Regular Forces, both trained and untrained, which comprises new entrants, re-entrants, direct trained entrants (including professionally qualified officers) and intake from the reserves. They exclude all movements within the Regular Forces; including flows from untrained to trained strength, transfers between Services and flows from ranks to officer due to promotion.
- Figures show Outflow from UK Regular Forces, both trained and untrained, including personnel leaving the Services, deaths, recalled reservists on release and outflow to the Home Service battalions of the Royal Irish Regiment (which disbanded on 31 March 2008). They do not include promotion from ranks to officers or flows between Services.
- 3. UK Regular Forces comprises trained and untrained personnel. It does not include Gurkhas, Full Time Reserve personnel and mobilised reservists.
- 4. Long Term Absentees (LTAs) are service personnel who have been absent without leave (AWOL) for more than 21 days.
- 5. Voluntary Outflow is defined as all exits from trained personnel which are voluntarily generated by the individual before the end of their agreed engagement or commission period.
- 6. Redundancy figures presented will not match those published in the Quarterly Personnel Report (QPR) due to the inclusion of both Trained and Untrained Personnel.
- 7. Strengths at the end of the period may not equal the sum of the strength at the beginning of the period and intervening intake and outflow. This is due to movements between Services.
- 8. From 1 April 2009 onwards, Army intake figures include transfers from the Gurkhas to the UK Regular Forces.

Data from the Joint Personnel Administration System for May 2009 to October 2011 have been reviewed and finalised, therefore some figures may differ from previous publications. Please see the introduction for more details.

Intake to and Outflow from UK Regular Forces





Prior to year ending 31 March 2007, Army outflow included the net flow of personnel from the Regular Armed Forces to Long Term Absentee (LTA). Post 31 March 2007 outflow does not include this flow to LTA. See Glossary for more details.

For graphs showing the intake to and outflow from the UK Armed Forces by Service see graphs 4.1 4.2, 4.3, 6.1, 6.2 and 6.3 in the UK Armed Forces Quarterly Personnel Report which can be found at www.dasa.mod.uk.

Table 4 - Voluntary Outflow¹ (VO) from trained UK Regular Forces

	Financial Year			12 month period			
				2012	2012	2012	2012
	2009/10	2010/11	2011/12	31 Jul	31 Aug	30 Sep	31 Oct
All Services							
Officers							
VO number	820 ^r	840	1,000	1,040	1,030	1,070	1,070
VO rate ²	2.9	2.9	3.5	3.7	3.7	3.8	3.8
Other Ranks							
VO number	5 580 ^r	5 820 ^r	6 750 ^r	7 010	7 080	7 190	7 340
VO rate ²	3.9 ^r	4.0	4.8	5.0	5.1	5.2	5.3
Naval Service							
Officers							
VO number	220	190 ^r	200	220	230	240	230
VO rate ²	3.4	2.9 ^r	3.1	3.5	3.5	3.7	3.6
Other Ranks							
VO number	1 160 ^r	1 140 ^r	1 250 ^r	1 300	1 330	1 370	1 430
VO rate ²	4.1 ^r	4.0 ^r	4.4	4.8 ^r	4.9	5.1	5.3
Army							
Officers							
VO number	450	480	560	590	580	620	620
VO rate ²	3.2	3.4	4.1	4.4	4.3	4.6	4.7
Other Ranks							
VO number	3 500 ^r	3 780	4 420	4 560	4 610	4 660	4 750
VO rate ²	4.2 ^r	4.5	5.4	5.6	5.7	5.7	5.9
Royal Air Force							
Officers							
VO number	160	180	230	220	220	220	220
VO rate ²	1.8 ′	2.1	2.8	2.7	2.6	2.7	2.7
Other Ranks							
VO number	910	900	1,090	1 150	1 150	1 160	1 160
VO rate ²	2.9	2.8	3.5	3.8	3.8	3.9	3.9

Source: DASA (Tri-Service)

Data from the Joint Personnel Administration System for May 2009 to October 2011 have been reviewed and finalised, therefore some figures may differ from previous publications. Please see the introduction for more details.

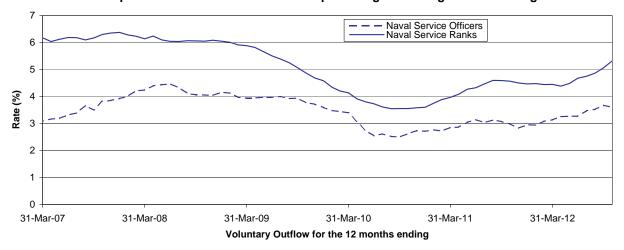
For more information on Voluntary Outflow from UK Regular Forces, see tables 7a and 7b in the UK Armed Forces Quarterly Personnel Report which can be found at www.dasa.mod.uk.

^{1.} Voluntary Outflow is defined as all exits from Trained UK Regular Forces which are voluntarily generated by the individual before the end of their agreed engagement or commission period.

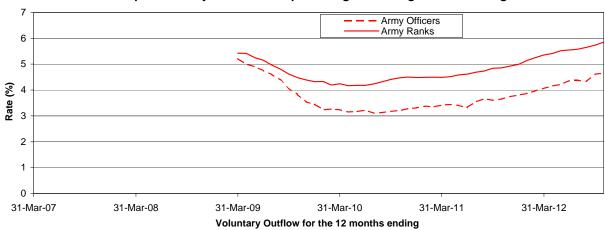
^{2.} VO rate is the percentage of the trained UK Regular Forces that left as VO.

Voluntary Outflow (VO) from UK Regular Forces

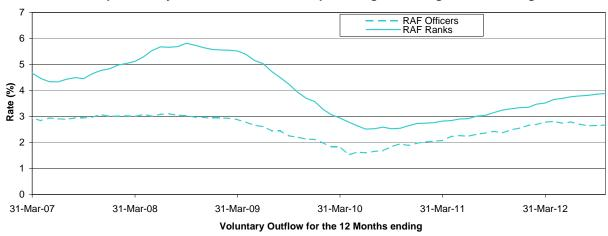
Graph 4.1: Naval Service VO rate as a percentage of average trained strength



Graph 4.2: Army VO rate¹ as a percentage of average trained strength



Graph 4.3: Royal Air Force VO rate as a percentage of average trained strength



^{1.} Army reasons for exit, including VO, are unavailable from the 12 month period ending 31 March 2007 to the 12 month period ending 31 December 2008.

Tables showing data on Voluntary Outflow from 12 months ending 31 March 2006 to 31 March 2007 are shown in TSP 4 tables 12 and 13 which can be found at www.dasa.mod.uk.

Glossary

FTRS (Full-Time Reserve Service) are personnel who fill Service posts for a set period on a full-time basis while being a member of one of the reserve Services, either as an ex-regular or as a volunteer. An FTRS reservist on:

- Full Commitment (FC) fulfils the same range of duties and deployment liability as a Regular Service person;
- Limited Commitment (LC) serves at one location but can be detached for up to 35 days a year;
- Home Commitment (HC) is employed at one location and cannot be detached elsewhere.

Each Service uses FTRS personnel differently:

The Naval Service predominantly uses FTRS to backfill gapped regular posts. However, they do have a small number of FTRS personnel that are not deployable for operations overseas. There is no distinction made in terms of fulfilling baseline Liability posts between FTRS Full Commitment (FC), Limited Commitment (LC) and Home Commitment (HC).

The Army employ FTRS(FC) and FTRS(LC) to fill Regular Army Liability (RAL) posts as a substitute for Regular personnel for set periods of time. FTRS(HC) personnel cannot be deployed to operations and are not counted against RAL.

The RAF consider that FTRS(FC) can fill regular RAF Liability posts but have identified separate liabilities for FTRS(LC) and FTRS(HC).

Gurkhas are recruited and employed in the British and Indian Armies under the terms of the 1947 Tri-Partite Agreement (TPA) on a broadly comparable basis. They remain Nepalese citizens but in all other respects are full members of HM Forces. Since 2008, Gurkhas are entitled to join the UK Regular Forces after 5 years of service and apply for British citizenship.

Intake to UK Regular Forces (as defined in table 3) comprises new entrants, re-entrants, direct trained entrants (including professionally qualified officers) and intake from the reserves. It excludes all movements within the Regular Forces; including flows from the untrained to trained strength, transfers between Services and flows from ranks to officer due to promotion.

Joint Personnel Administration JPA is the system used by the Armed Forces to deal with matters of pay, leave and other personal administrative tasks. JPA replaced a number of single-service IT systems and was implemented in April 2006 for RAF, November 2006 for Naval Service and April 2007 for Army.

Liability is the requirement for Armed Forces personnel. The Monthly Personnel Report presents the "Regular Liability" in Table 1.

Long Term Absentees (LTAs) are service personnel who have been Absent without leave (AWOL) for more than 21 days.

Mobilised Reservists are reserves who have been called into full-time service with the Regular Forces on military operations.

Naval Service comprises the Royal Navy (including the Queen Alexandra's Royal Naval Nursing Service) and the Royal Marines combined.

Operational Commitment Establishment (Reserve) (OCE(R)) FTRS(FC) personnel that are deployed to operations can be moved into OCE(R) posts. While they are filling OCE(R) positions, FTRS(FC) personnel are not counted against Regular Army Liability. These are

reported in Table 2 as FTRS personnel serving against an additional requirement along with non-deployable FTRS as defined above.

Outflow from UK Regular Forces includes personnel leaving the Services, deaths, recalled reservists on release and outflow to the Home Service battalions of the Royal Irish Regiment (which disbanded on 31 March 2008). They do not include promotion from ranks to officers or flows between Services.

Prior to year ending 31 March 2009, Army outflow included the net flow of personnel from the Regular Armed Forces to Long Term Absentee (LTA). Post year ending 31 March 2009 outflow does not include this flow to LTA.

Trained Strength comprises military personnel who have completed Phase 1 and 2 training.

- Phase 1 Training includes all new entry training to provide basic military skills.
- **Phase 2** Training includes initial individual specialisation, sub-specialisation and technical training following Phase 1 training prior to joining the trained strength.

UK Regulars are full time Service personnel, including Nursing Services, but excluding FTRS personnel, Gurkhas, Naval activated Reservists, mobilised Reservists, MPGS and NRPS. Unless otherwise stated, includes trained and untrained personnel.

Untrained strength comprises military personnel who have yet to complete Phase 2 training.

Voluntary Outflow is defined as all exits from trained personnel which are voluntarily generated by the individual before the end of their agreed engagement or commission period.