





# **UK Armed Forces Quarterly Personnel Report**

## 1 January 2014

#### Statistical release

Published 13 February 2014

Issued by:

Defence Statistics (Tri Service), Ministry of Defence, Main Building, Floor 3 Zone K, Whitehall, London, SW1A 2HB

The Responsible Statistician for this publication is the Tri Service Head of Branch.

Tel: 020 7807 8896

Email: DefStrat-Stat-Tri-Hd@mod.uk

The Background Quality Report for this publication can be found on the Defence Statistics website or <a href="https://example.com/here.com

Would you like to be added to our contact list, so that we can inform you about updates to these statistics and consult you if we are thinking of making changes? You can subscribe to updates by emailing:

DefStrat-Stat-Tri-Enquiries@mod.uk

This publication is a quarterly report providing information on the number of military personnel in (defined as the **strength**), joining (**intake**) and leaving (**outflow**) the UK Regular and Non-Regular Forces, and the Reserve Forces (see Glossary for more details). It complements the UK Armed Forces Monthly Personnel Report by providing greater detail about the sex, ethnicity and rank of the Armed Forces.

The tables in the report present information about changes in the composition of the UK's Armed Forces, and other military personnel, for the five most recent quarters, as well as the current and three most recent financial years. The graphs that accompany tables extend the time-series to provide a quarterly picture of the longer term patterns.

The trends in this report relate to the reduction of the full time Armed Forces in order to reach targets (142,500 for the Armed Forces; for more information please see **Table 5b** and **Graphs 5.1**, **5.2**, **5.5** and **5.8**) defined in the **2010 Strategic Defence and Security Review (SDSR)** and the **3 Month Exercise (3ME)**. Information in Tables 6a and 6b relate to the **Future Reserve 2020 (FR20)** targets.

 The total strength of UK Forces Service Personnel (See Table 1) was 199,620 at 1 January 2014. For more information on the different categories, please see Tables 1-4.

#### **Full Time Armed Forces Personnel Key Points and Trends**

- The trained strength of the Full Time UK Armed Forces was 152,440 at 1 January 2014, down from 158,630 at 1 January 2013. This was a 5.0 per cent deficit against the number of personnel needed (requirement) by the Armed Forces. The Army and RAF were below the requirement and the Naval Service was slightly above the requirement; the largest shortfall was in the Army.
- The decrease in the number of Army personnel (See tables 5a, 5b, and 5c) is due in part to personnel leaving under Tranche 3 redundancies; on 18 June 2013 individuals were notified of redundancy, volunteers for redundancy serving up to six months notice whilst those selected for compulsory redundancy serving up to twelve months notice.

#### In the 12 months to 31 December 2013:

• The number of Service personnel who have left the UK Regular Forces was 23,520; an increase of 2.8 per cent compared with the 12 months to 30 September 2013. (See Table 11). This high level of outflow is largely due to Service personnel leaving through the recent tranche of the Armed Forces Redundancy Programme or leaving before the end of their contracted period (Voluntary Outflow).

### **Future Reserve 2020 Key Points**

 The trained strength of the Future Reserve 2020 (FR20) Volunteer Reserve is 22,010, an increase of 140 when compared to 1 October 2013 and an increase of 30 when compared to 1 January 2013.

# **Contents**

			Page:
Contents			i
Notes and	d Defin	itions	1
<b>UK Service</b>	e Pers	sonnel <sup>1</sup>	
Table	1	UK Forces - Trained and untrained strength of all Regular, Full time and Reserve Service personnel	6
Table	2	Naval Service - Trained and untrained strength of all Regular, Full time and Reserve Service personnel	7
Table	3	Army - Trained and untrained strength of all Regular, Full time and Reserve Service personnel	8
Table	4	Royal Air Force - Trained and untrained strength of all Regular, Full time and Reserve Service personnel	9
UK Armed	d Force	es <sup>2</sup> and Reserves	
Strength			
Table Table	5a 5b	Strength of UK Armed Forces - full-time trained and untrained personnel Strength of UK Armed Forces - full-time trained personnel serving	l 10 12
Table Graph	5c 5.1	against the requirement Strength of UK Armed Forces – full time untrained personnel UK Full Time Armed Forces Trained Strength, Requirement and SDSR 2020 Target	14 15
Graph Graph Graph Graph Graph Graph Graph Graph Table	5.2 5.3 5.4 5.5 5.6 5.7 5.8 5.9 5.10 6a	Naval Service full time trained Strength and requirement Naval Service full time trained Officer strength and requirement Naval Service full time trained Other Rank strength and requirement Army full time trained strength and requirement Army full time trained Officer strength and requirement Army full time trained Other Rank strength and requirement Royal Air Force full time trained strength and requirement Royal Air Force full time trained Officer strength and requirement Royal Air Force full time trained Other Rank strength and requirement Trained Strength of the Future Reserve 2020 Volunteer Reserve population Untrained Strength of the Future Reserve 2020 Volunteer Reserve	16 16 17 17 17 18 18 18 19
		Population	_3
<u>Strength</u>	Statist	ics - UK Regular Forces <sup>3</sup>	
Table Table Table Graph Graph	7a 7b 7c 7.1 7.2	Strength of UK Regular Forces by sex and ethnic origin Strength of UK Regular Forces by sex Strength of UK Regular Forces by ethnic origin and nationality Females as a percentage of strength by Service Ethnic minorities as a percentage of strength by Service	21 22 23 24 24

- 1. UK Service Personnel for all Services comprises UK Regular Forces, Gurkhas, Military Provost Guard Service (MPGS), Locally Engaged Personnel (LEP), Volunteer Reserve, Active Regular Reserve, and Sponsored Reserve. University Officer Cadets are excluded. Unless otherwise stated, includes trained and untrained personnel.
- 2. Full Time UK Armed Forces comprises all UK Regular Forces, Gurkhas and all Full Time Reserve Service personnel (for a full description of FTRS, please refer to the Glossary at the end of this publication).
- 3. UK Regular Forces does not include Gurkhas, Full Time Reserve Service (FTRS) personnel and mobilised reservists.

## **Intake and Outflow**

Intake to L	JK Reg	<u>ular Forces</u>	
Table	8a	Intake to UK Regular Forces, trained and untrained	25
Table	8b	Intake to UK Regular Forces by sex, trained and untrained	27
Table	8c	Intake to UK Regular Forces by ethnic origin and nationality, trained	28
		and untrained	
Graph	8.1	Intake to UK Regular Forces by Service	29
Graph	8.2	Females as a percentage of intake to UK Regular Forces by Service	29
Graph	8.3	Ethnic minorities as a percentage of intake to UK Regular Forces by	29
		Service	
Movement	to UK	Reserve Forces	
Table	9	Movements in to the Future Reserve 2020 (FR20) population	30
Gains to th	e Trair	ned Strength	
Table	10	Gains to trained strength of UK Regular Forces	31
Graph	10.1	Gains to trained strength of UK Regular Forces by Service	32
•		g ,	-
		Regular Forces	22
Table	11	Outflow from UK Regular Forces	33
Graph	11.1	Outflow from UK Regular Forces by Service	35
Graph	11.2	Outflow from trained UK Regular Forces by Service Outflow from untrained UK Regular Forces by Service	35 35
Graph	11.3	Outflow from untraffied OK Regular Forces by Service	33
		ned Strength of UK Regular Forces	
Table	12a	Outflow from trained UK Regular Forces Officers by exit reason	36
Table	12b	Outflow from trained UK Regular Forces Other Ranks by exit reason	37
Voluntary	Outflow	of UK Regular Forces	
Graph	12.1	Naval Service voluntary outflow rate as a percentage of average	38
-		trained strength	
Graph	12.2	Army voluntary outflow rate as a percentage of average trained	38
		strength	
Graph	12.3	Royal Air Force voluntary outflow rate as a percentage of average	38
		trained strength	
Movement	from L	JK Reserves Forces	
Table	13	Movements out of the Future Reserve 2020 (FR20) population	39
Annov			
<b>Annex</b> Table	A 5bi	Strength of FTRS serving against an additional requirement	40
I abic	A 201	(previously Table 3bi)	40
		(previously rable sbi)	
Glossary			41

# **Notes and Definitions**

#### Future Reserve 2020 (FR20) Volunteer Reserve population

In late 2013, data relating to the trained status of Royal Auxiliary Air Force (RAuxAF) personnel were found to be incorrect. A key field from the Joint Personnel Administration system used in the reporting of trained status was found to hold inaccurate information. A corrections exercise has resulted in more accurate figures for January 2014, however figures for April, July and October 2013 are believed to underestimate the RAuxAF trained strength by up to 70 personnel. The untrained strengths are therefore overestimated by a similar amount.

Movements into and out of the FR20 Volunteer Reserve population (Tables 9 and 13) are calculated from monthly strength snapshots. There has not been sufficient time available to revise the figures for RAuxAF movements into and out of trained and untrained strengths before the date of publication, therefore these figures are not presented in the tables. Total population movements are unaffected by this data quality issue, and therefore are presented in the tables.

All figures for the FR20 Volunteer Reserve population (in the Royal Auxiliary Air Force, the Army Reserve (formerly known as TA) and Maritime Reserve) remain provisional whilst Defence Statistics carries out further data validation exercises.

## Army Reserve (formerly known as Territorial Army)

In line with changes set out in <u>Reserves in the Future Force 2020</u>, the MOD has rebranded the Territorial Army as the Army Reserve to "reflect the significant changes in its role and its integration into the Whole Force", with effect from January 2014.

## 2010 Strategic Defence and Security Review (SDSR)

2010 Strategic Defence and Security Review (SDSR) targets have been included in Graphs 5.1 and 5.7 and the Army's 2020 target (after the 3 month exercise [3ME]; see Glossary for more information) included in Graph 5.4. Graph 5.10 shows the overall drawdown of the Armed Forces.

The SDSR sets out specific changes and decisions on the Armed Forces, the Government's approach to wider security (including development), partnerships and alliances, and structural reform and implementation.

#### Revisions

Defence Statistics has recently undertaken a major review of all personnel data from the Joint Personnel Administration system. This has resulted in changes to the strengths, and intake and outflow data reported in the Quarterly and Monthly Personnel Reports, affecting the following periods to all 3 Services:

- Strength statistics: 1 May 2009 to 1 October 2011 (inclusive)
- Flow statistics: from the period ending 31 March 2009 to the period ending 30 September 2011

The revised data are considered finalised and are therefore no longer marked provisional. The majority of figures have been revised by 10 or fewer. All data from 1 November 2011 are considered final. For all revisions of the Quarterly Personnel Report, please see the QPR compendium published at <a href="https://www.dasa.mod.uk">www.dasa.mod.uk</a>.

Requirements for RAF for 2013-14 have been reviewed and revised, and therefore will differ from previous publications. This revision is due to an incorrect requirement being used for the RAF at the April 2013 point.

#### **Data Sources**

Armed Forces statistics prior to March 2006 were compiled from pay records (Naval Service) or personnel records (Army and RAF) held by the Service Personnel and Veterans Agency (SPVA, formerly the Armed Forces Personnel Administration Agency). In March 2006 the transfer of all Regular Service personnel records to the Joint Personnel Administration (JPA) system began. Statistics for Regular Personnel are compiled from JPA for the RAF from April 2006, for the Naval Service from November 2006 and for the Army from April 2007.

### Data Issues – Strengths / Weaknesses (Data Quality)

- 1. All tables presented in this publication meet the high standards of quality and integrity demanded by the Code of Practice for Official Statistics.
- 2. All the data for UK Regular Forces are now finalised and further information on the background and quality of our data can be found in our Background and Quality Reports that can be accessed at www.dasa.mod.uk.
- 3. Reserve Forces personnel records were not fully migrated onto the JPA system until 2012. Prior to this time data was produced from single Service systems, which are unable to be replicated or verified. Reserve Forces data quality prior to April 2012 is therefore not up to the required standard for this publication.
- 4. Maritime Reserves data for April 2012 were produced using single Service legacy systems and the source data were not retained for statistical purposes. Maritime Reserves data were migrated on to the JPA system in early 2012 and the first outputs produced for July 2012. However the JPA source data were not retained for statistical purposes until the latter part of 2012 and therefore figures prior to October 2012 cannot be replicated or verified. DS considers figures reported for this period to be the best currently available strength estimates, and it is unlikely that there are any data available which would allow us to re-estimate the figures prior to October 2012. April 2012 and July 2012 figures for the Maritime Reserves are therefore estimates and figures for October 2012 onwards remain provisional whilst DS completes its data validation.
- 5. The Army have a number of FTRS personnel which they are unable to identify whether they are Volunteer Reserve or Regular Reserve. These personnel are reported separately in Tables 1 and 3, and hence the Army FTRS figures in these tables are reported as estimates.
- 6. Royal Auxiliary Air Force data prior to April 2013 were produced using the RAF F214 system, as at this time, trained and untrained status were not available on JPA. Following work to improve the data quality on JPA, from April 2013 onwards, all figures have been derived from JPA, however there are known to be inaccuracies in the training status of some individuals, affecting April, July, and October 2013 strengths. It has not been possible to revise figures for trained and untrained status, and therefore, prior to April 2013 the figures will remain as estimates.
- 7. Information on movements into and out of the FR20 populations (Tables 9 and 13) is calculated by Defence Statistics by comparing month-on-month snapshots of strength. They attempt to establish, out of those joining, whether personnel are new joiners / have had previous service, and of those leaving, whether they have gone to another part of the Armed Forces or have left the Armed Forces completely. This methodology is still in development and subject to quality assurance testing. For this reason the data in these tables are provisional and may change in the future.

Defence Statistics welcome feedback on our statistical products. If you have any comments or questions about this publication or about the statistics produced by Defence Statistics in general, you can contact us as follows:

Contact: Defence Statistics (Tri Service)

Tel: 0207 780 8896

Email: <u>DefStrat-Stat-Tri-Enquiries@mod.uk</u>

Visit our website at www.dasa.mod.uk

#### **National Statistics**

The United Kingdom Statistics Authority has designated these statistics as National Statistics, in accordance with the Statistics and Registration Service Act 2007 and signifying compliance with the Code of Practice for Official Statistics.

Designation can be broadly interpreted to mean that the statistics:

- meet identified user needs;
- are well explained and readily accessible;
- · are produced according to sound methods; and
- are managed impartially and objectively in the public interest.

Once statistics have been designated as National Statistics it is a statutory requirement that the Code of Practice shall continue to be observed.

## Symbols and conventions

#### **Symbols**

- || discontinuity in time series
- \* not applicable
- .. not available
- p provisional
- r revised
- rp revised but still provisional
- e estimate
- zero or rounded to zero
- ~ fewer than 5

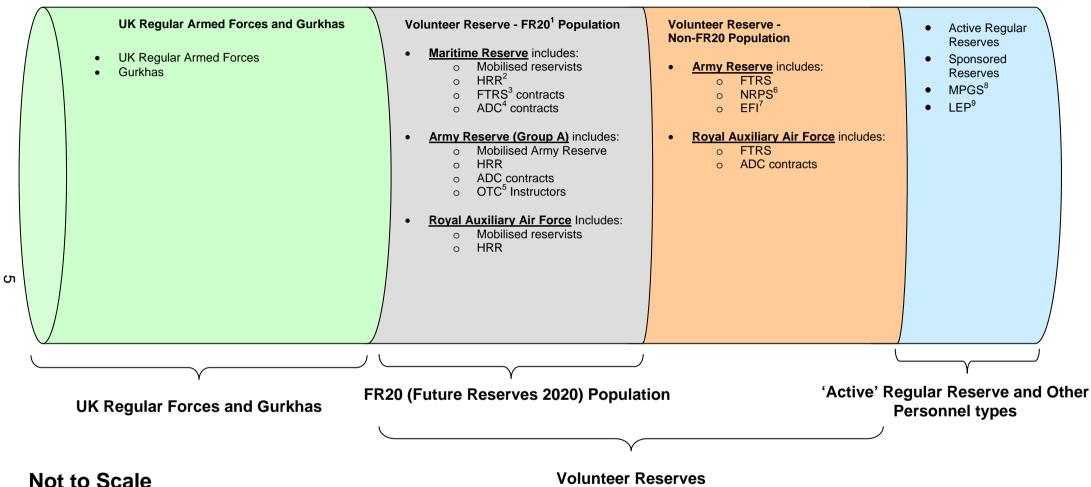
Italic figures are used for percentages and other rates, except where otherwise indicated.

#### Rounding

Where rounding has been used, totals and sub-totals have been rounded separately and so may not equal the sums of their rounded parts.

When rounding to the nearest 10, numbers ending in "5" have been rounded to the nearest multiple of 20 to prevent systematic bias.

## UK Forces - Regular, Full time and Reserve, Service personnel



tot to ocale

- 1. Future Reserves 2020
- 2. High Readiness Reserves
- 3. Full Time Reserve Service
- 4. Additional Duties Commitment
- 5. Officer Training Corps
- 6. Non Regular Permanent Staff
- 7. Military Provost Guard Service
- 8. Expeditionary Forces Institute
- 9. Locally Engaged Personnel

#### **UK Service Personnel**

Table 1 shows the total trained and untrained strength of all Regular, Full time and Reserve, UK Forces Service personnel

The total strength of all UK Forces Service personnel at 1 January 2014 was **199,620**. This is a **decrease of 6,240** since 1 October 2013, and a **decrease of 12,630** since January 2013. The UK Regular Forces have **decreased by 10,840** since January 2013. The Volunteer Reserve has **decreased by 1,770** since January 2013 and the Active Regular Reserve has **increased by 440**.

The reduction in the UK Regular Forces is in line with the planned Future Force 2020, as set out in the 2010 Strategic Defence and Security Review (**SDSR**). The SDSR set out reductions of 17,000 UK Regular Forces personnel by 2015, however following a "Three Month Review" an additional 12,000 reductions, to be implemented by 2020, were announced, bringing the total number of reductions to 29,000. The Future Reserves 2020 (**FR20**) programme, which aims to increase the size of the Reserve Force, targets a specific population within the Volunteer Reserve. For information on the FR20 targets and details of the personnel that count towards these targets please see **Table 6a**.

Table 1 - UK Forces - Trained and untrained strength of all Regular, Full time and Reserve, Service personnel

	2010	2011	2012	2013	2013	2013	2013	2014
	1 Apr	1 Apr	1 Apr	1 Jan	1 Apr	1 Jul	1 Oct	1 Jan
UK Forces Service Personnel <sup>1</sup>			<b>221 330</b> pe	<b>212 240</b> pe	<b>211 350</b> pe	<b>207 950</b> pe	<b>205 850</b> pe	199 620 pe
UK Regular Forces <sup>2</sup>	191 710	186 360	179 800	171 480	170 710	168 080	166 460	160 650
Gurkhas <sup>3</sup>	3 840	3 910	3 820	3 440	3 510	3 200	3 160	3 100
Military Provost Guard Service			2 630	2 740	2 770	2 760	2 730	2 730
Locally Engaged Personnel			210	200	200	210	220	200
Volunteer Reserve <sup>4</sup>			31 470 <sup>p</sup>	30 900 <sup>p</sup>	30 650 <sup>p</sup>	30 120 <sup>p</sup>	29 550 <sup>p</sup>	29 120 <sup>p</sup>
of which mobilised			1 280 <sup>p</sup>	1 130 <sup>p</sup>	1 280 <sup>p</sup>	1 040 <sup>p</sup>	1 190 <sup>p</sup>	760 <sup>p</sup>
of which Full Time Reserve Service <sup>5</sup>			900 <sup>pe</sup>	1 010 <sup>pe</sup>	1 080 <sup>pe</sup>	1 230 <sup>pe</sup>	1 300 <sup>pe</sup>	1 350 <sup>pe</sup>
Full Commitment			200 <sup>pe</sup>	170 <sup>pe</sup>	170 <sup>pe</sup>	190 <sup>pe</sup>	200 <sup>pe</sup>	180 <sup>pe</sup>
Limited Commitment			150 <sup>pe</sup>	150 <sup>pe</sup>	160 <sup>pe</sup>	160 <sup>pe</sup>	160 <sup>pe</sup>	180 <sup>pe</sup>
Home Commitment			550 <sup>pe</sup>	680 <sup>pe</sup>	750 <sup>pe</sup>	880 <sup>pe</sup>	940 <sup>pe</sup>	990 <sup>pe</sup>
of which Additional Duties Commitment			490 <sup>p</sup>	660 <sup>p</sup>	800 <sup>p</sup>	720 <sup>p</sup>	760 <sup>p</sup>	930 <sup>p</sup>
of which High Readiness Reserve			110 <sup>p</sup>	110 <sup>p</sup>	130 <sup>p</sup>	160 <sup>p</sup>	140 <sup>p</sup>	140 <sup>p</sup>
of which Non-Regular Permanent Staff			1 220 <sup>p</sup>	1 030 <sup>p</sup>	960 <sup>p</sup>	880 <sup>p</sup>	820 <sup>p</sup>	760 <sup>p</sup>
of which Expeditionary Forces Institute			20 <sup>p</sup>	10 <sup>p</sup>	20 <sup>p</sup>	20 <sup>p</sup>	10 <sup>p</sup>	10 <sup>p</sup>
Active Regular Reserve <sup>6</sup>			1 160 <sup>pe</sup>	1 320 <sup>pe</sup>	1 410 <sup>pe</sup>	1 540 <sup>pe</sup>	1 670 <sup>pe</sup>	1 760 <sup>pe</sup>
of which mobilised			40 <sup>p</sup>	30 <sup>p</sup>	40 <sup>p</sup>	40 <sup>p</sup>	40 <sup>p</sup>	30 <sup>p</sup>
of which Full Time Reserve Service <sup>5</sup>			1 070 <sup>pe</sup>	1 220 <sup>pe</sup>	1 300 <sup>pe</sup>	1 420 <sup>pe</sup>	1 560 <sup>pe</sup>	1 650 <sup>pe</sup>
Full Commitment			80 <sup>pe</sup>	70 <sup>pe</sup>	70 <sup>pe</sup>	60 <sup>pe</sup>	60 <sup>pe</sup>	90 <sup>pe</sup>
Limited Commitment			310 <sup>pe</sup>	320 <sup>pe</sup>	340 <sup>pe</sup>	370 <sup>pe</sup>	400 pe	450 <sup>pe</sup>
Home Commitment			640 <sup>pe</sup>	780 <sup>pe</sup>	840 <sup>pe</sup>	930 <sup>pe</sup>	1 040 pe	1 110 pe
of which Additional Duties Commitment			50 <sup>p</sup>	60 <sup>p</sup>	60 <sup>p</sup>	70 <sup>p</sup>	60 <sup>p</sup>	70 <sup>p</sup>
of which High Readiness Reserve			-	-	-	-	-	-
Sponsored Reserve			2 150	2 090	2 040	2 010	2 010	2 000
FTRS (of unknown origin) <sup>7</sup>			90 <sup>e</sup>	80 <sup>e</sup>	60 <sup>e</sup>	50 <sup>e</sup>	40 <sup>e</sup>	40 <sup>e</sup>
Full Commitment			20 <sup>e</sup>	10 <sup>e</sup>	10 <sup>e</sup>	~ e	~ e	10 <sup>e</sup>
Limited Commitment			~ <sup>e</sup>	~ <sup>e</sup>	~ e	_ e	_ e	_ e
Home Commitment			70 <sup>e</sup>	70 <sup>e</sup>	50 <sup>e</sup>	40 <sup>e</sup>	40 <sup>e</sup>	40 <sup>e</sup>

- 1. All UK Forces Service Personnel comprises UK Regular Forces, Gurkhas, Military Provost Guard Service (MPGS), Locally Engaged Personnel (LEP), Volunteer Reserve, Active Regular Reserve, Sponsored Reserve, and FTRS of unknown origin. University Officer Cadets are excluded. Unless otherwise stated, includes trained and untrained personnel.
- 2. UK Regulars are full time Service personnel, including Nursing Services, but excluding Full Time Reserve Service (FTRS) personnel, Gurkhas, mobilised Reservists, Military Provost Guard Service (MPGS), Locally Engaged Personnel (LEP) and Non Regular Permanent Staff (NRPS), High Readiness Reserve (HRR) and Expeditionary Forces Institute (EFI) personnel. Unless otherwise stated, includes trained and untrained personnel.
- 3. Gurkhas are recruited and employed in the British and Indian Armies under the terms of the 1947 Tri-Partite Agreement (TPA) on a broadly comparable basis. They remain Nepalese citizens but in all other respects are full members of HM Forces. Since 2008, Gurkhas are entitled to join the UK Regular Forces after 5 years of service and apply for British citizenship.
- 4. Volunteer Reserve comprises the Royal Naval Reserve, Royal Marine Reserve, Army Reserve, and the Royal Auxiliary Air Force.
- 5. For information on the FTRS, and an explanation of the different commitments, please see the Glossary. The Army has a number of Full Time Reserve Service (FTRS) personnel for whom they are unable to identify whether they are from the Volunteer or the Regular Reserve. These personnel are reported at the foot of this table, and hence all FTRS figures are reported as estimates.
- 6. The Regular Reserve comprises ex-Regular service personnel who retain a liability to be called up for military service in times of need. The "active" component identified here comprises ex-Regular personnel who have applied to return to military service, on a fixed term reserve contract. For more information on Active Regular Reserve contracts please see the Glossary.
- 7. These personnel are on FTRS contracts, however, at the time extract, the Army was unable to identify whether they were Volunteer or Regular Reserve personnel.

Table 2 shows the total trained and untrained strength of all Regular, Full time and Reserve, Naval Service personnel

The total strength of all Naval Service personnel at 1 January 2014 was **38,120**. This is a **decrease of 140** since October 2013, and a **decrease of 1,000** since January 2013. The Naval Service UK Regular Forces have **decreased by 950** since January 2013. Whilst the Volunteer Reserve and the Active Regular Reserve have both **increased** during this time.

The reduction in the Naval Service UK Regular Forces is in line with the planned Future Force 2020, as set out in the 2010 Strategic Defence and Security Review (SDSR). The SDSR sets out a reduction of 5,000 Naval Service UK Regular Forces personnel, to reach a Regular Force size of 30,000 by 2015. The Future Reserves 2020 (FR20) programme, which aims to increase the size of the Reserve Force, targets a specific population within the Volunteer Reserve. For information on the FR20 targets and details of the personnel that count towards these targets please see **Table 6a**.

Table 2 - Naval Service - Trained and untrained strength of all Regular, Full time and Reserve, Service personnel

	2010 1 Apr	2011 1 Apr	2012 1 Apr	2013 1 Jan	2013 1 Apr	2013 1 Jul	2013 1 Oct	2014 1 Jan
Naval Service Personnel <sup>1</sup>			40 350 <sup>e</sup>	39 120 <sup>p</sup>	38 750 <sup>p</sup>	38 460 <sup>p</sup>	38 260 <sup>p</sup>	38 120 <sup>p</sup>
Trained and counted against Requirement <sup>2</sup>	35 500	35 420	33 290	31 810	31 420	31 070	30 720	30 700
Trained FR20 population <sup>3</sup>			1 830 <sup>e</sup>	1 770 <sup>p</sup>	1 770 <sup>rp</sup>	1 780 <sup>p</sup>	1 790 <sup>p</sup>	1 820 <sup>p</sup>
UK Regular Forces⁴	38 730	37 660	35 540	34 290	33 960	33 680	33 520	33 340
Volunteer Reserve <sup>5</sup>			2 570 <sup>e</sup>	2 620 <sup>p</sup>	2 620 <sup>p</sup>	2 630 <sup>p</sup>	2 600 <sup>p</sup>	2 640 <sup>p</sup>
of which mobilised			50 <sup>e</sup>	30 <sup>p</sup>	40 <sup>p</sup>	70 <sup>p</sup>	70 <sup>p</sup>	60 <sup>p</sup>
of which Full Time Reserve Service <sup>6</sup>			70	80	90	110	120	130
Full Commitment			40	50	50	70	70	80
Limited Commitment			20	20	20	20	20	20
Home Commitment			10	10	20	20	20	20
of which Additional Duties Commitment			10 <sup>pe</sup>	10 <sup>p</sup>	10 <sup>p</sup>	10 <sup>p</sup>	20 <sup>p</sup>	30 <sup>p</sup>
of which High Readiness Reserve			-	-	-	-	-	-
Active Regular Reserve <sup>7</sup>			290 <sup>e</sup>	300 <sup>p</sup>	310 <sup>p</sup>	330 <sup>p</sup>	340 <sup>p</sup>	360 <sup>p</sup>
of which mobilised			_ e	_ p	<b>-</b> p	<b>-</b> p	_ p	<b>-</b> p
of which Full Time Reserve Service <sup>6</sup>			280	300	310	320	330	350
Full Commitment			40	40	40	40	40	60
Limited Commitment			160	160	160	170	170	200
Home Commitment			40	50	50	60	60	90
of which Additional Duties Commitment			~ <sup>e</sup>	10 <sup>p</sup>	~ <sup>p</sup>	~ <sup>p</sup>	~ <sup>p</sup>	10 <sup>p</sup>
of which High Readiness Reserve			-	=	-	-	-	-
Sponsored Reserve			1 950	1 910	1 860	1 820	1 810	1 780
of which Royal Fleet Auxiliary <sup>β</sup>		••	1 690	1 620	1 600	1 580	1 560	1 550

- 1. Naval Service Personnel comprises the Royal Navy, Royal Marines, Royal Naval Reserve (RNR), Royal Marine Reserve (RMR), Active Royal Fleet Reserve (RFR) and the Royal Naval Reserve Sponsored Reserve. University Royal Naval Units (URNU) are excluded.
- 2. For more information on the Regular requirement and which members of the UK Armed Forces count towards this, please see Table 5b.
- 3. This is the trained strength counting towards the target for the Future Reserves 2020 Maritime Reserve. For more information on the target and which volunteer reserve personnel count towards it please see Table 6a.
- 4. UK Regulars are full time Naval Service personnel (Royal Navy and Royal Marines), including Nursing Services, but excluding Full Time Reserve Service (FTRS) personnel, and mobilised Reservists. Unless otherwise stated, includes trained and untrained personnel.
- 5. The Naval Service Volunteer Reserve comprises the Royal Naval Reserve and the Royal Marine Reserve.
- 6. For information on the Full Time Reserve Service (FTRS), and an explanation of the different commitments, please see the Glossary.
- 7. The Naval Service Regular Reserve is known as the Royal Fleet Reserve (RFR) and comprises ex-Regular Royal Navy and Royal Marines personnel who retain a liability to be called up for military service in times of need. The "active" component identified here comprises ex-Regular personnel who have applied to return to military service on a fixed term reserve contract. For more information on Active Regular Reserve contracts please see the Glossary.
- 8. Although all of the Royal Fleet Auxiliary are employed as civilians, approximately 80 per cent of them are also on sponsored reserve contracts and are shown here as a subset of the sponsored reserve. The Defence Statistics Quarterly Civilian Personnel Report publishes all of the RFA personnel, including those on sponsored reserve contracts, and will provide a breakdown by sponsored reserve status later in the year. For more information on the RFA please see the Glossary.

Table 3 shows the total trained and untrained strength of all Regular, Full time and Reserve, Army Service personnel

The total strength of all Army Service personnel at 1 January 2014 was **123,690**. This is a **decrease of 5,780** since October 2013, and a **decrease of 9,950** since January 2013. The Army UK Regular Forces have **decreased by 7,940** since January 2013. The Army Volunteer Reserve has **decreased by 1,880** since January 2013, and the Active Regular Reserve has **increased by 240**.

The reduction in the Army UK Regular Forces is in line with the planned Future Force 2020, as set out in the 2010 Strategic Defence and Security Review (SDSR). The SDSR initially set out a reduction of 7,000 UK Regular Forces personnel, however following an internal "Three Month Review", in 2011 an additional 12,000 reductions were announced, bringing the Army Regular Force down to 82,000 by 2020. In 2012 the Army 2020 White Paper was published, setting out how the Army plans to achieve its Future Force targets. The Future Reserves 2020 (FR20) programme, which aims to increase the size of the Reserve Force, targets a specific population within the Volunteer Reserve. For information on the FR20 targets and details of the Volunteer Reserve personnel that count towards these targets please see **Table 6a**.

Table 3 - Army - Trained and untrained strength of all Regular, Full time and Reserve, Service personnel

	2010 1 Apr	2011 1 Apr	2012 1 Apr	2013 1 Jan	2013 1 Apr	2013 1 Jul	2013 1 Oct	2014 1 Jan
	т дрі	і дрі			•			
Army Service Personnel <sup>1</sup>		••	138 990	133 640 <sup>e</sup>	133 490 <sup>e</sup>	131 020 <sup>e</sup>	129 470 <sup>e</sup>	123 690 <sup>e</sup>
Trained and counted against Requirement <sup>2</sup>	102 260	101 340	98 600	94 610	93 940	92 510	91 850	88 060
Trained FR20 population <sup>3</sup>			19 410 <sup>p</sup>	19 200 <sup>p</sup>	19 230 <sup>p</sup>	19 120 <sup>p</sup>	19 090 <sup>p</sup>	19 150 <sup>p</sup>
UK Regular Forces⁴	108 920	106 240	104 250	99 740	99 730	98 030	97 030	91 800
Gurkhas	3 840	3 910	3 820	3 440	3 510	3 200	3 160	3 100
Military Provost Guard Service			2 630	2 740	2 770	2 760	2 730	2 730
Locally Engaged Personnel			210	200	200	210	220	200
Volunteer Reserve			27 380	26 750	26 500	25 970	25 380	24 880
of which mobilised			1 170 <sup>p</sup>	1 040 <sup>p</sup>	1 140 <sup>p</sup>	870 <sup>p</sup>	1 030 <sup>p</sup>	630 <sup>p</sup>
of which Full Time Reserve Service <sup>5</sup>			680	770 <sup>e</sup>	830 <sup>e</sup>	970 <sup>e</sup>	1 020 <sup>e</sup>	1 040 <sup>e</sup>
Full Commitment			160	120 <sup>e</sup>	120 <sup>e</sup>	120 <sup>e</sup>	120 <sup>e</sup>	100 <sup>e</sup>
Limited Commitment			-	_ e	_ e	_ e	_ e	_ e
Home Commitment			520	650 <sup>e</sup>	710 <sup>e</sup>	850 <sup>e</sup>	900 <sup>e</sup>	940 <sup>e</sup>
of which Additional Duties Commitment			460 <sup>p</sup>	640 <sup>p</sup>	780 <sup>p</sup>	700 <sup>p</sup>	730 <sup>p</sup>	890 <sup>p</sup>
of which High Readiness Reserve			80 <sup>p</sup>	80 <sup>p</sup>	100 <sup>p</sup>	120 <sup>p</sup>	100 <sup>p</sup>	100 <sup>p</sup>
of which Non-Regular Permanent Staff			1 220 <sup>p</sup>	1 030 <sup>p</sup>	960 <sup>p</sup>	880 <sup>p</sup>	820 <sup>p</sup>	760 <sup>p</sup>
of which Expeditionary Forces Institute			20 <sup>p</sup>	10 <sup>p</sup>	20 <sup>p</sup>	20 <sup>p</sup>	10 <sup>p</sup>	10 <sup>p</sup>
Active Regular Reserve <sup>6</sup>			510	600 <sup>e</sup>	650 <sup>e</sup>	720 <sup>e</sup>	810 <sup>e</sup>	840 <sup>e</sup>
of which mobilised			20	10	10	10	10	10
of which Full Time Reserve Service <sup>5</sup>			500	600 <sup>e</sup>	640 <sup>e</sup>	720 <sup>e</sup>	810 <sup>e</sup>	840 <sup>e</sup>
Full Commitment			40	30 <sup>e</sup>	20 <sup>e</sup>	20 <sup>e</sup>	20 <sup>e</sup>	20 <sup>e</sup>
Limited Commitment			10	_ e	_ e	_ e	_ e	_ e
Home Commitment			450	560 <sup>e</sup>	610 <sup>e</sup>	690 <sup>e</sup>	790 <sup>e</sup>	820 <sup>e</sup>
of which Additional Duties Commitment			-	-	-	-	-	-
of which High Readiness Reserve			-	-	-	-	-	-
Sponsored Reserve			100	90	80	90	90	90
FTRS (of unknown origin) <sup>7</sup>			90 <sup>e</sup>	80 <sup>e</sup>	60 <sup>e</sup>	50 <sup>e</sup>	40 <sup>e</sup>	40 <sup>e</sup>
Full Commitment			20 <sup>e</sup>	10 <sup>e</sup>	10 <sup>e</sup>	~ <sup>e</sup>	~ <sup>e</sup>	10 <sup>e</sup>
Limited Commitment			~ <sup>e</sup>	~ <sup>e</sup>	~ <sup>e</sup>	- e	- e	_ e
Home Commitment			70 <sup>e</sup>	70 <sup>e</sup>	50 <sup>e</sup>	40 <sup>e</sup>	40 <sup>e</sup>	40 <sup>e</sup>

- 1. Army Service Personnel comprises the UK Regular Forces, Gurkhas, Locally Engaged Personnel (LEP), Military Provost Guard Service (MPGS), the Army Volunteer Reserve, the Army Active Regular Reserve, the Army Sponsored Reserve, and FTRS of unknown origin. University Officer Training Corps (UOTC) are excluded.
- 2. For more information on the Regular requirement and which members of the UK Armed Forces count towards this, please see Table 5b.
- 3. This is the trained strength counting towards the target for the Future Reserves 2020 Army Reserve. For more information on the target and which volunteer reserve personnel count towards it please see Table 6a.
- 4. UK Regular Forces comprises full time trained and untrained personnel and excludes Gurkhas, Full Time Reserve Service (FTRS) and mobilised reservists.
- 5. The Army has a number of Full Time Reserve Service (FTRS) personnel whom they are unable to identify whether they are from the Volunteer or the Regular Reserve, these personnel are reported at the foot of this table, and all FTRS figures are reported as estimates. For information on the FTRS, and an explanation of the different Commitments, please see the Glossary
- 6. The Army Regular Reserve comprises ex-Regular Army personnel who retain a liability to be called up for military service in times of need. The "active" component identified here comprises ex-Regular personnel who have applied to return to military service on a fixed term reserve contract. For more information on Active Regular Reserve contracts please see the Glossary.
- 7. These personnel are on FTRS contracts, however, at the time extract, the Army was unable to identify whether they were Volunteer or Regular Reserve personnel.

Table 4 shows the total trained and untrained strength of all Regular, Full time and Reserve, Royal Air Force Service personnel

The total strength of all Royal Air Force (RAF) Service personnel at 1 January 2014 was **37,810**. This is a **decrease of 310** since October 2013, and a **decrease of 1,680** since January 2013. The RAF UK Regular Forces have **decreased by 1,940** since January 2013. The Volunteer Reserve, the Active Regular Reserve and the Sponsored Reserve have all increased during this time.

The reduction in the RAF UK Regular Forces is in line with the planned Future Force 2020, as set out in the 2010 Strategic Defence and Security Review (SDSR). The SDSR sets out a reduction of 5,000 RAF UK Regular Forces personnel, to reach a Regular Force size of 33,000 by 2015. The Future Reserves 2020 (FR20) programme, which aims to increase the size of the Reserve Force, targets a specific population within the Volunteer Reserve. For information on the FR20 targets and details of the personnel that count towards these targets please see **Table 6a**.

Table 4 - Royal Air Force - Trained and untrained strength of all Regular, Full time and Reserve, Service personnel

	2010	2011	2012	2013	2013	2013	2013	2014
	1 Apr	1 Apr	1 Apr	1 Jan	1 Apr	1 Jul	1 Oct	1 Jan
Royal Air Force Service Personnel <sup>1</sup>			41 990	39 480	39 110	38 470	38 120	37 810
Trained and counted against Requirement <sup>2</sup>	40 130	40 090	38 120	35 820	35 350	34 610	34 130	33 680
Trained FR20 population <sup>3</sup>			970 <sup>pe</sup>	1 010 pe	1 050 pe	1 000 pe	990 pe	1 040 <sup>p</sup>
UK Regular Forces⁴	44 050	42 460	40 000	37 460	37 030	36 370	35 920	35 520
Volunteer Reserve			1 520	1 520	1 540	1 520	1 570	1 600
of which mobilised			60 <sup>p</sup>	60 <sup>p</sup>	90 <sup>p</sup>	100 <sup>p</sup>	90 <sup>p</sup>	70 <sup>p</sup>
of which Full Time Reserve Service <sup>5</sup>			140	160	160	160	160	180
Full Commitment			-	-	-	-	-	-
Limited Commitment			120	130	130	140	140	150
Home Commitment			20	20	20	20	20	20
of which Additional Duties Commitment			20 <sup>p</sup>	10 <sup>p</sup>	10 <sup>p</sup>	10 <sup>p</sup>	10 <sup>p</sup>	10 <sup>p</sup>
of which High Readiness Reserve			20 <sup>p</sup>	30 <sup>p</sup>	30 <sup>p</sup>	30 <sup>p</sup>	40 <sup>p</sup>	40 <sup>p</sup>
Active Regular Reserve <sup>6</sup>			360	410	440	490	510	560
of which mobilised			20	30	30	40	30	30
of which Full Time Reserve Service <sup>5</sup>			290	330	360	390	420	460
Full Commitment			-	-	-	-	-	-
Limited Commitment			140	160	180	210	230	260
Home Commitment			150	170	180	180	190	200
of which Additional Duties Commitment			50	60	60	60	60	60
of which High Readiness Reserve			-	-	-	-	-	-
Sponsored Reserve		••	100	100	100	100	120	130

- 1. Royal Air Force (RAF) Service Personnel comprises the RAF Regular Force, the Royal Auxiliary Air Force, the Active Royal Air Force Reserve, and the RAF Sponsored Reserve. University Air Squadron (UAS) are excluded.
- 2. For more information on the Regular requirement and which members of the UK Armed Forces count towards this, please see Table 5b.
- 3. This is the trained strength counting towards the target for the Future Reserves 2020 Royal Auxiliary Air Force. For more information on the target and which personnel count towards it please see Table 6a.
- 4. UK Regular Forces comprise full time trained and untrained personnel and excludes Gurkhas, Full Time Reserve Service (FTRS) and mobilised reservists.
- 5. For information on the Full Time Reserve Service (FTRS), and an explanation of the different commitments, please see the Glossary.
- 6. The RAF Regular Reserve comprises ex-Regular RAF personnel who retain a liability to be called up for military service in times of need. The "active" component identified here comprises ex-Regular personnel who have applied to return to military service on a fixed term reserve contract. For more information on Active Regular Reserve contracts please see the Glossary.

#### **Full Time UK Armed Forces**

**Tables 5a, b and c** provide detail on the **strengths** of, and the **requirements** for, the **Full-time UK Armed Forces** (which comprises UK Regular Forces, Gurkhas and Full Time Reserve Service (FTRS) personnel), by Service and Rank, plus detail regarding the surplus / deficit in the trained strength.

#### **Background**

The strength of (defined as the number of personnel in) each Service is in part determined by its requirements. Currently the Naval Service is in surplus whilst the RAF has been in deficit since July 2005, and Army are currently in deficit (see Graphs 5.2 to 5.10).

The **requirement** for the UK Armed Forces is the number of trained service personnel needed, based on the Defence Planning Round set for each of the three Services.

The **surplus / deficit** in the trained strength of the Services is calculated as the difference between the number of trained (which comprises military personnel who have completed Phase 1 and 2 training [see Glossary for more detail]) UK Armed Forces personnel and their requirement. The surplus / deficit is one indicator of each of the Service's ability to execute military tasks. Other indicators include the surplus / deficit within key trades or in specific Ranks.

The requirement for UK Armed Forces personnel has decreased across all three Services overall since April 2007 (see **Graph 5.1** for an illustration of this trend), although there were slight increases in Army and RAF requirements in the financial year 2010/11. The overall decrease in requirement in each of the Services has been proportionally similar however the requirement for Officers has fallen more slowly than that for Other Ranks. This trend is illustrated in **Graphs 5.2 to 5.10**.

The main factors which affect decisions about the size of the Armed Forces required by the MOD, to achieve success in its military tasks include:

- a) changes in technology, the introduction of new equipment and restructuring that leads to equipment becoming obsolete or surplus to requirements;
- b) the type of ongoing operations that are being conducted and the development of emerging threats.

The full-time **trained strength** of the UK Armed Forces comprises all full-time military personnel (or strength) in the UK Armed Forces who have completed Phase 1 and 2 training (see Glossary for more details concerning training).

For more detail on the full-time, both trained and untrained, strengths of UK Armed Forces; see Tables 5a - 5c.

#### Surplus / Deficit in trained strength of the UK Armed Forces against the requirement

- Overall the UK Armed Forces **requirement** for manpower was **160,420** at 1 January 2014, representing a **decrease of 850** (0.5 per cent) since 1 October 2013 and a **decrease of 5,500** (3.3 per cent) since 1 January 2013. See **Table 5b**.
- Since 1 January 2013 the overall requirement for all three Services has decreased. The Naval Service requirement decreased by 1,200, the
  Army requirement decreased by 3,140 and the Royal Air Force requirement decreased by 1,160.
- Comparisons between strength and requirement for each Service by Officer and Rank are illustrated in **Graphs 5.2 to 5.10**. Since 2008, strength has been below requirement in Other Ranks apart from the Naval Service which has been in surplus after April 2013. Currently the Army and RAF are both in deficit whilst the Naval Service has been in surplus since January 2013, following reductions in the requirement. **Graph 5.1** illustrates the Tri-Service trend since April 2007.
- The **surplus / deficit** of strength against requirement in the UK Armed Forces was a **deficit of 7,980** (5.0 per cent of requirement) at 1 January 2014, an increase compared with a **deficit of 4,580** (2.8 per cent of requirement) at 1 October 2013, and an increase compared with the **deficit of 3,670** (2.2 per cent of requirement) at 1 January 2013. This increasing deficit against requirement is likely due to redundancies and reduced intake. The recent exit of Army personnel through Tranche 3 of the redundancy programme is an important factor the increasing Army deficit.
- At 1 January 2014, the full-time trained strengths of the Army and RAF were both below the requirements. The Naval Service had a 1.0 per cent surplus against requirement, the Army had a 7.1 per cent deficit against requirement and the RAF had a 4.5 per cent deficit against requirement
- These trends are likely to continue due to the **SDSR** decision to reduce the size of the Regular Armed Forces by around 17,000 posts (around 5,000 each from the RN and RAF and approximately 7,000 from the Army). A further reduction of 12,000 (for a total reduction of 19,000 Army posts) was subsequently announced as a result of the **3ME**.

Table 5a outlines the strength of the full-time UK Armed Forces, which comprises all UK Regular Forces, Gurkhas and all Full Time Reserve Service (FTRS) personnel, both trained and untrained, by Service.

The majority of FTRS personnel serve in support roles which are vital to Defence, but do not form part of the UK Regulars.

**Gurkhas** are employed under the 1947 Tri-Partite Agreement terms and conditions and after 5 years are eligible for a transfer to the UK Regulars should they wish (more information on what defines FTRS and Gurkhas can be found in the Glossary).

• As at 1 January 2014 the full-time UK Armed Forces comprised **166,800** personnel of which **152,440** were trained and counted against the requirement (see **Table 5b** for more detail on full time trained personnel and requirements) and there were **11,580** untrained personnel (see **Table 5c**). There were **2,780** trained Full-Time Reserve Service (FTRS) personnel not counted against the requirement but serving against an additional requirement (see in the Annex, **Table 5bi**) as at 1 January 2014.

Table 5a - Strength of UK Armed Forces <sup>1</sup> - full-time trained and untrained personnel

Table 5a - Strength of UK Armed				•				
	2010	2011	2012	2013	2013	2013	2013	2014
	1 Apr	1 Apr	1 Apr	1 Jan	1 Apr	1 Jul	1 Oct	1 Jan
ALL SERVICES	197 820	192 330	185 690	177 230	176 660	173 980	172 530	166 800
of which UK Regular Forces <sup>2</sup>	191 710	186 360	179 800	171 480	170 710	168 080	166 460	160 650
Officers	32 970	32 730	31 610	30 210	30 110	29 870	29 740	29 220
UK Regular Forces	31 930	31 830	30 700	29 200	29 060	28 750	28 540	27 960
Gurkhas	140	130	120	120	120	110	110	110
FTRS <sup>3</sup>	900	770	780	900	930	1 010	1 080	1 150
Full Commitment	360	210	140	140	130	130	140	140
Limited Commitment	170	170	150	170	180	180	190	220
Home Commitment	360	390	500	600	630	700	760	790
Other Ranks	164 860	159 600	154 080	147 020	146 550	144 110	142 790	137 580
UK Regular Forces	159 780	154 530	149 100	142 290	141 650	139 330	137 920	132 690
Gurkhas	3 700	3 780	3 700	3 320	3 390	3 080	3 050	2 990
FTRS <sup>3</sup>	1 380	1 290	1 280	1 410	1 510	1 700	1 820	1 890
Full Commitment	590	380	180	140	140	150	150	130
Limited Commitment	320	330	320	320	340	370	380	410
Home Commitment	470	580	780	950	1,020	1,180	1,290	1,350
NAVAL SERVICE	39 310	38 090	35 900	34 660	34 360	34 110	33 970	33 820
of which UK Regular Forces <sup>2</sup>	38 730	37 660	35 540	34 290	33 960	33 680	33 520	33 340
Officers	7 620	7 520	7 280	7 080	7 050	6 970	7 000	6 940
UK Regular Forces	7 460	7 410	7 190	6 980	6 940	6 860	6 880	6 810
FTRS <sup>3</sup>	160	110	80	100	110	110	120	130
Full Commitment	80	50	50	50	50	60	70	70
Limited Commitment	40	40	30	30	30	30	30	30
	_		30 10	20				30
Home Commitment	30	20	-		20	20	30	
Other Ranks	31 680	30 570	28 630	27 580	27 310	27 140	26 970	26 880
UK Regular Forces	31 270	30 240	28 350	27 310	27 020	26 830	26 640	26 530
FTRS <sup>3</sup>	420	320	280	270	290	310	330	350
Full Commitment	110	70	50	50	60	70	70	70
Limited Commitment	190	180	170	170	170	180	180	190
Home Commitment	120	70	50	60	60	70	80	90
ARMY	114 020	111 330	109 350	104 620	104 760	102 950	102 060	96 820
of which UK Regular Forces <sup>2</sup>	108 920	106 240	104 250	99 740	99 730	98 030	97 030	91 800
Officers	15 330	15 370	15 140	14 640	14 620	14 600	14 520	14 110
UK Regular Forces	14 640	14 760	14 480	13 910	13 890	13 820	13 680	13 250
Gurkhas	140	130	120	10 0 10		110		110
				120	120		110	
I FTRS <sup>3</sup>				120 610	120 620		110 720	
FTRS <sup>3</sup>	550	480	540	610	620	680	720	750
Full Commitment	550 250	480 140	540 90	610 <i>80</i>	620 <i>70</i>			
Full Commitment Limited Commitment	550 250 20	480 140 10	540 90 10	610 <i>80</i> 10	620 70 10	680 <i>70</i> ~	720 60 ~	750 60 ~
Full Commitment Limited Commitment Home Commitment	550 250 20 280	480 140 10 320	540 90 10 440	610 80 10 520	620 70 10 540	680 70 ~ 610	720 60 ~ 660	750 60 ~ 690
Full Commitment Limited Commitment Home Commitment Other Ranks	550 250 20 280 <b>98 690</b>	480 140 10 320 <b>95 960</b>	540 90 10 440 <b>94 210</b>	610 80 10 520 <b>89 990</b>	620 70 10 540 <b>90 140</b>	680 70 ~ 610 <b>88 350</b>	720 60 ~ 660 <b>87 540</b>	750 60 ~ 690 <b>82 710</b>
Full Commitment Limited Commitment Home Commitment Other Ranks UK Regular Forces	550 250 20 280 <b>98 690</b> 94 280	480 140 10 320 <b>95 960</b> 91 480	540 90 10 440 <b>94 210</b> 89 780	610 80 10 520 <b>89 990</b> 85 830	620 70 10 540 <b>90 140</b> 85 840	680 70 ~ 610 <b>88 350</b> 84 210	720 60 ~ 660 <b>87 540</b> 83 340	750 60 ~ 690 <b>82 710</b> 78 550
Full Commitment Limited Commitment Home Commitment Other Ranks UK Regular Forces Gurkhas	550 250 20 280 <b>98 690</b> 94 280 3 700	480 140 10 320 <b>95 960</b> 91 480 3 780	540 90 10 440 <b>94 210</b> 89 780 3 700	610 80 10 520 <b>89 990</b> 85 830 3 320	620 70 10 540 <b>90 140</b> 85 840 3 390	680 70 ~ 610 <b>88 350</b> 84 210 3 080	720 60 ~ 660 <b>87 540</b> 83 340 3 050	750 60 ~ 690 <b>82 710</b> 78 550 2 990
Full Commitment Limited Commitment Home Commitment Other Ranks UK Regular Forces Gurkhas FTRS <sup>3</sup>	550 250 20 280 <b>98 690</b> 94 280 3 700 710	480 140 10 320 <b>95 960</b> 91 480 3 780 700	540 90 10 440 <b>94 210</b> 89 780 3 700 730	610 80 10 520 <b>89 990</b> 85 830 3 320 840	620 70 10 540 <b>90 140</b> 85 840 3 390 910	680 70 ~ 610 <b>88 350</b> 84 210 3 080 1,050	720 60 ~ 660 <b>87 540</b> 83 340 3 050 1,150	750 60 ~ 690 <b>82 710</b> 78 550 2 990 1,170
Full Commitment Limited Commitment Home Commitment Other Ranks UK Regular Forces Gurkhas	550 250 20 280 <b>98 690</b> 94 280 3 700	480 140 10 320 <b>95 960</b> 91 480 3 780	540 90 10 440 <b>94 210</b> 89 780 3 700	610 80 10 520 <b>89 990</b> 85 830 3 320	620 70 10 540 <b>90 140</b> 85 840 3 390	680 70 ~ 610 <b>88 350</b> 84 210 3 080	720 60 ~ 660 <b>87 540</b> 83 340 3 050	750 60 ~ 690 <b>82 710</b> 78 550 2 990
Full Commitment Limited Commitment Home Commitment Other Ranks UK Regular Forces Gurkhas FTRS <sup>3</sup>	550 250 280 280 <b>98 690</b> 94 280 3 700 710 480	480 140 10 320 <b>95 960</b> 91 480 3 780 700 310	540 90 10 440 <b>94 210</b> 89 780 3 700 730 130	610 80 10 520 <b>89 990</b> 85 830 3 320 840 80	620 70 10 540 <b>90 140</b> 85 840 3 390 910 80	680 70 ~ 610 <b>88 350</b> 84 210 3 080 1,050 80 ~	720 60 ~ 660 <b>87 540</b> 83 340 3 050 1,150 80 ~	750 60 ~ 690 <b>82 710</b> 78 550 2 990 1,170 60 ~
Full Commitment Limited Commitment Home Commitment Other Ranks UK Regular Forces Gurkhas FTRS <sup>3</sup> Full Commitment	550 250 20 280 <b>98 690</b> 94 280 3 700 710	480 140 10 320 <b>95 960</b> 91 480 3 780 700 310	540 90 10 440 <b>94 210</b> 89 780 3 700 730 130	610 80 10 520 <b>89 990</b> 85 830 3 320 840 80	620 70 10 540 <b>90 140</b> 85 840 3 390 910 80	680 70 ~ 610 <b>88 350</b> 84 210 3 080 1,050 80	720 60 ~ 660 <b>87 540</b> 83 340 3 050 1,150 80	750 60 ~ 690 <b>82 710</b> 78 550 2 990 1,170
Full Commitment Limited Commitment Home Commitment Other Ranks UK Regular Forces Gurkhas FTRS <sup>3</sup> Full Commitment Limited Commitment	550 250 280 280 <b>98 690</b> 94 280 3 700 710 480	480 140 10 320 <b>95 960</b> 91 480 3 780 700 310	540 90 10 440 <b>94 210</b> 89 780 3 700 730 130	610 80 10 520 <b>89 990</b> 85 830 3 320 840 80	620 70 10 540 <b>90 140</b> 85 840 3 390 910 80	680 70 ~ 610 <b>88 350</b> 84 210 3 080 1,050 80 ~	720 60 ~ 660 <b>87 540</b> 83 340 3 050 1,150 80 ~	750 60 ~ 690 <b>82 710</b> 78 550 2 990 1,170 60 ~
Full Commitment Limited Commitment Home Commitment Other Ranks UK Regular Forces Gurkhas FTRS³ Full Commitment Limited Commitment Home Commitment ROYAL AIR FORCE	550 250 20 280 <b>98 690</b> 94 280 3 700 710 480 ~	480 140 10 320 <b>95 960</b> 91 480 3 780 700 310 ~	540 90 10 440 <b>94 210</b> 89 780 3 700 730 130 ~ 600	610 80 10 520 <b>89 990</b> 85 830 3 320 840 80 ~	620 70 10 540 <b>90 140</b> 85 840 3 390 910 80 ~ 830	680 70 ~ 610 <b>88 350</b> 84 210 3 080 1,050 80 ~ 970	720 60 ~ 660 <b>87 540</b> 83 340 3 050 1,150 80 ~ 1,070	750 60 ~ 690 <b>82 710</b> 78 550 2 990 1,170 60 ~ 1,110
Full Commitment Limited Commitment Home Commitment Other Ranks UK Regular Forces Gurkhas FTRS³ Full Commitment Limited Commitment Home Commitment ROYAL AIR FORCE of which UK Regular Forces²	550 250 280 280 98 690 94 280 3 700 710 480 ~ 230 44 500 44 050	480 140 10 320 <b>95 960</b> 91 480 3 780 700 310 ~ 390 <b>42 920</b> 42 460	540 90 10 440 <b>94 210</b> 89 780 3 700 730 130 ~ 600 <b>40 440</b> 40 000	610 80 10 520 <b>89 990</b> 85 830 3 320 840 80 ~ 760 <b>37 940</b> 37 460	620 70 10 540 <b>90 140</b> 85 840 3 390 910 80 ~ 830 <b>37 540</b> 37 030	680 70 ~ 610 <b>88 350</b> 84 210 3 080 1,050 80 ~ 970 <b>36 920</b> 36 370	720 60 ~ 660 <b>87 540</b> 83 340 3 050 1,150 80 ~ 1,070 <b>36 500</b> 35 920	750 60 ~ 690 <b>82 710</b> 78 550 2 990 1,170 60 ~ 1,110 <b>36 160</b> 35 520
Full Commitment Limited Commitment Home Commitment Other Ranks UK Regular Forces Gurkhas FTRS³ Full Commitment Limited Commitment Home Commitment ROYAL AIR FORCE of which UK Regular Forces² Officers	550 250 280 <b>98 690</b> 94 280 3 700 710 480 ~ 230 <b>44 500</b> 44 050 <b>10 010</b>	480 140 10 320 <b>95 960</b> 91 480 3 780 700 310 ~ 390 <b>42 920</b> 42 460 <b>9 840</b>	540 90 10 440 <b>94 210</b> 89 780 3 700 730 130 ~ 600 <b>40 440</b> 40 000 <b>9 200</b>	610 80 10 520 <b>89 990</b> 85 830 3 320 840 80 ~ 760 <b>37 940</b> 37 460 <b>8 490</b>	620 70 10 540 <b>90 140</b> 85 840 3 390 910 80 ~ 830 <b>37 540</b> 37 030 <b>8 440</b>	680 70 ~ 610 <b>88 350</b> 84 210 3 080 1,050 80 ~ 970 <b>36 920</b> 36 370 <b>8 300</b>	720 60 ~ 660 <b>87 540</b> 83 340 3 050 1,150 80 ~ 1,070 <b>36 500</b> 35 920 <b>8 220</b>	750 60 ~ 690 <b>82 710</b> 78 550 2 990 1,170 60 ~ 1,110 <b>36 160</b> 35 520 <b>8 170</b>
Full Commitment Limited Commitment Home Commitment Other Ranks UK Regular Forces Gurkhas FTRS³ Full Commitment Limited Commitment Home Commitment ROYAL AIR FORCE of which UK Regular Forces² Officers UK Regular Forces	550 250 280 <b>98 690</b> 94 280 3 700 710 480 ~ 230 <b>44 500</b> 44 050 <b>10 010</b> 9 820	480 140 10 320 95 960 91 480 3 780 700 310 ~ 390 42 920 42 460 9 840 9 660	540 90 10 440 <b>94 210</b> 89 780 3 700 730 130 ~ 600 <b>40 440</b> 40 000 <b>9 200</b> 9 030	610 80 10 520 <b>89 990</b> 85 830 3 320 840 80 ~ 760 <b>37 940</b> 37 460 <b>8 490</b> 8 300	620 70 10 540 <b>90 140</b> 85 840 3 390 910 80 ~ 830 <b>37 540</b> 37 030 <b>8 440</b> 8 230	680 70 ~ 610 <b>88 350</b> 84 210 3 080 1,050 80 ~ 970 <b>36 920</b> 36 370 <b>8 300</b> 8 080	720 60 ~ 660 <b>87 540</b> 83 340 3 050 1,150 80 ~ 1,070 <b>36 500</b> 35 920 <b>8 220</b> 7 980	750 60 ~ 690 82 710 78 550 2 990 1,170 60 ~ 1,110 36 160 35 520 8 170 7 900
Full Commitment Limited Commitment Home Commitment Other Ranks  UK Regular Forces Gurkhas FTRS³ Full Commitment Limited Commitment Home Commitment Whome Commitment Home Commitment Home Commitment ROYAL AIR FORCE of which UK Regular Forces² Officers UK Regular Forces FTRS³	550 250 280 <b>98 690</b> 94 280 3 700 710 480 ~ 230 <b>44 500</b> 44 050 <b>10 010</b> 9 820 190	480 140 10 320 95 960 91 480 3 780 700 310 ~ 390  42 920 42 460 9 840 9 660 180	540 90 10 440 <b>94 210</b> 89 780 3 700 730 130 ~ 600 <b>40 440</b> 40 000 <b>9 200</b> 9 030 160	610 80 10 520 <b>89 990</b> 85 830 3 320 840 80 ~ 760 <b>37 940</b> 37 460 <b>8 490</b>	620 70 10 540 <b>90 140</b> 85 840 3 390 910 80 ~ 830 <b>37 540</b> 37 030 <b>8 440</b> 8 230 200	680 70 ~ 610 <b>88 350</b> 84 210 3 080 1,050 80 ~ 970 <b>36 920</b> 36 370 <b>8 300</b>	720 60 ~ 660 <b>87 540</b> 83 340 3 050 1,150 80 ~ 1,070 <b>36 500</b> 35 920 <b>8 220</b>	750 60 ~ 690 82 710 78 550 2 990 1,170 60 ~ 1,110 36 160 35 520 8 170 7 900 270
Full Commitment Limited Commitment Home Commitment Other Ranks  UK Regular Forces Gurkhas FTRS³ Full Commitment Limited Commitment Home Commitment Whome Commitment Home Commitment Home Commitment FOYAL AIR FORCE of which UK Regular Forces² Officers UK Regular Forces FTRS³ Full Commitment	550 250 280 <b>98 690</b> 94 280 3 700 710 480 ~ 230 <b>44 500</b> 44 050 <b>10 010</b> 9 820 190 30	480 140 10 320 95 960 91 480 3 780 700 310 ~ 390  42 920 42 460 9 840 9 660 180 10	540 90 10 440 <b>94 210</b> 89 780 3 700 730 130 ~ 600 <b>40 440</b> 40 000 <b>9 200</b> 9 030 160 ~	610 80 10 520 <b>89 990</b> 85 830 3 320 840 80 ~ 760 <b>37 940</b> 37 460 <b>8 490</b> 8 300 190	620 70 10 540 <b>90 140</b> 85 840 3 390 910 80 ~ 830 <b>37 540</b> 37 030 <b>8 440</b> 8 230 200 ~	680 70 ~ 610 <b>88 350</b> 84 210 3 080 1,050 80 ~ 970 <b>36 920</b> 36 <b>370</b> <b>8 300</b> 8 080 220 ~	720 60 ~ 660 <b>87 540</b> 83 340 3 050 1,150 80 ~ 1,070 <b>36 500</b> 35 920 <b>8 220</b> 7 980 230	750 60 ~ 690 82 710 78 550 2 990 1,170 60 ~ 1,110 36 160 35 520 8 170 7 900 270 10
Full Commitment Limited Commitment Home Commitment Other Ranks  UK Regular Forces Gurkhas FTRS³ Full Commitment Limited Commitment Home Commitment Whome Commitment Home Commitment FOYAL AIR FORCE of which UK Regular Forces² Officers  UK Regular Forces FTRS³ Full Commitment Limited Commitment	550 250 280 <b>98 690</b> 94 280 3 700 710 480 ~ 230 <b>44 500</b> 44 050 <b>10 010</b> 9 820 190 30 120	480 140 10 320 95 960 91 480 3 780 700 310 ~ 390  42 920 42 460 9 840 9 660 180 10 120	540 90 10 440 <b>94 210</b> 89 780 3 700 730 130 ~ 600 <b>40 440</b> 40 000 <b>9 200</b> 9 030 160 ~ 110	610 80 10 520 <b>89 990</b> 85 830 3 320 840 80 ~ 760 <b>37 940</b> 37 460 <b>8 490</b> 8 300 190 - 130	620 70 10 540 <b>90 140</b> 85 840 3 390 910 80 ~ 830 <b>37 540</b> 37 030 <b>8 440</b> 8 230 200 ~ 140	680 70 ~ 610 <b>88 350</b> 84 210 3 080 1,050 80 ~ 970 <b>36 920</b> 36 <b>370</b> <b>8 300</b> 8 080 220 ~ 150	720 60 ~ 660 <b>87 540</b> 83 340 3 050 1,150 80 ~ 1,070 <b>36 500</b> 35 920 <b>8 220</b> 7 980 230 — 160	750 60 ~ 690 82 710 78 550 2 990 1,170 60 ~ 1,110 36 160 35 520 8 170 7 900 270 10 180
Full Commitment Limited Commitment Home Commitment Other Ranks UK Regular Forces Gurkhas FTRS³ Full Commitment Limited Commitment Home Commitment With UK Regular Forces² Officers UK Regular Forces FTRS³ Full Commitment  Limited Commitment  Home Commitment	550 250 280 <b>98 690</b> 94 280 3 700 710 480 ~ 230 <b>44 500</b> 44 050 <b>10 010</b> 9 820 190 30 120 50	480 140 10 320 95 960 91 480 3 780 700 310 ~ 390  42 920 42 460 9 840 9 660 180 10 120 50	540 90 10 440 <b>94 210</b> 89 780 3 700 730 130 ~ 600 <b>40 440</b> 40 000 <b>9 200</b> 9 030 160 ~ 110 50	610 80 10 520 <b>89 990</b> 85 830 3 320 840 80 ~ 760 <b>37 940</b> 37 460 <b>8 490</b> 8 300 190 - 130 60	620 70 10 540 <b>90 140</b> 85 840 3 390 910 80 ~ 830 <b>37 540</b> 37 030 <b>8 440</b> 8 230 200 ~ 140 60	680 70 ~ 610 <b>88 350</b> 84 210 3 080 1,050 80 ~ 970 <b>36 920</b> 36 <b>370</b> <b>8 300</b> 8 080 220 ~ 150 60	720 60 660 87 540 83 340 3 050 1,150 80 ~ 1,070 36 500 35 920 8 220 7 980 230 - 160 70	750 60 ~ 690 82 710 78 550 2 990 1,170 60 ~ 1,110 36 160 35 520 8 170 7 900 270 10 180 80
Full Commitment Limited Commitment Home Commitment Other Ranks UK Regular Forces Gurkhas FTRS³ Full Commitment Limited Commitment Home Commitment With UK Regular Forces² Officers UK Regular Forces FTRS³ Full Commitment Limited Commitment Other Ranks	550 250 280 280 98 690 94 280 3 700 710 480 ~ 230 44 500 44 050 10 010 9 820 190 30 120 50 34 480	480 140 10 320 95 960 91 480 3 780 700 310 ~ 390  42 920 42 460 9 840 9 660 180 10 120 50 33 080	540 90 10 440 <b>94 210</b> 89 780 3 700 730 130 ~ 600 <b>40 440</b> 40 000 <b>9 200</b> 9 030 160 ~ 110 50 <b>31 240</b>	610 80 10 520 <b>89 990</b> 85 830 3 320 840 80 ~ 760 <b>37 940</b> 37 460 <b>8 490</b> 8 300 190 - 130 60 <b>29 450</b>	620 70 10 540 <b>90 140</b> 85 840 3 390 910 80 ~ 830 <b>37 540</b> 37 030 <b>8 440</b> 8 230 200 ~ 140 60 <b>29 100</b>	680 70 ~ 610 88 350 84 210 3 080 1,050 80 ~ 970 36 920 36 370 8 300 8 080 220 ~ 150 60 28 620	720 60 660 87 540 83 340 3 050 1,150 80 ~ 1,070 36 500 35 920 8 220 7 980 230 - 160 70 28 280	750 60 ~ 690 82 710 78 550 2 990 1,170 60 ~ 1,110 36 160 35 520 8 170 7 900 270 10 180 80 27 990
Full Commitment Limited Commitment Home Commitment Other Ranks UK Regular Forces Gurkhas FTRS³ Full Commitment Limited Commitment Home Commitment With Commitment Home Commitment Home Commitment FOYAL AIR FORCE of which UK Regular Forces² Officers UK Regular Forces FTRS³ Full Commitment Limited Commitment Home Commitment Home Commitment Home Commitment Home Commitment Uther Ranks UK Regular Forces	550 250 280 280 98 690 94 280 3 700 710 480 ~ 230 44 500 44 050 10 010 9 820 190 30 120 50 34 480 34 230	480 140 10 320 95 960 91 480 3 780 700 310 ~ 390  42 920 42 460 9 840 9 660 180 10 120 50 33 080 32 810	540 90 10 440 <b>94 210</b> 89 780 3 700 730 130 ~ 600 <b>40 440</b> 40 000 <b>9 200</b> 9 030 160 ~ 110 50 <b>31 240</b> 30 970	610 80 10 520 <b>89 990</b> 85 830 3 320 840 80 ~ 760 <b>37 940</b> 37 460 <b>8 490</b> 8 300 190 - 130 60 <b>29 450</b> 29 150	620 70 10 540 <b>90 140</b> 85 840 3 390 910 80 ~ 830 <b>37 540</b> 37 030 <b>8 440</b> 8 230 200 ~ 140 60 <b>29 100</b> 28 790	680 70 ~ 610 88 350 84 210 3 080 1,050 80 ~ 970 36 920 36 370 8 300 8 080 220 ~ 150 60 28 620 28 290	720 60 660 87 540 83 340 3 050 1,150 80 - 1,070 36 500 35 920 8 220 7 980 230 - 160 70 28 280 27 930	750 60 ~ 690 82 710 78 550 2 990 1,170 60 ~ 1,110 36 160 35 520 8 170 7 900 270 10 180 80 27 990 27 610
Full Commitment Limited Commitment Home Commitment Other Ranks UK Regular Forces Gurkhas FTRS³ Full Commitment Limited Commitment Home Commitment ROYAL AIR FORCE of which UK Regular Forces² Officers UK Regular Forces FTRS³ Full Commitment Limited Commitment Other Ranks UK Regular Forces FTRS³	550 250 280 280 98 690 94 280 3 700 710 480 ~ 230  44 500 44 050 10 010 9 820 190 30 120 50 34 480 34 230 260	480 140 10 320 95 960 91 480 3 780 700 310 ~ 390  42 920 42 460 9 840 9 660 180 10 120 50 33 080 32 810 270	540 90 10 440 <b>94 210</b> 89 780 3 700 730 130 ~ 600 <b>40 440</b> 40 000 <b>9 200</b> 9 030 160 ~ 110 50 <b>31 240</b> 30 970 270	610 80 10 520 <b>89 990</b> 85 830 3 320 840 80 ~ 760 <b>37 940</b> 37 460 <b>8 490</b> 8 300 190 - 130 60 <b>29 450</b> 29 150 290	620 70 10 540 <b>90 140</b> 85 840 3 390 910 80 ~ 830 <b>37 540</b> 37 030 <b>8 440</b> 8 230 200 ~ 140 60 <b>29 100</b> 28 790 310	680 70 ~ 610 88 350 84 210 3 080 1,050 80 ~ 970 36 920 36 370 8 080 220 ~ 150 60 28 620 28 290 330	720 60 60 660 87 540 83 340 3 050 1,150 80 7,070 36 500 35 920 8 220 7 980 230 160 70 28 280 27 930 350	750 60 ~ 690 82 710 78 550 2 990 1,170 60 ~ 1,110 36 160 35 520 8 170 7 900 270 10 180 80 27 990
Full Commitment Limited Commitment Home Commitment Other Ranks  UK Regular Forces Gurkhas FTRS³ Full Commitment Limited Commitment Home Commitment WK Regular Forces Officers UK Regular Forces FTRS³ Full Commitment  Commitment UK Regular Forces FTRS³ Full Commitment Limited Commitment Home Commitment Home Commitment Home Commitment Home Ranks UK Regular Forces FTRS³ Full Commitment	550 250 280 280 98 690 94 280 3 700 710 480 ~ 230  44 500 44 050 10 010 9 820 190 30 120 50 34 480 34 230 260 10	480 140 10 320 95 960 91 480 3 780 700 310 ~ 390  42 920 42 460 9 840 9 660 180 10 120 50 33 080 32 810 270 10	540 90 10 440 94 210 89 780 3 700 730 130 ~ 600 40 440 40 000 9 030 160 ~ 110 50 31 240 30 970 270 ~	610 80 10 520 <b>89 990</b> 85 830 3 320 840 80 ~ 760 <b>37 940</b> 37 460 <b>8 490</b> 8 300 190 - 130 60 <b>29 450</b> 29 150 290 ~	620 70 10 540 <b>90 140</b> 85 840 3 390 910 80 ~ 830 <b>37 540</b> 37 030 <b>8 440</b> 8 230 200 ~ 140 60 <b>29 100</b> 28 790 310	680 70 ~ 610 88 350 84 210 3 080 1,050 80 ~ 970 36 920 36 370 8 080 220 ~ 150 60 28 620 28 290 330 ~	720 60 660 87 540 83 340 3 050 1,150 80 - 1,070 36 500 35 920 8 220 7 980 230 - 160 70 28 280 27 930 350	750 60 ~ 690 82 710 78 550 2 990 1,170 60 ~ 1,110 36 160 35 520 8 170 7 900 270 10 180 80 27 990 27 610 380 ~
Full Commitment Limited Commitment Home Commitment Other Ranks UK Regular Forces Gurkhas FTRS³ Full Commitment Limited Commitment Home Commitment ROYAL AIR FORCE of which UK Regular Forces² Officers UK Regular Forces FTRS³ Full Commitment Limited Commitment Other Ranks UK Regular Forces FTRS³	550 250 280 280 98 690 94 280 3 700 710 480 ~ 230  44 500 44 050 10 010 9 820 190 30 120 50 34 480 34 230 260	480 140 10 320 95 960 91 480 3 780 700 310 ~ 390  42 920 42 460 9 840 9 660 180 10 120 50 33 080 32 810 270	540 90 10 440 <b>94 210</b> 89 780 3 700 730 130 ~ 600 <b>40 440</b> 40 000 <b>9 200</b> 9 030 160 ~ 110 50 <b>31 240</b> 30 970 270	610 80 10 520 <b>89 990</b> 85 830 3 320 840 80 ~ 760 <b>37 940</b> 37 460 <b>8 490</b> 8 300 190 - 130 60 <b>29 450</b> 29 150 290	620 70 10 540 <b>90 140</b> 85 840 3 390 910 80 ~ 830 <b>37 540</b> 37 030 <b>8 440</b> 8 230 200 ~ 140 60 <b>29 100</b> 28 790 310	680 70 ~ 610 88 350 84 210 3 080 1,050 80 ~ 970 36 920 36 370 8 080 220 ~ 150 60 28 620 28 290 330	720 60 60 660 87 540 83 340 3 050 1,150 80 7,070 36 500 35 920 8 220 7 980 230 160 70 28 280 27 930 350	750 60 ~ 690 82 710 78 550 2 990 1,170 60 ~ 1,110 36 160 35 520 8 170 7 900 270 10 180 80 27 990 27 610

Source: Defence Statistics (Tri-Service)

Monthly information on the strength of the UK Armed Forces (Officers and Other Ranks combined) by Service is published in the UK Armed Forces Monthly Personnel Report Table 2 which can be found at www.dasa.mod.uk.

<sup>1.</sup> Full-time UK Armed Forces comprises all UK Regular Forces, Gurkhas and all FTRS personnel (for definitions of FTRS populations please refer to the Glossary)

<sup>2.</sup> UK Regular Forces does not include Gurkhas, Full Time Reserve Service (FTRS) personnel and mobilised reservists.

<sup>3.</sup> All full-time reservists are trained.

**Table 5b** outlines the strength of the **trained** full-time UK Armed Forces serving against the requirement.

The strength of the UK Armed Forces is determined by the number of personnel who join and leave the Forces in each period. Since 2011 more trained personnel have left the Armed Forces than have joined, resulting in a decrease of the overall trained strength.

- The trained strength (see the Glossary) of the UK Armed Forces as at 1 January 2014 was **152,440**, **down 4,260** (2.7 per cent) since 1 October 2013 and **down 9,810** (6.0 per cent) since 1 January 2013.
- The greatest proportional decrease between 1 January 2013 and 1 January 2014 occurred in the Army from 94,610 to 88,060 (6.9 per cent).
   This is in part due to both decreased intake to the Army and the Armed Forces Redundancy Programme to reach the Strategic Defence and Security Review (SDSR) targets.
- The decrease in the Army is due to personnel leaving under Tranche 3; on 18 June 2013 individuals were notified of redundancy and volunteers for redundancy were to serve up to six months notice whilst those selected for compulsory redundancy will serve up to twelve months notice. The reduced personnel numbers at 1 January is likely to be explained by personnel who volunteered for redunancy.

Table 5b - Strength of UK Armed Forces 1 - full-time trained personnel serving against the requirement

	2010 1 Apr	2011 1 Apr	2012 1 Apr	2013 1 Jan	2013 1 Apr	2013 1 Jul	2013 1 Oct	2014 1 Jan
ALL SERVICES	177 890	176 860	170 010	162 250	160 710	158 180	156 690	152 440
of which UK Regular Forces 2,3	173 300	172 600	166 110	158 630	157 150	154 930	153 440	149 210
Requirement	178 750	179 250	174 840	165 920	162 940 r	162 110 r	161 270 r	160 420
Surplus / Deficit <sup>3</sup>	- 860	<i>-2 390</i> Ⅱ	-4 830	-3 670	-2 230 r	-3 930 r	-4 580 r	-7 980
Officers <sup>3</sup>	29 470	29 310	28 160	27 070	26 870	26 580	26 320	25 920
of which UK Regular Forces <sup>3</sup>	28 950	28 970	27 920	26 830	26 640	26 350	26 080	25 680
of which Gurkhas <sup>3</sup>	140	130	120	120	120	110	110	110
of which FTRS	390	210	110	120	120	120	130	130
Requirement	28 920	28 220	28 260	27 670	27 490 r	27 400 r	27 290 r	27 170
Surplus / Deficit <sup>3</sup>	550	1 090	- 100	- 600	- 620 r	- 820 r	- 970 r	-1 250
Other Ranks	148 420	147 540	141 860	135 180	133 840	131 600	130 370	126 520
of which UK Regular Forces	144 360	143 630	138 190	131 800	130 510	128 570	127 360	123 540
of which Gurkhas	3 490	3 600	3 530	3 240	3 190	2 890	2 860	2 850
of which FTRS	570	310	140	130	140	140	150	140
Requirement	149 830	151 030	146 580	138 240	135 450 r	134 710 r	133 980 r	133 250
Surplus / Deficit	-1 420	-3 480	-4 720	-3 070	-1 610 r	-3 110 r	-3 610 r	-6 <i>730</i>

Source: Defence Statistics (Tri-Service)

Monthly information on the strength of the UK Armed Forces (Officers and Other Ranks combined) by Service is published in the UK Armed Forces Monthly Personnel Report Table 2 which can be found at www.dasa.mod.uk.

continued on the next page

<sup>1.</sup> Full-time trained strength of the UK Armed Forces comprises trained UK Regular Forces, trained Gurkhas and Full Time Reserve Service Personnel (FTRS). Some elements of the FTRS are excluded, see Glossary for more details.

<sup>2.</sup> UK Regular Forces does not include Gurkhas, Full Time Reserve Service (FTRS) personnel and mobilised reservists.

<sup>3.</sup> From 1 September 2011, the Army changed its definition of 'trained Officer' to exclude those who had not passed Phase 2 training. This change brings it into line with the other Services.

Table 5b - Strength of UK Armed Forces 1 - full-time trained personnel serving against the requirement (continued)

	2010	2011	2012	2013	2013	2013	2013	2014
	1 Apr	1 Apr	1 Apr	1 Jan	1 Apr	1 Jul	1 Oct	1 Jan
NAVAL SERVICE	35 500	35 420	33 290	31 810	31 420	31 070	30 720	30 700
of which UK Regular Forces <sup>2</sup>	35 180	35 250	33 190	31 680	31 280	30 910	30 550	30 530
Requirement	35 790	35 700	34 800	31 600	30 530	30 500	30 460	30 400
Surplus / Deficit	- 290	- 280	-1 510	220	890	570	270	300
Officers	6 660	6 620	6 410	6 260	6 240	6 170	6 110	6 100
of which UK Regular Forces	6 530	6 550	6 370	6 200	6 180	6 110	6 040	6 030
of which FTRS	120	80	40	60	60	60	70	70
Requirement	6 630	6 610	6 510	5 990	5 810 r	5 850	5 860	5 860
Surplus / Deficit	20	10	- 100	280	420 r	320	250	240
Other Ranks	28 850	28 800	26 880	25 550	25 190	24 900	24 610	24 600
of which UK Regular Forces	28 640	28 700	26 820	25 470	25 100	24 800	24 510	24 500
of which FTRS	200	100	60	80	90	90	100	100
Requirement	29 160	29 090	28 290	25 610	24 720 r	24 650	24 590	24 540
Surplus / Deficit	- 320	- 280	-1 420	- 60	470 r	240	10	60
ARMY <sup>3</sup>	102 260	101 340	98 600	94 610	93 940	92 510	91 850	88 060
of which UK Regular Forces <sup>2,3</sup>	98 040	97 280	94 800	91 140	90 530	89 410	88 770	85 010
Requirement	102 160	102 210	101 210	97 900	96 790	96 110	95 440	94 760
Surplus / Deficit <sup>3</sup>	100	<i>- 870</i> ∥	-2 610	-3 280	-2 850	-3 600	-3 590	-6 700
Officers <sup>3</sup>	14 240	14 120	13 520	13 130	13 060	13 010	12 850	12 580
of which UK Regular Forces <sup>3</sup>	13 870	13 870	13 330	12 950	12 890	12 840	12 690	12 420
of which Gurkhas <sup>3</sup>	140	130	120	120	120	110	110	110
of which FTRS	240	120	70	60	50	50	50	50
Requirement	13 680	12 980	13 480	13 920	14 060	13 950	13 840	13 730
Surplus / Deficit <sup>3</sup>	560	1 140	50	- 790	-1 000	- 950	- 990	-1 150
Other Ranks	88 020	87 220	85 080	81 480	80 880	79 500	78 990	75 480
of which UK Regular Forces	84 170	83 410	81 470	78 190	77 630	76 570	76 080	72 590
of which Gurkhas	3 490	3 600	3 530	3 240	3 190	2 890	2 860	2 850
of which FTRS	360	200	80	50	50	50	50	30
Requirement	88 480	89 230	87 730	83 980	82 730	82 160	81 600	81 030
Surplus / Deficit	- 460	-2 010	-2 660	-2 500	-1 850	-2 660	-2 600	-5 550
ROYAL AIR FORCE	40 130	40 090	38 120	35 820	35 350	34 610	34 130	33 680
of which UK Regular Forces <sup>2</sup>	40 090	40 070	38 120	35 820	35 340	34 600	34 120	33 670
Requirement	40 800	41 340	38 830	36 420	35 620 r	35 500 r	35 380 <sup>r</sup>	35 260
Surplus / Deficit	- 670	-1 250	- 700	- 600	- 270 r	- 890 r	-1 250 r	-1 580
Officers	8 570	8 560	8 220	7 680	7 570	7 400	7 360	7 230
of which UK Regular Forces	8 550	8 550	8 220	7 680	7 560	7 400	7 350	7 230
of which FTRS	30	10	~	-	~	~	-	10
Requirement	8 610	8 630	8 270	7 770	7 610 r	7 600 r	7 590 r	7 580
Surplus / Deficit	- 40	- 60	- 50	- 90	- 40 r	- 200 r	- 230 r	- 340
Other Ranks	31 550	31 520	29 900	28 140	27 780	27 200	26 770	26 440
of which UK Regular Forces	31 550	31 520	29 900	28 140	27 780	27 200	26 770	26 440
of which FTRS	10	10	~	~	~	~	~	~
Requirement	32 190	32 710	30 560	28 650	28 010 r	27 900 r	27 790 <sup>r</sup>	27 680
Surplus / Deficit	- 640	-1 190	- 650	- 510	- 230 r	- 700 r	-1 020 r	-1 240
- · · · · · · · · · · · · · · · · · · ·							nce Statistics	

Source: Defence Statistics (Tri-Service)

Monthly information on the strength of the UK Armed Forces (Officers and Other Ranks combined) by Service is published in the UK Armed Forces Monthly Personnel Report Table 2 which can be found at www.dasa.mod.uk.

<sup>1.</sup> Full-time trained strength of the UK Armed Forces comprises trained UK Regular Forces, trained Gurkhas and Full Time Reserve Service Personnel (FTRS). Some elements of the FTRS are excluded, see Glossary for more details.

<sup>2.</sup> UK Regular Forces does not include Gurkhas, Full Time Reserve Service (FTRS) personnel and mobilised reservists.

<sup>3.</sup> From 1 September 2011, the Army changed its definition of 'trained Officer' to exclude those who had not passed Phase 2 training. This change brings it into line with the other Services.

**Table 5c** shows the strength of the untrained UK Armed Forces, broken down by Service and Officer and Other Rank. For more information on the total of trained personnel please see **Table 5b**.

- The **untrained** strength of the UK Armed Forces was **11,580** at 1 January 2014, **down 1,630** (12.3 per cent) since 1 October 2013 and **down 1,350** (10.4 per cent) since 1 January 2013.
- Since 1 January 2013 the Naval Service untrained strength increased by 190 (7.4 per cent) whilst the Army decreased by 1,750 (20.2 per cent) and the RAF increased by 210 (12.6 per cent) over the same period. This difference between the three Services could be due to reduced intake of untrained full-time Armed Forces personnel in the Army since the SDSR and 3ME targets were announced. For more information on intake please see Tables 8a-8c.

Table 5c - Strength of UK Armed Forces<sup>1</sup> - full-time untrained personnel <sup>2</sup>

	2010 1 Apr	2011 1 Apr	2012 1 Apr	2013 1 Jan	2013 1 Apr	2013 1 Jul	2013 1 Oct	2014 1 Jan
ALL SERVICES <sup>5</sup>	18 610	13 950	13 870	12 930	13 760	13 350	13 210	11 580
of which UK Regular Forces 3,5	18 400	13 770	13 700	12 850	13 560	13 150	13 020	11 440
Officers <sup>5</sup>	2 980	2 860	2 780	2 360	2 420	2 400	2 460	2 280
UK Regular Forces <sup>3,5</sup> Gurkhas <sup>4</sup>	2 980 *	2 860	2 780	2 360	2 420	2 400	2 460	2 280
Other Ranks	15 630	11 080	11 090	10 560	11 340	10 950	10 750	9 300
UK Regular Forces <sup>3</sup>	15 420	10 910	10 910	10 490	11 140	10 750	10 560	9 160
Gurkhas	210	180	180	70	200	200	180	140
NAVAL SERVICE	3 560	2 410	2 360	2 610	2 680	2 770	2 970	2 810
Officers	930	870	820	780	760	750	840	780
UK Regular Forces <sup>3</sup>	930	870	820	780	760	750	840	780
Other Ranks	2 620	1 540	1 530	1 830	1 920	2 020	2 130	2 030
UK Regular Forces <sup>3</sup>	2 620	1 540	1 530	1 830	1 920	2 020	2 130	2 030
ARMY <sup>5</sup>	11 100	9 140	9 630	8 670	9 400	8 810	8 440	6 920
Officers <sup>5</sup>	780	890	1 140	960	990	970	990	830
UK Regular Forces <sup>3,5</sup>	780	890	1 140	960	990	970	990	830
Gurkhas <sup>4</sup>	*	*	*	*	*	*	*	*
Other Ranks	10 320	8 250	8 490	7 710	8 400	7 840	7 450	6 090
UK Regular Forces <sup>3</sup>	10 110	8 070	8 310	7 640	8 200	7 640	7 270	5 950
Gurkhas	210	180	180	70	200	200	180	140
ROYAL AIR FORCE	3 960	2 400	1 880	1 640	1 680	1 770	1 800	1 850
Officers	1 280	1 100	820	630	670	680	630	670
UK Regular Forces <sup>3</sup>	1 280	1 100	820	630	670	680	630	670
Other Ranks	2 680	1 290	1 070	1 010	1 020	1 090	1 170	1 170
UK Regular Forces <sup>3</sup>	2 680	1 290	1 070	1 010	1 020	1 090	1 170	1 170

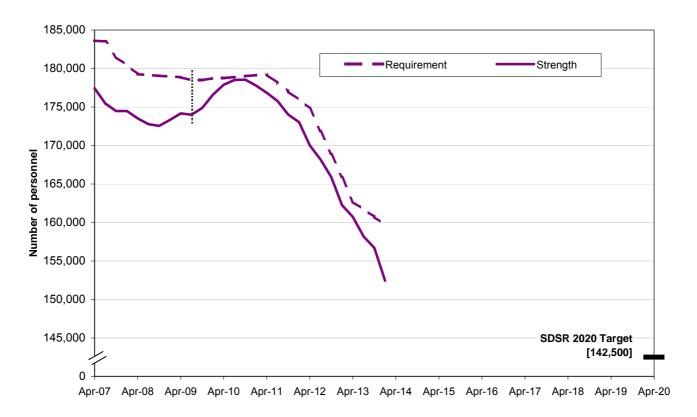
Source: Defence Statistics (Tri-Service)

- 1. Full-time UK Armed Forces comprises all UK Regular Forces, Gurkhas and all Full Time Reserve Service personnel.
- 2. For a reservist to serve full-time they are required to be trained, consequently there are no untrained FTRS.
- 3. UK Regular Forces does not include Gurkhas, Full Time Reserve Service (FTRS) personnel and mobilised reservists.
- 4. Gurkha Officers are promoted from trained Ranks, therefore there are no untrained Gurkha Officers.
- 5. From 1 September 2011, the Army changed its definition of 'trained Officer' to exclude those who had not passed Phase 2 training. This change brings it into line with the other Services.

Monthly information on the strength of the UK Armed Forces (Officers and Other Ranks combined) by Service is published in the UK Armed Forces Monthly Personnel Report Table 2 which can be found at www.dasa.mod.uk.

## UK Full Time Armed Forces Trained Strength, Requirement and SDSR 2020 Target

Graph 5.1 Trained Strength, Requirement and SDSR 2020 Target

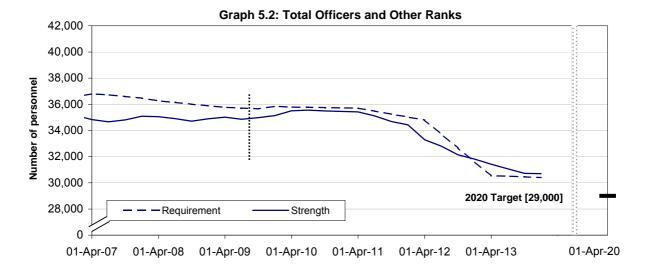


The SDSR envisages that by 2020 each Service will have a full-time trained strength of: Royal Navy: 29,000, RAF: 31,500 and Army: 94,000. The target for the Army was reduced to 82,000 following 3ME and Army 2020. See Glossary for more details.

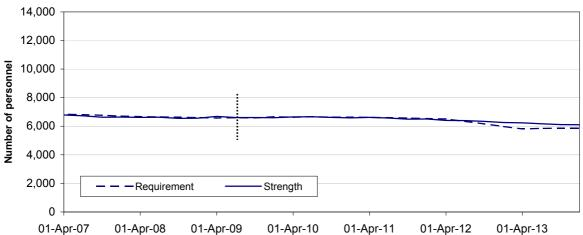
From 1 July 2009 some elements of the FTRS are excluded. This is shown in the graphs as a dotted line representing a break in series. The elements included and excluded are different for each individual service. See Glossary for more details.

Tables showing data on the trained strength and requirement from 1 April 2005 to 1 April 2009 for each individual Service are shown in TSP4 Table 1 which can be found at www.dasa.mod.uk.

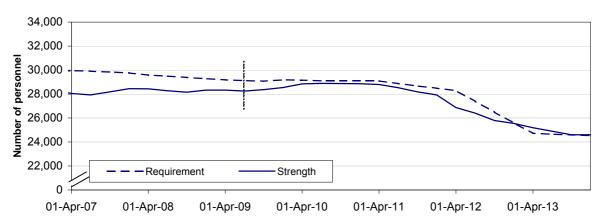
# Trained strength and requirement of UK Armed Forces Naval Service



Graph 5.3: Officers



Graph 5.4: Other Ranks



From 1 July 2009 some elements of the FTRS are excluded. This is shown in the graphs as a dotted line representing a break in series. See Glossary for more details.

The SDSR envisaged that by 2020 the Naval Service will number 29,000 personnel. This target is shown in Graph 5.2, see Glossary for more details.

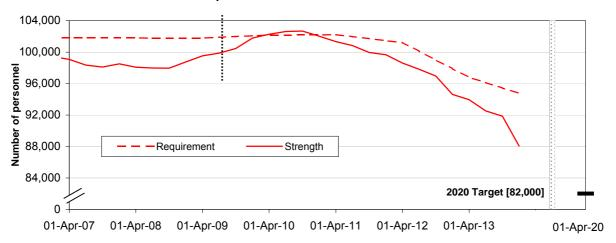
In Graph 5.2, there is an additional dotted line representing the break in the time scale between April 2013 and April 2020.

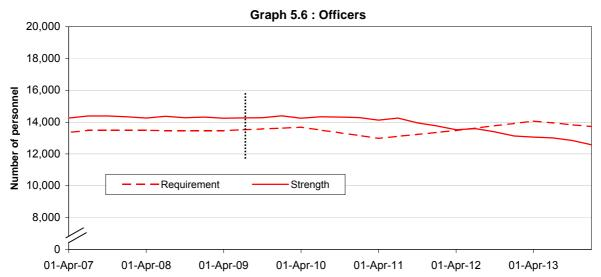
Tables showing data on the trained strength and requirement from 1 April 2005 to 1 April 2009 are shown in TSP4 Table 1 which can be found at www.dasa.mod.uk.

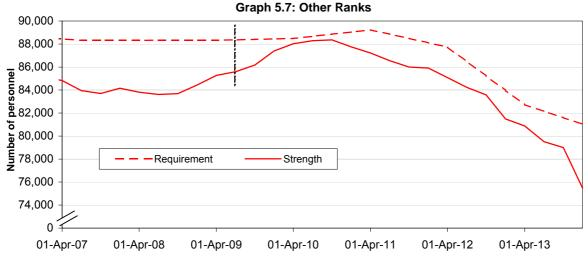
For a graph compiled using monthly data showing Naval Service full-time trained strength and requirement (Officer/Rank combined), see Graph 1.1 in the UK Armed Forces Monthly Personnel Report which can be found at www.dasa.mod.uk.

# Trained strength and requirement of UK Armed Forces Army

**Graph 5.5: Total Officers and Other Ranks** 







From 1 July 2009 some elements of the FTRS are excluded. This is shown in the graphs as a dotted line representing a break in series. See Glossary for more details.

From 1 September 2011, the Army changed its definition of 'trained Officer' to exclude those who had not passed Phase II training. This change brings it into line with the other Services.

The SDSR envisaged that by 2020 the Army would number 94,000 personnel. This target was revised to 82,000 personnel following both 3ME and Army 2020. This target is shown in Graph 5.5. See Glossary for more details.

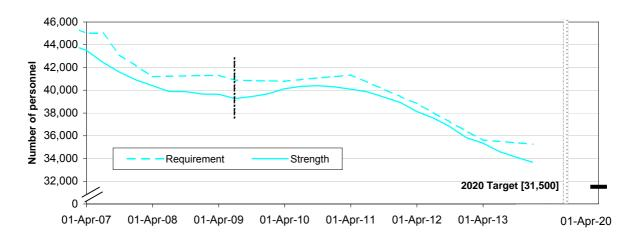
In Graph 5.5, there is an additional dotted line representing the break in the time scale between April 2013 and April 2020.

Tables showing data on the trained strength and requirement from 1 April 2005 to 1 April 2009 are shown in TSP4 Table 1 which can be found at www.dasa.mod.uk.

For a graph compiled using monthly data showing Army full-time trained strength and requirement (Officer/Rank combined), see Graph 1.2 in the UK Armed Forces Monthly Personnel Report which can be found at www.dasa.mod.uk.

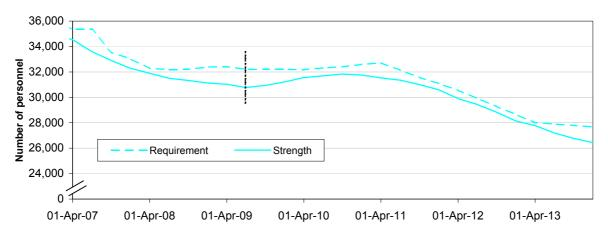
# Trained strength and requirement of UK Armed Forces Royal Air Force

**Graph 5.8: Total Officers and Other Ranks** 



**Graph 5.9: Officers** 14,000 12,000 Number of personnel 10,000 8,000 6,000 4,000 Requirement Strength 2,000 0 01-Apr-07 01-Apr-08 01-Apr-09 01-Apr-10 01-Apr-11 01-Apr-12 01-Apr-13

Graph 5.10: Other Ranks



From 1 July 2009 some elements of the FTRS are excluded. This is shown in the graphs as a dotted line representing a break in series. See Glossary for more details.

The SDSR envisaged that by 2020 the RAF would number 31,500 personnel. This target is shown in Graph 5.8. See Glossary for more details

In Graph 5.8, there is an additional dotted line representing the break in the time scale between April 2013 and April 2020.

Tables showing data on the trained strength and requirement from 1 April 2005 to 1 April 2009 are shown in TSP4 Table 1 which can be found at www.dasa.mod.uk.

For a graph compiled using monthly data showing RAF full-time trained strength and requirement by Officer/Rank combined, see Graph 1.3 in the UK Armed Forces Monthly Personnel Report which can be found at www.dasa.mod.uk.

#### Table 6a shows the Trained Strength of the Future Reserves 2020 population, by Service and Rank.

Tables 6a and 6b show the trained and untrained strength of the Future Reserve 2020 (FR20) population. Each Service utilises the different categories of its Volunteer Reserve force differently and on this basis has determined which elements are included within the FR20 programme. Personnel counted here are also counted in Tables 1 - 4 of this publication as part of the Volunteer Reserve totals.

The 2011 Independent Commission to Review the UK's Reserve Forces recommended that the Maritime Reserve should increase to 3,100 trained personnel, the Army Reserve should increase to 30,000 trained personnel, and the Royal Auxiliary Air Force (RAuxAF) should increase to 1,800. These became the FR20 programme's key targets. On 19 December 2013, the Sectretary of State for Defence announced the planned profile for future growth of the reserves along with enlistment targets, and these can be found on the Parliament website\*.

In late 2013, data relating to the trained status of Royal Auxiliary Air Force personnel were found to be incorrect. A corrections exercise has resulted in more accurate figures for January 2014, however figures for April, July and October 2013 are believed to underestimate the RAuxAF trained strength by up to 70 personnel. Please see Page 1 for more details.

The total **trained strength** of the Future Reserve 2020 (FR20) population at 1 January 2014 was **22,010**. This was up by 140 personnel since 1 October 2013 and up by 30 personnel since 1 January 2013. The trained strength of the Maritime Reserve at 1 January 2014 was **1,820**, up 30 since 1 October 2013. The trained strength of the Army Reserve (Group A) was **19,150** at 1 January 2014, up 60 since 1 October 2013. The trained strength of the Royal Auxiliary Air Force at 1 January 2014 was **1,040**. **Caution is advised when interpreting changes in the RAuxAF trained strength** over time, as observed changes may be due to inaccuracies in data rather than actual changes to the numbers of trained personnel.

Table 6a - Trained Strength of the Future Reserves 2020 (FR20) Volunteer Reserve population<sup>1</sup>

	2012 1 Apr	2013 1 Jan	2013 1 Apr	2013 1 Jul	2013 1 Oct	2014 1 Jan
ALL SERVICES	22 210 <sup>pe</sup>	21 980 <sup>pe</sup>	22 050 <sup>pe</sup>	21 900 <sup>pe</sup>	21 870 <sup>pe</sup>	22 010 <sup>p</sup>
Officers			4 700 <sup>pe</sup>	4 710 <sup>pe</sup>	4 720 <sup>pe</sup>	4 760 <sup>p</sup>
Other Ranks			17 350 <sup>pe</sup>	17 200 <sup>pe</sup>	17 150 <sup>pe</sup>	17 250 <sup>p</sup>
MARITIME RESERVE <sup>2</sup>	1 830 <sup>e</sup>	1 770 <sup>p</sup>	1 770 <sup>p</sup>	1 780 <sup>p</sup>	1 790 <sup>p</sup>	1 820 <sup>p</sup>
Officers		710 P	<b>720</b> p	<b>730</b> p	730 <sup>p</sup>	<b>740</b> <sup>p</sup>
of which mobilised		10 P	20 p	<b>30</b> p	30 <sup>p</sup>	30 <sup>p</sup>
of which FTRS		50 p	50 p	<b>50</b> p	60 <sup>p</sup>	60 <sup>p</sup>
of which ADC		10 P	10 p	- P	10 <sup>p</sup>	20 <sup>p</sup>
of which HRR		- p	- P	- P	- <sup>p</sup>	- <sup>p</sup>
Other Ranks		1 060 p	1 040 P	1 060 P	1 060 <sup>p</sup>	<b>1 080</b> <sup>p</sup>
of which mobilised		10 P	20 p	<b>40</b> P	30 <sup>p</sup>	30 <sup>p</sup>
of which FTRS		<b>30</b> p	40 p	<b>50</b> p	50 <sup>p</sup>	60 <sup>p</sup>
of which ADC		- p	- p	10 P	10 <sup>p</sup>	10 <sup>p</sup>
of which HRR		- P	- P	- P	- <sup>p</sup>	- <sup>p</sup>
ARMY RESERVE (Group A)3,5	19 410 <sup>p</sup>	19 200 <sup>p</sup>	19 230 <sup>p</sup>	19 120 <sup>p</sup>	19 090 <sup>p</sup>	19 150 <sup>p</sup>
Officers	3 900 p	3 830 p	3 820 p	3 810 <sup>p</sup>	3 820 <sup>p</sup>	<b>3 850</b> <sup>p</sup>
of which mobilised	200 p	170 p	160 p	110 P	150 <sup>p</sup>	130 <sup>p</sup>
of which ADC	90 p	120 <sup>p</sup>	140 <sup>p</sup>	130 <sup>p</sup>	130 <sup>p</sup>	170 <sup>p</sup>
of which HRR	10 p	10 P	10 P	10 P	10 <sup>p</sup>	10 <sup>p</sup>
Other Ranks	15 510 p	15 370 p	15 420 p	15 310 p	15 270 <sup>p</sup>	<b>15 300</b> <sup>p</sup>
of which mobilised	970 p	880 p	980 p	<b>760</b> p	880 <sup>p</sup>	510 <sup>p</sup>
of which ADC	370 p	510 p	620 p	560 p	580 <sup>p</sup>	710 <sup>p</sup>
of which HRR	90 p	70 P	90 p	110 p	90 <sup>p</sup>	90 <sup>p</sup>
ROYAL AUXILIARY AIR FORCE⁴	970 <sup>e</sup>	1 010 <sup>e</sup>	1 050 <sup>pe</sup>	1 000 <sup>pe</sup>	990 <sup>pe</sup>	1 040 <sup>p</sup>
Officers			160 pe	170 pe	170 <sup>pe</sup>	<b>180</b> <sup>p</sup>
of which mobilised			10 P	10 P	10 <sup>p</sup>	10 <sup>p</sup>
of which HRR			20 p	20 p	20 <sup>p</sup>	30 <sup>p</sup>
Other Ranks			890 pe	830 pe	820 <sup>pe</sup>	<b>860</b> <sup>p</sup>
of which mobilised			80 p	80 p	80 <sup>p</sup>	60 <sup>p</sup>
of which HRR			10 P	10 p	10 <sup>p</sup>	10 <sup>p</sup>

Source: Defence Statistics (Tri-Service)

Please note: the relevant footnotes for this table are found on the next page, below Table 6b

<sup>\*</sup> http://data.parliament.uk/DepositedPapers/Files/DEP2013-2063/20131219-WMS-Reserves-final 3 .doc

**Table 6b** shows the **Untrained Strength** of the Future Reserves 2020 population, by Service and Rank.

In late 2013, data relating to the trained status of Royal Auxiliary Air Force personnel were found to be incorrect. A corrections exercise has resulted in more accurate figures for January 2014, however figures for October 2013 are believed to overestimate the RAuxAF untrained strength by up to 70 personnel. Please see Page 1 for more details.

The untrained strength does not form part of the Future Reserve 2020 (FR20) targets. These statistics can be taken as an indicator of the number of personnel that may potentially join the future FR20 population trained strength, however it should be noted that personnel can and do leave before they complete their training or transfer into another part of the Armed Forces. Please see Tables 9 and 13 for more information on the numbers of personnel joining and leaving both the trained and untrained strength of the FR20 populations.

The untrained strength was 5,110 at 1 January 2014, including 320 untrained officers and 4,780 untrained other ranks.

Caution is advised when interpreting changes in the RAuxAF untrained strength over time, as observed changes may be due to inaccuracies in data rather than actual changes to the numbers of untrained personnel.

Table 6b - Untrained Strength of the FR20 Volunteer Reserve population<sup>1</sup>

Table 6b - Untrained Strength of the		- Roool to popu	1411011			
	2012 1 Apr	2013 1 Jan	2013 1 Apr	2013 1 Jul	2013 1 Oct	2014 1 Jan
ALL SERVICES	7 180 <sup>pe</sup>	6 930 <sup>pe</sup>	6 630 pe	6 180 <sup>pe</sup>	5 650 <sup>pe</sup>	5 110 <sup>p</sup>
Officers			350 <sup>pe</sup>	330 <sup>pe</sup>	320 <sup>pe</sup>	320 <sup>p</sup>
Other Ranks			6 270 <sup>pe</sup>	5 850 <sup>pe</sup>	5 330 <sup>pe</sup>	4 780 <sup>p</sup>
MARITIME RESERVE <sup>2</sup>	740 <sup>p</sup>	850 <sup>p</sup>	850 <sup>p</sup>	850 <sup>p</sup>	810 <sup>p</sup>	820 <sup>p</sup>
Officers		100 <sup>p</sup>	100 <sup>p</sup>	100 <sup>p</sup>	100 <sup>p</sup>	100 <sup>p</sup>
Other Ranks		750 <sup>p</sup>	740 <sup>p</sup>	750 <sup>p</sup>	720 <sup>p</sup>	730 <sup>p</sup>
ARMY RESERVE (Group A) <sup>3, 5</sup>	6 050 <sup>p</sup>	5 730 <sup>p</sup>	5 460 <sup>p</sup>	4 990 <sup>p</sup>	4 440 <sup>p</sup>	3 920 <sup>p</sup>
Officers	180 <sup>p</sup>	240 <sup>p</sup>	250 <sup>p</sup>	230 <sup>p</sup>	210 <sup>p</sup>	220 <sup>p</sup>
Other Ranks	5 870 <sup>p</sup>	5 490 <sup>p</sup>	5 210 <sup>p</sup>	4 760 <sup>p</sup>	4 230 <sup>p</sup>	3 700 <sup>p</sup>
ROYAL AUXILIARY AIR FORCE⁴	390 <sup>e</sup>	340 <sup>e</sup>	320 <sup>pe</sup>	340 <sup>pe</sup>	400 <sup>pe</sup>	360 <sup>p</sup>
Officers			10 <sup>pe</sup>	_ pe	10 <sup>pe</sup>	10 <sup>p</sup>
Other Ranks			320 <sup>pe</sup>	340 <sup>pe</sup>	390 <sup>pe</sup>	360 <sup>p</sup>

Source: Defence Statistics (Tri-Service)

#### Notes:

- 1. The FR20 population is a sub-set of the Volunteer Reserves reported within Tables 1 4. This specific population is reported separately here in order to monitor progress towards the FR20 trained strength targets. The figures for the FR20 Volunteer Reserve Trained and Untrained Strength populations are still subject to ongoing data validation, and as such continue to be reported as provisional.
- 2. Maritime Reserve comprises the Royal Naval Reserve and the Royal Marine Reserve, including mobilised reservists, High Readiness Reserves (HRR) and those serving on Full Time Reserve Service (FTRS) and Additional Duties Commitments (ADC) contracts. Prior to October 2013, Maritime Reserve figures include approx 10 Royal Fleet Reserve (RFR) personnel serving on ADC contracts, as it was not possible to distinguish them from the Volunteer Reserve ADC personnel.
- 3. Army Reserve (Group A) includes mobilised reservists, HRR, those serving on ADCs, plus support and training staff for the University Officer Training Corps (UOTC). It excludes FTRS, Non Regular Permanent Staff (NRPS), and Expeditionary Forces Institute (EFI). Due to the nature of ADC contracts, it is possible for personnel to be both ADC and HRR simultaneously. In such cases personnel would be counted in both the ADC total and the HRR total, but would only be counted once in the Army Reserve (Group A), Officers and Other Ranks totals.
- 4. Royal Auxiliary Air Force (RAuxAF) figures include mobilised reservists and HRR, and exclude personnel on FTRS and ADC contracts. Prior to April 2013, training status data from the Joint Personnel Administration (JPA) system were not available, therefore figures are drawn from the RAF's F214 management information system. This system does not allow the figures to be broken down into the categories of Officers, Other Ranks, Mobilised and HRR
- 5. In line with changes set out in the document "Reserves in the Future Force 2020"; the MOD has rebranded the Territorial Army as the Army Reserve to "reflect the significant changes in its role and its integration into the Whole Force", with effect from January 2014.
- p Figures for the FR20 Volunteer Reserve Trained and Untrained Strength populations are still subject to ongoing data validation, and as such continue to be reported as provisional.

#### **Diversity Statistics - UK Regular Forces**

**Table 7a** shows the Strength of UK Regular Forces, by numbers and percentages of female personnel and Black and Minority Ethnic (BME) personnel for Officers and Other Ranks. For more detail on the numbers and percentages of female personnel and BME personnel see **Tables 7b** and **7c** and for an an illustration of the trend of strength over time, see **Graphs 7.1** and **7.2**.

The 'Strength of the UK Regular Forces' comprises military personnel (or **strength**) that are Regular Service personnel (including Nursing Services, but **excluding** Full Time Reserve Service (FTRS) personnel, Gurkhas, Naval activated reservists, mobilised reservists, Military Provost Guard Service (MPGS) and Non-Regular Permanent Staff (NRPS)) including both trained and untrained unless otherwise stated. For more details regarding definitions see the footnotes below and Glossary.

- The strength of the UK Regular Forces was **160,650** at 1 January 2014, continuing the trend of decreasing personnel since 1 April 2010. This trend is likely to continue due to the decision made by the Strategic Defence and Security Review **\$DSR**) to reduce the size of the Regular Forces by around 17,000 posts (around 5,000 each from the Naval Service and RAF and approximately 7,000 from the Army). An additional further reduction of 12,000 to the Army was subsequently announced as a result of the **3ME** making the Army's final reduction 19,000.
- At 1 January 2014, **9.9 per cent** of UK Regular Forces were female. The proportion of female **Officers** in the UK Regular Armed Forces has **increased** (12.7 per cent at 1 January 2014 compared with 12.6 per cent at 1 January 2013) and the proportion of female **Other Ranks** also **increased** (9.3 per cent at 1 January 2014 compared with 9.1 per at 1 January 2013).
- At 1 October 2013, **7.1** per cent of UK Regular Forces were Black and Minority Ethnic<sup>2</sup>. The proportion of Black and Minority Ethnic personnel who are **Officers** in the UK Regular Forces **remained constant** between 1 January 2013 and 1 January 2014 at 2.4 per cent, the proportion **increased** slightly in **Other Ranks**, rising from 8.0 per cent at 1 January 2013 to 8.1 per cent at 1 January 2014.

Table 7a - Strength of UK Regular Forces<sup>1</sup> by sex and ethnic origin, trained and untrained

	2010	2011	2012	2013	2013	2013	2013	2014
	1 Apr	1 Apr	1 Apr	1 Jan	1 Apr	1 Jul	1 Oct	1 Jan
ALL SERVICES	191 710	186 360	179 800	171 480	170 710	168 080	166 460	160 650
of which female	18 320	17 850	17 370	16 680	16 610	16 450	16 310	15 920
Percentage female	9.6%	9.6%	9.7%	9.7%	9.7%	9.8%	9.8%	9.9%
Black and Minority Ethnic (BME)	12 240	12 230	12 300	12 010	12 030	11 880	11 820	11 260
Percentage BME <sup>2</sup>	6.6%	6.7%	6.9%	7.1%	7.1%	7.2%	7.2%	7.1%
Officers	31 930	31 830	30 700	29 200	29 060	28 750	28 540	27 960
of which female	3 890	3 900	3 820	3 680	3 670	3 630	3 610	3 560
Percentage female	12.2%	12.3%	12.4%	12.6%	12.6%	12.6%	12.6%	12.7%
Black and Minority Ethnic (BME)	740	750	720	680	670	670	660	650
Percentage BME <sup>2</sup>	2.4%	2.4%	2.4%	2.4%	2.4%	2.4%	2.4%	2.4%
Other Ranks	159 780	154 530	149 100	142 290	141 650	139 330	137 920	132 690
of which female	14 430	13 950	13 560	13 010	12 940	12 820	12 700	12 370
Percentage female	9.0%	9.0%	9.1%	9.1%	9.1%	9.2%	9.2%	9.3%
Black and Minority Ethnic (BME)	11 500	11 480	11 580	11 330	11 360	11 220	11 160	10 610
Percentage BME <sup>2</sup>	7.4%	7.5%	7.9%	8.0%	8.1%	8.1%	8.2%	8.1%

Source: Defence Statistics (Tri Service)

Percentages are calculated from unrounded data.

<sup>1.</sup> UK Regular Forces comprises trained and untrained personnel and excludes Gurkhas, Full Time Reserve Service personnel and mobilised reservists.

<sup>2.</sup> Black and Minority Ethnic percentage figures are based on those with a known ethnic origin.

**Table 7b** shows the strength of UK Regular Forces by gender. This is given by each Service and by whether Officer or Other Ranks.

The Armed Forces have an exemption from the Equality Act 2010 for reasons of combat effectiveness and there are restrictions on females serving in close-combat roles. The principal roles closed to women are: the Royal Marines General Service, the Household Cavalry and Royal Armoured Corps, the Infantry and Royal Air Force Regiment. Figures compiled in the 2006 review show that the proportion of posts in the Armed Forces open to women was 71 per cent in the Naval Service, 67 per cent in the Army and 96 per cent in the Royal Air Force.

See Graph 7.1 for a comparison, by Service, of females as a percentage of strength.

- The number of women serving in the UK Regular Forces was **15,920** (9.9 per cent of UK Regular Forces) at 1 January 2014. This is a **decrease of 380** (2.3 per cent) since 1 October 2013 and a **decrease of 760** (4.5 per cent) since 1 January 2013.
- Despite the number of female personnel decreasing in each of the three Services, the percentage has increased to 9.9 per cent at 1 January 2014, from 9.7 per cent at 1 January 2013. This is likely to be due to reductions in the total number of UK Regular personnel through recent redundancy.
- Although the proportion of females in the UK Regular Forces has **increased** overall since 1 January 2013, this differs by Service; the Army **increased** by 0.3 percentage points whereas the RAF and Naval Service **decreased** by 0.1 percentage point.

Table 7b - Strength of UK Regular Forces<sup>1</sup> by sex, trained and untrained

	2010 1 Apr	2011 1 Apr	2012 1 Apr	2013 1 Jan	2013 1 Apr	2013 1 Jul	2013 1 Oct	2014 1 Jan
ALL SERVICES	191 710	186 360	179 800	171 480	170 710	168 080	166 460	160 650
of which female	18 320	17 850	17 370	16 680	16 610	16 450	16 310	15 920
Percentage female	9.6%	9.6%	9.7%	9.7%	9.7%	9.8%	9.8%	9.9%
Officers	31 930	31 830	30 700	29 200	29 060	28 750	28 540	27 960
of which female	3 890	3 900	3 820	3 680	3 670	3 630	3 610	3 560
Percentage female	12.2%	12.3%	12.4%	12.6%	12.6%	12.6%	12.6%	12.7%
Other Ranks	159 780	154 530	149 100	142 290	141 650	139 330	137 920	132 690
of which female	14 430	13 950	13 560	13 010	12 940	12 820	12 700	12 370
Percentage female	9.0%	9.0%	9.1%	9.1%	9.1%	9.2%	9.2%	9.3%
NAVAL SERVICE	38 730	37 660	35 540	34 290	33 960	33 680	33 520	33 340
of which female	3 710	3 530	3 280	3 110	3 080	3 040	3 010	3 000
Percentage female	9.6%	9.4%	9.2%	9.1%	9.1%	9.0%	9.0%	9.0%
Officers	7 460	7 410	7 190	6 980	6 940	6 860	6 880	6 810
of which female	720	720	700	690	690	680	690	680
Percentage female	9.7%	9.7%	9.7%	9.9%	9.9%	9.9%	10.0%	10.1%
Other Ranks	31 270	30 240	28 350	27 310	27 020	26 830	26 640	26 530
of which female	2 990	2 810	2 580	2 420	2 390	2 360	2 320	2 320
Percentage female	9.6%	9.3%	9.1%	8.9%	8.8%	8.8%	8.7%	8.7%
ARMY	108 920	106 240	104 250	99 740	99 730	98 030	97 030	91 800
of which female	8 570	8 480	8 570	8 380	8 400	8 370	8 340	8 010
Percentage female	7.9%	8.0%	8.2%	8.4%	8.4%	8.5%	8.6%	8.7%
Officers	14 640	14 760	14 480	13 910	13 890	13 820	13 680	13 250
of which female	1 660	1 670	1 680	1 630	1 640	1 640	1 620	1 580
Percentage female	11.3%	11.3%	11.6%	11.7%	11.8%	11.9%	11.8%	11.9%
Other Ranks	94 280	91 480	89 780	85 830	85 840	84 210	83 340	78 550
of which female	6 910	6 810	6 890	6 750	6 760	6 730	6 720	6 430
Percentage female	7.3%	7.4%	7.7%	7.9%	7.9%	8.0%	8.1%	8.2%
ROYAL AIR FORCE	44 050	42 460	40 000	37 460	37 030	36 370	35 920	35 520
of which female	6 040	5 840	5 520	5 200	5 130	5 030	4 950	4 910
Percentage female	13.7%	13.8%	13.8%	13.9%	13.9%	13.8%	13.8%	13.8%
Officers	9 820	9 660	9 030	8 300	8 230	8 080	7 980	7 900
of which female	1 510	1 510	1 440	1 360	1 340	1 310	1 300	1 300
Percentage female	15.4%	15.7%	15.9%	16.4%	16.3%	16.2%	16.3%	16.4%
Other Ranks	34 230	32 810	30 970	29 150	28 790	28 290	27 930	27 610
of which female	4 530	4 330	4 090	3 840	3 790	3 720	3 650	3 620
Percentage female	13.2%	13.2%	13.2%	13.2%	13.2%	13.2%	13.1%	13.1%

<sup>1.</sup> UK Regular Forces comprises trained and untrained personnel and excludes Gurkhas, FTRS personnel and mobilised reservists.

**Table 7c** shows the strength of UK Regular Forces by ethnic origin (Black and Minority Ethnic, White and Unknown) and nationality (for BME personnel only).

MOD publicises on its website the importance placed on the Armed Forces being representative of the diverse society they exist to defend; and states that 'operational effectiveness depends on cohesion and teamwork, which are enhanced by treating everyone fairly, with dignity and respect'.

See Graph 7.2 for a comparison, by Service, of BME personnel as a percentage of strength.

- The number of Black and Minority Ethnic (BME) personnel serving in the UK Regular Forces was **11,260** (representing 7.1 per cent) at 1 January 2014. The total number of BME personnel has **decreased by 560** (4.8 per cent) since 1 October 2013 and **decreased by 750** (6.3 per cent) since 1 January 2013. However, the percentage of BME in the UK Regular Forces has **remained constant** at 7.1 per cent between 1 January 2013 and 1 January 2014.
- The percentage of the UK Regular Forces who consider themselves to be from Black and Minority Ethnic backgrounds has been increasing gradually since April 2007 in the Army but recently remained relatively constant in both the Naval Service and RAF. **Graph 7.2** illustrates the trend in each Service since April 2007.
- The Army has a higher proportion of Black and Minority Ethnic personnel from Foreign and Commonwealth Countries than the other two Services.

Table 7c - Strength of UK Regular Forces<sup>1</sup> by ethnic origin and nationality, trained and untrained

	2010 1 Apr	2011 1 Apr	2012 1 Apr	2013 1 Jan	2013 1 Apr	2013 1 Jul	2013 1 Oct	2014 1 Jan
ALL SERVICES	191 710	186 360	179 800	171 480	170 710	168 080	166 460	160 650
Black and Minority Ethnic (BME)	12 240	12 230	12 300	12 010	12 030	11 880	11 820	11 260
Percentage BME <sup>2</sup>	6.6%	6.7%	6.9%	7.1%	7.1%	7.2%	7.2%	7.1%
of which UK	4 510	4 790	4 790	4 650	4 740	4 690	4 670	4 530
% UK	36.9%	39.2%	39.0%	38.7%	39.4%	39.4%	39.5%	40.2%
of which non-UK	7 730	7 430	7 510	7 360	7 290	7 200	7 160	6 730
% non-UK	63.1%	60.8%	61.0%	61.3%	60.6%	60.6%	60.5%	59.8%
White	173 790	170 730	164 750	157 240	156 460	154 100	152 450	147 420
Unknown	5 670	3 410	2 750	2 240	2 210	2 090	2 180	1 970
NAVAL SERVICE	38 730	37 660	35 540	34 290	33 960	33 680	33 520	33 340
Black and Minority Ethnic (BME)	1 290	1 300	1 230	1 180	1 170	1 150	1 150	1 140
Percentage BME <sup>2</sup>	3.4%	3.5%	3.5%	3.5%	3.5%	3.5%	3.5%	3.5%
of which UK	690	710	670	650	660	660	650	650
% UK	53.7%	54.4%	54.7%	55.0%	56.1%	56.8%	56.6%	56.8%
of which non-UK	600	590	560	530	510	500	500	490
% non-UK	46.3%	45.6%	45.3%	45.0%	43.9%	43.2%	43.4%	43.2%
White	36 210	35 650	33 800	32 670	32 360	32 130	31 980	31 820
Unknown	1 240	700	520	440	430	400	380	380
ARMY	108 920	106 240	104 250	99 740	99 730	98 030	97 030	91 800
Black and Minority Ethnic (BME)	10 070	10 090	10 300	10 100	10 140	10 020	9 970	9 420
Percentage BME <sup>2</sup>	9.4%	9.6%	9.9%	10.2%	10.2%	10.2%	10.3%	10.3%
of which UK	3 010	3 310	3 410	3 340	3 430	3 390	3 380	3 250
% UK	29.9%	32.9%	33.1%	33.1%	33.9%	33.8%	33.9%	34.5%
of which non-UK	7 060	6 770	6 890	6 760	6 710	6 630	6 590	6 170
% non-UK	70.1%	67.1%	66.9%	66.9%	66.1%	66.2%	66.1%	65.5%
White	96 590	95 500	93 640	89 420	89 350	87 810	86 720	82 220
Unknown	2 270	650	310	210	240	200	340	160
ROYAL AIR FORCE	44 050	42 460	40 000	37 460	37 030	36 370	35 920	35 520
Black and Minority Ethnic (BME)	890	840	770	730	720	710	700	700
Percentage BME <sup>2</sup>	2.1%	2.1%	2.0%	2.0%	2.0%	2.0%	2.0%	2.1%
of which UK	820	770	700	660	660	640	640	630
% UK	91.9%	91.9%	91.6%	90.6%	90.6%	90.6%	90.3%	90.3%
of which non-UK	70	70	60	70	70	70	70	70
% non-UK	8.1%	8.1%	8.4%	9.4%	9.4%	9.4%	9.7%	9.7%
White	41 000	39 570	37 310	35 150	34 760	34 160	33 750	33 390
Unknown	2 160	2 050	1 920	1 580	1 550	1 490	1 460	1 430

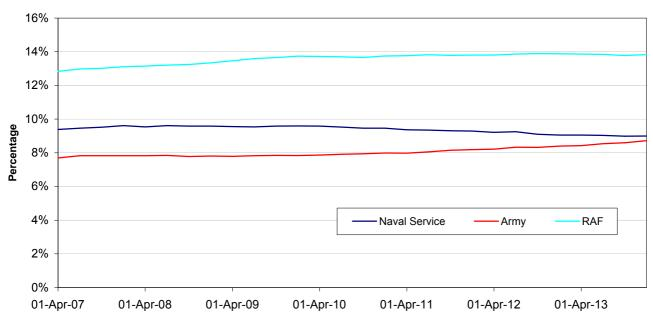
<sup>1.</sup> UK Regular Forces comprises trained and untrained personnel and excludes Gurkhas, Full Time Reserve Service personnel and mobilised reservists.

<sup>2.</sup> Black and Minority Ethnic percentage figures are based on those with a known ethnic origin. Percentages are calculated from unrounded data.

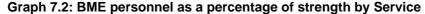
### Strength of UK Regular Forces

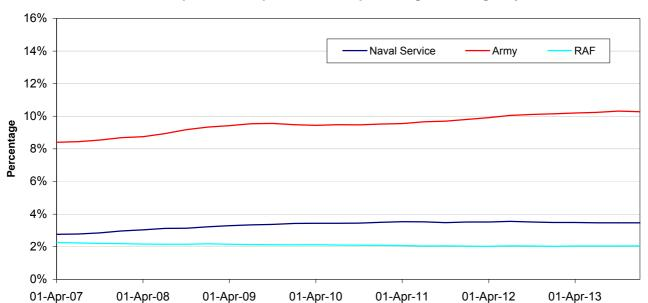
**Graph 7.1** shows the proportion of women in each of the Services since April 2007. The RAF has consistently had the highest proportion of female personnel (currently **13.8 per cent**), followed by the Naval Service (currently **9.0 per cent**) and the Army (currently **8.6 per cent**). There are no specific policy explanations for the difference, although the proportion of posts in each Service open to women may contribute to the difference.

**Graph 7.2** illustrates the proportion of BME personnel in each of the three Services. Since April 2007 the Army has had the highest proportion of BME personnel followed by the Naval Service and then the RAF. Over this time period, the greatest increase in the proportion of BME personnel has been in the Army (increasing from 8.4 per cent to 10.3 per cent), whereas the RAF has remained constant and the Naval Service has increased slightly.



Graph 7.1: Females as a percentage of strength by Service





Black and Minority Ethnic (BME) percentage figures are based on those with a known ethnic origin. Tables showing data on strength split by sex and ethnic origin from 1 April 2005 to 1 April 2008 are shown in TSP4 Table 3 and 3a which can be found at www.dasa.mod.uk.

#### **Intake and Outflow**

**Table 8a** shows, by Service, the **intake to UK Regular forces** (full definitions found in the footnotes below) and whether entrants are untrained or direct trained entrants. For an illustration of the trend of intake to the UK Regular Forces by Service see **Graph 8.1**.

**Intake to the UK Regular Forces** comprises trained and untrained personnel who are new-entrants, intake from reserves, personnel who re-enter the Services and trained direct entrants. Intake excludes movements between Services, promotions from Other Ranks to Officers and flows from untrained to trained. For more details regarding intake see the footnotes below and the Glossary.

- The **intake to the trained and untrained strength** of the UK Regular Forces was **12,690** in the 12 months to 31 December 2013. This is a **decrease of 700** (5.2 per cent) compared with the 12 months to the preceding quarter (30 September 2013) and a **decrease of 1,780** (12.3 per cent) since the same period a year ago (the 12 months to 31 December 2012).
- In order to meet the targets as set out in the **SDSR** and **3ME**, recruiting (or intake) has been reduced and fewer extensions of Service (longer contracts) have been offered for Regular personnel. The Armed Forces cannot bring vast amounts of people in from outside to perform more senior roles as they lack the necessary military experience. These positions are therefore filled by promotions within the Services. The Armed Forces must then replace those who are promoted every year with new recruits. Even though the Armed Forces are reducing in size and have surpluses in some Ranks, the Armed Forces needs to continue to recruit into junior Ranks every year in addition to making other Service personnel redundant.
- The intake pattern of each Service however is different; the intake to the trained and untrained strength of the Naval Service has **increased by 290** (10.9 per cent), the Army has **decreased by 2,300** (21.9 per cent) and the RAF has **increased by 230** (17.3 per cent) compared to the 12 months to 31 December 2012. Although intake rates have increased in the Naval Service and RAF, the intake rates are still low in comparison to historical levels.

Table 8a - Intake<sup>1</sup> to UK Regular Forces<sup>2</sup>, trained and untrained

Table oa - Ilitake to ok kegu		Fi						
	Financial Year 2010/11	Financial Year 2011/12	12-Months En 2012 31 Dec	2013 31 Mar	2013 30 Jun	2013 30 Sep	2013 31 Dec	Financial Year to 2013 31 Dec
ALL SERVICES	12 730	14 800	14 470	14 370	13 870	13 390	12 690	8 420
To untrained Trained direct entrants	12 400 320	14 460 340	14 160 310	14 090 280	13 610 260	13 130 260	12 430 260	8 230 190
Officers  To untrained  Trained direct entrants	<b>1 360</b> 1 300 50	<b>1 070</b> 1 040 30	<b>1 040</b> 1 000 30	<b>1 060</b> 1 030 30	<b>1 050</b> 1 020 30	<b>1 050</b> 1 020 30	<b>1 070</b> 1 040 40	<b>760</b> 730 30
Other Ranks To untrained Trained direct entrants	<b>11 370</b> 11 100 270	<b>13 730</b> 13 420 310	<b>13 430</b> 13 150 280	<b>13 310</b> 13 060 250	<b>12 820</b> 12 580 230	<b>12 340</b> 12 110 240	<b>11 620</b> 11 390 230	<b>7 660</b> 7 500 160
NAVAL SERVICE	2 550	2 220	2 680	2 770	2 820	2 910	2 970	2 240
To untrained Trained direct entrants	2 490 60	2 190 20	2 640 30	2 730 40	2 780 40	2 850 60	2 920 50	2 200 40
Officers  To untrained  Trained direct entrants	<b>300</b> 290 -	<b>280</b> 280	<b>280</b> 270	<b>280</b> 280 -	<b>280</b> 280	<b>280</b> 270	<b>280</b> 270	<b>220</b> 220 -
Other Ranks To untrained Trained direct entrants	<b>2 250</b> 2 200 50	<b>1 940</b> 1 910 20	<b>2 400</b> 2 370 30	<b>2 490</b> 2 450 30	<b>2 530</b> 2 500 40	<b>2 630</b> 2 580 50	<b>2 690</b> 2 640 50	<b>2 020</b> 1 980 40
ARMY	8 760	11 190	10 460	10 300	9 650	9 020	8 170	4 980
To untrained Trained direct entrants	8 520 250	10 890 300	10 200 270	10 060 230	9 440 200	8 830 200	7 980 190	4 850 140
Officers  To untrained  Trained direct entrants	<b>780</b> 740 40	<b>710</b> 690 20	<b>640</b> 620 20	<b>640</b> 620 20	<b>620</b> 600 20	<b>610</b> 580 20	<b>610</b> 590 20	<b>400</b> 390 10
Other Ranks To untrained Trained direct entrants	<b>7 980</b> 7 780 210	<b>10 480</b> 10 200 280	<b>9 830</b> 9 580 250	<b>9 660</b> 9 440 210	<b>9 020</b> 8 840 180	<b>8 420</b> 8 250 170	<b>7 560</b> 7 380 170	<b>4 580</b> 4 460 120
ROYAL AIR FORCE	1 410	1 390	1 330	1 310	1 400	1 460	1 560	1 200
To untrained Trained direct entrants	1 390 20	1 380 20	1 320 10	1 300 10	1 390 10	1 440 10	1 540 20	1 180 20
Officers	280	80	120	140	150	160	180	140
To untrained Trained direct entrants	270 10	80	120 -	130 -	140 -	160 -	170 10	130 10
Other Ranks	<b>1 140</b> 1 120	<b>1 310</b>	<b>1 210</b> 1 200	<b>1 170</b> 1 170	<b>1 260</b> 1 250	<b>1 290</b>	<b>1 380</b>	1 060
To untrained Trained direct entrants	10	1 300 10	10	~	10	1 280 10	1 370 10	1 050 10

Source: Defence Statistics (Tri-Service)

Information showing intake to the UK Regular Forces by Service can be seen on a monthly basis in table 3 of the UK Armed Forces Monthly Personnel Report which can be found at www.dasa.mod.uk.

<sup>1.</sup> Figures show intake to UK Regular Forces, both trained and untrained, which comprises new entrants, re-entrants, direct trained entrants (including professionally qualified Officers) and intake from the reserves. They exclude all movements within the Regular Forces; including flows from untrained to trained strength, transfers between Services and flows from Ranks to Officer due to promotion.

<sup>2.</sup> UK Regular Forces comprises trained and untrained personnel. It does not include Gurkhas, FTRS personnel, and mobilised reservists.

**Table 8b** shows, by each Service, the **intake to UK Regular Forces** (full definitions found in the footnotes below) by whether Officers or Other Ranks and of which of these are female. For an illustration of the trend of intake of female personnel to the UK Regular Forces by Service, see **Graph 8.2**.

- The percentage of intake for female personnel was **9.1 per cent** in the 12 months to 31 December 2013. This is an **increase of 0.1 percentage points** compared to the 12 months to the preceding quarter (30 September 2013) and also an **increase of 0.6 percentage points** since the 12 months to 31 December 2012.
- The proportion of intake that are female personnel has decreased by 0.2 percentage points in the Naval Service since the same period a year ago (12 months ending 31 December 2012), increased by 0.5 percentage points for the Army over the same period and increased by 2.5 percentage points for the RAF over the same period; there is no policy explanation for the change.

Table 8b - Intake<sup>1</sup> to UK Regular Forces<sup>2</sup> by sex, trained and untrained

	Financial	Financial	12-Months Er	nding:				Financial Year
	Year	Year	2012	2013	2013	2013	2013	to 2013
	2010/11	2011/12	31 Dec	31 Mar	30 Jun	30 Sep	31 Dec	31 Dec
ALL SERVICES	12 730	14 800	14 470	14 370	13 870	13 390	12 690	8 420
Percentage female	8.8%	8.7%	8.5%	8.4%	8.3%	9.0%	9.1%	9.9%
Officers	1 360	1 070	1 040	1 060	1 050	1 050	1 070	760
of which female	210	180	190	170	160	170	170	120
Percentage female	15.8%	16.8%	18.6%	16.4%	15.3%	15.9%	15.6%	16.3%
Other Ranks	11 370	13 730	13 430	13 310	12 820	12 340	11 620	7 660
of which female	900	1 110	1 030	1 030	990	1 040	990	710
Percentage female	7.9%	8.1%	7.7%	7.7%	7.7%	8.4%	8.5%	9.2%
NAVAL SERVICE	2 550	2 220	2 680	2 770	2 820	2 910	2 970	2 240
Percentage female	6.7%	8.3%	7.5%	7.3%	7.1%	7.3%	7.3%	7.9%
Officers	300	280	280	280	280	280	280	220
of which female	30	40	40	40	30	40	30	30
Percentage female	9.4%	13.5%	13.7%	12.5%	10.6%	12.9%	11.6%	13.1%
Other Ranks	2 250	1 940	2 400	2 490	2 530	2 630	2 690	2 020
of which female	140	150	160	170	170	180	190	150
Percentage female	6.3%	7.5%	6.8%	6.7%	6.7%	6.7%	6.9%	7.3%
ARMY	8 760	11 190	10 460	10 300	9 650	9 020	8 170	4 980
Percentage female	8.1%	8.3%	8.2%	8.1%	8.0%	8.8%	8.7%	9.6%
Officers	780	710	640	640	620	610	610	400
of which female	120	110	120	100	90	90	90	60
Percentage female	14.8%	16.0%	18.2%	15.3%	15.1%	15.0%	14.8%	14.7%
Other Ranks	7 980	10 480	9 830	9 660	9 020	8 420	7 560	4 580
of which female	590	810	750	740	680	700	620	420
Percentage female	7.4%	7.7%	7.6%	7.6%	7.5%	8.3%	8.2%	9.1%
ROYAL AIR FORCE	1 410	1 390	1 330	1 310	1 400	1 460	1 560	1 200
Percentage female	16.7%	13.1%	12.0%	12.9%	13.1%	13.7%	14.5%	15.0%
Officers	280	80	120	140	150	160	180	140
of which female	70	30	40	40	40	40	40	40
Percentage female	25.3%	36.3%	32.8%	29.7%	25.3%	24.4%	24.2%	26.3%
Other Ranks	1 140	1 310	1 210	1 170	1 260	1 290	1 380	1 060
of which female	170	150	120	130	150	160	180	140
Percentage female	14.6%	11.7%	9.9%	10.9%	11.7%	12.3%	13.2%	13.5%

Source: Defence Statistics (Tri-Service)

Percentages are calculated from unrounded data.

Information showing intake to the UK Regular Forces by Service can be seen on a monthly basis in Table 3 of the UK Armed Forces Monthly Personnel Report which can be found at www.dasa.mod.uk.

<sup>1.</sup> Figures show intake to UK Regular Forces, both trained and untrained, which comprises new entrants, re-entrants, direct trained entrants (including professionally qualified Officers) and intake from the reserves. They exclude all movements within the Regular Forces; including flows from untrained to trained strength, transfers between Services and flows from Rank to Officer due to promotion.

<sup>2.</sup> UK Regular Forces comprises trained and untrained personnel. It does not include Gurkhas, FTRS, and mobilised reservists.

**Table 8c** shows, by each Service, the **intake to UK Regular Forces** (full definitions found in the footnotes below) by ethnicity and a breakdown of nationality for Black and Minority Ethnic (BME) personnel. For an illustration of the trend of intake of BME personnel to the UK Regular Forces by Service, see **Graph 8.3**.

- The percentage of intake for BME personnel was **7.4 per cent** in the 12 months to 31 December 2013. This is a **decrease of 0.1 percentage points** compared to the 12 months to the preceding quarter (30 September 2013) and a **decrease of 0.4 percentage points** since the 12 months to 31 December 2012.
- The BME proportion of intake to the UK Regular Forces for the 12 months to 31 December 2013 compared with the 12 months to 31 December 2012 for the Naval Service decreased by 0.3 percentage points, the Army increased by 0.5 percentage points and the RAF decreased by 0.7 percentage points.

Table 8c - Intake<sup>1</sup> to UK Regular Forces<sup>2</sup> by Ethnic Origin and Nationality, trained and untrained

	Financial Year 2010/11	Financial Year 2011/12	12-Months En 2012 31 Dec	ding: 2013 31 Mar	2013 30 Jun	2013 30 Sep	2013 31 Dec	Financial Year to 2013 31 Dec
ALL SERVICES	12 730	14 800	14 470	14 370	13 870	13 390	12 690	8 420
Black and Minority Ethnic (BME)	660	1 040	1 110	1 110	1 050	980	920	610
Percentage BME <sup>3</sup>	5.6%	7.3%	7.8%	7.9%	7.7%	7.5%	7.4%	7.5%
of which UK	270	360	350	370	340	330 <sup>r</sup>	330	210
% UK	41.7%	34.3%	31.7%	33.3%	33.0%	34.1% <sup>r</sup>	36.3%	34.7%
of which non-UK	380	680	760	740	700	640 <sup>r</sup>	580	400
% non-UK	58.3%	65.7%	68.3%	66.7%	67.0%	65.9% <sup>r</sup>	63.7%	65.3%
White	11 160	13 290	13 120	13 000	12 570	12 000	11 370	7 500
Unknown	910	460	240	260	250	410	410	310
NAVAL SERVICE	2 550	2 220	2 680	2 770	2 820	2 910	2 970	2 240
Black and Minority Ethnic (BME)	90	60	80	80	70	70	80	60
Percentage BME <sup>3</sup>	3.6%	2.8%	3.0%	3.1%	2.7%	2.6%	2.7%	2.7%
of which UK	50	40	40	50	50	40	50	40
% UK	56.3%	69.0%	55.7%	57.8%	64.9%	61.6%	67.5%	67.2%
of which non-UK	40	20	40	40	30	30	20	20
% non-UK	43.7%	31.0%	44.3%	42.2%	35.1%	38.4%	32.5%	32.8%
White	2 300	2 050	2 540	2 610	2 660	2 740	2 780	2 100
Unknown	160	110	60	80	80	100	100	80
ARMY	8 760	11 190	10 460	10 300	9 650	9 020	8 170	4 980
Black and Minority Ethnic (BME)	540	960	1 000	990	940	870	810	530
Percentage BME <sup>3</sup>	6.8%	8.8%	9.7%	9.8%	9.9%	10.0%	10.2%	11.1%
of which UK	200	300	280	290	270	260	250	150
% UK	36.9%	30.8%	28.1%	29.6%	28.9%	29.9%	31.4%	28.8%
of which non-UK	340	660	720	700	670	610	560	380
% non-UK	63.1%	69.2%	71.9%	70.4%	71.1%	70.1%	68.6%	71.2%
White	7 480	9 950	9 320	9 140	8 560	7 860	7 080	4 240
Unknown	740	280	140	160	140	290	280	210
ROYAL AIR FORCE	1 410	1 390	1 330	1 310	1 400	1 460	1 560	1 200
Black and Minority Ethnic (BME)	30	20	30	30	30	30	30	20
Percentage BME <sup>3</sup>	1.9%	1.9%	2.6%	2.5%	2.0%	2.2%	1.9%	1.9%
of which UK	20	20	30	30	20	30 <sup>r</sup>	30	20
% UK	92.3%	88.0%	82.4%	84.4%	85.7%	87.1% <sup>r</sup>	89.7%	90.9%
of which non-UK	~	~	10	~	~	~ <sup>r</sup>	~	~
% non-UK	-	-	17.6%	-	-	- <sup>r</sup>	-	-
White	1 380	1 300	1 260	1 250	1 340	1 400	1 500	1 150
Unknown	10	70	30	30	30	30	30	20

Source: Defence Statistics (Tri-Service)

Percentages are calculated from unrounded data.

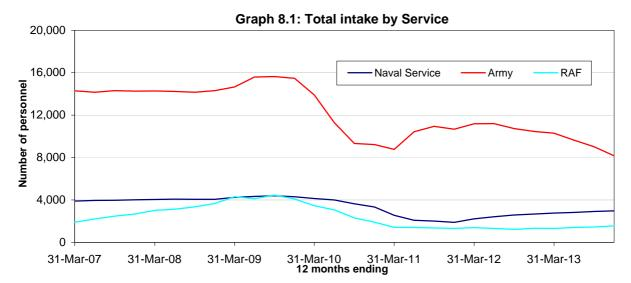
Information showing intake to the UK Regular Forces by Service can be seen on a monthly basis in Table 3 of the UK Armed Forces Monthly Personnel Report which can be found at www dasa mod uk

<sup>1.</sup> Figures show intake to UK Regular Forces, both trained and untrained, which comprises new entrants, re-entrants, direct trained entrants (including professionally qualified Officers) and intake from the reserves. They exclude all movements within the Regular Forces; including flows from untrained to trained strength, transfers between Services and flows from Rank to Officer due to promotion.

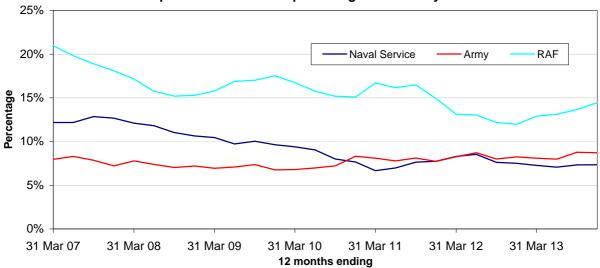
<sup>2.</sup> UK Regular Forces comprises trained and untrained personnel and excludes Gurkhas, FTRS personnel and mobilised reservists.

<sup>3.</sup> Black and Minority Ethnic percentage figures are based on those with a known ethnic origin.

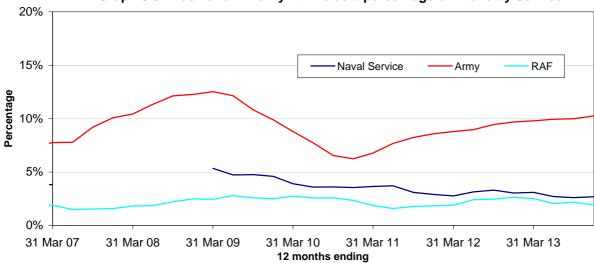
### Intake to UK Regular Forces



Graph 8.2: Females as a percentage of intake by Service



Graph 8.3: Black and Minority Ethnic as a percentage of intake by Service



Naval Service intake by ethnic origin is currently unavailable from the 12 month period ending 31 March 2007 to period ending 31 March 2008 due to poor data coverage.

 $From \ 1 \ April \ 2009 \ onwards, Army \ intake \ figures \ include \ transfers \ from \ the \ Gurkhas \ to \ the \ UK \ Regular \ Forces.$ 

Tables showing data on intake by gender from 12 months ending 31 March 2006 to period ending 31 March 2008 are shown in TSP4 Table 4 which can be found at www.dasa.mod.uk.

#### **Future Reserves 2020 Programme Monitoring - Movements**

**Table 9** shows the number of people moving into the FR20 populations (see Tables 6a and 6b). It shows how many have **joined the trained or untrained strength** of the relevant populations in each period. Personnel can either move in from another part of the Armed Forces (labelled **Previous service**), or can join having had **No previous service**. It is only possible to check whether personnel have had previous service back to April 2007, as data relating to earlier periods is not held in a suitable format.

Data presented in this table are provisional. Defence Statistics is continuing to investigate issues and methodologies relating to these statistics. In late 2013, data relating to the trained status of Royal Auxiliary Air Force personnel were found to be incorrect. Previously published figures on movements into trained and untrained were therefore also likely to be incorrect and it has not been possible to rectify these issues before the date of publication.

Between 1 January 2013 and 31 December 2013, **3,830** people joined the FR20 population. **480** joined the Maritime Reserve, of which 320 joined the untrained strength. Of those, 240 had no previous service with the Armed Forces and 70 had previously been part of the Armed Forces. Of the trained direct entrants, 150 had previous service. **3,000** joined the Army Reserve Group A, of which 1,760 joined the untrained strength. Of those, 1,120 had no previous service. There were 1,240 trained direct entrants, the majority (1,200) of these had previous service in another part of the Armed Forces, many having served in the Regulars and some in the FTRS. **350** joined the Royal Auxiliary Air Force however it is not currently possible to establish how many joiners were trained or untrained.

Table 9 Movements into FR20 populations<sup>12</sup>

	Financial Year 2010/11	Financial Year 2011/12	12-Months Endi 2012 31 Dec	<sup>ng:</sup> 2013 31 Mar	2013 30 Jun	2013 30 Sep	2013 31 Dec	Financial Year to 2013 31 Dec
ALL SERVICES	*	*	*			4 090 <sup>p</sup>	3 830 <sup>p</sup>	2 600 <sup>p</sup>
To untrained	*	*	*					
Previous service	*	*	*					
No previous service	*	*	*					
Trained direct entrants	*	*	*		••			
Previous service	*	*	*		••			
No previous service	*	*	*					
MARITIME RESERVE <sup>3</sup>	*	*	*			510 <sup>p</sup>	480 <sup>p</sup>	360 <sup>p</sup>
To untrained	*	*	*			360 <sup>p</sup>	320 <sup>p</sup>	240 <sup>p</sup>
Previous service	*	*	*			100 <sup>p</sup>	70 <sup>p</sup>	50 <sup>p</sup>
No previous service	*	*	*			260 <sup>p</sup>	240 <sup>p</sup>	190 <sup>p</sup>
Trained direct entrants	*	*	*			150 <sup>p</sup>	160 <sup>p</sup>	120 <sup>p</sup>
Previous service	*	*	*	••	••	140 <sup>p</sup>	150 <sup>p</sup>	120 <sup>p</sup>
No previous service	*	*	*			_ p	10 <sup>p</sup>	10 <sup>p</sup>
ARMY RESERVE GROUP A <sup>4</sup>	*	*	*	4 040 <sup>p</sup>	3 500 <sup>p</sup>	3 250 <sup>p</sup>	3 000 <sup>p</sup>	1 960 <sup>p</sup>
To untrained	*	*	*	2 990 <sup>p</sup>	2 390 <sup>p</sup>	2 120 <sup>p</sup>	1 760 <sup>p</sup>	1 090 <sup>p</sup>
Previous service	*	*	*	760 <sup>p</sup>	720 <sup>p</sup>	700 <sup>p</sup>	650 <sup>p</sup>	430 <sup>p</sup>
No previous service	*	*	*	2 230 <sup>p</sup>	1 660 <sup>p</sup>	1 <b>4</b> 20 <sup>p</sup>	1 120 <sup>p</sup>	650 <sup>p</sup>
Trained direct entrants	*	*	*	1 050 <sup>p</sup>	1 110 <sup>p</sup>	1 130 <sup>p</sup>	1 240 <sup>p</sup>	870 <sup>p</sup>
Previous service	*	*	*	970 <sup>p</sup>	1 040 <sup>p</sup>	1 080 <sup>p</sup>	1 200 <sup>p</sup>	850 <sup>p</sup>
No previous service	*	*	*	80 <sup>p</sup>	70 <sup>p</sup>	50 <sup>p</sup>	40 <sup>p</sup>	20 <sup>p</sup>
ROYAL AUXILIARY AIR FORCE⁵	*	*	*			330 <sup>p</sup>	350 <sup>p</sup>	280 <sup>p</sup>
To untrained	*	*	*					
Previous service	*	*	*					
No previous service	*	*	*					
Trained direct entrants	*	*	*					
Previous service	*	*	*					
No previous service	*	*	*					

- 1. Movements in are derived by month-on-month comparisons of strength. These figures include any movements into a specific population including those coming from the Regular Armed Forces, or any other population not included in FR20, such as Cadets from the Officer Training Corps or FTRS (Army). See **Tables 6a** and **6b** for more details on the FR20 populations.
- 2. When calculating whether individuals have previously served, it is only possible to check information held within the Joint Personnel Administration system back to April 2007. If an individual served and left the Armed Forces prior to that point, or was not recorded on the system, or was assigned a different service number, they would be counted as 'no previous service' as it is not possible to match their data. This may explain the observed instances of trained entrants with no previous service.
- 3. Centrally held data for the Maritime Reserve date back to October 2012. Due to the lack of individual data prior to October 2012, it is not possible to calculate movements for 12 month periods before October 2013. Movements between Full Time Reserve Service and Volunteer Reserve assignments are not captured as FTRS are part of the FR20 population.
- 4. Validated and corrected data for the Army Reserve (volunteers) date back to April 2012. Due to the lack of validated data prior to April 2012, it is not possible to calculate movements for 12 month periods before April 2013. Movements into Army Reserve Group A from Full Time Reserve Service are included within the 'Previous Service' category.
- 5. Centrally held and validated data on the Royal Auxiliary Air Force date back to April 2012. Due to the lack of validated data prior to April 2012, it is not possible to calculate movements for 12 month periods before April 2013. It is not possible to establish whether personnel moving into the population were trained or untrained for any month prior to April 2013, due to the lack of centrally held individual data. Movements in from Full Time Reserve Service and Additional Duties Contracts are included within the 'Previous Service' category.
- \* The FR20 baseline date, or date from which the Programme is monitored, is April 2012. Therefore there cannot be any movements into these populations in 12-month periods prior to 31 March 2013.

**Table 10** shows the Gains to the Trained Strength (GTS) for UK Regular Forces by Officers and Other Ranks. For an illustration of the trend of GTS of UK Regular Forces by Service, see **Graph 10.1**.

GTS figures comprise those who complete training (untrained to trained flow) and those that enter directly into trained strength (direct entrants). They exclude those returning to the trained strength from Long Term Absence (LTA).

The observed levels of GTS are directly related to previous intake patterns, as personnel recruited some time ago become trained. Declines in intake over the past 3-4 years have resulted in lower GTS across the services.

- The GTS of the UK Regular Forces was **11,350** in the 12 months to 31 December 2013; this is an **increase of 60** (0.5 per cent) compared with the 12 months to the preceding quarter (30 September 2013) and an **increase of 200** (1.8 per cent) when compared with the 12 months to 31 December 2012.
- Comparing the 12 months to 31 December 2013 with the 12 months to 31 December 2012; the GTS in the Naval Service increased by 440 (25.2 per cent), the GTS in the Army decreased by 180 (2.3 per cent) and in the RAF, GTS decreased by 60 (4.3 per cent).

Table 10 - Gains to the Trained Strength (GTS)<sup>1</sup> of UK Regular Forces<sup>2</sup>

	Financial	Financial	12-Months I	Ending:				Financial Year
	Year	Year	2012	2013	2013	2013	2013	to 2013
	2010/11	2011/12	31 Dec	31 Mar	30 Jun	30 Sep	31 Dec	31 Dec
ALL SERVICES 3	13 400	11 320	11 150	11 150	11 430	11 290	11 350	8 540
From untrained to trained	13 080	10 990	10 840	10 870	11 170	11 030	11 090	8 340
Trained direct entrants 4	320	340	310	280	260	260	260	190
Officers	1 730	1 330	1 490	1 400	1 330	1 340	1 370	1 080
From untrained to trained	1 400	1 080	1 260	1 170	1 100	1 100	1 130	870
Trained direct entrants 4	50	30	30	30	30	30	40	30
From Other Ranks	280	220	200	200	200	210	210	190
Other Ranks	11 950	10 210	9 860	9 960	10 300	10 170	10 190	7 640
From untrained to trained	11 680	9 900	9 580	9 710	10 070	9 930	9 960	7 480
Trained direct entrants 4	270	310	280	250	230	240	230	160
NAVAL SERVICE 3	2 880	1 800	1 740	1 890	2 000	2 040	2 180	1 680
From untrained to trained	2 830	1 770	1 710	1 850	1 950	1 980	2 130	1 640
Trained direct entrants 4	60	20	30	40	40	60	50	40
Officers	410	330	340	340	310	270	300	220
From untrained to trained	400	330	340	340	300	270	300	220
Trained direct entrants 4	-	-	_	-	-	-	-	_
From Other Ranks	*	*	*	*	*	*	*	*
Other Ranks	2 480	1 460	1 400	1 550	1 690	1 770	1 880	1 460
From untrained to trained	2 420	1 440	1 370	1 510	1 650	1 720	1 840	1 420
Trained direct entrants <sup>4</sup>	50	20	30	30	40	50	50	40
ARMY <sup>3</sup>	7 890	7 840	8 100	8 060	8 200	7 990	7 920	5 900
From untrained to trained	7 640	7 540	7 830	7 830	8 000	7 790	7 720	5 770
Trained direct entrants 4	250	300	270	230	200	200	190	140
Officers	890	660	910	940	900	890	900	710
From untrained to trained	580	410	690	720	680	660	670	510
Trained direct entrants <sup>4</sup>	40	20	20	20	20	20	20	10
From Other Ranks	270	220	200	200	200	200	200	180
Other Ranks	7 270	7 400	7 390	7 320	7 500	7 300	7 220	5 380
From untrained to trained	7 060	7 130	7 140	7 110	7 320	7 130	7 050	5 260
Trained direct entrants <sup>4</sup>	210	280	250	210	180	170	170	120
ROYAL AIR FORCE <sup>3</sup>	2 630	1 680	1 310	1 210	1 240	1 260	1 260	950
From untrained to trained	2 610	1 670	1 300	1 200	1 220	1 250	1 240	940
Trained direct entrants <sup>4</sup>	20	20	10	10	10	10	20	20
Officers	440	340	230	120	130	180	180	160
From untrained to trained	420	340	230	120	120	170	160	140
Trained direct entrants 4	10	-	-	-	-	-	10	10
From Other Ranks	10	-	-	-	-	-	10	10
Other Ranks	2 210	1 340	1 080	1 090	1 110	1 090	1 080	800
From untrained to trained	2 200	1 330	1 070	1 080	1 100	1 080	1 080	800
Trained direct entrants 4	10	10	10		10	10	10	10

GTS figures comprise those who complete training (untrained to trained flow) and those that enter directly into the trained strength (direct entrants). They exclude
those returning to the trained strength from Long Term Absence (LTA). This is a change in method from GTS figures presented in Table 4 of TSP4 which
included returns from LTA.

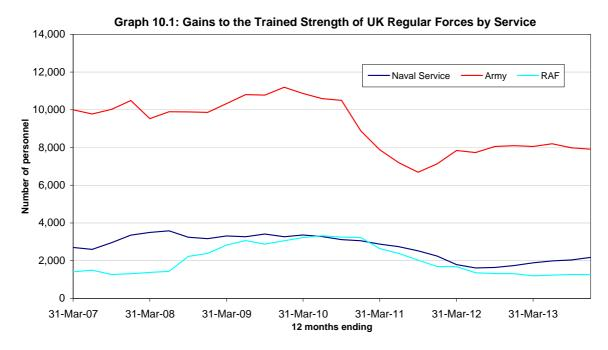
<sup>2.</sup> UK Regular Forces comprises trained and untrained personnel. It does not include Gurkhas, Full Time Reserve Service personnel, and mobilised reservists.

<sup>3.</sup> Total GTS figures represent net gains to overall strength and as such exclude the intake to trained Officers from trained Other Ranks.

<sup>4.</sup> Trained direct entrants comprises trained re-entrants, professionally qualified Officers (PQO) and Gurkhas joining the Regulars.

## Gains to the Trained Strength of UK Regular Forces by Service

**Graph 10.1** shows the number of Service personnel who complete training (or join as a direct entrant). The total for the Army is consistently higher than for the Naval Service or RAF. This is due to the Army having a higher number of personnel on strength relative to the other two Services and consequently a higher number of personnel that exit Service; this results in the Army needing to recruit and train more individuals than the other Services in order to maintain its required strength.



**Table 11** shows **outflow** for UK Regular Forces for each Service, whether trained or untrained and by Officers and Other Ranks.

**Outflow** includes both trained and untrained personnel who leave the Service (including personnel that reach the end of an agreed contracted period, those who successfully apply to leave the services before the end of their contract (Voluntary Outflow) and those that are made redundant), die in service and recalled reservists on release. Outflow figures **do not** include promotion from Ranks to Officers or any flows between the different Services. More detail on outflow can be found in both the footnotes below and the Glossary.

For additional details showing outflow in a time series for individual Services please see Graphs 11.1 - 11.3. For more information on numbers of personnel who voluntarily exit the Armed Forces before the end of their agreed contracted period see **Table 12** and **Graphs 12.1-12.3**.

- The outflow of personnel from the UK Regular Forces was **23,520** in the 12 months to 31 December 2013. This is an **increase of 640** (2.8 per cent) when compared with the 12 months to 30 September 2013 and a **decrease of 1,620** (6.4 per cent) when compared with the 12 months to 31 December 2012; the increase compared to the 12 months to the previous quarter is due to those leaving on redundancy and an increase in voluntary outflow.
- The outflow of personnel from the UK Regular Forces peaked in the 12 months to 31 December 2012 for the Armed Forces overall, for both Officers and Other Ranks, due to Tranche 2 Redundancies taking place during December 2012. This redundancy programme was considered necessary to ensure that the Armed Forces continues to have the right balance of skills for the future maintained across the Rank structures.
- The **recent increase** in outflow is likely to be due to Army personnel leaving under Tranche 3 (Outflow in the 12 months to 31 December 2013 has decreased in the Naval Service and RAF). On 18 June 2013 individuals were notified of redundancy and volunteers for redundancy serving up to six months notice whilst those selected for compulsory redundancy serving up to twelve months notice; partially explaining the recent increase in outflow.

For more information on Tranche 3 redundancies please see Defence Statistics' Tranche 3 Redundancy Program Statistics publication which contains information on the numbers of Armed Forces personnel either applying or who were selected for redundancy. This can be found here:

http://www.dasa.mod.uk/index.php/publications/personnel/military/redundancy-program-statistics/tranche 3

- The **outflow of trained personnel** from the UK Regular Forces was **20,580** (87.5 per cent of total outflow) in the 12 months to 31 December 2013; an **increase of 730** (3.7 per cent) when compared with the 12 months to 30 September 2013 and a **decrease of 870** (4.1 per cent) when compared with the 12 months to 31 December 2012 (see **Graph 12.2** for a breakdown of trained outflow by Service)
- The **outflow of untrained personnel** from the UK Regular Forces was **2,940** (12.5 per cent of total outflow) in the 12 months to 31 December 2013; a **decrease of 90** (3.0 per cent) when compared with the 12 months to 30 September 2013 and a **decrease of 750** (20.3 per cent) when compared with the 12 months to 31 December 2012. (see **Graph 12.3** for a breakdown of untrained outflow by Service). However, this decrease in untrained outflow is a natural consequence of a decrease in untrained strength (see **Table 5c** for more details).

Table 11 - Outflow<sup>1</sup> from UK Regular Forces<sup>2</sup>, trained and untrained

	Financial Year 2010/11	Financial Year 2011/12	12-Months I 2012 31 Dec	Ending: 2013 31 Mar	2013 30 Jun	2013 30 Sep	2013 31 Dec	Financial Year to 2013 31 Dec
ALL SERVICES	18 140	21 370	25 140	23 520	24 110	22 880	23 520	18 470
Trained Untrained	13 960 4 170	17 650 3 720	21 450 3 690	20 010 3 510	20 750 3 360	19 850 3 030	20 580 2 940	16 320 2 140
Officers Trained	<b>1 930</b> 1 710	<b>2 560</b> 2 380	<b>3 360</b> 3 000	<b>3 040</b> 2 680	<b>3 190</b> 2 840	<b>2 870</b> 2 700	<b>2 670</b> 2 520	<b>2 150</b> 2 040
Untrained Other Ranks	220 <b>16 200</b>	180 <b>18 810</b>	360 <b>21 780</b>	360 <b>20 480</b>	340 <b>20 920</b>	170 <b>20 010</b>	160 <b>20 840</b>	120 <b>16 320</b>
Trained Untrained	12 250 3 950	15 280 3 540	18 450 3 330	17 330 3 150	17 900 3 020	17 150 2 860	18 060 2 780	14 290 2 030
NAVAL SERVICE	3 630	4 320	4 870	4 350	4 380	4 070	3 920	2 850
Trained Untrained	2 690 940	3 750 570	4 270 600	3 710 640	3 690 690	3 400 660	3 240 680	2 350 500
Officers Trained	<b>460</b> 390	<b>570</b> 510	<b>650</b> 590	<b>590</b> 530	<b>600</b> 540	<b>580</b> 520	<b>530</b> 470	<b>410</b> 360
Untrained	70	60	60	60	60	60	60	50
Other Ranks Trained Untrained	<b>3 170</b> 2 300 870	<b>3 750</b> 3 240 500	<b>4 220</b> 3 680 540	<b>3 760</b> 3 180 580	<b>3 780</b> 3 150 620	<b>3 490</b> 2 890 600	<b>3 390</b> 2 760 620	<b>2 440</b> 1 990 460
ARMY	11 500	13 200	15 510	14 890	15 260	14 790	16 100	12 910
Trained Untrained	8 630 2 870	10 310 2 900	12 800 2 710	12 370 2 520	12 920 2 330	12 570 2 220	14 000 2 110	11 380 1 530
Officers Trained Untrained	<b>990</b> 880 110	<b>1 240</b> 1 190 60	<b>1 590</b> 1 520 70	<b>1 460</b> 1 380 90	<b>1 540</b> 1 460 80	<b>1 490</b> 1 410 80	<b>1 500</b> 1 420 80	<b>1 230</b> 1 180 50
Other Ranks Trained Untrained	10 510 7 750 2 760	<b>11 960</b> 9 120 2 840	<b>13 920</b> 11 280 2 640	<b>13 430</b> 10 990 2 440	<b>13 720</b> 11 460 2 250	<b>13 290</b> 11 160 2 130	14 600 12 570 2 030	11 680 10 200 1 480
ROYAL AIR FORCE	3 010	3 850	4 750	4 280	4 470	4 020	3 500	2 700
Trained Untrained	2 640 370	3 590 260	4 380 380	3 940 350	4 130 340	3 880 150	3 350 150	2 590 110
Officers Trained Untrained	<b>490</b> 440 50	<b>740</b> 680 60	<b>1 120</b> 890 230	<b>990</b> 780 210	<b>1 040</b> 850 200	<b>800</b> 770 20	<b>640</b> 630 20	<b>510</b> 490 20
Other Ranks Trained	<b>2 520</b> 2 200	<b>3 110</b> 2 910	<b>3 640</b> 3 490	<b>3 300</b> 3 160	<b>3 430</b> 3 280	<b>3 230</b> 3 100	<b>2 850</b> 2 720	<b>2 190</b> 2 100
Untrained	320	200	150	140	150	120	130	100

Source: Defence Statistics (Tri-Service)

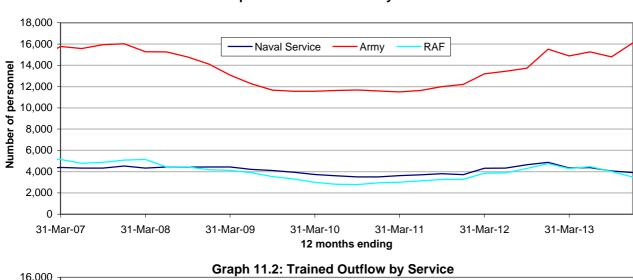
Information showing outflow from the UK Regular Forces by Service can be seen on a monthly basis in Table 3 of the UK Armed Forces Monthly Personnel Report which can be found at www.dasa.mod.uk.

Figures show outflow from UK Regular Forces, both trained and untrained, including personnel leaving the Services, deaths, recalled reservists on
release and outflow to the Home Service battalions of the Royal Irish Regiment (which disbanded on 31 March 2008). They do not include promotion
from Ranks to Officers or flows between Services and are not comparable with gains to trained strength figures in Table 10 which include promotion
from Ranks to Officers.

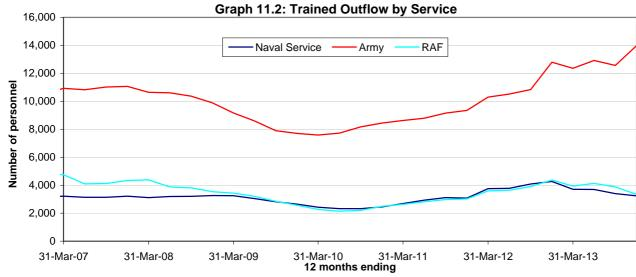
<sup>2.</sup> UK Regular Forces comprises trained and untrained personnel. It does not include Gurkhas, Full Time Reserve Service personnel and mobilised reservists

# **Outflow from the UK Regular Forces**

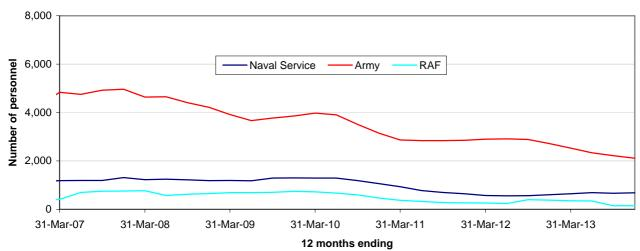
**Graphs 11.1 to 11.3** show that the Army has more personnel leaving, both trained and untrained, than the RAF and Naval Service; this is not unusual as the strength of the Army is much greater than the other two Services. Trained outflow has been increasing for the Army; mainly due to the recent tranches (2 and 3) of the redundancy program.



**Graph 11.1: Total Outflow by Service** 







Outflow figures for 12 month periods ending after 31 March 2007 do not include net flow to Long Term Absentee (LTA). Outflow figures up to and including 12 months ending 31 March 2007 included the net flow of between 100 and 200 personnel from the Regular Army to LTA. See Glossary for more details.

Tables showing data on outflow by trained and untrained from period ending 31 March 2006 to period ending 31 March 2008 are shown in TSP4 Table 6 and 7a which can be found at www.dasa.mod.uk.

Table 12a shows, for Officers, trained outflow for UK Regular Forces for each Service by exit reason.

Voluntary Outflow (VO) encompasses all personnel who voluntarily exit before the end of their agreed engagement or contracted period (Time Expiry). For more details, see the footnotes below or the Glossary. For total outflow from UK Regular Forces see **Table 11**. See **Graphs 12.1 to 12.3** for a comparison, for each Service, of VO as a percentage of average trained strength. Other wastage includes, but is not limited to, unspecified, medically discharged and unsuitable.

• The **VO rate** of **Officers** from the UK Regular Forces was **4.4 per cent of trained outflow** (1,170 personnel) in the 12 months to 31 December 2013, **up from 4.2 per cent of trained outflow** in the 12 months to 30 September 2013 and **up from 3.9 per cent of trained outflow** in the 12 months to 31 December 2012.

• A total of **360 Officers** (representing 14.2 per cent of all trained Officer outflow during the 12 months ending 31 December 2013) left under

the **Armed Forces Redundancy Programme**. This outflow of personnel accounts for noticeable decreases in the trained strengths of Officers.

Table 12a - Outflow from trained UK Regular Forces<sup>1</sup> Officers by exit reason

	Financial Year		12 months er	nding			
			2012	2013	2013	2013	2013
	2010/11	2011/12	31 Dec	31 Mar	30 Jun	30 Sep	31 Dec
ALL SERVICES							
Total Outflow number <sup>2</sup>	1 710	2 380	3 000	2 680	2 840	2 700	2 520
Total Outflow rate 3	5.9	8.3	10.8	9.8	10.5	10.1	9.6
VO <sup>4</sup> number	840	1 000	1 070	1 080	1 110	1 120	1 170
VO <sup>4</sup> rate <sup>3</sup>	2.9	3.5	3.9	3.9	4.1	4.2	4.4
Time Expiry number	720	850	780	770	780	760	760
Time Expiry rate <sup>3</sup>	2.5	3.0	2.8	2.8	2.9	2.8	2.9
Redundancy number	-	360	940	610	740	600	360
Redundancy rate <sup>3</sup>	-	1.2	3.4	2.2	2.7	2.2	1.4
Other Wastage number	150	170	210	220	230	230	230
Other Wastage rate 3	0.5	0.6	0.7	0.8	0.8	0.8	0.9
NAVAL SERVICE							
Total Outflow number <sup>2</sup>	390	510	590	530	540	520	470
Total Outflow rate 3	6.0	7.9	9.3	8.4	8.6	8.4	7.7
VO <sup>4</sup> number	190	200	230	240	240	240	260
VO <sup>4</sup> rate <sup>3</sup>	2.9	3.1	3.7	3.7	3.9	3.9	4.3
Time Expiry number	170	200	170	170	170	170	160
Time Expiry rate <sup>3</sup>	2.6	3.0	2.7	2.6	2.7	2.7	2.6
Redundancy number	2.0	60	140	80	80	60	10
Redundancy rate <sup>3</sup>		1.0	2.2	1.3	1.3	1.1	0.1
•	20						
Other Wastage number	30	40	50 <i>0.7</i>	40	50	40	40
Other Wastage rate <sup>3</sup>	0.5	0.7	0.7	0.7	0.7	0.7	0.7
Total Outflow number <sup>2</sup>	880	1 190	1 520	1 380	1 460	1 410	1 420
Total Outflow rate 3	<b>6.3</b>	8.6	11.4	10.4	1 400 11.2	10.9	11.1
VO <sup>4</sup> number					640		
VO number VO⁴ rate³	480 <b>3.4</b>	560 <b>4.1</b>	620 <b>4.7</b>	640 <b>4.8</b>	4.9	630 <b>4.9</b>	660 <b>5.1</b>
Time Expiry number	360	410	410	400	400	420 3.2	410
Time Expiry rate <sup>3</sup>	2.6	3.0	3.1	3.0	3.1		3.2
Redundancy number	-	160	430	280	350	290	280
Redundancy rate <sup>3</sup>	-	1.2	3.2	2.1	2.7	2.3	2.2
Other Wastage number	50	50	60	60	60	70	80
Other Wastage rate 3	0.3	0.4	0.5	0.5	0.5	0.5	0.6
ROYAL AIR FORCE	110						
Total Outflow number <sup>2</sup>	440	680	890	780	850	770	630
Total Outflow rate 3	5.1	8.1	11.0	9.8	10.9	10.2	8.4
VO⁴ number	180	230	210	210	220	240	250
VO⁴ rate³	2.1	2.8	2.6	2.6	2.8	3.2	3.3
Time Expiry number	180	240	210	210	200	180	190
Time Expiry rate <sup>3</sup>	2.1	2.9	2.6	2.6	2.6	2.3	2.6
Redundancy number	-	130	370	250	310	240	70
Redundancy rate <sup>3</sup>	-	1.6	4.6	3.1	4.0	3.2	1.0
Other Wastage number	80	80	100	120	120	110	110
Other Wastage rate 3	0.9	0.9	1.2	1.5	1.5	1.5	1.5

Source: Defence Statistics (Tri-Service)

<sup>1.</sup> UK Regular Forces comprises trained and untrained personnel. It does not include Gurkhas, FTRS and mobilised reservists.

<sup>2.</sup> Figures show outflow from the trained UK Regular Forces, including personnel leaving the Services, deaths, recalled reservists on release and outflow to the Home Service battalions of the Royal Irish Regiment (which disbanded on 31 March 2008). They do not include promotion from Ranks to Officers or flows between Services.

<sup>3.</sup> Rates are the number of people who leave per 100 of the average trained strength.

<sup>4.</sup> Voluntary Outflow is defined as all exits from trained UK Regular Forces which are voluntarily generated by the individual before the end of their agreed engagement or commission period.

Table 12b shows, for Other Ranks, trained outflow for UK Regular Forces for each Service by exit reason.

See **Graphs 12.1-12.3** for a comparison, for each Service, of VO as a percentage of average trained strength between Other Ranks and Officers.

- The **VO rate** of **Other Ranks** from the UK Regular Forces was **5.6 per cent of trained strength** (7,260 personnel) in the 12 months to 31 December 2013, this rate is **down from 5.8 per cent of trained outflow** compared to the 12 months to 30 September 2013 and **up from 5.5 per cent of trained outflow** in the 12 months to 31 December 2012.
- A total of **3,930 Other Ranks** (representing 21.8 per cent of all trained Other Ranks outflow during the 12 months ending 31 December 2013) left under the **Armed Forces Redundancy Programme**. This outflow of personnel accounts for noticeable decreases in the trained strengths of Other Ranks especially in the Army after the exit of volunteers for redundancy during the Tranche 3 redundancies.

Table 12b - Outflow from trained UK Regular Forces 1 Other Ranks by exit reason

Table 12b - Outflow from trail	Financial Year		12 months e				
			2012	2013	2013	2013	2013
	2010/11	2011/12	31 Dec	31 Mar	30 Jun	30 Sep	31 Dec
ALL SERVICES							
Total Outflow number <sup>2</sup>	12 250	15 280	18 450	17 330	17 900	17 150	18 060
Total Outflow rate 3	8.5	10.8	13.5	12.9	13.5	13.1	14.0
VO <sup>4</sup> number	5 820	6 750	7 530	7 720	7 720	7 540	7 260
VO⁴ rate³	4.0	4.8	5.5	5.7	5.8	5.8	5.6
Time Expiry number	3 340	3 880	3 680	3 480	3 430	3 390	3 260
Time Expiry rate <sup>3</sup>	2.3	2.7	2.7	2.6	2.6	2.6	2.5
Redundancy number	-	1 340	3 910	2 700	3 230	2 730	3 930
Redundancy rate <sup>3</sup>	-	0.9	2.9	2.0	2.4	2.1	3.1
Other Wastage number	3 090	3 310	3 320	3 430	3 520	3 500	3 600
Other Wastage rate <sup>3</sup>	2.1	2.3	2.4	2.6	2.7	2.7	2.8
NAVAL SERVICE							
Total Outflow number <sup>2</sup>	2 300	3 240	3 680	3 180	3 150	2 890	2 760
Total Outflow rate 3	8.0	11.6	13.9	12.3	12.4	11.5	11.1
VO <sup>4</sup> number	1 140	1 250	1 490	1 610	1 560	1 520	1 510
VO⁴ rate³	4.0	4.4	5.6	6.2	6.1	6.1	6.1
Time Expiry number	590	630	660	670	720	750	730
Time Expiry rate <sup>3</sup>	2.1	2.2	2.5	2.6	2.8	3.0	3.0
Redundancy number	-	590	920	350	370	100	40
Redundancy rate <sup>3</sup>	-	2.1	3.5	1.4	1.5	0.4	0.2
Other Wastage number	570	770	610	550	510	520	480
Other Wastage rate <sup>3</sup>	2.0	2.8	2.3	2.1	2.0	2.1	1.9
ARMY							
Total Outflow number <sup>2</sup>	7 750	9 120	11 280	10 990	11 460	11 160	12 570
Total Outflow rate 3	9.2	11.1	14.0	13.8	14.6	14.4	16.4
VO <sup>4</sup> number	3 780	4 420	4 840	4 890	4 900	4 660	4 410
VO⁴ rate³	4.5	5.4	6.0	6.1	6.2	6.0	<i>5.7</i>
Time Expiry number	1 710	2 020	1 860	1 720	1 620	1 630	1 580
Time Expiry rate <sup>3</sup>	2.0	2.5	2.3	2.2	2.1	2.1	2.1
Redundancy number	-	440	2 150	1 780	2 210	2 180	3 760
Redundancy rate <sup>3</sup>	-	0.5	2.7	2.2	2.8	2.8	4.9
Other Wastage number	2 260	2 240	2 420	2 600	2 730	2 690	2 820
Other Wastage rate 3	2.7	2.7	3.0	3.3	3.5	3.5	3.7
ROYAL AIR FORCE	0.000	0.040	0.400	0.400	0.000	0.400	0.700
Total Outflow number <sup>2</sup>	2 200	2 910	3 490	3 160	3 280	3 100	2 720
Total Outflow rate 3	6.9	9.4	11.9	11.0	11.6	11.2	10.0
VO <sup>4</sup> number	900	1 090	1 200	1 220	1 270	1 350	1 350
VO <sup>4</sup> rate <sup>3</sup>	2.8	3.5	4.1	4.2	4.5	4.9	<i>4.</i> 9
Time Expiry number	1 040	1 220	1 160	1 080	1 090	1 020	950
Time Expiry rate <sup>3</sup>	3.3	4.0	3.9	3.7	3.8	3.7	3.5
Redundancy number	-	310	840	570	640	450	130
Redundancy rate <sup>3</sup>		1.0	2.8	2.0	2.3	1.6	0.5
Other Wastage number	270	290	290	290	280	280	300
Other Wastage rate 3	0.8	1.0	1.0	1.0	1.0	1.0	1.1

Source: Defence Statistics (Tri-Service)

Monthly information on Voluntary Outflow is published in the UK Armed Forces Monthly Personnel Report Table 4 which can be found at www.dasa.mod.uk.

<sup>1.</sup> UK Regular Forces comprises trained and untrained personnel. It does not include Gurkhas, FTRS and mobilised reservists.

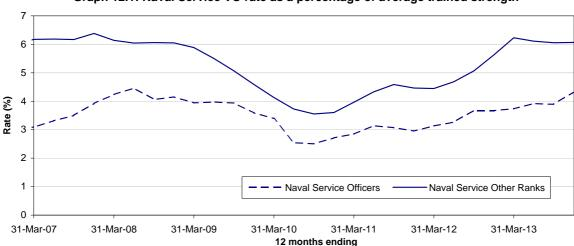
<sup>2.</sup> Figures show outflow from trained UK Regular Forces, including personnel leaving the Services, deaths, recalled reservists on release and outflow to the Home Service battalions of the Royal Irish Regiment (which disbanded on 31 March 2008). They do not include promotion from ranks to officers or flows between Services.

<sup>3.</sup> Rates are the number of people who leave per 100 of the average trained strength.

<sup>4.</sup> Voluntary Outflow is defined as all exits from trained UK Regular Forces which are voluntarily generated by the individual before the end of their agreed engagement or commission period.

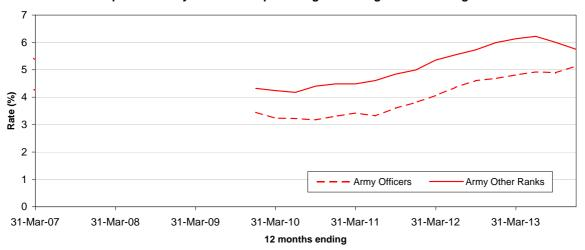
# **Voluntary Outflow rate from the UK Regular Forces**

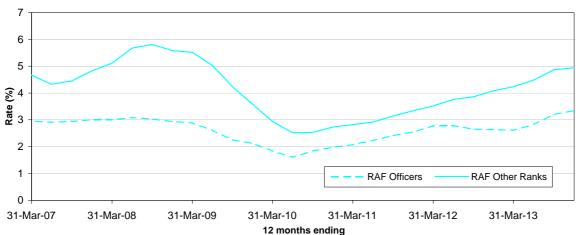
**Graphs 12.1 to 12.3** show Voluntary Outflow (VO) for each Service by Officer and Other Ranks. VO has increased in all Services since around the April 2010 quarter point; VO for Army Other Ranks has been consistently higher than both RAF and Naval Service Other Ranks since April 2010. The RAF (both Officers and Other Ranks) has consistently had the lowest VO rate since 2008. There is no single reason as to why VO has increased over the years but the Armed Forces Continuous Attitude Survey shows that reasons service personnel have given for leaving the Armed Forces include being separated from family and friends and not being medically deployable.



Graph 12.1: Naval Service VO rate as a percentage of average trained strength







Graph 12.3: Royal Air Force VO rate as a percentage of average trained strength

Army reasons for exit, including VO, are unavailable from the 12 month period ending 31 March 2007 to the 12 month period ending 31 December 2008.

Monthly information on Voluntary Outflow is published in the UK Armed Forces Monthly Personnel Report Graphs 4.1 - 4.3 which can be found at www.dasa.mod.uk.

# **Future Reserves 2020 Programme Monitoring - Movements**

**Table 13** shows the number of people moving out of the FR20 populations (see Tables 6a and 6b). It shows how many have **left the trained or untrained strength** of the relevant populations in each period. Personnel can either move out to another part of the Armed Forces, or can leave the Armed Forces completely. Personnel may leave FR20 populations and then re-join the Armed Forces at a later date, but this will not be captured in this table.

Data presented in this table are provisional. Defence Statistics is continuing to investigate issues and methodologies relating to these statistics. In late 2013, data relating to the trained status of Royal Auxiliary Air Force personnel were found to be incorrect. Previously published figures on movements into trained and untrained were therefore also likely to be incorrect and it has not been possible to rectify these issues before the date of publication.

Between 1 January 2013 and 31 December 2013, **5,610** people left the FR20 population. **480** left the Maritime Reserve, of which 320 left the Armed Forces and 40 joined other parts of the Armed Forces. **4,860** left the Army Reserve Group A, of which 2,860 were trained and 2,010 were untrained. **290** people left the Royal Auxiliary Air Force.

Table 13 Movements out of FR20 populations<sup>1</sup>

	Financial Year 2010/11	Financial Year 2011/12	12-Months Endir 2012 31 Dec	og: 2013 31 Mar	2013 30 Jun	2013 30 Sep	2013 31 Dec	Financial Year to 2013 31 Dec
ALL SERVICES	*	*	*			5 650 <sup>p</sup>	5 610 <sup>p</sup>	4 140 <sup>p</sup>
From untrained strength	*	*	*					
to another part of Armed Forces	*	*	*					
left Armed Forces	*	*	*					
unknown <sup>5</sup>	*	*	*					
From trained strength	*	*	*			••		
to another part of Armed Forces	*	*	*					
left Armed Forces unknown⁵	*	*	*				••	
MARITIME RESERVE <sup>2</sup>	*	*	*			480 <sup>p</sup>	450 <sup>p</sup>	320 <sup>p</sup>
From untrained strength	*	*	*			260 <sup>p</sup>	250 <sup>p</sup>	180 <sup>p</sup>
to another part of Armed Forces	*	*	*			40 <sup>p</sup>	30 <sup>p</sup>	30 <sup>p</sup>
left Armed Forces	*	*	*			180 <sup>p</sup>	180 <sup>p</sup>	130 <sup>p</sup>
unknown <sup>5</sup>	*	*	*			30 <sup>p</sup>	30 <sup>p</sup>	30 <sup>p</sup>
From trained strength	*	*	*			220 <sup>p</sup>	200 <sup>p</sup>	140 <sup>p</sup>
to another part of Armed Forces	,				••	10 P	10 P	10 <sup>p</sup>
left Armed Forces unknown <sup>5</sup>	*	*	*			160 <sup>p</sup> 50 <sup>p</sup>	140 <sup>p</sup> 60 <sup>p</sup>	100 <sup>p</sup> 30 <sup>p</sup>
						50	60 -	30
ARMY RESERVE GROUP A <sup>3</sup>	*	*	*	4 820 <sup>p</sup>	4 970 <sup>p</sup>	4 880 <sup>p</sup>	4 860 <sup>p</sup>	3 580 <sup>p</sup>
From untrained strength	*	*	*	2 140 <sup>p</sup>	2 210 <sup>p</sup>	2 110 <sup>p</sup>	2 010 <sup>p</sup>	1 450 <sup>p</sup>
to another part of Armed Forces	*	*	*	100 <sup>p</sup>	100 <sup>p</sup>	120 <sup>p</sup>	100 <sup>p</sup>	70 <sup>p</sup>
left Armed Forces	*	*	*	2 030 <sup>p</sup>	2 100 <sup>p</sup>	1 990 <sup>p</sup>	1 900 <sup>p</sup>	1 370 <sup>p</sup>
unknown⁵	*	*	*	10 <sup>p</sup>	10 <sup>p</sup>	10 <sup>p</sup>	_ p	- <sup>p</sup>
From trained strength	*	*	*	2 680 <sup>p</sup>	2 750 <sup>p</sup>	2 770 <sup>p</sup>	2 860 <sup>p</sup>	2 130 <sup>p</sup>
to another part of Armed Forces	*	*	*	330 <sup>p</sup>	400 <sup>p</sup>	400 <sup>p</sup>	420 <sup>p</sup>	300 <sup>p</sup>
left Armed Forces unknown⁵	*	*	*	2 330 <sup>p</sup> 20 <sup>p</sup>	2 340 <sup>p</sup>	2 360 <sup>p</sup> 10 <sup>p</sup>	2 420 <sup>p</sup> 10 <sup>p</sup>	1 820 <sup>p</sup>
unknown	<u>"</u>			20 '	20 <sup>p</sup>	10 "	10 '	
ROYAL AUXILIARY AIR FORCE⁴	*	*	*			290 <sup>p</sup>	290 <sup>p</sup>	240 <sup>p</sup>
From untrained strength	*	*	*					
to another part of Armed Forces	*	*	*					
left Armed Forces	*	*	*					
unknown <sup>5</sup>	*	*	*					
From trained strength	*	*	*					
to another part of Armed Forces	*	*	*					
left Armed Forces	*	*	*					
unknown <sup>5</sup>	*	*	*					••

Source: Defence Statistics (Tri-Service)

- 1. Movements out are derived by month-on-month comparisons of strength. These figures include any movements out of a specific population including those moving to the Regular Armed Forces, or any other population not included in FR20, such as movements into FTRS in the Army. See **Fables 6a** and **6b** for more details on the FR20 populations.
- 2. Centrally held data for the Maritime Reserve date back to October 2012. Due to the lack of individual data prior to October 2012, it is not possible to calculate movements for 12 month periods before October 2013. Movements between Full Time Reserve Service and Volunteer Reserve assignments are not captured because FTRS are part of the FR20 population.
- 3. Validated and corrected data for the Army Reserve date back to April 2012. Due to the lack of validated data prior to April 2012, it is not possible to calculate movements for 12 month periods before April 2013. Movements from Army Reserve Group A to Full Time Reserve Service are included within the 'Previous Service' category.
- 4. Centrally held and validated data on the Royal Auxiliary Air Force date back to April 2012. Due to the lack of validated data prior to April 2012, it is not possible to calculate movements for 12 month periods before April 2013. It is not possible to establish whether personnel moving out of the population were trained or untrained for any month prior to April 2013, due to the lack of centrally held individual data. Movements to Full Time Reserve Service and Additional Duties Contracts are included within the 'Previous Service' category.
- 5. At this stage it has not been possible to identify whether some individuals have joined another part of the Armed Forces or have left completely, due to inconsistencies between the source data sets for different populations. It is hoped that this issue will be resolved in future publications.
- \* The FR20 baseline date, or date from which the Programme is monitored, is April 2012. Therefore there cannot be any movements out of these populations in 12-month periods prior to 31 March 2013.

# **Annex**

**Table 5bi** outlines the strength of the **Full Time Reserve Service (FTRS)** serving against **additional requirements** to those defined in Table 5b. For a full definition of how each Service determines whether FTRS are counted against liability or additional requirements see **FTRS** in the Glossary.

5bi. Strength of FTRS serving against an additional requirement <sup>1</sup>

	2010 1 Apr	2011 1 Apr	2012 1 Apr	2013 1 Jan	2013 1 Apr	2013 1 Jul	2013 1 Oct	2014 1 Jan
	т Арг	і Арі	і Арі	ı Jan	і Арі	ı Jui	1 001	ı Jan
ALL SERVICES								
Requirement <sup>2</sup>	1 290	1 490	1 760	1 980	2 070	2 280	2 460	2 520
Trained Strength	1 320	1 530	1 810	2 050	2 180	2 450	2 630	2 780
Surplus / Deficit <sup>2</sup>	30	40	40	70	110	170	170	260
NAVAL SERVICE								
Requirement	240	240	240	240	240	240	280	280
Trained Strength	250	250	260	240	250	270	280	310
Surplus / Deficit	10	10	20	-	10	30	-	30
ARMY								
Requirement <sup>2</sup>	650	850	1 120	1 340	1 430	1 630	1 770	1 840
Trained Strength	660	850	1 120	1 340	1 430	1 630	1 770	1 840
Surplus / Deficit <sup>2</sup>	10	-	-	-	-	-	-	-
ROYAL AIR FORCE								
Requirement	400	400	400	400	400	400	400	400
Trained Strength	410	430	430	480	500	540	570	630
Surplus / Deficit	10	30	30	70	100	140	170	230

Source: Defence Statistics (Tri-Service)

Monthly information on the strength of the UK Armed Forces (Officers and Other Ranks combined) by Service is published in the UK Armed Forces Monthly Personnel Report Table 2 which can be found at www.dasa.mod.uk.

<sup>1.</sup> FTRS personnel serving against a requirement additional to that in Table 5b are identified separately. See Glossary for more details.

<sup>2.</sup> From 1 October 2010 there is a change in the way the additional Army requirement is calculated. The Army has begun a process of transferring Non-Regular Permanent Staff (NRPS) (who are reported in Tables 1 and 3) onto FTRS(HC) contracts. Prior to 1 October 2010, strengths in this table included a number of such personnel, but the reported requirement did not reflect this change. Given uncertainty in the rate of transfer from NRPS, from 1 October onwards, the Army additional requirement is reported as equal to strength, in order to avoid showing surplus/deficit figures which are not reflective of planned requirements.

# **Glossary of Terms and Abbreviations**

Active Regular Reserve are Regular Reserve personnel who have applied to return to military Service on a fixed term reserve contract. Active Regular Reserve comprises mobilised Regular Reserve, and Regular Reserve personnel serving on Additional Duties Commitment (ADC) and Full Time Reserve Service (FTRS) contracts. Although it is possible for Regular Reserve to be on a High Readiness Reserve (HRR) contract, in practice this rarely happens.

**Additional Duties Commitment** (ADC) personnel are volunteer reserve or regular reserve personnel who undertake part-time work with the Armed Forces. This could be with a Regular or Reserve Unit, or within a headquarters establishment. The minimum commitment is 13 weeks - at least one day a week throughout this period.

Army Reserve (Group A) is the element of the Army Reserve (volunteers) that is counted towards the Future Reserve 2020 (FR20) programme. Army Reserve (Group A) includes mobilised and High Readiness Reserves, plus Army Reserve personnel serving on ADC contracts. Army Volunteer Reserve personnel serving on FTRS and NRPS contracts, plus UOTC and EFI personnel, are excluded from the Army Reserve (Group A) FR20 population. The FR20 trained strength target for the Army is 30,000 personnel. Please note: In line with changes set out in Reserves in the Future Force 2020; the MOD has rebranded the Territorial Army as the Army Reserve to "reflect the significant changes in its role and its integration into the Whole Force", with effect from January 2014.

**Black and Minority Ethnic** In 2010 the term "Black and Minority Ethnic" was introduced by the Cabinet Office, replacing "Ethnic Minority" as the term referring to those who self-identify their ethnicity as being other than white, including those of mixed ethnicity (inclusive of partially white ethnicity). See also **Ethnic Origin** 

#### **BME** see **Black** and **Minority** Ethnic.

**Direct Entrants** to the trained strength comprises trained re-entrants, professionally qualified Officers (PQO), Late Entrant (LE) transfers from the Army Other Ranks to Officers and Full Time Reserve Service (FTRS) filling regular posts.

**Expeditionary Forces Institute (EFI)** personnel are members of the NAAFI (Navy, Army and Air Force Institutes) who have joined the Army Reserve in order to be eligible to provide NAAFI services (retail, leisure and catering) to British Forces in operational areas.

**Ethnic Origin** is the ethnic grouping to which a person has indicated that they belong. The classifications used were revised for the 2001 Census of Population when a classification of nationality was also collected. These revised definitions were also used to re-survey members of the Armed Forces and the Civil Service in 2001-02.

**FTRS** (**Full-Time Reserve Service**) are personnel who fill Service posts for a set period on a full-time basis (this is different from mobilisation) while being a member of one of the Reserve Forces, either as an ex-regular or as a volunteer. An FTRS reservist on:

- Full Commitment (FC) fulfils the same range of duties and deployment liability as a regular Service person;
- Limited Commitment (LC) serves at one location but can be detached for up to 35 days a year;
- Home Commitment (HC) is employed at one location and cannot be detached elsewhere.

Each Service uses FTRS personnel differently:

- The Naval Service predominantly uses FTRS to backfill gapped regular posts. However, they do have a small number of FTRS personnel that are not deployable for operations overseas. There is no distinction made in terms of fulfilling baseline liability posts between FTRS Full Commitment (FC), Limited Commitment (LC) and Home Commitment (HC).
- The Army employ FTRS(FC) and FTRS(LC) to fill Regular Army Liability (RAL) posts as a substitute for regular personnel for set periods of time. FTRS(HC) personnel cannot be deployed to operations and are not counted against RAL.

• The RAF consider that FTRS(FC) can fill Regular RAF Liability posts but have identified separate liabilities for FTRS(LC) and FTRS(HC).

**Full-Time Trained Strength** The Full-Time Trained Strength of the UK Armed Forces is defined as comprising of trained UK Regular Forces, trained Gurkhas and elements of the FTRS (Full Time Reserve Service) personnel. It does not include mobilised reservists.

**Future Reserve 2020 (FR20) programme** was set out in the White Paper "Reserves in the Future Force 2020: Valuable and Valued" published in July 2013. The programme aims to increase the size of the Reserve Forces by 2020 in line with the Whole Force concept, which aims to provide a more integrated balance of regular and reservist military personnel, by increasing the proportion of reserve personnel relative to the Regular Force. The programme has set Volunteer Reserve personnel targets to be met by 2020.

Gains to Trained Strength Gains to Trained Strength figures comprise personnel who complete training (the untrained to trained flow) and personnel that enter directly into the trained strength (direct trained entrants) of the Armed Forces. Direct Trained Entrants comprise trained re-entrants, professionally qualified officers (PQO) and Gurkhas joining the Regulars. These figures exclude personnel that are returning to the trained strength from Long Term Absence (LTA).

#### GTS see Gains to Trained Strength

**Gurkhas** are recruited and employed in the British and Indian Armies under the terms of the 1947 Tri-Partite Agreement (TPA) on a broadly comparable basis. They remain Nepalese citizens but in all other respects are full members of HM Forces. Since 2008, Gurkhas are entitled to join the UK Regular Forces after 5 years of service and apply for British citizenship.

**High Readiness Reserves** (HRR) can be drawn from the Regular Reserves or the Volunteer Reserves. These are individuals who may be trained to a higher standard and are available for military service at an agreed minimum notice, for which they receive an annual payment. This agreement is designed to meet the requirement for skills that may be needed early in a crisis and provides greater assurance of availability within a set period of time. The agreement of the employer is required before an individual can be accepted as an HRR.

**Intake to UK Regular Forces** comprises new entrants, re-entrants, direct trained entrants (including professionally qualified Officers) and intake from the reserves. It excludes all movements within the Regular Forces; including flows from the untrained to trained strength, transfers between Services and flows from Ranks to Officer due to promotion.

**Joint Personnel Administration** (JPA) is the system used by the Armed Forces to deal with matters of pay, leave and other personnel administrative tasks. JPA replaced a number of single-Service IT systems and was implemented in April 2006 for RAF, November 2006 for Naval Service and April 2007 for Army.

#### LEP see Locally Engaged Personnel.

**Liability** is the requirement for Armed Forces personnel. See **Requirement** 

**Locally Engaged Personnel** (LEP) are recruited overseas exclusively for employment in support of the UK Armed Forces deployed in a particular overseas location and on terms and conditions of service applicable only to that overseas location or Administration, including the dependents of UK military personnel or UK-based civilian staff employed in that overseas theatre (who are sometimes separately identified as UK Dependents).

**Long Term Absentees (LTAs)** are Service personnel who have been absent without leave (AWOL) for more than 21 days.

# LTAs see Long Term Absentees

Maritime Reserve Forces are the Volunteer Reserve element of the Naval Service that count towards the Future Reserve 2020 (FR20) programme. They comprise the Royal Naval Reserve and the Royal Marines and include mobilised and High Readiness Maritime Reserve personnel, plus Maritime Reserve personnel serving on FTRS and ADC contracts. The FR20 Trained Strength target for the Maritime Reserve is 3,100.

**MPGS (Military Provost Guard Service)** provides professional soldiers to meet armed security requirements at Royal Navy, Army, RAF and other MOD bases in Great Britain. MPGS personnel must have served a minimum of three years with any of the Regular or Reserve Forces. They have no liability for mobilisation and any movement is limited to within a 30 mile radius of their stationed unit.

**Ministry of Defence** The Ministry of Defence (MOD) is the United Kingdom government department responsible for the development and implementation of government defence policy and is the headquarters of the British Armed Forces. The principal objective of the MOD is to defend the United Kingdom and its interests. The MOD also manages day to day running of the armed forces, contingency planning and defence procurement.

**Mobilised Reservists** are Volunteer or Regular Reserves who have been called into permanent service with the Regular Forces on military operations under the powers outlined in the Reserve Forces Act 1996. Call-out orders will be for a specific amount of time and subject to limits (e.g. under a call-out for warlike operations (Section 54), call-out periods should not exceed 12 months, unless extended.)

**Movements in to the FR20 population** are derived by month-on-month comparisons of strength. These figures include any movements into a specific population including those coming from the Regular Armed Forces, or any other population not included in FR20, such as Cadets from the Officer Training Corps (Army).

**Movements out of the FR20 population** are derived by month-on-month comparisons of strength. These figures include any movements out of a specific population including those moving to the Regular Armed Forces, or any other population not included in FR20, such as movements into FTRS in the Army.

# **MOD** see **Ministry** of **Defence**.

**Naval Service** comprises the **Royal Navy** (including the Queen Alexandra's Royal Naval Nursing Service) and the **Royal Marines** combined.

Non Regular Permanent Staff (NRPS) are members of the Army Volunteer Reserve Force employed on a full time basis. The NRPS comprises Commissioned Officers. Warrant Officers, Non Commissioned Officers and soldiers posted to units to assist with the training, administrative and special duties within the Army Reserve. Typical jobs are Permanent Staff Administration Officer and Regimental Administration Officer. NRPS are not included in the Future Reserves 2020 Volunteer Reserve population as they have no liability for call out.

**Officer** An officer is a member of the Armed Forces holding the Queen's Commission to lead and command elements of the forces. Officers form the middle and senior management of the Armed Forces. This includes ranks from Sub-Lt/2nd Lt/Pilot Officer up to Admiral of the Fleet/Field Marshal/Marshal of the Royal Air Force, but excludes Non-Commissioned Officers.

**Other Ranks** Other ranks are members of the Royal Marines, Army and Royal Air Force who are not Officers but Other Ranks include Non-Commissioned Officers. The equivalent group in the Royal Navy is known as "Ratings".

**Outflow from UK Regular Forces** include personnel leaving the Services, deaths, recalled reservists on release and outflow to the Home Service battalions of the Royal Irish Regiment (which disbanded on 31 March 2008). They do not include promotion from Ranks to Officers or flows between Services. Prior to year ending 31 March 2009, Army outflow included the net flow of personnel from the Regular Armed Forces to Long Term Absentee (LTA). After year ending 31 March 2009 outflow does not include this flow to LTA.

#### **Phase 1 Training see Trained Strength**

# Phase 2 Training see Trained Strength

RAuxAF see Royal Auxiliary Air Force

**Regular Reserve** the Regular Reserve Force comprises the Royal Fleet Reserve, Army Regular Reserve and Royal Air Force Regular Reserve. Regular Reserve personnel are former members of a Regular force who retain a liability (obligation) to be called up for Service in times of need. Duration of liability is determined by their previous contract type, length of Regular service and reason for leaving. If ex-Regular service personnel go on to join the Volunteer Reserve forces, they will be counted as members of the Volunteer Reserves.

# Regulars see UK Regulars

**Requirement** the requirement for the UK Armed Forces is defined as the number of Service personnel needed, based on the Defence Planning Round, set for each of the three Services.

RFR see Royal Fleet Reserve

RM see Royal Marines.

RMR see Royal Marines Reserve.

RN see Royal Navy.

RNR see Royal Naval Reserve.

Royal Air Force (RAF) is the aerial defence force of the UK.

**Royal Auxiliary Air Force** (RAuxAF) is the element of the RAF Volunteer Reserve that count towards the Future Reserve 2020 (FR20) programme. It includes mobilised and RAuxAF personnel on High Readiness Reserve (HRR) contracts. RAF Volunteer Reserve personnel serving on ADC and FTRS contracts are not included in the FR20 population. The RAuxAF FR20 trained strength target is 1,800 personnel.

Royal Fleet Auxiliary (RFA) is a civilian manned fleet owned by the MOD, which supports Royal Navy ships around the world, supplying warships with fuel, ammunition and supplies. Although all RFA personnel are MoD civilians, in addition to their civilian status, since 2007, a large proportion of RFA personnel have also become Royal Naval Reserve sponsored reserves. In a combat situation, this sponsored reserve status is activated to ensure that personnel are protected by the Geneva Convention. RFA personnel on sponsored reserve contracts are reported in this publication as a subset of the RNR sponsored reserve. These RFA sponsored reserve personnel are also reported in the Quarterly Civilian Personnel Report, which publishes statistics on the whole of the RFA population.

**Royal Fleet Reserve** (RFR) is the Regular Reserve element of the Naval Service. It comprises ex-Regular Royal Navy and Royal Marines personnel who retain a liability to be called up for military service in times of need. They include mobilised RFR personnel as well as RFR personnel serving on FTRS and ADC contracts. For more information see **Regular Reserves**.

**Royal Marines** Royal Marines are sea-going soldiers who are part of the Naval Service. RM officer ranks were aligned with those of the Army on 1 July 1999.

**Royal Marines Reserve** (RMR) is the Volunteer Reserve element of the Royal Marines. Together with the Royal Naval Reserve they make up the **Maritime Reserve Forces**.

**Royal Naval Reserve** (RMR) is the Volunteer Reserve element of the Royal Navy. Together with the Royal Marines Reserve they make up the **Maritime Reserve Forces**.

**Royal Navy** The sea-going defence forces of the UK, including ships, submarines, and Naval aircraft and their personnel, but excluding the Royal Marines and the Royal Fleet Auxiliary Service (RFA). From 1 April 2000 the Royal Navy incorporated Queen Alexandra's Royal Naval Nursing Service (QARNNS).

The SDSR (Securing Britain in an Age of Uncertainty: The Strategic Defence and Security Review) was a review of the United Kingdom's defence and security capability published in 2010. It envisaged that by 2020 each Service will number: Royal Navy: 29,000, RAF: 31,500 and Army: 94,000. The target for the Army was revised to 82,000 following an internal 3ME (Three Month Exercise) in July 2011 and announcements in the Army 2020 paper published July 2012.

**Sponsored Reserves** are a category of reserve forces created by the Reserve Forces Act 1996 in order to allow certain support tasks to be carried out by trained professionals. These are tasks that must be carried out by service personnel in war time and other higher risk operations but can be carried out by civilians in peace time operations. These roles would be uneconomic to staff with military personnel and so having reserves prevents front line troops being pulled off operations to perform second or third line jobs. Examples of roles typically suited to sponsored reserves are drivers of military vehicles and IT support staff. To recruit sponsored reserves the MOD enters into a contract with a company or organisation that is able to supply the MOD with personnel holding the required skills.

**Strength** is defined as the number of personnel (for each Service it is partially determined by its requirements)

**Surplus / Deficit** The surplus / deficit in the trained strength of the Services is defined and calculated as the difference between the number of trained UK Armed Forces personnel and their requirement. The surplus / deficit can be considered to be an indicator of each of the Service's ability to execute military tasks.

**Territorial Army** In line with changes set out in <u>Reserves in the Future Force 2020</u>; the MOD has rebranded the Territorial Army as the Army Reserve to "reflect the significant changes in its role and its integration into the Whole Force", with effect from January 2014.

**Time Expiry** A term used to describe those in the Armed Services who reach the end of their engagement or commission and then leave.

Trained Strength comprises military personnel who have completed Phase 1 and 2 training.

- Phase 1 training includes all new entry training to provide basic military skills.
- **Phase 2** training includes initial individual specialisation, sub-specialisation and technical training following Phase 1 training prior to joining the trained strength.

**UK Regulars** are full time Service personnel, including Nursing Services, but excluding FTRS personnel, Gurkhas, Naval activated Reservists, mobilised Reservists, Military Provost Guarding Service (MPGS), Locally Engaged Personnel (LEP), and Non Regular Permanent Service (NRPS). Unless otherwise stated, includes trained and untrained personnel.

**University Officer Cadet** is an entrant from civil life to the officer corps of the Armed Forces, who is accepted into one of the Reserve Forces prior to starting a university course. Officer Cadets comprise the University Officer Training Corps (UOTC), University Royal Naval Units (URNU), and University Air Squadrons (UAS). Officer Cadets partake in military exercises, adventurous training, community projects, and expeditions. They receive payment for any activities they take part in, however they have no call out liability and are under no obligation to join the full time Armed Forces upon completion of their cadetship.

Untrained strength comprises military personnel who have yet to complete Phase 2 training.

**VO** see **Voluntary Outflow**.

**Voluntary Outflow** is defined as all exits from trained personnel which are voluntarily generated by the individual before the end of their agreed engagement or commission period.

**Volunteer Reserves** comprise the Maritime Reserve, the Army Reserve and the Royal Auxiliary Air Force. They are members of society who voluntarily accept a liability to attend training with the Armed Forces on a part-time basis (usually conducted during evenings and weekends) and to be mobilised to deploy on operations alongside the Regular Force. As they are at a known level of readiness they are usually the first reservists who are called on for operations. The Volunteer Reserve also includes personnel with capabilities or skills that cannot be held economically within the Regular Force or are better drawn from the civil sector, for example personnel with specialist IT or medical skills.