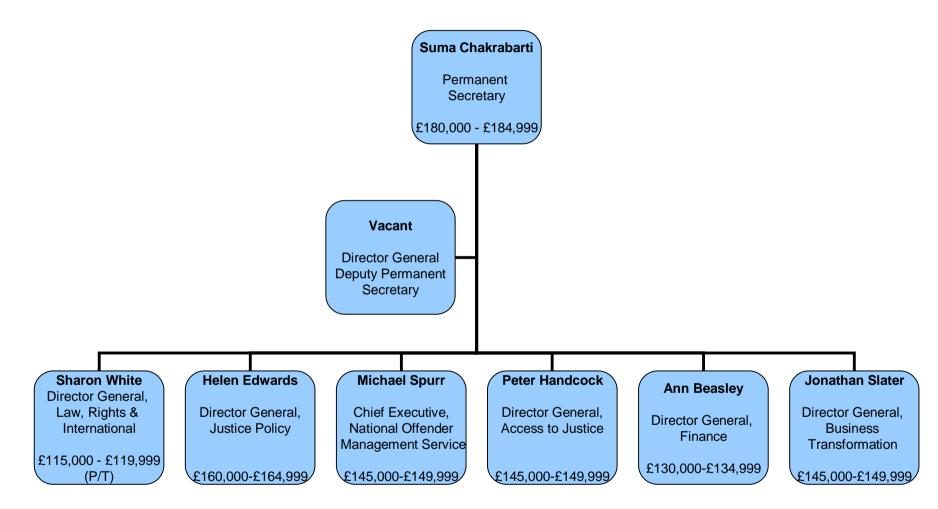


# **Ministry of Justice**

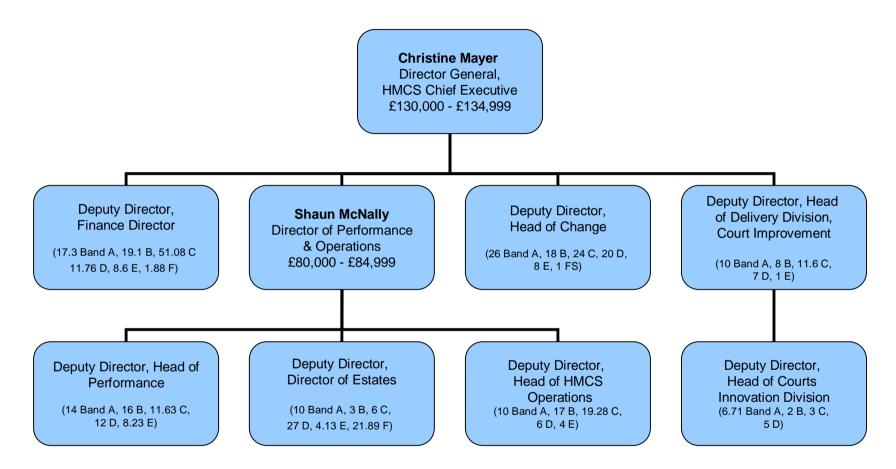


This represents the organisation at 30 June 2010.

Statistics are taken from the Chrimson HR database. This is subject to the expected level of inaccuracy inherent in any large-scale administrative system.



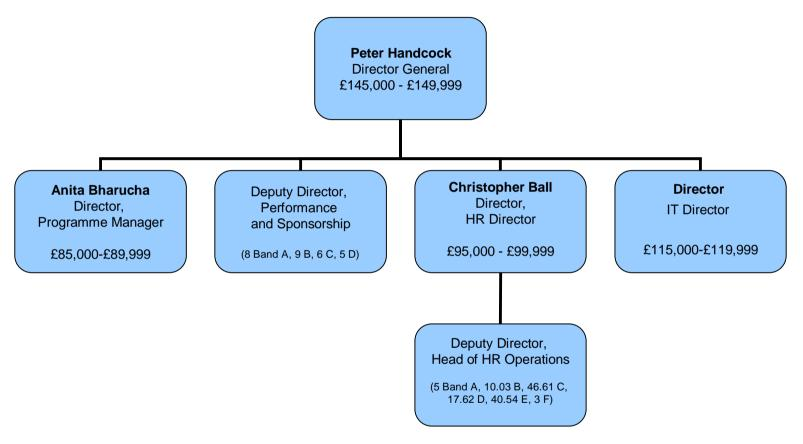
#### Her Majesty's Courts Service - HQ

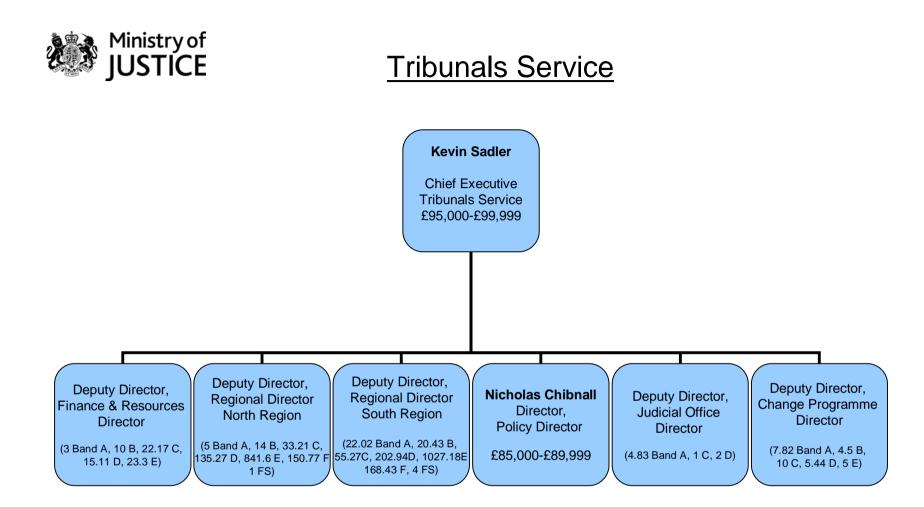


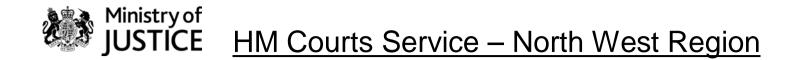
This represents the organisation at 30 June 2010. Statistics are taken from the Chrimson HR database. This is subject to the expected level of inaccuracy inherent in any large-scale administrative system.

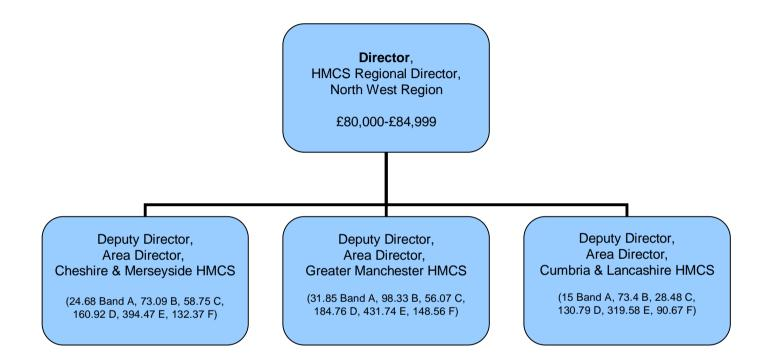


#### Access to Justice - HQ

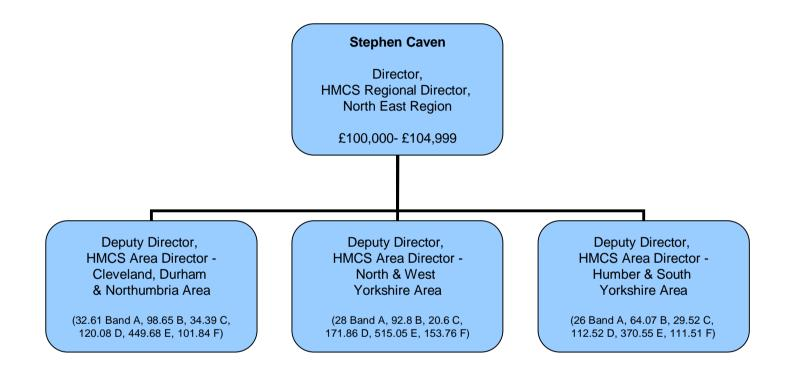








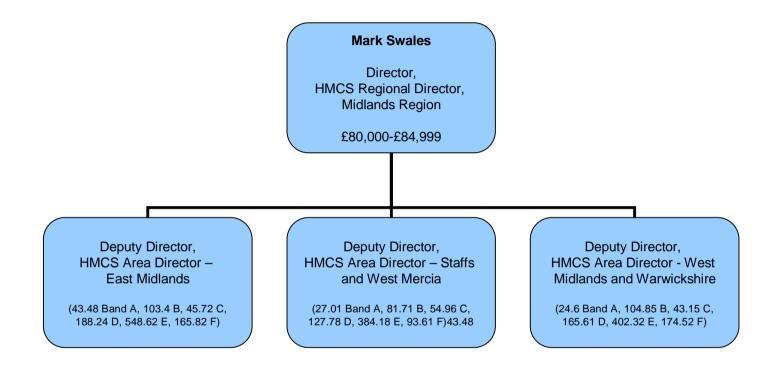




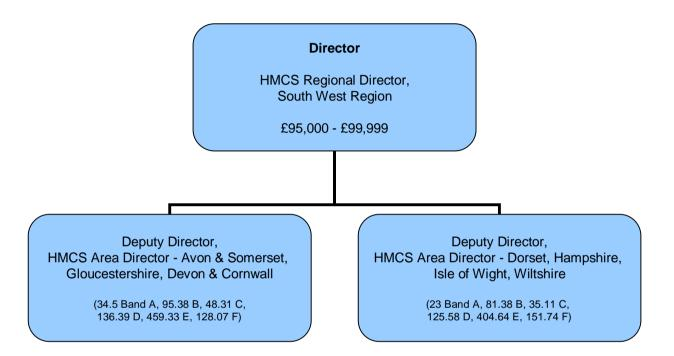
This represents the organisation at 30 June 2010. Statistics are taken from the Chrimson HR database. This is subject to the expected level of inaccuracy inherent in any large-scale administrative system.



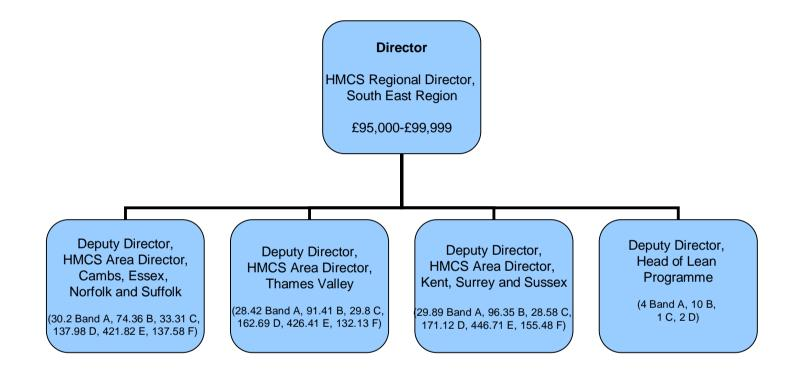
### HM Courts Service - Midlands Region





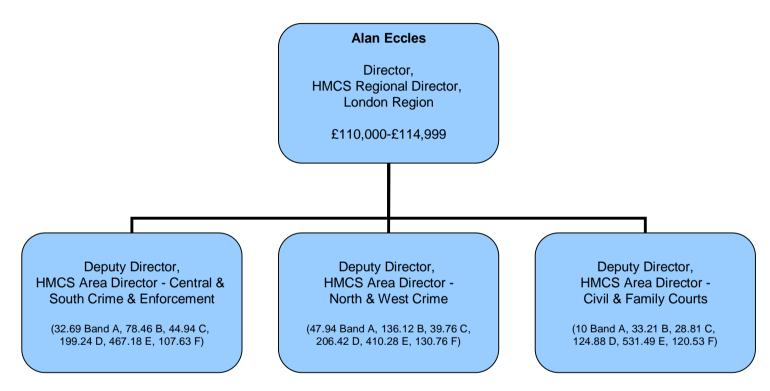






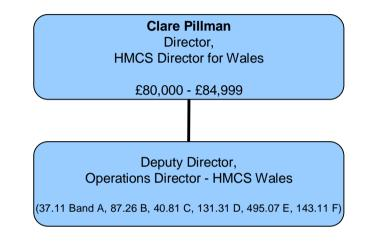


#### HM Courts Service – London Region





### HM Courts Service - Wales

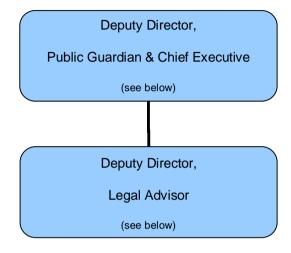


 This represents the organisation at 30 June 2010.

 Statistics are taken from the Chrimson HR database. This is subject to the expected level of inaccuracy inherent in any large-scale administrative system.
 11



### Office of the Public Guardian



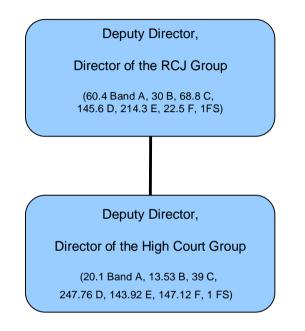
Grade	Band A	Band B	Band C	Band D	Band E	Band F
Number of staff (FTE)	8.9	16.27	43.94	117.18	212.17	5

This represents the organisation at 30 June 2010.

Statistics are taken from the Chrimson HR database. This is subject to the expected level of inaccuracy inherent in any large-scale administrative system.

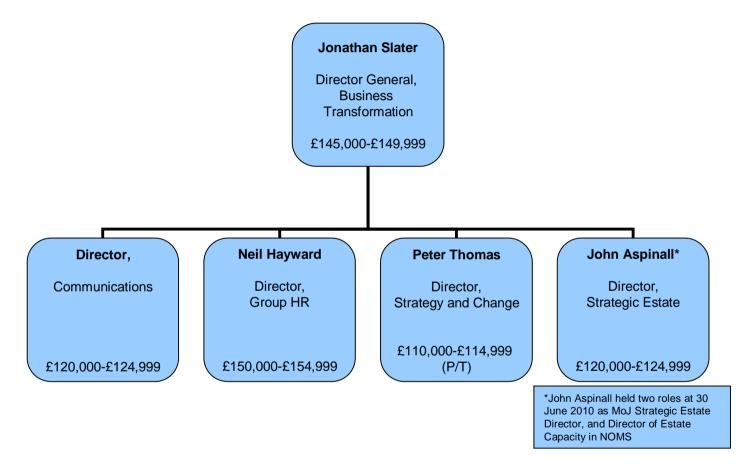


## **Royal Courts of Justice Group**



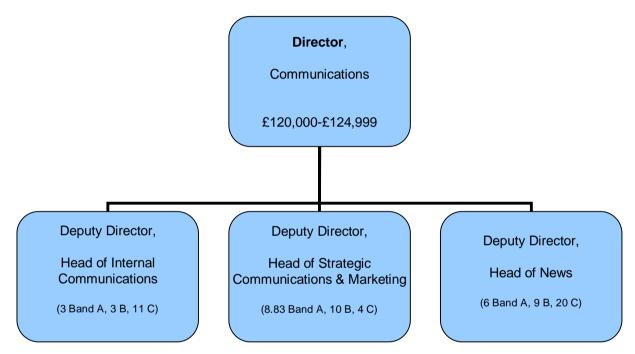


### <u>Corporate Performance Group –</u> <u>Business Transformation Directorate</u>



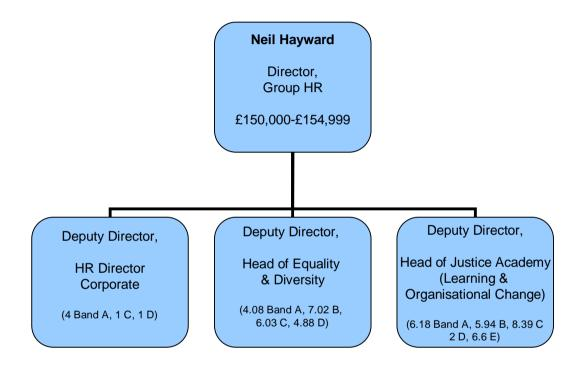
This represents the organisation at 30 June 2010. Statistics are taken from the Chrimson HR database. This is subject to the expected level of inaccuracy inherent in any large-scale administrative system.

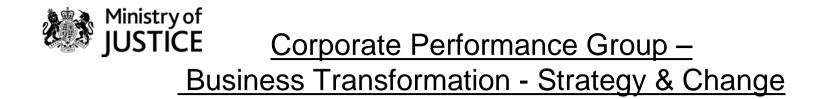


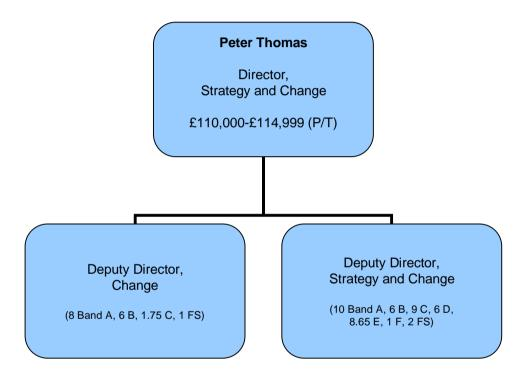




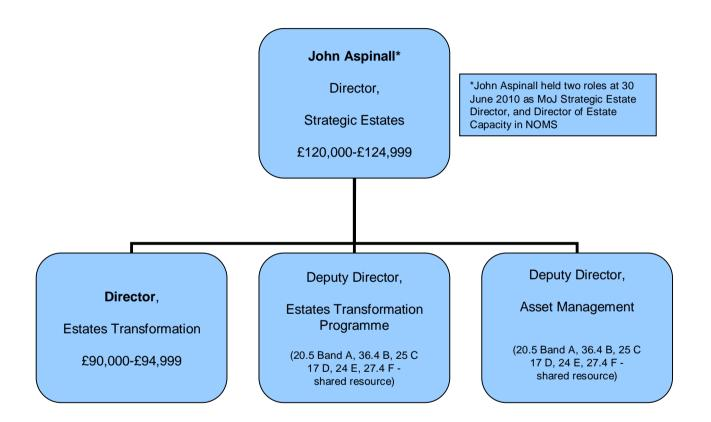
#### <u>Corporate Performance Group –</u> <u>Business Transformation - HR</u>







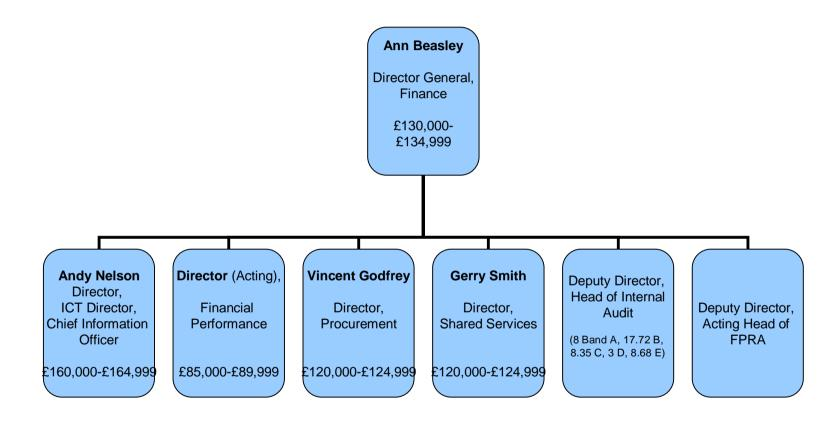




This represents the organisation at 30 June 2010. Statistics are taken from the Chrimson HR database. This is subject to the expected level of inaccuracy inherent in any large-scale administrative system.

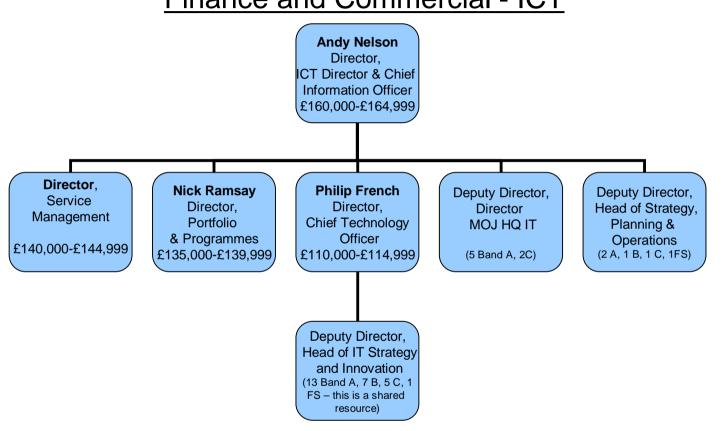


#### <u>Corporate Performance Group –</u> <u>Finance and Commercial Directorate</u>



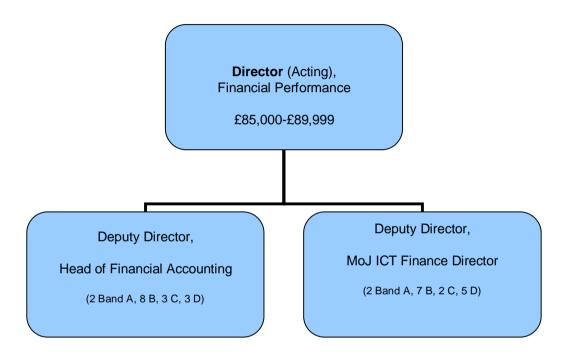


#### <u>Corporate Performance Group –</u> Finance and Commercial - ICT



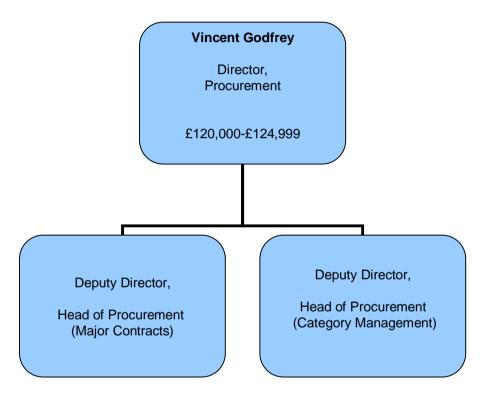


### <u>Corporate Performance Group –</u> <u>Finance and Commercial - Finance</u>



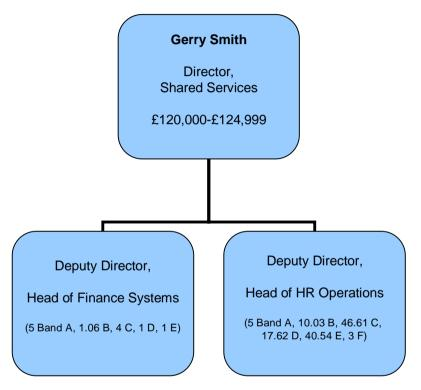


## <u>Corporate Performance Group</u> <u>Finance and Commercial - Procurement</u>





## ICE <u>Corporate Performance Group</u> Finance and Commercial - Shared Services





### <u>Corporate Performance Group -</u> <u>Private Office</u>

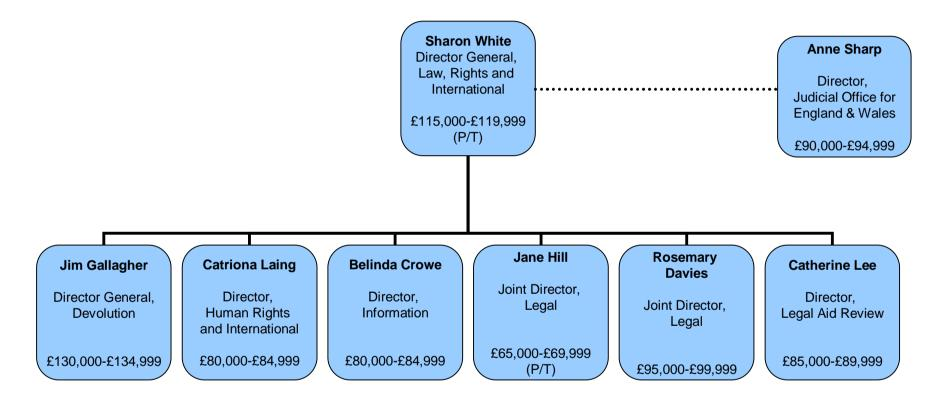
Deputy Director,

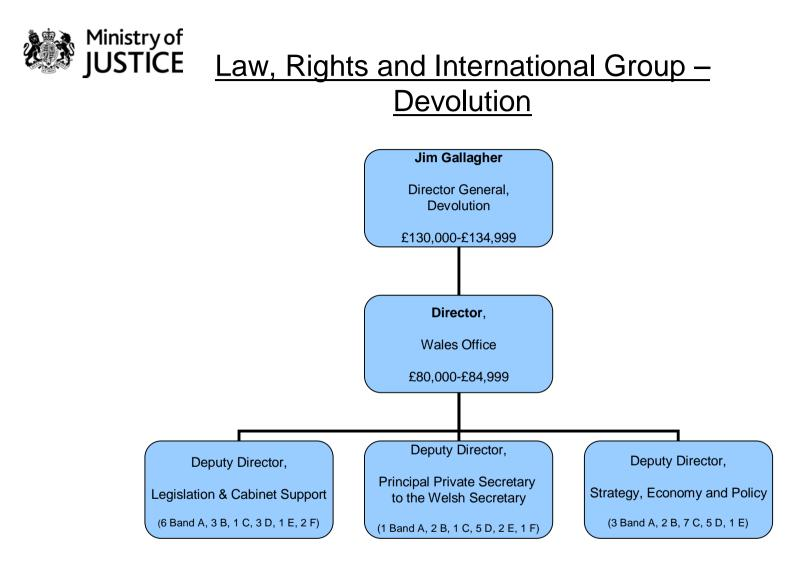
Principal Private Secretary to Lord Chancellor and Secretary of State for Justice

(8 Band A, 2 B, 10 C, 12 D, 12.56 E, 1 F, 9 FS)

This represents the organisation at 30 June 2010. Statistics are taken from the Chrimson HR database. This is subject to the expected level of inaccuracy inherent in any large-scale administrative system.

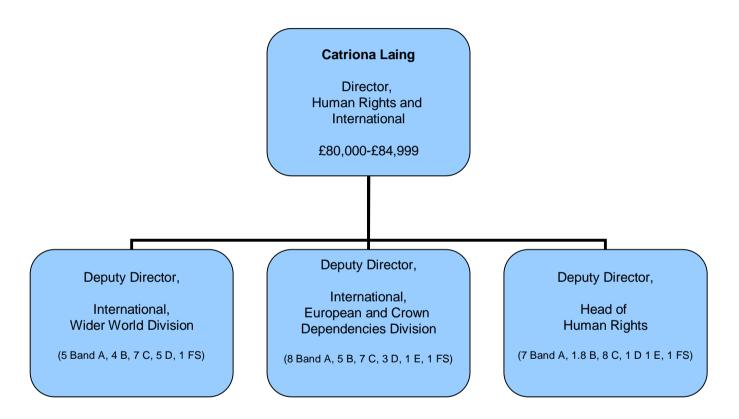
# Ministry of JUSTICE Law, Rights and International Group – <u>the Group</u>



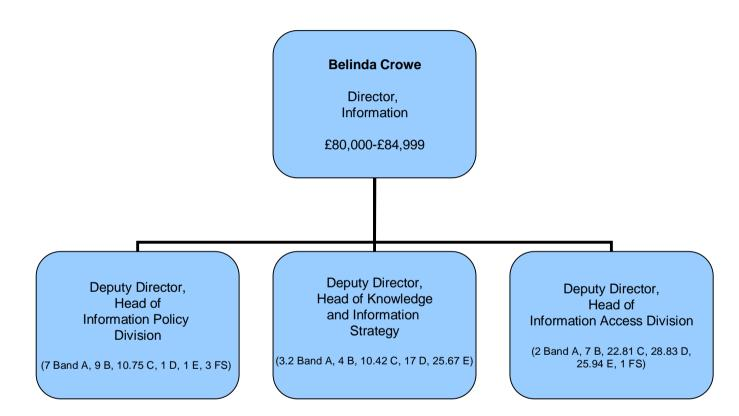




#### Law, Rights and International Group – Human Rights and International



# Ministry of JUSTICE Law, Rights and International Group – Information



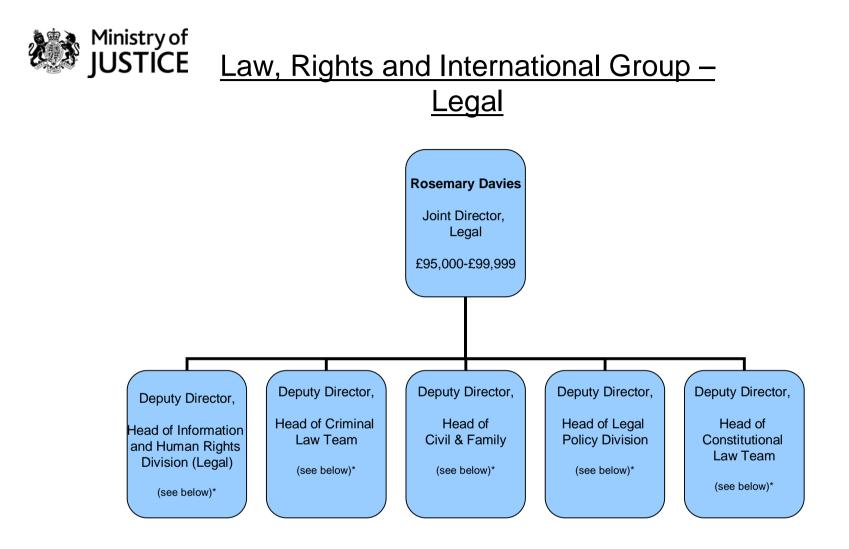
This represents the organisation at 30 June 2010. Statistics are taken from the Chrimson HR database. This is subject to the expected level of inaccuracy inherent in any large-scale administrative system.



Grade	Band A	Band B	Band C	Band D	Band E	Band F
Number of staff (FTE) – this is a shared resource* across nine SCS in the Legal directorate	65.03	4.8	7.81	10	0	0

This represents the organisation at 30 June 2010.

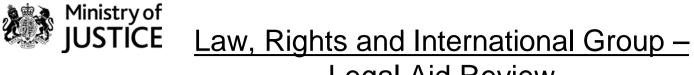
Statistics are taken from the Chrimson HR database. This is subject to the expected level of inaccuracy inherent in any large-scale administrative system.



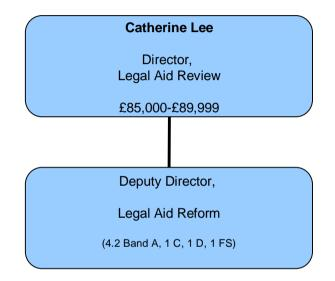
Grade	Band A	Band B	Band C	FS	Band D	Band E
<b>Number of staff (FTE)</b> – this is a shared resource* across nine SCS in the Legal directorate	65.03	4.8	7.81	10	0	0

This represents the organisation at 30 June 2010.

Statistics are taken from the Chrimson HR database. This is subject to the expected level of inaccuracy inherent in any large-scale administrative system.

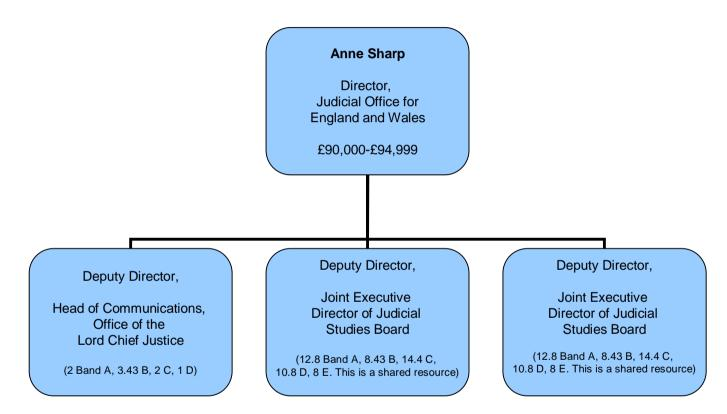


#### Legal Aid Review



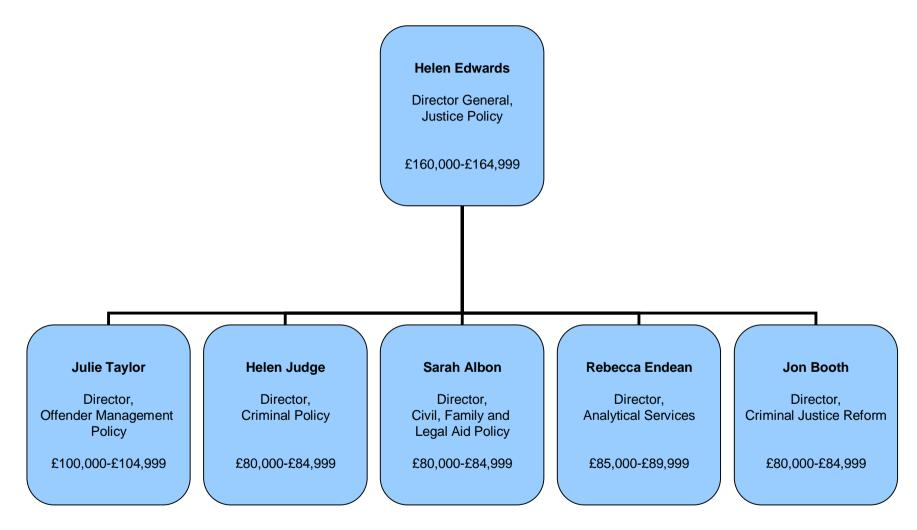
This represents the organisation at 30 June 2010. Statistics are taken from the Chrimson HR database. This is subject to the expected level of inaccuracy inherent in any large-scale administrative system.

# Ministry of JUSTICE Law, Rights and International Group – Judicial





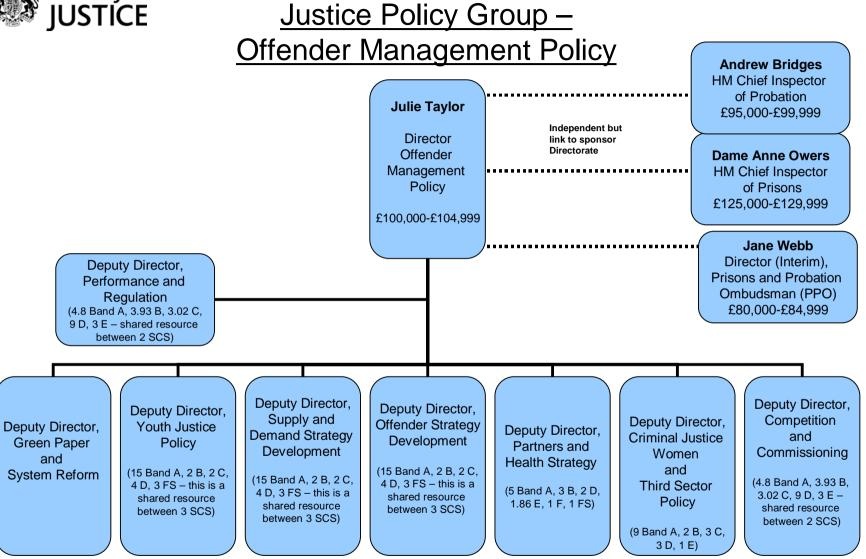
#### Justice Policy Group – the Group



This represents the organisation at 30 June 2010.

Statistics are taken from the Chrimson HR database. This is subject to the expected level of inaccuracy inherent in any large-scale administrative system.



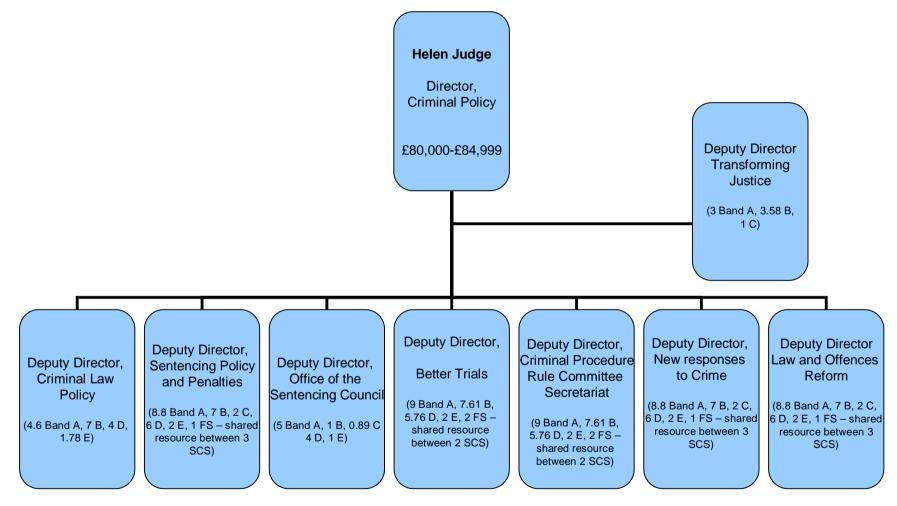


This represents the organisation at 30 June 2010.

Statistics are taken from the Chrimson HR database. This is subject to the expected level of inaccuracy inherent in any large-scale administrative system.

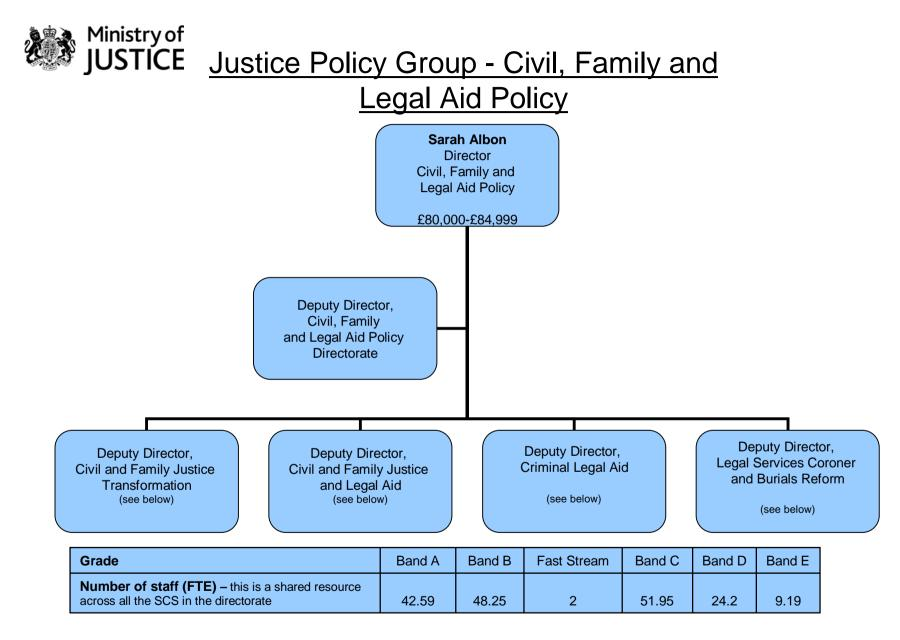


#### Justice Policy Group - Criminal Policy



This represents the organisation at 30 June 2010.

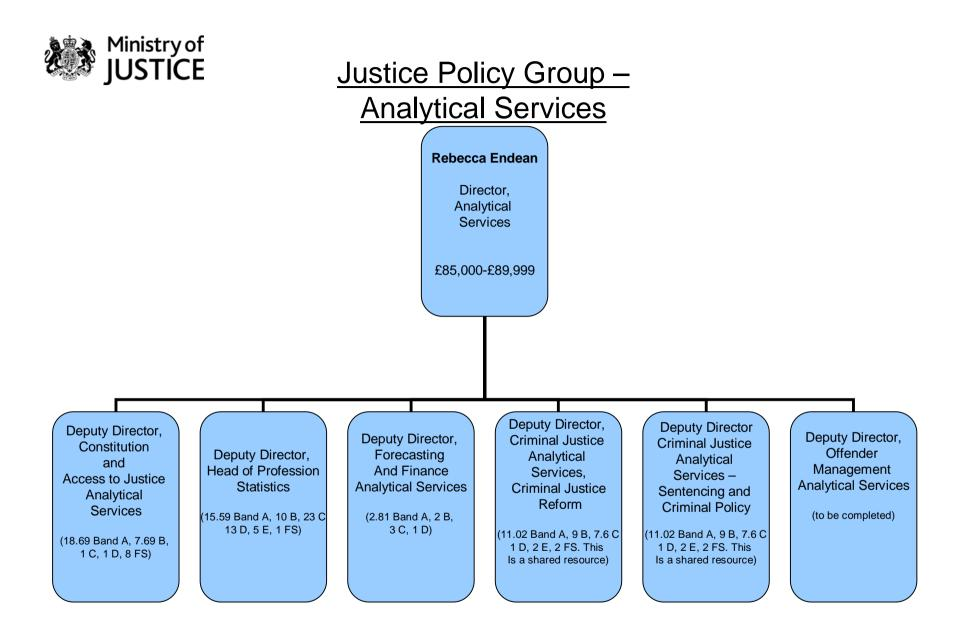
Statistics are taken from the Chrimson HR database. This is subject to the expected level of inaccuracy inherent in any large-scale administrative system.



This represents the organisation at 30 June 2010.

Statistics are taken from the Chrimson HR database. This is subject to the expected level of inaccuracy inherent in any large-scale administrative system.

36

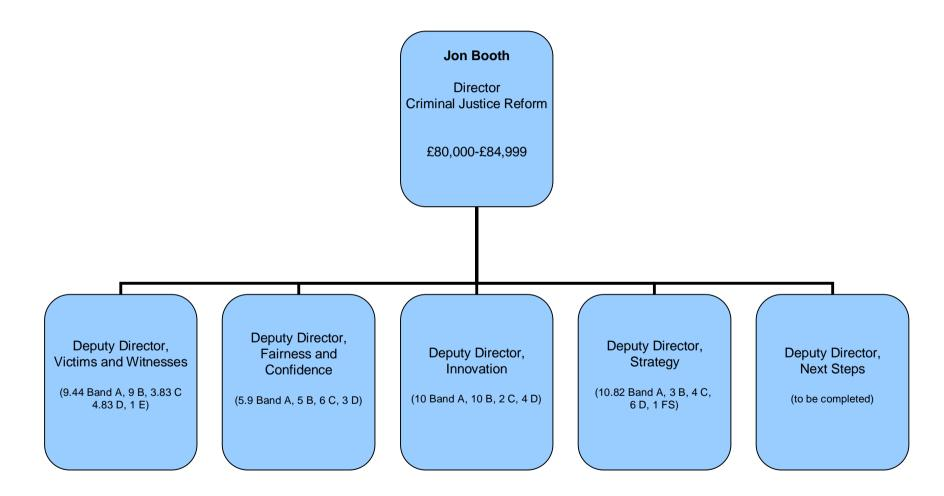


This represents the organisation at 30 June 2010.

Statistics are taken from the Chrimson HR database. This is subject to the expected level of inaccuracy inherent in any large-scale administrative system.



### <u>Justice Policy Group –</u> Criminal Justice Reform



This represents the organisation at 30 June 2010.

Statistics are taken from the Chrimson HR database. This is subject to the expected level of inaccuracy inherent in any large-scale administrative system.

#### MoJ pay ranges

The current pay structure was introduced following a Pay and Grading review in 2007. This review replaced more than 50 different sets of terms and conditions in the former DCA and Magistrates Courts with one single coherent pay and grading structure. A system of five regional pay ranges and six broad bands of responsibility below the Senior Civil Service (SCS) allows the Ministry the flexibility to respond to changing business need.

As there are five regional pay ranges we have only reflected at the right hand side the band minimum in the National pay range (pay range 5) and the band maximum in the Inner London pay range (pay range 1).

This pay and grading structure applies to all staff below the SCS in the main department, excluding the National Offender Management Service (NOMS). NOMS pay scales are found in the NOMS organograms document.

**Note on data supplied:** Workforce statistics are taken from the Chrimson HR database. This is subject to the expected level of inaccuracy inherent in any large-scale administrative system. Overall departmental headcount may differ from other published data because we have not included staff in bodies out of the scope of this disclosure exercise.

МоЈ	CS grade	Min (£)	Max (£)
Band A	Grade 6/7	35295	67969
Band B	SEO	29634	44964
Band C	HEO	21096	36061
Band D	EO	17513	28000
Band E	AO	15935	22250
Band F	AA	13894	18700
FS	Fast Stream	27000	43400