

## **PHE Weekly National Influenza Report**

Public Health respiratory illnesses

# 09 March 2017 - Week 10 report (up to week 09 data)

This report is published weekly on the <a href="PHE">PHE</a> website. For further information on the surveillance schemes mentioned in this report, please see the <a href="PHE">PHE</a> website and the <a href="related links">related links</a> at the end of this document.

| <u>Summary</u>| <u>Community surveillance</u> | <u>GP consultation rates</u> | <u>Hospitalisations</u> | <u>All-cause mortality</u> | <u>Microbiological surveillance</u> | <u>Vaccination</u> | <u>International</u> | <u>Acknowledgements</u> | <u>Related links</u> |

#### Summary

During week 09 (ending 05 March 2017), influenza continues to circulate with indicators now generally decreasing. The Department of Health has issued an <u>alert</u> on the prescription of antiviral medicines by GPs.

#### Community influenza surveillance

 Through the GP In Hours Syndromic Surveillance system, GP consultations for respiratory conditions continue to decrease in week 09.

20 new acute respiratory outbreaks have been reported in the past 7 days. 15 outbreaks were from care homes, where nine tested positive for influenza (eight influenza A(not subtyped) and one influenza A(H3)). Four outbreaks were from hospitals where all four tested positive for influenza A(not subtyped). The remaining outbreak were from the Other settings category (a prison) which tested positive for influenza A(not subtyped).

#### Overall weekly influenza GP consultation rates across the UK

o In week 09, the overall weekly influenza-like illness (ILI) GP consultation rate was 7.4 per 100,000 in England compared to 8.3 per 100,000 in the previous week. This is below the baseline threshold of 14.3 per 100,000 for this season. In the devolved administrations, ILI rates were similar to the previous week.

#### Influenza-confirmed hospitalisations

- In week 09, there were 15 admissions to ICU/HDU with confirmed influenza (seven influenza A(unknown subtype), four influenza A(H3N2), two influenza A(H1N1)pdm09 and two influenza B) were reported across the UK (129/156 Trusts in England) through the USISS mandatory ICU scheme with a rate of 0.03 per 100,000 compared to 0.09 per 100,000 in the previous week.
- In week 09, there were 36 hospitalised confirmed influenza cases (20 influenza A(H3N2), six influenza A(H1N1)pdm09, six B
  and four influenza A(not subtyped)) reported through the USISS sentinel hospital network (15 NHS Trusts across England), with
  a rate of 0.62 per 100,000, compared to 1.45 per 100,000 in the previous week.
- No confirmed influenza admissions have been reported from the six Severe Respiratory Failure centres in the UK in week 09.

## All-cause mortality data

In week 09 2017, no statistically significant excess all-cause mortality by week of death was seen through the EuroMOMO
algorithm in England and in the devolved administrations.

### Microbiological surveillance

- 17 samples tested positive for influenza (6 influenza A(H3N2), 3 influenza A(unknown subtype) and 8 influenza B) through GP sentinel schemes across the UK, with an overall positivity of 23.6% in week 09 compared to 26.7% in week 08.
- o 137 influenza positive detections were recorded through the DataMart scheme (111 influenza A(H3N2), 15 influenza A(unknown subtype) and 11 influenza B) in week 09. The overall positivity was at 10.2% in week 09 compared to 15.6% in week 08, which remains above the threshold for 2016/17 season of 8.6%. The highest age-specific positivities were seen in the 65+ year olds (18.4%).

#### Vaccination

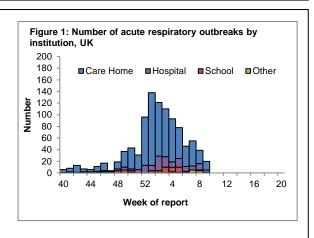
- Up to week 04 2017, in 85.0% of GP practices reporting weekly to Immform, the provisional proportion of people in England who had received the 2016/17 influenza vaccine in targeted groups was as follows: 48.5% in under 65 years in a clinical risk group, 44.9% in pregnant women and 70.5% in 65+ year olds. In 88.1% of GP practices reporting to Immform, the provisional proportion of children in England who had received the 2016/17 influenza vaccine was as follows: 39.0% in all 2 year olds, 41.6% in all 3 year olds and 33.8% in all 4 year olds.
- Provisional data from the fourth monthly collection of influenza vaccine uptake by frontline healthcare workers show 63.0% were vaccinated by 31 January 2017, compared to 49.5% vaccinated in the previous season by 31 January 2016. The report provides uptake at Trust level.
- Provisional data from the fourth monthly collection of influenza vaccine uptake in GP patients up to 31 January 2017 has been published. The <u>report</u> provides uptake at national, Area Team (AT), Clinical Commissioning Group (CCG) and by Local Authority (LA) levels.
- o Provisional data from the fourth monthly collection of influenza vaccine uptake for children of school years 1, 2 and 3 age show the provisional proportion of children in England who received the 2016/17 influenza vaccine via school, pharmacy or GP practice by 31 January 2017 in targeted groups was as follows: 57.6% in children of school Year 1 age (5-6 years); 55.3% in children of school Year 2 age (6-7 years); 53.3% in children of school Year 3 age (7-8 years).

#### International situation

Globally, influenza activity in the temperate zone of the northern hemisphere continued to be elevated in some countries, whereas in other countries especially in East Asia and Europe appeared to have already peaked. Worldwide, influenza A(H3N2) virus was predominant. The vaccine recommendation for the 2017-2018 northern hemisphere influenza season has been made.

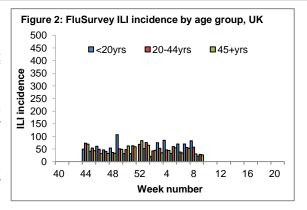
Through the GP In Hours Syndromic Surveillance system, GP consultations for respiratory conditions continued to decrease in week 09. 20 new acute respiratory out breaks were reported in the past 7 days.

- PHE Real-time Syndromic Surveillance
- During week 09, GP consultations for respiratory conditions continued to decrease.
- For further information, please see the syndromic surveillance webpage.
  - Acute respiratory disease outbreaks
- 20 new acute respiratory outbreaks have been reported in the past 7 days. 15 outbreaks were from care homes, where nine tested positive for influenza (eight influenza A(not subtyped) and one influenza A(H3)). Four outbreaks were from hospitals where all four tested positive for influenza A(not subtyped). The remaining outbreak were from the Other settings category (a prison) which tested positive for influenza A(not subtyped).
- -Outbreaks should be recorded on HPZone and reported to the local Health Protection Teams and <a href="Respecidoc@phe.gov.uk">Respecidoc@phe.gov.uk</a>.



#### FluSurvey

- Internet-based surveillance of influenza-like illness in the general population is undertaken through the FluSurvey. A project run jointly by PHE and the London School of Hygiene and Tropical Medicine.
- The overall ILI rate (all age groups) for week 09 was 26.8 per 1,000 (57/2,119 people reported at least 1 ILI), with the 20-44 years age group reporting a higher rate of 28.6 per 1,000.
- If you would like to become a participant of the FluSurvey project please do so by visiting the <a href="https://flusurvey.org.uk/en/accounts/register/">https://flusurvey.org.uk/en/accounts/register/</a> website for more information.

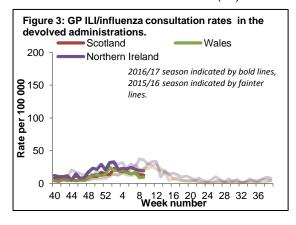


## Weekly consultation rates in national sentinel schemes

Back to top

In week 09, the overall weekly influenza-like illness GP consultation rate has decreased and is below the baseline threshold in England. In the devolved administrations, ILI rates remained at similar levels to the previous week.

Influenza/Influenza-Like-Illness (ILI)



## Northern Ireland

- -The Northern Ireland ILI rate remained at similar levels at 19.4 per 100,000 in week 09 compared to 19.4 per 100,000 in week 08 (Figure 3). This remains below the baseline threshold (47.9 per 100,000).
- -The highest rates were seen in the <1 year olds (47.0 per 100,000)and in the 65-74 year olds (46.7 per 100,000).

## Wales

- -The Welsh ILI rate remained at similar levels at 9.4 per 100,000 in week 09 compared to 9.1 per 100,000 in week 08 (Figure 3). This is below the baseline threshold (10.3 per 100,000).
- The highest rates were seen in the 45-64 year olds (15.3 per 100,000) and 15-44 year olds (10.5 per 100,000).

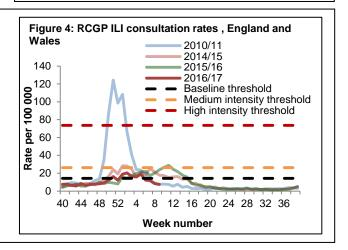
## Scotland

- -The Scottish ILI rate remained at similar levels at 12.7 per 100,000 in week 09 compared to 13.6 per 100,000 in week 08 (Figure 3). This remains below the baseline threshold (36.1 per 100,000).
- -The highest rates were seen in 65-74 year olds (18.0 per 100,000) and 45-64 year olds (16.6 per 100,000).

## RCGP (England and Wales)

- The weekly ILI consultation rate through the RCGP surveillance is at 7.4 per 100,000 in week 09 compared to 8.3 per 100,000 in week 08. This is below the baseline threshold (14.3 per 100,000) (Figure 4\*). By age group, the highest rates were seen in 1-4 year olds (11.5 per 100,000) and 65-74 year olds (9.8 per 100,000).

\*The Moving Epidemic Method has been adopted by the European Centre for Disease Prevention and Control to calculate thresholds for GP ILI consultations for the start of influenza activity in a standardised approach across Europe.



### GP In Hours Syndromic Surveillance System (England)

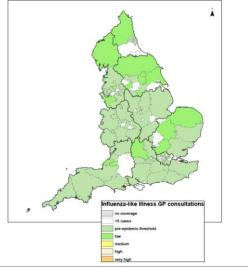
-The weekly ILI consultation rate through the GP In Hours Syndromic Surveillance system is at 5.8 per 100,000 in week 09 (Figure 5).

Figure 5 represents a map of GP ILI consultation rates in Week 09 across England by Local Authorities, using influenza-like illness surveillance thresholds.

Thresholds are calculated using a standard methodology for setting ILI thresholds across Europe (the "Moving Epidemic Method" (MEM)) and are based on six previous influenza seasons (excluding the 2009/10 H1N1 pandemic)

-For further information, please see the syndromic surveillance webpage.





## Influenza confirmed hospitalisations

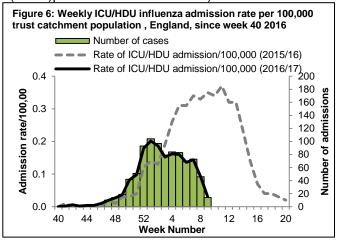
Back to top

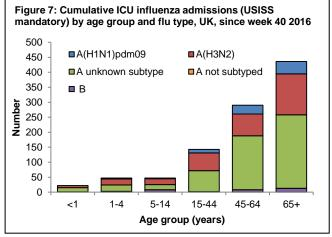
In week 09, there were 15 admissions to ICU/HDU with confirmed influenza (seven influenza A(unknown subtype), four influenza A(H3N2), two influenza A(H1N1)pdm09 and two influenza B) reported through the USISS mandatory ICU/HDU surveillance scheme across the UK (129 Trusts). 36 hospitalised confirmed influenza cases (20 influenza A(H3N2), six influenza A(H1N1)pdm09, six B and four influenza A(not subtyped)) were reported through the USISS sentinel hospital network across England (15 Trusts).

A national mandatory collection (USISS mandatory ICU scheme) is operating in cooperation with the Department of Health to report the number of confirmed influenza cases admitted to Intensive Care Units (ICU) and High Dependency Units (HDU) and number of confirmed influenza deaths in ICU/HDU across the UK. A confirmed case is defined as an individual with a laboratory confirmed influenza infection admitted to ICU/HDU. In addition a sentinel network (USISS sentinel hospital network) of acute NHS trusts is established in England to report weekly laboratory confirmed hospital admissions. Further information on these systems is available through the website. Please note data in previously reported weeks are updated and so may vary by week of reporting

- Number of new admissions and fatal confirmed influenza cases in ICU/HDU (USISS mandatory ICU scheme), UK (week 09)
- In week 09, there were 15 admissions to ICU/HDU with confirmed influenza (seven influenza A(unknown subtype), four influenza A(H3N2), two influenza A(H1N1)pdm09 and two influenza B) reported across the UK (129/156 Trusts in England) through the USISS mandatory ICU scheme, with a rate of 0.03 per 100,000 compared to a rate of 0.09 per 100,000 in week 08 (Figures 6 and 7). Three deaths were reported to have occurred in week 09.

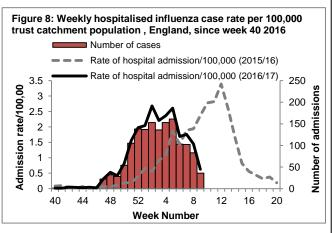
A total of 985 admissions (547 influenza A(unknown subtype), 316 influenza A(H3N2), 87 influenza A(H1N1)pdm09 and 35 influenza B) and 113 confirmed deaths have been reported since week 40 2016.





- USISS sentinel weekly hospitalised confirmed influenza cases, England (week 09)
- In week 09, there were 36 hospitalised confirmed influenza cases (20 influenza A(H3N2), six influenza A(H1N1)pdm09, six B and four influenza A(not subtyped)) reported through the USISS sentinel hospital network from 15 NHS Trusts across England (Figure 8), a rate of 0.62 per 100,000 compared to 1.45 per 100,000 in the previous week.

A total of 1,459 hospitalised confirmed influenza admissions (976 influenza A(H3N2), 404 influenza A(not subtyped), 53 influenza B and 26 influenza A(H1N1pdm09)) have been reported since week 40 2016.



- USISS Severe Respiratory Failure Centre confirmed influenza admissions, UK (week 09)
- In week 09, there were no confirmed influenza admissions reported from the six Severe Respiratory Failure (SRF) centres in the UK. There have been four confirmed influenza admissions (one influenza A(H3N2) and three influenza A(unknown subtype)) reported since week 40 2016.

## All-cause mortality data

Back to top

In week 09 2017 in England, no statistically significant excess all-cause mortality by week of death was seen through the EuroMOMO algorithm in England. In the devolved administrations, no significant excess all-cause mortality was observed in week 09.

Seasonal mortality is seen each year in the UK, with a higher number of deaths in winter months compared to the summer. Additionally, peaks of mortality above this expected higher level typically occur in winter, most commonly the result of factors such as cold snaps and increased circulation of respiratory viruses, in particular influenza. Weekly mortality surveillance presented here aims to detect and report acute significant weekly excess mortality above normal seasonal levels in a timely fashion. Excess mortality is defined as a significant number of deaths reported over that expected for a given point in the year, allowing for weekly

variation in the number of deaths. The aim is not to assess general mortality trends or precisely estimate the excess attributable to different factors, although some end-of-winter estimates and more in-depth analyses (by age, geography etc.) are undertaken.

- All-cause death registrations, England and Wales
- In 08 2017, an estimated 11,794 all-cause deaths were registered in England and Wales (source: Office for National Statistics). This is a slight increase compared to the 11,644 estimated death registrations in week 07 2017.
  - Excess all-cause mortality by age group, England, Wales, Scotland and Northern Ireland

-In week 09 2017 in England, no excess mortality by week of death above the upper 2 z-score threshold was seen overall, by age group or subnationally, after correcting ONS disaggregate data for reporting delay with the standardised <a href="EuroMOMO"><u>EuroMOMO</u></a> algorithm (Table 1). This data is provisional due to the time delay in registration; numbers may vary from week to week.

- In the devolved administrations, no significant excess mortality above the threshold was observed in Wales and Scotland in week 09 (Table 2). Data was not available for Northern Ireland.

Table 2: Excess mortality by UK country, for all ages\*

Country	Excess detected in week 09 2017?	Weeks with excess in 2016/17
England	×	52-05
Wales	×	01,03
Scotland	×	46,50,51,01,05
Northern Ireland	-	-

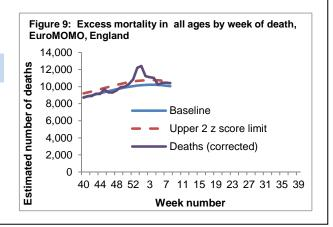
<sup>\*</sup> Excess mortality is calculated as the observed minus the expected number of deaths in weeks above threshold

NB. Separate total and age-specific models are run for England which may lead to discrepancies between Tables 1+2

Table 1: Excess mortality by age group, England\*

Age group	Excess detected	Weeks with excess in	
(years)	in week 09 2017?	2016/17	
<5	×	48	
5-14	×	-	
15-64	×	52-02,05	
65+	×	52-05	

<sup>\*</sup> Excess mortality is calculated as the observed minus the expected number of deaths in weeks above threshold



## Microbiological surveillance

Back to top

In week 09 2017, 17 samples tested positive for influenza (6 influenza A(H3N2), 3 influenza A(unknown subtype) and 8 influenza B) through the UK GP sentinel schemes with an overall positivity of 23.6%. 137 positive detections were recorded through the DataMart scheme (111 influenza A(H3N2), 15 influenza A(not subtyped) and 11 influenza B) with a positivity of 10.2% in week 09.

Sentinel swabbing schemes in England (RCGP) and the Devolved Administrations

-In week 09, 17 samples tested positive for influenza (6 influenza A(H3N2), 3 influenza A(unknown subtype) and 8 influenza B) through the UK GP sentinel swabbing schemes, with an overall positivity of 23.6% compared to 26.7% in week 08 (Table 3).

Since week 40 2016, 852 samples (726 influenza A(H3N2), 54 influenza A(unknown subtype), 3 influenza A(H1N1)pdm09 and 69 influenza B) have tested positive for influenza through this scheme.

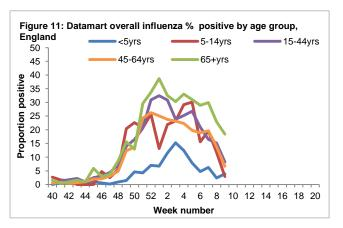
Table 3: Sentinel influenza surveillance in the UK

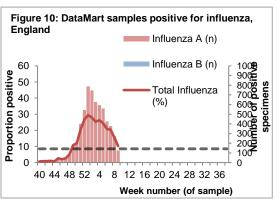
Week	England	Scotland	Northern Ireland	Wales
05	44/109 (40.4%)	28/79 (35.4%)	0/5 (-)	9/14 (64.3%)
06	13/57 (22.8%)	23/73 (31.5%)	2/7 (-)	15/38 (39.5%)
07	21/60 (35%)	21/57 (36.8%)	2/4 (-)	4/21 (19%)
08	14/57 (24.6%)	9/34 (26.5%)	2/4 (-)	3/10 (30%)
09	4/17 (23.5%)	10/36 (27.8%)	1/6 (-)	2/13 (15.4%)

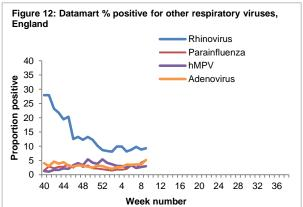
NB. Proportion positive omitted when fewer than 10 specimens tested

## Respiratory DataMart System (England)

In week 09 2017, out of the 1,345 respiratory specimens reported through the Respiratory DataMart System, 137 samples (10.2%) were positive for influenza (111 influenza A(H3N2), 15 influenza A(not subtyped) and 11 influenza B) (Figure 10), which is above the MEM threshold for this season of 8.6%. The highest positivity by age group was seen in the 65+ year olds (18.4%)(Figure 11). The overall positivity for RSV remained low at 1.4% in week 09. Positivity for rhinovirus decreased slightly to 9.3% in week 09. Positivity for adenovirus, parainfluenza and human metapneumovirus (hMPV) increased slightly in week 09, at 5.2,%, 5.1% and 3.0% respectively.







\*The Moving Epidemic Method has been adopted by the European Centre for Disease Prevention and Control to calculate thresholds for GP ILI consultations for the start of influenza activity in a standardised approach across Europe. The threshold to indicate a likelihood of influenza community circulation for Datamart % positive as calculated through the Moving Epidemic Method is 8.6% in 2016/17.

## · Virus characterisation

PHE characterises the properties of influenza viruses through one or more tests, including genome sequencing (genetic analysis) and haemagglutination inhibition (HI) assays (antigenic analysis). These data are used to compare how similar the currently circulating influenza viruses are to the strains included in seasonal influenza vaccines, and to monitor for changes in circulating influenza viruses. The interpretation of genetic and antigenic data sources is complex due to a number of factors, for example, not all viruses can be cultivated in sufficient quantity for antigenic characterisation, so that viruses with sequence information may not be able to be antigenically characterised as well. Occasionally, this can lead to a biased view of the properties of circulating viruses, as the viruses which can be recovered and analysed antigenically, may not be fully representative of majority variants, and genetic characterisation data does not always predict the antigenic characterisation

Since the start of the 2016/17 winter influenza season in week 40 2016, the PHE Respiratory Virus Unit has characterised three A(H1N1)pdm09 influenza viruses: one both genetically and antigenically and two antigenically. The A(H1N1)pdm09 virus genetically characterised belongs in the genetic subgroup 6B.1, which was the predominant genetic subgroup in the 2015/16 season. The three viruses antigenically analysed are similar to the A/California/7/2009 Northern Hemisphere 2016/17 (H1N1)pdm09 vaccine strain. Genetic characterisation of 254 A(H3N2) influenza viruses since week 40 showed that they all belong to genetic subclade 3C.2a, with 135 belonging to a cluster within this genetic subclade designated as 3C.2a1. The Northern Hemisphere 2016/17 influenza A(H3N2) vaccine strain A/HongKong/4801/2014 belongs in genetic subclade 3C.2a. This seasons A(H3N2) viruses are difficult to cultivate, and only 20 influenza A(H3N2) viruses have been isolated and antigenically characterised since week 40 2016, representing a minority of the detections, indicating the bias in antigenic data. The viruses antigenically analysed are similar to the A/HongKong/4801/2014 Northern Hemisphere 2016/17 A(H3N2) vaccine strain. Of the 20 antigenically characterised viruses, eight isolates have also been genetically characterised, with all belonging in genetic group 3C.2a, and six also belonging in the recently emerged 3C.2a1 cluster. Ten influenza B viruses have been analysed genetically since week 40/2015; eight have been characterised as belonging to the B/Yamagata/16/88-lineage and 2 belonging to the B/Victoria/2/1987-lineage. Thirteen influenza B viruses have been isolated and antigenically characterised since week 40 2016. Nine viruses were characterised as belonging to the B/Yamagata/16/88-lineage and were antigenically similar to B/Phuket/3073/2013, the influenza B/Yamagatalineage component of 2016/17 Northern Hemisphere quadrivalent vaccine. Four viruses were characterised as belonging to the B/Victoria/2/87-lineage and were antigenically similar to B/Brisbane/60/2008, the influenza B/Victoria- net component of 2016/17 Northern Hemisphere trivalent and quadrivalent vaccines.

## Antiviral susceptibility

Influenza positive samples are screened for mutations in the virus neuraminidase gene known to confer oseltamivir and/or zanamivir resistance. Additionally, testing of influenza A (H1N1)pdm09, A(H3N2), and influenza B virus isolates for neuraminidase inhibitor susceptibility (oseltamivir and zanamivir) is performed at PHE-RVU using a functional assay. The data summarized below combine the results of both testing methods. The samples tested are routinely obtained for surveillance purposes, but diagnostic testing of patients suspected to be infected with neuraminidase inhibitor-resistant virus is also performed.

Since week 40 2016, 303 influenza A(H3N2) have been tested for oseltamivir susceptibility: 298 are fully susceptible. 284 of the 303 were also tested for zanamivir susceptibility with 280 being fully susceptible. Four A(H3N2) viruses have been detected with an R292K amino acid substitution, which causes resistance to oseltamivir and a reduction in susceptibility to zanamivir, and one A(H3N2) virus with an E119V amino acid substitution was detected. causing resistance to oseltamivir but not tested for zanamivir susceptibility. All four R292K cases and the E119V case have been identified in patients with underlying medical conditions with some exposure to oseltamivir. Six influenza A(H1N1)pdm09 and 16 influenza B (Yamagata) viruses have been tested for oseltamivir susceptibility and all were fully susceptible. One of the six influenza A(H1N1)pdm09 virus and all 16 influenza B (Yamagata) virus have been tested for zanamivir susceptibility and all were fully susceptible.

## · Antimicrobial susceptibility

-Table 4 shows in the 12 weeks up to 05 March 2017, the proportion of all lower respiratory tract isolates of *Streptococcus pneumoniae*, *Haemophilus influenza*, *Staphylococcus aureus*, MRSA and MSSA tested and susceptible to antibiotics. These organisms are the key causes of community acquired pneumonia (CAP) and the choice of antibiotics reflects the British Thoracic Society empirical guidelines for management of CAP in adults.

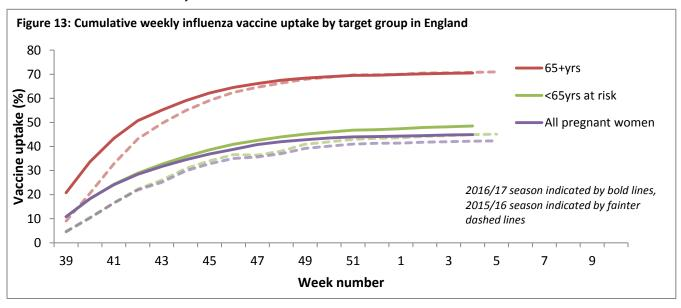
Table 4: Antimicrobial susceptibility surveillance in lower respiratory tract isolates, 12 weeks up to 05 March 2017, E&W

Organism	Antibiotic	Specimens tested (N)	Specimens susceptible (%)	
	Penicillin	4,064		91
S. pneumoniae	Macrolides	4,569		83
	Tetracycline	4,313		84
H. influenzae	Amoxicillin/ampicillin	18,719		68
	Co-amoxiclav	19,599		89
	Macrolides	7,244		11
	Tetracycline	19,151		98
S. aureus	Methicillin	6,588		91
S. aureus	Macrolides	7,219		68
MRSA	Clindamycin	389		38
	Tetracycline	576	i .	80
MSSA	Clindamycin	3,637		78
	Tetracycline	5,511		93

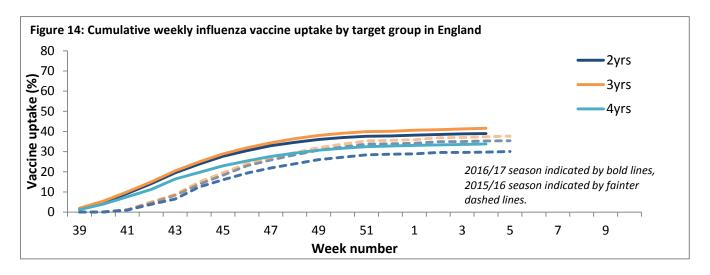
\*Macrolides = erythromycin, azithromycin and clarithromycin

#### Vaccination | Back to top |

- Up to week 04 2017 in 85.0% of GP practices reporting weekly to Immform, the provisional proportion of people in England who had received the 2016/17 influenza vaccine in targeted groups was as follows, with vaccination activity starting earlier than last season (Figure 13):
  - 48.5% in under 65 years in a clinical risk group
  - o 44.9% in pregnant women
  - o 70.5% in 65+ year olds



- In 2016/17, all two-, three- and four-year-olds continue to be eligible for flu vaccination. In addition, the programme has been extended to children of school years 1, 2 and 3 age. Up to week 04 2017 in 88.1% of GP practices reporting weekly to Immform, the provisional proportion of children in England who had received the 2016/17 influenza vaccine in targeted groups was as follows (Figure 14):
  - o 39.0% in all 2 year olds
  - o 41.6% in all 3 year olds
  - o 33.8% in all 4 year olds



- Provisional data from the fourth monthly collection of influenza vaccine uptake by frontline healthcare workers show 63.0% were vaccinated by 31 January 2017 from 97.3% of Trusts, compared to 49.5% vaccinated in the previous season by 31 January 2016. The report provides uptake at Trust level.
- Provisional data from the fourth monthly collection of influenza vaccine uptake in GP patients up to 31 January 2017 show that in 97.3% of all GP practices in England responding to the main GP survey, the proportion of people in England who received the 2016/17 influenza vaccine was as follows:
  - 48.7% in under 65 years in a clinical risk group
  - 44.8% in pregnant women
  - o 70.4% in 65+ year olds
- Provisional data from the fourth monthly collection of influenza vaccine uptake in GP patients up to 31 January 2017 show that in 96.7% of all GP practices in England responding to the child GP survey, the proportion of people in England who received the 2016/17 influenza vaccine was as follows:
  - o 38.9% in all 2 year olds
  - 41.5% in all 3 year olds
  - 33.9% in all 4 year olds
- Provisional data from the fourth monthly collection of influenza vaccine uptake for children of school years 1, 2 and 3 age (from a sample of 100% of all Local Authorities in England) show the proportion of children in England who received the 2016/17 influenza vaccine via school, pharmacy or GP practice by 31 January 2017 in targeted groups was as follows:
  - 57.6% in children of school Year 1 age (5-6 years)
  - 55.3% in children of school Year 2 age (6-7 years)
  - 53.3% in children of school Year 3 age (7-8 years)

International Situation | Back to top |

Influenza activity in the temperate zone of the northern hemisphere continued to be elevated in some countries, whereas in other countries especially in East Asia and Europe appeared to have already peaked. Worldwide, influenza A(H3N2) virus was predominant. The vaccine recommendation for the 2017-2018 northern hemisphere influenza season has been made.

• Europe updated on 03 March 2017 (Joint ECDC-WHO Influenza weekly update)

In week 08/2017, influenza activity across the region, while decreasing, remained above levels observed during the out of season period: of the 43 countries reporting on influenza activity, 20 countries reported a return to baseline levels and 23 countries reported medium intensity.

In week 08/2017, 457 of 1,403 (33%) sentinel specimens tested positive for influenza viruses. Of these, 80% were type A and 20% were type B. The proportion of type B viruses commonly increases in the second half of an influenza season. The great majority (98%) of subtyped influenza A viruses were A(H3N2). The lineage of 53 influenza B viruses was determined, of which 27 (51%) fell in B/Yamagata and 26 (49%) in B/Victoria lineages. Of 29 countries across the region that each tested at least 10 sentinel specimens, 14 reported proportions of influenza virus detections of 30% or above (median 39%, range 30% to 64%).

For week 08/2017, of 1,275 SARI cases reported, 300 were tested for influenza viruses with 53 (18%) testing positive: 25 A(H3N2) and 28 type B viruses. Since week 40/2016, 26,641 SARI cases have been reported

from 15 countries with 7,110 tested for influenza viruses, of which 2,557 (36%) were positive: 2,092 (82%) were type A and 465 (18%) type B viruses. Of the influenza A viruses, 1,971 (94%) were A(H3N2), 4 (<1%) were A(H1N1)pdm09 and 117 (6%) were not subtyped.

For week 08/2017, 4,563 specimens from non-sentinel sources (such as hospitals, schools, non-sentinel primary care facilities, nursing homes and other institutions) tested positive for influenza viruses. Of these, 81% were type A (with 98% of the subtyped viruses being A(H3N2)), and 19% type B.

The majority of participating European countries continue to see a marked excess in all-cause mortality, in particular among the elderly aged 65 years or older, but mortality seems to have peaked in some countries. The excess mortality appears to have coincided with a high level of influenza activity, dominated by circulation of influenza A(H3N2), which usually leads to increased mortality in the elderly. It is, however, still premature to make projections of the overall impact of this year's influenza season; some countries have also experienced extremely cold weather in past weeks, which has likely contributed to the excess mortality.

United States of America updated on 03 March 2017 (Centre for Disease Control report)

During week 08, influenza activity remained elevated in the United States.

The most frequently identified influenza virus subtype reported by public health laboratories during week 08 was influenza A (H3). The percentage of respiratory specimens testing positive for influenza in clinical laboratories remained elevated.

A cumulative rate for the season of 39.4 laboratory-confirmed influenza-associated hospitalizations per 100,000 population was reported.

Nationwide during week 08, the proportion of outpatient visits for influenza-like illness (ILI) was 4.8%, which is above the national baseline of 2.2%.

Canada updated on 03 March 2017 (Public Health Agency report)

For week 08, widespread or localised influenza activity continues to be reported across Canada. A(H3N2) continues to be the most common type of influenza affecting Canadians.

In week 08, the percentage of tests positive for influenza has remained stable for the past six weeks (ranging from 23% to 25%).

In week 08, 57 laboratory confirmed outbreaks were reported (up from 54 in the previous week); the majority in long-term care facilities and due to influenza A.

In week 08, the number of hospitalizations reported by participating provinces and territories and sentinel hospital networks decreased.

The majority of laboratory detections, hospitalizations and deaths have been among adults aged 65+ years.

Global influenza update updated on 06 March 2017 (WHO website)

Influenza activity in the temperate zone of the northern hemisphere continued to be elevated in some countries. Influenza activity in many countries especially in East Asia and Europe appeared to have already peaked. Worldwide, influenza A(H3N2) virus was predominant. The majority of influenza viruses characterized so far were similar antigenically to the reference viruses contained in vaccines for use in the 2016-2017 northern hemisphere influenza season. Nearly all tested viruses collected recently for antiviral sensitivity were susceptible to the neuraminidase inhibitor antiviral medications.

In North America, influenza activity continued to increase. Influenza - like illness and the number of influenza detections remain elevated in the United States of America with A(H3N2) and B viruses being detected. Influenza activity plateaued in Canada and increased in Mexico with A(H3N2) virus and A(H1N1)pdm09 virus predominating, respectively.

In Europe, influenza activity remained elevated with influenza A (H3N2) virus being the most prominent subtype. Detections of influenza B virus increased in the recent weeks. Most of the countries reported stable or decreasing trends compared with previous weeks. Persons aged over 65 years were reported most frequently associated with severe disease from influenza infection.

In East Asia, influenza activity appeared to be decreasing with influenza A(H3N2) virus predominant.

In Western Asia, influenza activity continued to decrease with influenza A(H3N2) and B viruses co-circulating in the region.

In Southern Asia, influenza activity continued to increase in India and Sri Lanka, with mainly influenza A(H1N1)pdm09 virus reported followed by influenza B virus.

In South East Asia, influenza activity remained low.

In Northern Africa, influenza activity continued to decrease; influenza A(H3N2) and influenza B virus detections were reported.

In West Africa, influenza activity continued to be reported in Côte d'Ivoire, Ghana and Niger, with influenza B being the main virus detected.

In the Caribbean countries and Central America, influenza and other respiratory virus activity remained low in general, except in Puerto Rico where influenza activity remained above the seasonal threshold with influenza A(H3N2) predominating. In Jamaica, severe acute respiratory infection activity increased and peaked above the alert threshold.

In tropical South America, influenza and other respiratory virus activity remained low, although RSV activity remained elevated in Colombia.

In the temperate zone of the Southern Hemisphere, influenza activity was at inter-seasonal levels.

Based on FluNet reporting, the WHO GISRS laboratories tested more than 187,734 specimens between 06 February 2017 and 19 February 2017. 45,504 were positive for influenza viruses, of which 39,002 (85.7%) were typed as influenza A and 6,502 (14.3%) as influenza B. Of the sub-typed influenza A viruses, 1,085 (7.5%) were influenza A(H1N1)pdm09 and 13,342 (92.5%) were influenza A(H3N2). Of the characterized B viruses, 491 (65.2%) belonged to the B-Yamagata lineage and 262 (34.8%) to the B-Victoria lineage.

The vaccine recommendation for the 2017-2018 northern hemisphere influenza season has been made. It is recommended that trivalent vaccines for use in the 2017-2018 northern hemisphere influenza season contain the following:

- an A/Michigan/45/2015 (H1N1)pdm09-like virus;
- an A/Hong Kong/4801/2014 (H3N2)-like virus; and
- a B/Brisbane/60/2008-like virus.

It is recommended that quadrivalent vaccines containing two influenza B viruses contain the above three viruses and a B/Phuket/3073/2013-like virus. The full report can be found here.

• Avian Influenza latest update on 24 February 2017 (WHO website)

#### Influenza A(H5) viruses

On <u>07 December 2016</u>, two new laboratory-confirmed human case of influenza A(H5N6) virus infection was reported to WHO from the National Health and Family Planning Commission (NHFPC) of China.

Since 2003, a total of 856 laboratory-confirmed cases of human infection with avian influenza A(H5N1) virus, including 452 deaths, have been reported to WHO from 16 countries.

Although other influenza A(H5) subtype viruses have the potential to cause disease in humans, no human cases, other than those with influenza A(H5N1) and A(H5N6), have been reported so far. According to reports received by the World Organisation for Animal Health (OIE), various influenza A(H5) subtypes continue to be detected in birds in West Africa, Europe and Asia. There have also been numerous detections of influenza A(H5N8) viruses in wild birds and domestic poultry in several countries in Asia and Europe since June 2016.

#### Influenza A(H7N9)

On <u>18 February 2017</u>, the National Health and Family Planning Commission of China (NHFPC) reported to WHO the results of genetic sequencing on virus isolates from two previously reported cases of human infection with avian influenza A(H7N9) virus from Guangdong province. Changes at the cleavage site of the HA gene suggestive of being highly pathogenic to poultry was confirmed by the Chinese National Influenza Centre of the Chinese Centre for Disease Control and Prevention (China CDC).

On <u>4 February 2017</u>, Taipei Centers for Disease Control and Prevention (CDC) reported one laboratory-confirmed case of human infection with avian influenza A(H7N9) virus. This is the fifth human case with avian influenza A(H7N9) virus reported from Taipei CDC.

Between 19 January and 14 February 2017, a total of 304 additional laboratory-confirmed cases of human infection have been reported to WHO from mainland China though the China National IHR focal point. A total of 1,222 laboratory-confirmed human infections with avian influenza A (H7N9) virus have been reported through IHR notification since early 2013.

#### Influenza A(H7N2)

Between 20 December 2016 and 16 January 2017, the United States of America (USA) reported one laboratory confirmed human case of influenza A(H7N2) virus infection to WHO. The likely source of infection in the human was through close contact with ill cats infected with an A(H7N2) virus. More information on influenza in cats, influenza A(H7N2), and the human infection with A(H7N2) can be found here.

#### Influenza A(H9N2)

Between <u>20 December 2016 and 16 January 2017</u>, One new laboratory-confirmed human case of A(H9N2) virus infection was reported to WHO from China in a seven-month-old girl from Guangdong province. Avian influenza A(H9N2) viruses are enzootic in poultry in China.

Middle East respiratory syndrome coronavirus (MERS-CoV) latest update on 10 February 2017

Between 10 January and 03 February 2017 the National International Health Regulations Focal Point of Saudi Arabia reported seventeen (17) additional cases of Middle East Respiratory Syndrome (MERS) including four (4) fatal cases. Three (3) deaths among previously reported MERS cases (case no. 1 and 2 in DON published on 26 January 2017 and case no. 6 in DON published on 17 January 2017) were also reported.

Up to 08 March 2017, a total of four cases of Middle East respiratory syndrome coronavirus, MERS-CoV, (two imported and two linked cases) have been confirmed in the UK. On-going surveillance has identified 940 suspect cases in the UK that have been investigated for MERS-CoV and tested negative.

Globally, since September 2012, WHO has been notified of 1,905 laboratory-confirmed cases of infection with MERS-CoV, including at least 677 related deaths. Further information on management and guidance of possible cases is available <u>online</u>. The latest ECDC MERS-CoV risk assessment can be found <u>here</u>, where it is highlighted that risk of widespread transmission of MERS-CoV remains low.

Acknowledgements | Back to top |

This report was prepared by the Influenza section, Respiratory Diseases Department, Centre for Infectious Disease Surveillance and Control, Public Health England. We are grateful to all who provided data for this report including the RCGP Research and Surveillance Centre, the PHE Real-time Syndromic Surveillance team, the PHE Respiratory Virus Unit, the PHE Modelling and Statistics unit, the PHE Dept. of Healthcare Associated Infection & Antimicrobial Resistance, PHE regional microbiology laboratories, Office for National Statistics, the Department of Health, Health Protection Scotland, National Public Health Service (Wales), the Public Health Agency Northern Ireland, the Northern Ireland Statistics and Research Agency, QSurveillance® and EMIS practices contributing to the QSurveillance® database.

Related links | Back to top |

# Weekly consultation rates in national sentinel schemes

- Sentinel schemes operating across the UK
- RCGP scheme
- Northern Ireland surveillance (<u>Public Health</u> <u>Agency</u>)
- Scotland surveillance (<u>Health Protection</u> <u>Scotland</u>)
- Wales surveillance (Public Health Wales)
- Real time syndromic surveillance
- MEM threshold <u>methodology paper</u> and <u>UK</u> <u>pilot paper</u>

## **Community surveillance**

- Outbreak reporting
- FluSurvey
- MOSA

## Disease severity and mortality data

- <u>USISS</u> system
- EuroMOMO mortality project

## Vaccination

- Seasonal influenza vaccine programme (Department of Health Book)
- Childhood flu programme information for healthcare practitioners (<u>Public Health England</u>)
- 2016/17 Northern Hemisphere seasonal influenza vaccine recommendations (WHO)