

using science to create a better place

Preconsultation report: Proposed EQS for Water Framework Directive Annex VIII substances: chromium(VI) and chromium(III) (dissolved)

Science Report: SC040038/SR SNIFFER Report: WFD52(v)





The Environment Agency is the leading public body protecting and improving the environment in England and Wales.

It's our job to make sure that air, land and water are looked after by everyone in today's society, so that tomorrow's generations inherit a cleaner, healthier world.

Our work includes tackling flooding and pollution incidents, reducing industry's impacts on the environment, cleaning up rivers, coastal waters and contaminated land, and improving wildlife habitats.

The UK Technical Advisory Group (UKTAG) supporting the implementation of the Water Framework Directive (2000/60/EC) is a partnership of UK environmental and conservation agencies. It also includes partners from the Republic of Ireland. This report is the result of research commissioned and funded on behalf of UKTAG by the Scotland & Northern Ireland Forum for Environmental Research (SNIFFER) and the Environment Agency's Science Programme.

Published by:

Environment Agency, Rio House, Waterside Drive, Aztec West, Almondsbury, Bristol, BS32 4UD Tel: 01454 624400 Fax: 01454 624409 www.environment-agency.gov.uk

ISBN: 978-1-84432-649-5

© Environment Agency/SNIFFER

February 2007

All rights reserved. This document may be reproduced with prior permission of the Environment Agency and SNIFFER.

The views expressed in this document are not necessarily those of the Environment Agency.

Further copies of this report are available from: The Environment Agency's National Customer Contact Centre by emailing <u>enquiries@environment-agency.gov.uk</u> or by telephoning 08708 506506. Author(s): Maycock D, Sorokin N, Atkinson C, Rule K and Crane M

Dissemination Status: Publicly available

Keywords:

chromium(III), chromium(VI), Water Framework Directive specific pollutants, predicted no-effect concentrations freshwater, saltwater

Research Contractor:

WRc plc, Frankland Road, Blagrove, Swindon Wiltshire, SN5 8YF Tel: +44 1793 865000

Environment Agency's Project Manager: Stephanie Cole/Lindsey Sturdy, Chemicals Science

Collaborator(s):

Scottish Environment Protection Agency (SEPA) Scotland & Northern Ireland Forum for Environmental Research (SNIFFER) Environment and Heritage Service (EHS)

Science Project Number: SC040038

Product Code: SCHO0407BLVQ-E-E

Science at the Environment Agency

Science underpins the work of the Environment Agency by providing an up-to-date understanding of the world about us and helping us to develop monitoring tools and techniques to manage our environment as efficiently as possible.

The work of our Science Group is a key ingredient in the partnership between research, policy and operations that enables us to protect and restore our environment.

The Environment Agency's Science Group focuses on five main areas of activity:

- Setting the agenda: To identify our strategic science needs to inform our advisory and regulatory roles.
- **Sponsoring science**: To fund people and projects in response to the needs identified by the agenda setting.
- **Managing science**: To ensure that each project we fund is fit for purpose and that it is executed according to international scientific standards.
- **Carrying out science**: To undertake the research ourselves by those best placed to do it either by our in-house scientists or by contracting it out to universities, research institutes or consultancies.
- **Providing advice**: To ensure that the knowledge, tools and techniques generated by the science programme are taken up by relevant decision-makers, policy makers and operational staff.

Steve Killeen

Head of Science

Use of this report

The development of UK-wide classification methods and environmental standards that aim to meet the requirements of the Water Framework Directive (WFD) is being sponsored by the UK Technical Advisory Group (UKTAG) for WFD on behalf of its members and partners.

This technical document has been developed through a collaborative project, managed and facilitated by the Scotland & Northern Ireland Forum for Environmental Research (SNIFFER), the Environment Agency and the Scottish Environment Protection Agency (SEPA) and has involved members and partners of UKTAG. It provides background information to support the ongoing development of the standards and classification methods.

Whilst this document is considered to represent the best available scientific information and expert opinion available at the stage of completion of the report, it does not necessarily represent the final or policy positions of UKTAG or any of its partner agencies.

Executive Summary

This document is a **preconsultation report** and was presented as background information during the UK Technical Advisory Group (UKTAG) Stakeholder Review on Specific Pollutants from June to August 2007. The actual standards proposed during the consultation were given in the UKTAG document 'Proposals for Environmental Quality Standards for Annex VIII Substances (SR1 - 2007, June 2007)'. Therefore, this overriding UKTAG document should also be referred to when considering the information given here.

The UK Technical Advisory Group (UKTAG) has commissioned a programme of work to derive Environmental Quality Standards (EQSs) for substances falling under Annex VIII of the Water Framework Directive (WFD). This report proposes predicted no-effect concentrations (PNECs) for chromium using the methodology described in Annex V of the Directive. There are existing EQSs for chromium, but the method used to derive these is not considered to comply with the requirements of Annex V and so is unsuitable for deriving Annex VIII EQSs.

The PNECs described in this report are based on a technical assessment of the available ecotoxicity data for chromium, along with any data that relate impacts under field conditions to exposure concentrations. An EU Risk Assessment Report (RAR) has been compiled for chromium. Toxicity data taken from the EU RAR were not subjected to additional quality assessment. This is because they had already been assessed by the authors of the risk assessment and by an international advisory forum of experts from EU Member States.

The recommendations described in this report were submitted to an independent peer review group advising on Annex VIII EQSs. The UK is committed to the use of PNECs derived through the EU risk assessment process as the basis for Water Framework Directive Annex X EQSs. Consequently, this report recommends available RAR PNECs as the corresponding proposed Annex VIII EQSs.

Where possible, PNECs have been derived for freshwater and saltwater environments, and for long-term/continuous exposure and short-term/transient exposure. If they were to be adopted as EQSs, the long-term PNEC would normally be expressed as an annual average concentration and the short-term PNEC as a 95th percentile concentration.

The feasibility of implementing these PNECs as EQSs has not been considered at this stage. However, this would be an essential step before a regulatory EQS can be recommended.

Properties and fate in water

Chromium occurs naturally but also enters the environment through emissions from the metallurgy and metal-finishing industries and from its use as a chemical intermediate. In surface waters, chromium exists in two oxidation states, 3+ (III) and 6+ (VI), but the more thermodynamically stable state is Cr(VI). Almost all the Cr(VI) in the environment arises from human activities. Conversion from Cr(VI) into Cr(III) can be slow, depending on the prevailing conditions that can stabilise Cr(III).

Chromium readily sorbs to sediments, though the high water solubility of Cr(VI) limits the extent to which this occurs. Chromium(III) is less toxic than Cr(VI) and its low solubility in water limits its bioavailability. PNECs for Cr(VI) and Cr(III) are considered separately.

Availability of data

Substantial short-term (st) and long-term (lt) ecotoxicological datasets are available that describe the effects of Cr(III) and Cr(VI) compounds for a wide variety of organisms (freshwater and marine fish, invertebrates, algae, plants, amphibians). Saltwater data are available only for Cr(VI) compounds from studies with algae, crustaceans, fish and echinoderms. There are few reliable ecotoxicological data for saltwater organisms exposed to Cr(III).

Derivation of PNECs

The EU RAR adopted a total risk approach as almost all hexavalent chromium [Cr(VI)] in the environment is of anthropogenic origin and natural background levels of Cr(VI) are, therefore, negligible.

Because of the low solubility and hence reduced bioavailability of Cr(III) species, there would seem to be little requirement for thresholds for Cr(III). However, if such standards were needed, the added risk approach could be recommended to take account of spatial differences in natural chromium background levels if the background concentrations were significantly lower than those of the derived PNEC. Sufficient data are available to permit the derivation of freshwater PNECs for Cr(III), but there are insufficient data to derive saltwater PNECs.

Long-term studies with freshwater invertebrates do not show any clear dependence of Cr(VI) toxicity on the properties of the water. Although relationships between hardness and toxicity have been described for divalent metal cations, the fact that the chromium species here are oxoanions means that their toxicity may be less influenced by water properties. Detailed relationships between the behaviour of chromium and environmental factors were not developed in the EU RAR and we agree that the data do not warrant normalisation of chromium toxicity for water quality parameters.

Chromium(VI)

Long-term PNEC for freshwaters

There are sufficient long-term data to construct a species sensitivity distribution (SSD) and to estimate a threshold based on the lower 5th percentile from the model fitted to the ranked no observable effect concentration (NOEC) data (the HC5). Indeed, this is the basis of the PNEC_{freshwater_lt} recommended in the EU RAR. In accordance with the Annex V methodology, an assessment factor of 3 is applied to the HC5 to reflect the substantial taxonomic spread in the available dataset and the

fact that there was considered to be a reasonable fit of the available data to the model. The resulting $PNEC_{freshwater_{It}}$ of 3.4 µg l⁻¹ Cr(VI).

The external peer review group considering PNECs for consideration as Annex VIII EQSs took issue with the last assertion and suggested that the data actually reflected two distinct distributions. There was also a lack of consensus about the validity of the SSD approach, even though it is an accepted approach for chemical risk assessment and allowed under the Annex V methodology. A separate PNEC_{freshwater_lt} can also be derived using the deterministic (critical data/assessment factor) approach. This value is more stringent, being based on an assessment factor of 10 applied to the lowest reliable NOEC of 4.7 μ g l⁻¹ for reproduction of the cladoceran *Ceriodaphnia dubia*, i.e. a PNEC_{freshwater_lt} of 0.47 μ g l⁻¹ Cr(VI). This is the lowest factor permitted under the Annex V approach for laboratory data, even with a substantial dataset.

The existing EQSs for chromium are banded according to water hardness, with values ranging between 5 and 50 μ g l⁻¹ as dissolved chromium for the protection of 'sensitive taxa'. The PNEC_{freshwater_lt} derived from the SSD is comparable with the most stringent value from this range, but the PNEC_{freshwater_lt} based on a deterministic approach is at least 10 times more stringent.

Short-term PNEC for freshwaters

The lowest valid acute EC50 (20 μ g l⁻¹) is for immobilisation of the crustacean *Moina australiensis* after 48-hour exposure. Similar effect concentrations were evident from acute studies with other crustaceans, molluscs and annelids. A small assessment factor is justified because:

- acute effects values of the most sensitive species are close to the lowest chronic effects values (i.e. a low acute to chronic effects ratios);
- a broad range of taxonomic groups is represented by the acute dataset.

This results in a PNEC_{freshwater_st} of 2 µg l⁻¹ Cr(VI).

There is no existing short-term EQS for chromium.

Long-term PNEC for saltwaters

The lowest available NOEC of 4–6 μ g l⁻¹ in *Mytilus edulis* is unbounded (highest concentration tested) and consequently unsuitable for PNEC derivation. The next lowest value, a 2-week NOEC_{mortality} of 6 μ g l⁻¹ in *Nereis arenaceodentata*, was regarded as valid for PNEC derivation in the EU RAR. Since reliable long-term data are also available for five other taxa, an assessment factor of 10 can be justified, leading to a PNEC_{saltwater_It} of 0.6 μ g l⁻¹ Cr(VI).

The existing EQS for the protection of marine organisms is $15 \ \mu g \ l^{-1}$ dissolved chromium, based on a range of acute and chronic data to which no assessment factor was applied. The proposed PNEC_{saltwater_lt} is lower by a factor of ~30, reflecting both the availability of new data and the assessment factor used.

Short-term PNEC for saltwaters

A 96-hour LC50 of 0.32 mg l⁻¹ obtained with *Callinectes sapidus* is the basis for the

derivation of the PNEC_{saltwater_st}. An assessment factor of 10 is considered adequate to extrapolate to the PNEC because good quality data are available for algae, crustaceans and echinoderms. Although acute data for saltwater fish are lacking, chronic data indicate they are unlikely to be the most sensitive group. In addition, the resulting PNEC will be in the range of the lowest NOECs obtained for species with a short life-cycle such as algae and crustaceans. The proposed PNEC_{saltwater_st} of 32 µg Γ^1 Cr(VI).

There is no existing short-term EQS for chromium.

Chromium(III)

PNECs for Cr(III) were developed in the EU RAR but only for the protection of freshwater organisms, due to a lack of saltwater toxicity data. There are no existing EQSs specifically for Cr(III).

Long-term PNEC for freshwaters

The lowest reliable chronic NOEC values are 0.05 mg l⁻¹ for rainbow trout (*Oncorhynchus mykiss*) and 0.047 mg l⁻¹ for *Daphnia magna* from studies using soft water. Long-term toxicity data are available for representatives of at least three different taxonomic groups, permitting the use of an assessment factor of 10. Applying this factor to the lowest available NOEC gives a PNEC_{freshwater_lt} of 4.7 μ g l⁻¹ Cr(III).

Short-term PNEC for freshwaters

Based on the available toxicity data for Cr(III), algae are the most sensitive organisms. The lowest EC50 of 0.32 mg l⁻¹ is reported for *Selenastrum capricornutum* biomass gain over 96 hours. For invertebrates, the lowest L(E)C50 values are in the range of 1–15 mg l⁻¹ and, for fish, the lowest acute LC50 is 3.33 mg l⁻¹. Given the availability of data for a number of taxa, an assessment factor of 10 applied to the EC50 of 0.32 mg l⁻¹ for *Selenastrum capricornutum* is recommended, resulting in a PNEC_{freshwater_st} of 32 µg l⁻¹ Cr(III).

PNEC for secondary poisoning

There are avian and mammalian toxicity data for Cr(VI) but not Cr(III). Although there is evidence of bioaccumulation of chromium, in fish and possibly other biota, Cr(VI) is reduced to Cr(III). It is not possible to derive a PNEC_{secpois} for Cr(III) as there are no mammalian or avian toxicity data for this form.

PNEC for sediment

There are insufficient sediment toxicity data to derive a sediment PNEC for chromium.

Summary of proposed PNECs

Receiving medium/exposure scenario	Proposed PNEC (μg l ⁻¹ dissolved)	Existing EQS (µg l ⁻¹ total dissolved chromium)
Chromium(VI)		
Freshwater/long-term	0.47 (det), 3.4 (SSD)	Range from 5–50, depending on hardness
Freshwater/short-term	2	No standard
Saltwater/long-term	0.6	15
Saltwater/short-term	32	No standard
Chromium(III)		
Freshwater/long-term	4.7	-
Freshwater/short-term	32	-
Saltwater/long-term	No proposal	-
Saltwater/short-term	No proposal	-

Analysis

The lowest proposed PNEC derived for chromium is 0.47 μ g l⁻¹. Current analytical methodologies provide detection limits as low as 1 μ g l⁻¹. Since the data quality requirements are that, at a third of the EQS, total error of measurement should not exceed 50 per cent, they may not offer adequate performance to analyse for the lowest TGD-derived PNECs for water.

Implementation issues

Before PNECs for chromium can be adopted as EQSs, it will be necessary to address the following issues:

Chromium(VI)

- 1. The proposed PNECs for the protection of freshwater organisms from long-term exposure to Cr(VI) are suitable for adoption as EQSs. However, risks from Cr(VI) are greater than from Cr(III) and should, therefore, take priority.
- 2. The PNEC derived using the SSD approach is preferred over the PNEC obtained by application of an assessment factor to critical data. While the use of an SSD is a legitimate option within the Annex V methodology, this approach was not unanimously supported by the EQS peer review panel.
- 3. Analytical sensitivity may not be adequate for assessing compliance with the PNECs for Cr(VI). Further method development may, therefore, be necessary before PNECs can be adopted as EQSs.
- 4. Existing EQSs are recommended as interim standards while this work is being undertaken.

Chromium(III)

- 1. Risks from Cr(III) are small so any EQSs may be required only in exceptional circumstances.
- 2. Because background levels of Cr(III) are low, an added risk approach may be

recommended. However, this would first require an appreciation of background concentrations of Cr(III) at a defined range of scales.

3. Since there is no existing EQS, there can be no interim standard for Cr(III) while this work is being undertaken.

Contents

Use of this report	iv
Executive Summary	v
Contents	xi
 Introduction 1.1 Properties and fate in water 	1 1
 Results and observations Identity of substance PNECs proposed for derivation of quality standards Hazard classification Physical and chemical properties Environmental fate and partitioning Since and assessment Effects data and assessment Toxicity to freshwater organisms Toxicity to saltwater organisms Toxicity to sediment-dwelling organisms Endocrine-disrupting effects 	2 2 5 5 9 10 13 31 40 40
 3. Derivation of quality standards for chromium 3.1 Use of the Added Risk Approach 3.2 Consideration of factors determining chromium bioavailability and toxicity in the water column 	41 41 41
 4. Calculation of PNECs as a basis for the derivation of quality standards 4.1 Derivation of PNECs by the TGD deterministic approach (AF method) 4.1.1 PNECs for freshwaters 4.1.2 PNECs for saltwaters 4.2 Derivation of PNECs by the TGD probabilistic approach (SSD method) 4.2.1 Annual average PNEC for freshwaters 4.2.2 Annual average PNEC for saltwaters 4.3 Derivation of existing EQSs 4.4 Derivation of PNECs for sediment 4.4.1 PNEC derivation by the TGD deterministic approach 4.4.2 PNEC derivation by the TGD probabilistic approach 4.5 Derivation of PNECs for secondary poisoning of predators 4.5.2 PNECs for secondary poisoning of predators 	43 43 45 47 50 50 52 52 52 52 52 52 55
5. Analysis and monitoring	57
 6. Conclusions 6.1 Availability of data 6.2 Derivation of PNECs 6.2.1 Long-term PNEC for freshwaters 	58 58 58 59

6.2.6 6.3 Ana	Short-term PNEC for freshwaters Long-term PNEC for saltwaters Short-term PNEC for saltwaters PNEC for secondary poisoning PNEC for sediments alysis Dementation issues	59 60 60 60 60 61 61
Reference	s & Bibliography	63
List of abb	previations	80
ANNEX 1	Data quality assessment sheets	82

1. Introduction

The UK Technical Advisory Group (UKTAG) supporting the implementation of the Water Framework Directive (2000/60/EC)¹ is a partnership of UK environmental and conservation agencies. It also includes partners from the Republic of Ireland. UKTAG has commissioned a programme of work to derive Environmental Quality Standards (EQSs) for substances falling under Annex VIII of the Water Framework Directive (WFD). This report proposes predicted no-effect concentrations (PNECs) for chromium using the methodology described in Annex V of the Directive. There are existing EQSs for chromium, but the method used to derive these is not considered to comply with the requirements of Annex V and so is unsuitable for deriving Annex VIII EQSs.

The PNECs described in this report are based on a technical assessment of the available ecotoxicity data for chromium, along with any data that relate impacts under field conditions to exposure concentrations. An EU Risk Assessment Report (RAR) has been compiled for chromium [56]. Toxicity data taken from the EU RAR were not subjected to additional quality assessment. This is because they had already been assessed by the authors of the risk assessment and by an international advisory forum of experts from EU Member States.

The recommendations described in this report were submitted to an independent peer review group advising on Annex VIII EQSs. The UK is committed to the use of PNECs derived through the EU risk assessment process as the basis for Water Framework Directive Annex X EQSs. Consequently, this report recommends available RAR PNECs as the corresponding proposed Annex VIII EQSs.

The feasibility of implementing these PNECs as EQSs has not been considered at this stage. However, this would be an essential step before a regulatory EQS can be recommended.

This report provides a data sheet for chromium(III) and chromium(VI).

1.1 Properties and fate in water

Chromium occurs naturally but also enters the environment through emissions from the metallurgy and metal-finishing industries, and from its use as a chemical intermediate.

In surface waters, chromium exists in two oxidation states, 3+ (III) and 6+ (VI), but the more thermodynamically stable state is Cr(VI). Almost all the Cr(VI) in the environment arises from human activities. Conversion from Cr(VI) into Cr(III) can be slow, depending on the prevailing conditions that can stabilise Cr(III). Chromium readily sorbs to sediments, although the high water solubility of Cr(VI) limits the extent to which this occurs. Chromium(III) is less toxic than Cr(VI) and its low solubility in water limits its bioavailability.

PNECs for Cr(VI) and Cr(III) are considered separately.

¹ Official Journal of the European Communities, L327, 1–72 (22/12/2000). Can be downloaded from http://www.eu.int/comm/environment/water/water-framework/index_en.html

2. Results and observations

2.1 Identity of substance

Table 2.1 gives the chemical name and Chemical Abstracts Service (CAS) number for the species of interest.

Table 2.1 Species covered by this report

Name	CAS Number
Chromium metal	7440-47-3

2.2 PNECs proposed for derivation of quality standards

The EU Risk Assessment Report (RAR) on chromates [56] adopted a total risk approach as almost all hexavalent chromium in the environment is of anthropogenic origin. The natural background levels of Cr(VI) are therefore insignificant and negligible.

The PNECs proposed in this report as a basis for setting EQSs refer to the dissolved fraction of the total (i.e. natural background plus anthropogenic addition) concentration.

Chromium(III) is considered to be less toxic than Cr(VI) and, under natural conditions, hardly bioavailable due to the low solubility of the Cr(III) species. However, since Cr(VI) is converted into Cr(III) under some conditions, the possible effects of Cr(III) may also be taken into consideration.

The bioavailability, and hence toxicity, of chromium(III) or chromium(VI) species may be influenced by water quality parameters such as hardness, pH or salinity. Detailed relationships between chromium properties and environmental factors were, however, not developed in the EU RAR. In addition, the data available are not sufficient to allow for a normalisation of chromium toxicity for water quality parameters.

Tables 2.2 and 2.3 list proposed PNECs for Cr(VI) and Cr(III), respectively, obtained using the methodology described in the Technical Guidance Document (TGD) issued by the European Chemicals Bureau (ECB) on risk assessment of chemical substances [152], and existing EQSs obtained from the literature [184, 185].

Section 2.6 summarises the effects data identified from the literature for chromium. The use of these data to derive the values given in Tables 2.2 and 2.3 is explained in Sections 3 and 4.

PNEC	TDG deterministic approach (AFs)	TGD probabilistic approach (SSDs)	Existing EQS (as total dissolved chromium)
Freshwater short-	2 µg l ⁻¹	-	-
term	(see Section 4.1.1)		
Freshwater long- term	0.5 µg l ⁻¹ (see Section 4.1.1)	3.4 µg l ⁻¹ (see Section 4.2.1)	$\begin{array}{cccc} CaCO_3 & EQS \ 1 & EQS \ 2 \\ 0-50 \ mg \ I^{-1} & 5 \ \mug \ I^{-1} & 150 \ \mug \ I^{-1} \\ 50-100 \ mg \ I^{-1} & 10 \ \mug \ I^{-1} & 175 \ \mug \ I^{-1} \\ 100-150 \ mg \ I^{-1} \ 20 \ \mug \ I^{-1} & 200 \ \mug \ I^{-1} \\ 150-200 \ mg \ I^{-1} \ 20 \ \mug \ I^{-1} & 200 \ \mug \ I^{-1} \\ 200-250 \ mg \ I^{-1} \ 50 \ \mug \ I^{-1} & 250 \ \mug \ I^{-1} \\ >250 \ mg \ I^{-1} & 50 \ \mug \ I^{-1} & 250 \ \mug \ I^{-1} \\ (all \ as \ AA)^* \end{array}$
Saltwater short- term	32 µg l ⁻¹ (see Section 4.1.2)	-	-
Saltwater long- term	0.6 µg l ⁻¹ (see Section 4.1.2)	Derivation not possible – insufficient data (see Section 4.2.2)	15 μg l⁻¹ (AA)
Freshwater sediment (PNEC _{aqua} based on AF method)	Derivation not possible – insufficient data	-	-
Freshwater sediment (PNEC _{aqua} based on SSD method)	Derivation not possible – insufficient data	-	-
Saltwater sediment (PNEC _{aqua} based on AF method)	Derivation not possible – insufficient data	-	-
Freshwater secondary poisoning	5.7 mg/kg food (see Section 4.5)	-	-
Saltwater secondary poisoning	5.7 mg/kg food (see Section 4.5)	-	-

Table 2.2 PNEC/EQS proposals referring to Cr(VI) species (dissolved)

AA = annual average; AF = assessment factor; SSD = species sensitivity distribution *In addition the EQSs were updated as follows (all as dissolved AA):

$CaCO_3 (mg \Gamma^1)$	Freshwater (μ g Γ^1)	Saltwater ($\mu g \Gamma^1$)
0–50	2	5
50–100	10	
100–150	10	
150–200	20	
200–250	20	
>250	20	

PNEC	TDG deterministic approach (AFs)	TGD probabilistic approach (SSDs)	Existing EQS (as total dissolved chromium)
Freshwater short- term	32 µg l ⁻¹ (see Section 4.1.1)	-	-
Freshwater long- term	4.7 μg l ⁻¹ (see Section 4.1.1)	Derivation not possible – insufficient data (see Section 4.2.1)	$\begin{array}{cccc} CaCO_3 & EQS \ 1 & EQS \ 2 \\ 0-50 \ mg \ ^{-1} & 5 \ \mug \ ^{-1} & 150 \ \mug \ ^{-1} \\ 50-100 \ mg \ ^{-1} & 10 \ \mug \ ^{-1} & 175 \ \mug \ ^{-1} \\ 100-150 \ mg \ ^{-1} & 20 \ \mug \ ^{-1} & 200 \ \mug \ ^{-1} \\ 150-200 \ mg \ ^{-1} & 20 \ \mug \ ^{-1} & 200 \ \mug \ ^{-1} \\ 200-250 \ mg \ ^{-1} & 50 \ \mug \ ^{-1} & 250 \ \mug \ ^{-1} \\ >250 \ mg \ ^{-1} & 50 \ \mug \ ^{-1} & 250 \ \mug \ ^{-1} \\ (all \ as \ AA)^* \end{array}$
Saltwater short- term	Derivation not possible – insufficient data (see Section 4.1.2)	-	
Saltwater long- term	Derivation not possible – insufficient data (see Section 4.1.2)	Derivation not possible – insufficient data (see Section 4.2.2)	15 μg Ι⁻¹ (AA)
Freshwater sediment (PNEC _{aqua} based on AF method)	Derivation not possible – insufficient data (see Section 4.4.1)	-	-
Freshwater sediment (PNEC _{aqua} based on SSD method)	Derivation not possible – insufficient data (see Section 4.4.2)	-	_
Saltwater sediment (PNEC _{aqua} based on AF method)	Derivation not possible – insufficient data (see Section 4.4.1)	-	-
Freshwater secondary poisoning	Derivation not possible – insufficient data (see Section 4.5)	-	-
Saltwater secondary poisoning	Derivation not possible – insufficient data (see Section 4.5)	-	-

 Table 2.3
 PNEC/EQS proposals referring to Cr(III) species (dissolved)

AA = annual average

AF = assessment factor

SSD = species sensitivity distribution

*In addition the EQSs were updated as follows (all as dissolved AA):

$CaCO_3 (mg \Gamma^1)$	Freshwater (μ g Γ^1)	Saltwater ($\mu g \Gamma^1$)
0–50	2	5
50–100	10	
100–150	10	
150–200	20	
200–250	20	
>250	20	

2.3 Hazard classification

Table 2.4 gives the R-phrases (Risk-phrases) and labelling for the species of interest.

CAS Number	Chemical name	Classification and R-phrases	Reference
7440-47-3	Chromium metal	This chemical substance is not classified in the Annex I of Directive 67/548/EEC.	[54]
1333-82-0	Chromium trioxide	O; R9–Carc. Cat. 1; R45–Muta. Cat. 2; R46–Repr. Cat. 3; R62–T+; R26–T; R24/25- 48/23–C; R35–R42/43–N; R50-53	
7775-11-3	Sodium chromate	Carc. Cat. 2; R45–Muta. Cat. 2; R46–Repr. Cat.2; R60-61–T+; R26–T; R25-48/23–Xn; R21–C; R34–R42/43–N; R50-53	
10588-01-9 7778-50-9	Sodium dichromate Potassium dichromate	O; R8–Carc. Cat. 2; R45–Muta. Cat. 2; R46–Repr. Cat. 2; R60-61–T+; R26–T; R25-48/23–Xn; R21–C; R34–R42/43–N; 50- 53	

Table 2.4 Hazard classification

2.4 Physical and chemical properties

Table 2.5 summarises the physical and chemical properties of the species of interest.

Table 2.5	Physical and chemical properties of chromium
-----------	----------------------------------------------

Property	Value	Reference
Molecular formula	Cr	
Relative molecular weight	51.996	[105]
Melting point (°C)	1,903 ± 10	[105]
Boiling point (°C)	2,642	[105]
Vapour pressure	The metal is an involatile solid at normal temperatures	
Water solubility (mg l ⁻¹)	Insoluble	[79]
Soil–water partition coefficient (log Kp)	1.91 x 10 ⁵ l kg ⁻¹	[43]

2.5 Environmental fate and partitioning

Table 2.6 summarises the information obtained from the literature on the environmental fate and partitioning of chromium.

Property	Value	Reference
Abiotic fate	The processes that control the environmental chemistry of chromium include:	[79]
	 the form it enters the environment; redox transformation; precipitation/dissolution; adsorption/desorption reactions. 	
	Most of the chromium present in water will ultimately be deposited in sediments. In the aquatic phase, chromium occurs in the soluble state or adsorbed onto suspended particulate matter.	[13]
	Soluble Cr(VI) may persist in some bodies of water for a long time, but will eventually be reduced to Cr(III) by organic matter or other reducing agents in water.	[159]
	The residence times of total chromium in lake water range from 4.6 to 18 years.	[139]
	The kinetics of oxidation of Cr(III) to Cr(VI) are slow and, under certain conditions, will not be significant in natural waters.	[13]
	Chromium compounds do not volatilise from water.	[13, 79]
Speciation	Chromium occurs in each of the oxidation states from -2 to +6, with only the 0 (elemental), +2, +3 and +6 states common in nature. Chromium(II) is unstable in most compounds as it is easily oxidised by air to the trivalent form.	[13, 79]
	The thermodynamically stable state of chromium in water is Cr(VI). However, the slowness with which this equilibrium is attained and the influence of other substances and biological processes in water can lead to the presence of significant concentrations of the reduced for Cr(III) in most natural waters.	[51]
	There are three principal processes that control the concentration of Cr(III) in water:	[84, 170]
	 the oxidation of dissolved organic matter leading to the reduction of Cr(VI) to Cr(III); microbial reduction of Cr(VI), which could still occur in samples filtered to 0.4 μm, as it is accepted that a pore size of 0.2 μm is required to remove bacteria; the stabilisation of the reduced species by organic ligands in most natural waters. 	
	The presence of oxidisable organic matter and the stabilising role of complexing organic ligands are proposed as the main controlling influences of redox speciation in filtered samples.	[63]

Table 2.6 Environmental fate and partitioning of chromium

Property	Value	Reference
	Commonly occurring reductants such as ferrous iron and organic material can transform Cr(VI) to Cr(III), but manganese oxides are the only inorganic oxidants found in the environment that cause rapid oxidation of Cr(III) to Cr(VI).	[13]
Hydrolytic stability	Not applicable	
Photostability	Only potentially significant for chromium associated with organic ligands	[84]
Distribution in water/sediment systems	Most of the chromium released into water will ultimately be deposited in the sediment, with a very small percentage present in the aqueous phase in both soluble and insoluble forms. Most of the soluble chromium is present as Cr(VI) or as soluble Cr(III) complexes.	[13, 79]
	The adsorption of Cr(III) and Cr(VI) is complicated by redox changes that can occur. Chromium(VI) is the thermodynamically stable species under highly oxidising conditions, whereas Cr(III) predominates under reducing conditions.	[79]
	The adsorption of Cr(III) on suspended solids and sediment increases as pH increases, in contrast to Cr(VI), the adsorption of which decreases with increasing pH.	[13, 79]
Fate in soil	In most soils, chromium will be present predominantly in the Cr(III) state. Chromium(III) in soil is mostly present as insoluble carbonates and oxides, and will not be mobile in soil. The fate of chromium in soil is greatly dependent upon the speciation of chromium, which is a function of redox potential and the pH of the soil.	[79]
Biotransformation	Factors affecting the microbial reduction of Cr(VI) to Cr(III) include biomass concentration, initial Cr(VI) concentration, temperature, pH, carbon source, redox potential, and the presence of both oxyanions and metal cations.	[13]
	Although high levels of Cr(VI) are toxic to most microbes, several resistant bacterial species have been identified.	[13]
Partition coefficients	Sediment–water partition coefficient: Kp = 1.91 x 10 ⁵ l kg ⁻¹ .	[43]
Bioaccumulation	Cr(VI) rainbow trout (<i>Oncorhynchus mykiss</i>) = 1.0	[13]
BCF	Chromium is not expected to biomagnify in the aquatic food chain.	[13]
	BCFs for Cr(III) in saltwater organisms range 86–153. Cr(III) oyster = 116	[159]
	Cr(III) soft-shell clam = 153	[158]

Property	Value	Reference
	Cr(III) blue mussel = 86	[158]
	Cr(VI) range 125–236 for bivalve molluscs and polychaetes	[158]
	Total Cr benthic organisms range = 86–192	[160]
	Total Cr molluscs = 440	[13]
	Total Cr benthic algae = 1,600	[112]
	Total Cr phytoplankton = 2,300	[112]
	Total Cr zooplankton = 1,900	[112]

The concentrations of chromium in rivers and freshwaters are usually between 1 and 10 μ g l⁻¹ (although levels in lakes in Scandinavia tend to be lower than this). In oceans, the chromium concentrations are typically reported to be in the range 0.1–5 μ g l⁻¹ and generally <1 μ g l⁻¹. Naturally occurring chromium is almost always present in the trivalent state [56].

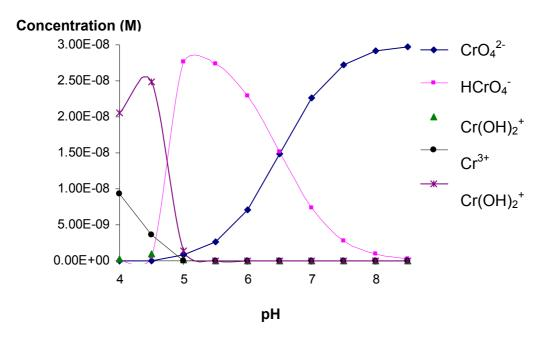
Almost all the hexavalent chromium in the environment arises from human activities. It is derived from the industrial oxidation of mined chromium deposits and possibly from the combustion of fossil fuels, wood, paper, etc. In this oxidation state, chromium is relatively stable in air and pure water, but there is a large body of evidence indicating that Cr(VI) can be reduced to Cr(III) under anaerobic conditions by both biotic and abiotic processes. These include reaction with iron (II), sulfides, organic matter and anaerobic micro-organisms. The reduction is generally favoured by increasing concentration of the reductant and lower pH. Thus, the reduction of Cr(VI) would be expected to occur most rapidly in acidic soils with high iron, sulfide or organic carbon contents. Under such conditions, reduction of Cr(VI) to Cr(III) may be complete within a few hours.

Under aerobic conditions and at higher pH (around 7–8 and above), Cr(VI) appears to be more stable to reduction than at lower pH under anaerobic conditions. Chromium(VI) in surface water appears to be relatively stable under these conditions. The same is also likely to be the case in aerobic sediments and soils, but here Cr(VI) is considered to be relatively mobile. Consequently, it would be expected to migrate to the anaerobic layers where reduction to Cr(III) could occur. Therefore, under aerobic conditions, the rate of reduction of Cr(VI) to Cr(III) may be limited by the rate of transport of the chromium ion to suitable environments for reduction to occur. Under less favourable conditions [e.g. alkaline conditions (pH \sim >8) and/or neutral conditions, where low concentrations of reductants for Cr(VI) exist], the rate of reduction of Cr(VI) to Cr(III) is assumed to be slow, with a half-life of around 1 year. Such conditions are found in seawater, where a pH of around 8 is typical. The relationship between chromium speciation and pH is illustrated in Figure 2.1.

There is an environmental cycle for chromium from rocks and soils to water, biota, air, and back to the soil. However, a substantial amount (estimated at 6.7 x 10⁶ kg per year)

is diverted from this cycle by discharge into streams, and by runoff and dumping into the sea. The ultimate repository is ocean sediment.

Figure 2.1 Relationship between chromium speciation and pH. NB These species are for pe = 12.7 (i.e. oxygenated water) and for total chromium concentration of 3e⁻⁸ M



2.5.1 Bioaccumulation

The estimation methods given in the Technical Guidance Document [152] for determining bioconcentration or bioaccumulation factors for fish, earthworms and uptake in the food chain are not applicable to chromium compounds. The following is a brief synopsis of the conclusions of the EU RAR [56].

The uptake and accumulation of chromium by fish appears to be lower than for other aquatic organisms. Bioconcentration factors (BCFs) of around 1 kg^{-1} have been determined for Cr(VI) using rainbow trout over 22–30 days exposure, with a value of 2.8 l kg⁻¹ being reported in trout muscle for a longer exposure of 180 days [158, 180, 181].

Bioconcentration factor values of 18–90 for rainbow trout exposed for 2 years in a lake polluted with chromates from cooling towers were reported by Janus and Krajnc [182] (as quoted in Braunschweiler [183]).

For the EU RAR [56], a reliable value for the BCF in fish was needed. The available data indicated that the BCF for Cr(VI) in fish is relatively low at around 1 l kg⁻¹. Once in the organism, reduction of Cr(VI) to Cr(III) appears to occur, resulting in an accumulation of total chromium in the organisms to a factor of approximately 100 times the original concentration in water. Uptake of Cr(III) directly from water is likely to be very low due to the limited water solubility and strong adsorption to sediment under most conditions found in the environment.

Thus, the following BCFs were used in the RAR:

To estimate the concentration of Cr(VI) in fish:

 $\frac{[Cr(VI)]_{fish} mg/kg}{[Cr(VI)]_{water} mg l^{-1}} = BCF_{Cr(VI)} = 1 l kg^{-1}$

To estimate the concentration of Cr(III) in fish resulting from uptake and subsequent reduction of Cr(VI):

 $\frac{[Cr(III)]_{fish} mg/kg}{[Cr(VI)]_{water} mg/kg} = BCF_{Cr(VI)-Cr(III)} = 100 I kg^{-1}$

The uptake of chromium by other organisms appears to be higher than seen for fish, although few if any of the experiments distinguish between Cr(VI) and Cr(III). Similar to the situation for fish, it is possible that once taken up by the organism, Cr(VI) is reduced to Cr(III) in the tissues, resulting in a build-up of Cr(III) and hence an overestimate for the true BCF for Cr(VI). BCFs of up to around 9,100 l kg⁻¹ (on a mussel dry weight basis) for Cr(VI) and 2,800 l kg⁻¹ (on a mussel dry weight basis) for Cr(VI) and 2,800 l kg⁻¹ (on a mussel dry weight basis) for Cr(VI) and 2,800 l kg⁻¹ (on a cell dry weight basis) for Cr(VI) and 12,000–130,000 l kg⁻¹ (on a cell dry weight basis) for Cr(III) have been determined. Transfer of chromium via the alga \Rightarrow bivalve and sediment \Rightarrow bivalve food chains appears to be relatively low.

2.6 Effects data and assessment

Data collation followed a tiered approach.

Critical data on freshwater and marine organisms were collected from the existing UK EQS documents [184, 185] as well as from the EU RAR on chromium [56].

Further data published after derivation of the current UK EQS and the EU RAR were obtained from:

- the US Environmental Protection Agency (US EPA) ECOTOX database;²
- Hazardous Substances Data Bank (HSDB®) database of the US National Library of Medicine[79];
- the US EPA Integrated Risk Information System (IRIS);³
- Web of Science[®].⁴

The EU RAR covers the substances listed in Table 2.7.

10 Science Report Proposed EQS for chromium

² <u>http://www.epa.gov/ecotox/</u>

³ http://www.epa.gov/iris/index.html

⁴ <u>http://scientific.thomson.com/products/wos/</u>

CAS Number	Chemical name
1333-82-0	Chromium trioxide
7775-11-3	Sodium chromate
10588-01-9	Sodium dichromate
7789-09-5	Ammonium dichromate
7778-50-9	Potassium dichromate

Table 2.7 Chromium compounds covered by the EU RAR

Data published after the EU RAR and UK EQS were sought for the 13 chemicals listed in Table 2.8.

Table 2.8 Chemicals for which further data were sought

CAS Number	Chemical Name
7440-47-3	Chromium
1333-82-0	Chromium trioxide
13907-47-6	Chromate
7775-11-3	Sodium chromate
10588-01-9	Sodium dichromate
7789-00-6	Potassium chromate
7778-50-9	Potassium dichromate
10049-05-5	Chromous chloride
10025-73-7	Chromic chloride
13548-38-4	Nitric acid, Chromium(III) salt
12680-48-7	Sodium chromate
10101-53-8	Chromium(III) sulfate
7738-94-5	Chromic acid

Toxicity data and other information on the inherent properties of chromium taken from the EU RAR were not subjected to additional quality assessment as these data had already been assessed by the authors of the RAR and by the 'Technical Meeting on Existing Substances', an international advisory forum of experts from EU Member States, industry, and 'green' non-governmental organisations (NGOs). This body was set up to discuss and advise on the risk assessments for existing substances conducted in accordance with Commission Regulation (EC) No. 1488/94.

Validity criteria used in the EU RAR for the evaluation of studies are listed in Table 2.9. Only studies rated 'I', 'II' or 'IIIb' have been used for PNEC derivation.

Data relevant for PNEC derivation, but originating from sources other than the RAR were quality assessed in accordance with the so-called Klimisch Criteria (KC) [87]. The KC has four categories (Table 2.10). Only studies/data assigned to categories 1 or 2 were used for the assessment (see also Annex 1).

Table 2.9 Validity criteria for aquatic toxicity tests used in the EU RAR

Validity marking	Validity criteria
I	The method is, or is very similar to, the current recommended test guidelines. The test is well reported and most important experimental details are given.
II	The method used in essentially similar or compatible with the current recommended test guidelines. The test is well reported but there may be some aspects of the test for which information is not given.
Illa	Insufficient data reported to make a judgement on the validity.
IIIb	Some part of the method deviates significantly from what would normally be expected in the current recommended test guidelines, making the significance of the result difficult to interpret. Examples may be tests carried out at very high or low temperatures, results where effects were seen but the statistical significance is uncertain, or inappropriate concentrations tested.
IV	Result is clearly invalid or not relevant.

Table 2.10 Klimisch Criteria

Code	Category	Description
1	Reliable without restrictions	Refers to studies/data carried out or generated according to internationally accepted testing-guidelines (preferably GLP*) or in which the test parameters documented are based on a specific (national) testing guideline (preferably GLP), or in which all parameters described are closely related/comparable to a guideline method.
2	Reliable with restrictions	Studies or data (mostly not performed according to GLP) in which the test parameters documented do not comply totally with the specific testing guideline, but are sufficient to accept the data or in which investigations are described that cannot be subsumed under a testing guideline, but which are nevertheless well- documented and scientifically acceptable.
3	Not reliable	Studies/data in which there are interferences between the measuring system and the test substance, or in which organisms/test systems were used that are not relevant in relation to exposure, or which were carried out or generated according to a method which is not acceptable, the documentation of which is not sufficient for an assessment and which is not convincing for an expert assessment.
4	Not assignable	Studies or data which do not give sufficient experimental details and which are only listed in short abstracts or secondary literature.

* OECD Principles of Good Laboratory Practice (GLP). See: http://www.oecd.org/department/0,2688,en_2649_34381_1_1_1_1_00.html

All relevant studies with regard to the aquatic toxicity of Cr(VI) compounds are listed in:

- Table 2.11: long-term toxicity data of freshwater species;
- Table 2.12: short-term toxicity data of freshwater species;
- Table 2.16: long-term data of saltwater species;
- Table 2.17: short-term toxicity data of saltwater species.

Studies conducted with Cr(III) compounds and evaluated and considered relevant and reliable in the EU RAR are listed in:

- Table 2.13: studies with fish;
- Table 2.14: invertebrates;
- Table 2.15: algae.

2.6.1 Toxicity to freshwater organisms

Short-term and long-term ecotoxicological data on the effects of trivalent and hexavalent chromium compounds are available for a wide variety of:

- organisms freshwater and marine fish, invertebrates, algae, plants, amphibians;
- life stages juveniles, adults, fry, larvae, tadpoles, eggs, etc.;
- endpoints LC50s, EC50s, no observed effect concentrations (NOECs), lowest observed effect concentrations (LOECs) based on mortality, reproduction, hatching, etc.;
- test conditions.

The results are expressed as the concentrations of Cr(III) or Cr(VI) for ease of comparison between the trivalent or hexavalent compounds. In general, the majority of ecotoxicological information is available for potassium dichromate because it is a reference toxicant.

All relevant studies with regard to the aquatic toxicity of Cr(VI) compounds are listed in Tables 2.11 (long-term toxicity data of freshwater species), 2.12 (acute data of freshwater species). Studies conducted with Cr(III) compounds are listed in Tables 2.14 (studies with fish), 2.15 (invertebrates) and 2.16 (algae).

Diagrammatic representations of the available freshwater data (cumulative distribution functions) for Cr(VI) are presented in Figures 2.2 and 2.3 and, for Cr(III), in Figures 2.4 and 2.5. These diagrams include all data regardless of quality and provide an overview of the spread of the available data. These diagrams are not species sensitivity distributions and have not been used to set the chromium PNECs.

Figure 2.2 Cumulative distribution function of freshwater long-term data (mg l⁻¹) for Cr(VI)

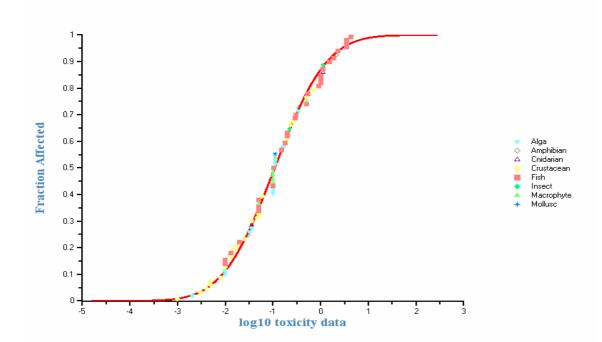
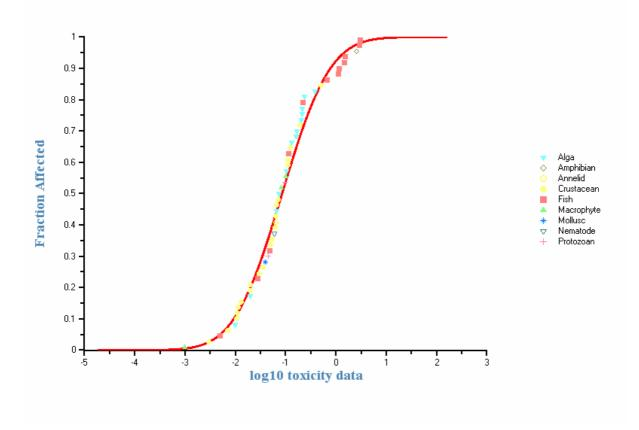


Figure 2.3 Cumulative distribution function of freshwater short-term data (mg l⁻¹) for Cr(VI)



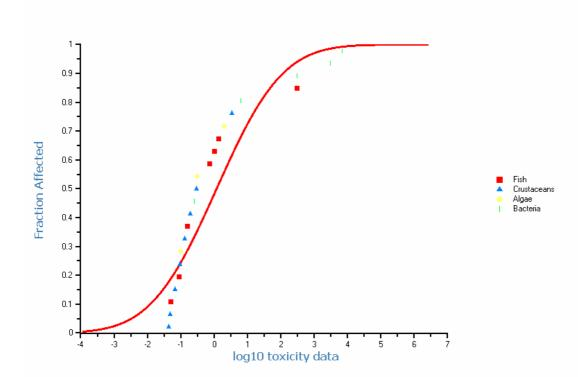
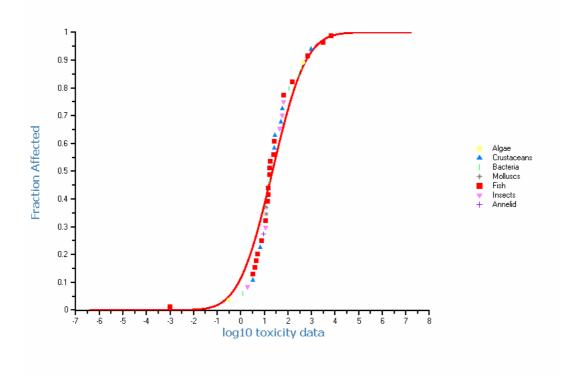


Figure 2.4 Cumulative distribution function of freshwater long-term data (mg l⁻¹) for Cr(III)

Figure 2.5 Cumulative distribution function of freshwater short-term data (mg l⁻¹) for Cr(III)



Test substance		Common name	Taxonomic group	Endpoint	Effect	Test duration	Conc. (mg l⁻¹)	Exposure ¹	Toxicant analysis ²	Comments	Reference/ Source ³
Algae Cr ⁶⁺			1								
Cr ⁶⁺ (Na₂CrO₄)	Chlorella pyrenoidosa	Green alga	Algae	NOEC	Biomass	96 hours	0.100	S	n		[104] EU RAR (II)
Cr ⁶⁺ (Na₂CrO₄)	Chlorella sp. (wild)	Green alga	Algae	NOEC	Biomass	96 hours	0.100	S	n		[104] EU RAR (II)
Cr ⁶⁺ (K ₂ Cr ₂ O ₇)	<i>Chlorella</i> sp.	Green alga	Algae	NOEC	Nitrogen content	44 hours	0.035	S	stock solution only	25°C	[61] KC 3
Cr (K ₂ CrO ₄)	Glaucocystis nostochinearum	Green alga	Algae	NOEC	Carotenoids/ protein content/ nitrase reduction	7 days	0.010	S	n	25°C	[129] KC 3
Cr ⁶⁺ (K ₂ Cr ₂ O ₇)		Blue-green alga	Algae	NOEC	Growth rate log phase	96 hours	0.350	S	n	23°C	[142] EU RAR (II)
Cr ⁶⁺ (Na ₂ Cr ₂ O ₇) Cr ⁶⁺		Blue-green alga	Algae	NOEC	Biomass	8 days	0.002	S	n	рН 7	[26] EU RAR (IIIb)
Cr ⁶⁺ (K ₂ Cr ₂ O ₇)		Blue-green alga	Algae	EC50	Chlorophyll	7 days	0.211			pH 8.1–8.3	[73] ECOTOX database
Cr ⁶⁺ (K ₂ Cr ₂ O ₇)	Scenedesmus pannonicus	Green alga	Algae	NOEC	Biomass log phase	96 hours	0.110	s	n	23°C	[142] EU RAR (II)
(K ₂ Cr ₂ O ₇) Cr ⁶⁺ (K ₂ Cr ₂ O ₇) Cr ⁶⁺	Scenedesmus subspicatus	Green alga	Algae	EC10	Biomass log phase	72 hours	0.032	S	n	рН 8; 24°С	[91] EU RAR (I)
Cr ⁶⁺ (K ₂ Cr ₂ O ₇)	Selenastrum capricornutum	Green alga	Algae	EC10	Growth rate log phase	72 hours	0.11	batch	n	pH 8; 25°C; hardness 24 mg l ⁻¹ CaCO ₃	[114] EU RAR (II)
Cr ⁶⁺ (K ₂ Cr ₂ O ₇)	Selenastrum capricornutum	Green alga	Algae	EC10	Growth rate log phase	72 hours	0.01	batch	n	pH 8.1; 24–26°C	[37, 38] EU RAR (II)
Cr ⁶⁺ (K ₂ Cr ₂ O ₇)	Selenastrum capricornutum	Green alga	Algae	NOEC	Biomass	72 hours	0.100			рН 7.3–10.1; 24°С	[39] ECOTOX database KC 4

Table 2.11 Most sensitive long-term aquatic toxicity data for freshwater organisms exposed to Cr(VI)

Test substance	Scientific name	Common name	Taxonomic group	Endpoint	Effect	Test duration	Conc. (mg l ^{⁻1})	Exposure ¹	Toxicant analysis ²	Comments	Reference/ Source ³
Higher plan	its					1	I				1
Cr	Hydrilla verticillata	Hydrilla	Macrophytes		Biomass	21 days	0.050	S	n	pH 6.5; 25°C	[141] ECOTOX database KC 4
Cr ⁶⁺ (K ₂ Cr ₂ O ₇) Cr ⁶⁺	Lemna minor	Duckweed	Macrophytes	NOEC	Growth	7 days	0.11	S	n	25°C	[142] EU RAR (II)
Cr ⁶⁺ (K ₂ Cr ₂ O ₇)	Lemna minor	Duckweed	Macrophytes	LOEC	Growth inhibition	14 days	0.100	SS	stock solution only	Tests carried out in nutrient solution	[143] KC 3
Cr (Na₂CrO₄)	Lemna gibba	Duckweed	Macrophytes	NOEC	Growth biomass	8 days	0.100	S		pH 6.9–7.7; 17°C (air)	[147] EU RAR (IIIb
Cr ⁶⁺ (K ₂ Cr ₂ O ₇)	Lemna gibba	Duckweed	Macrophytes	NOEC	Growth inhibition	14 days	0. 100	SS	stock solution only	Tests carried out in nutrient solution	[143] KC 3
Cr (Na₂CrO₄)	Spirodela polyrhiza	Large duckweed	Macrophytes	NOEC	Growth	8 days	0.100	S		pH 6.9–7.7; 17°C (air)	[147] EU RAR (IIIb
Cr (Na ₂ CrO ₄)	Spirodela punctata	Duckweed	Macrophytes	NOEC	Growth	8 days	0.500			pH 6.9–7.7; 17°C (air)	[147] EU RAR (IIIb
nvertebrate	es	L	1		1						· · · ·
Cr ⁶⁺ (K ₂ Cr ₂ O ₇)		Isopod	Crustaceans	LC50	Mortality	10 days	0.51	f	У	pH 7.6–8.4; 12°C	[186] KC 3
Cr ⁶⁺ (K ₂ Cr ₂ O ₇)	Ceriodaphnia dubia	Water flea	Crustaceans	NOEC	Reproduction	7 days	0.0047		У	Geometric mean of 18 ring tests	[46] EU RAR (II)
Cr ⁶⁺ (K ₂ Cr ₂ O ₇)	Ceriodaphnia dubia	Water flea	Crustaceans	NOEC	Survival	7 days	0.0084		У	Geometric mean of 18 ring tests	[46] EU RAR (II)
Cr ⁶⁺	Ceriodaphnia dubia	Water flea	Crustaceans	IC50	Reproduction	7 days	0.013	SS	У	5	[46] EU RAR (II)
(K ₂ Cr ₂ O ₇) Cr ⁶⁺ (K ₂ Cr ₂ O ₇)		Water flea	Crustaceans	NOEC	Reproduction	14 days	0.050	SS	n	pH 7.9; 20°C; hardness 250 mg l ^{⁻1} CaCO ₃	[75] EU RAR (II)
Cr ⁶⁺ (K ₂ Cr ₂ O ₇)	Daphnia magna	Water flea	Crustaceans	NOEC	Mortality/ reproduction	21 days	0.018	SS	У	pH 8; 25°C; hardness 16 mg l ^{⁻1} CaCO₃	[93] EU RAR (I)
Cr ⁶⁺ (K₂Cr₂O ₇)	Daphnia magna	Water flea	Crustaceans	NOEC	Mortality/ reproduction	21 days	0.035	SS	n	19°C	[142] EU RAR (II)

Test substance	Scientific name	Common name	Taxonomic group	Endpoint	Effect	Test duration		Exposure ¹	Toxicant analysis ²	Comments	Reference/ Source ³
Cr ⁶⁺ (K ₂ Cr ₂ O ₇)	Daphnia magna	Water flea	Crustaceans	NOEC	Growth	21 days	0.060	SS	У	pH 8.1; hardness 225 mg l ⁻¹ CaCO ₃	[166] EU RAR (II)
Cr ⁶⁺ (K ₂ Cr ₂ O ₇)	Daphnia magna	Water flea	Crustaceans	NOEC	Reproduction	14 days	0.025	SS	n	pH 7.9; 20°C; hardness 250 mg l ^{⁻1} CaCO ₃	[75] EU RAR (II)
Total Cr (Na ₂ Cr ₂ O ₇)	Daphnia magna	Water flea	Crustaceans	NOEC	Reproduction/ growth	21 days	0.0125	SS	n	20°C; ASTM hard water	[49] KC 2
Cr ⁶⁺ (K ₂ Cr ₂ O ₇)	Daphnia magna	Water flea	Crustaceans	NOEC	Survival/ growth/ reproduction	63 days	0.0035	SS	stock solution only	pH 7.7; 20°C; hardness 200 mg l ^{⁻1} CaCO₃	[66] KC 2
Cr ⁶⁺	Daphnia magna	Water flea	Crustaceans	NOEC	Survival	14 days	0.015	S	n	pH 8; 23°C; hardness 240 mg l ⁻¹ CaCO ₃	[52] EU RAR (IIIb)
Cr (Na₂Cr₂O ₇)	Daphnia magna	Water flea	Crustaceans	NOEC	Reproduction	14 days	0.0005	S	n	pH 8; 23°C; hardness 240 mg I^{-1} CaCO ₃	[52] EU RAR (II)
Cr ⁶⁺ (NaCrO₄)	Daphnia magna	Water flea	Crustaceans	NOEC	Survival/ reproduction	28 days	<0.010	SS	У	pH 8–8.5; 21°C	[153] EU RAR (IV)
Cr ⁶⁺ (Na ₂ Cr ₂ O ₇)	Daphnia magna	Water flea	Crustaceans	MATC	Reproduction	14 days	0.0025	f	У	pH 7.3–7.4; 25°C; hardness 45 mg I^1 CaCO ₃	[108] ECOTOX database KC 4
Cr	Daphnia magna	Water flea	Crustaceans	LC100	Mortality	21 days	0.005	S	n	pH 7.6–7.8; 21°C; hardness 63.3– 66.5 mg l ⁻¹ CaCO ₃	[110] ECOTOX
Cr ⁶⁺ Cr	Daphnia magna	Water flea	Crustaceans	LC50	Mortality	7 days	0.0113	f	n	pH 7.2–7.4; 25°C; hardness 45 mg Γ^1 CaCO ₃	[109] [185]
Cr ⁶⁺ (K ₂ Cr ₂ O ₇)	Moina macrocopa	Water flea	Crustaceans	LT50	Mortality	9.43 days	0.020	S	n	рН 6.5–7; 24– 27°С	[176] ECOTOX database
Cr ⁶⁺ (K ₂ Cr ₂ O ₇)	Gammarus fossarum	Amphipod	Crustaceans	LC50	Mortality	10 days		f	У	рН 7.6–8.4; 12°С	[186] KC 3
Cr ⁶⁺ (K ₂ Cr ₂ O ₇)	Mesocyclops pehpeiensis	Copepod	Crustaceans	EC50	Larval development	9 days	0.268	SS	n	25°C	[175] KC 2

Test substance		Common name	Taxonomic group	Endpoint	Effect	Test duration	Conc. (mg l ^{⁻1})	Exposure ¹	Toxicant analysis ²	Comments	Reference/ Source ³
Cr ⁶⁺ (K₂Cr₂O ₇)	Niphargus rhenorhodanensis	Amphipod	Crustaceans	LC50	Mortality	10 days	0.23	f	У	pH 7.6–8.4; 12°C	[186] KC 3
Cr ⁶⁺ (K ₂ Cr ₂ O ₇)	Culex pipiens	Mosquito	Insects	NOEC	Survival/ growth 1st instar	25 days	1.1	SS	n	27°C	[142] EU RAR (II)
Cr ⁶⁺ (K ₂ Cr ₂ O ₇)	Heptagenia sulphurea	Mayfly	Insects	LC50	Mortality	10 days	0.22	f	У	рН 7.6–8.4; 12°С	[186] KC 3
Cr ⁶⁺ (K ₂ Cr ₂ O ₇)	Hydra littoralis		Coelenterates	Threshold	Reproduction	11 days	0.035	SS		pH 8.15	[45] EU RAR (II)
Cr ⁶⁺ (K ₂ Cr ₂ O ₇)	Hydra oligactis		Coelenterates	NOEC	Growth rate	21 days	1.100	SS	n	18°C	[142] EU RAR (II)
Cr ⁶⁺ (K ₂ Cr ₂ O ₇)	Lymnaea stagnalis	Snail	Molluscs	NOEC	Reproduction budless	40 days	0.110	SS	n	20°C	[142] EU RAR (II)
	(fish and amphibi	ans)									
Cr ⁶⁺ (Na ₂ Cr ₂ O ₇)		White sucker	Fish	NOEC	Growth eggs/fry	60 days	0.29	f	У	pH 6.9–7.2; 17°C; hardness 38.5 mg l ⁻¹ CaCO ₃	[137] EU RAR (II)
Cr ⁶⁺ (K ₂ Cr ₂ O ₇)	Cyprinus carpio	Carp	Fish	LC100	Mortality adult	42 days	1.00	f	У	pH 7.8; 15.5°C; hardness 206.9 mg l ⁻¹ CaCO ₃	[118] KC 4
Cr ⁶⁺ (Na ₂ Cr ₂ O ₇)	Esox lucius	Northern pike	Fish	NOEC	Mortality Eggs/fry	20 days	0.538	f	У	pH 6.7–7; 17°C; hardness 37.8 mg l ⁻¹ CaCO ₃	[137] EU RAR (IIIb)
Cr ⁶⁺ (Na ₂ Cr ₂ O ₇)	Ictalurus punctatus	Channel catfish	Fish	NOEC	Growth eggs/fry	30 days	0.15	f	У	pH 7.9–8.1; 22°C; hardness 36.2 mg l ⁻¹ CaCO ₃	[137] EU RAR (II)
Cr ⁶⁺ (K ₂ Cr ₂ O ₇)	Ictalurus punctatus	Channel catfish	Fish	LC50	Mortality 4 weeks	30 days	1.5	S	У	pH 7–7.4; 23– 26°C; hardness ⁴ 88–108 mEq l ^{⁻1}	[64]
Cr ⁶⁺ (K ₂ Cr ₂ O ₇)	Nuria danrica	Channelfish	Fish	LC50	Mortality adult	20 days	0.304	S	n	pH 6.1–6.3; hardness 4–5 mg l ⁻¹ CaCO ₃	[2] ECOTOX database, [185] KC 4

Test substance	Scientific name	Common name	Taxonomic group	Endpoint	Effect	Test duration	Conc. (mg l ^{⁻1})	Exposure ¹	Toxicant analysis ²	Comments	Reference/ Source ³
Cr ⁶⁺ (Na ₂ Cr ₂ O ₇)	Oncorhynchus mykiss	Rainbow trout	Fish	NOEC	Growth eggs/fry	60 days	0.051	f	У	pH 6.7–7; 10°C; hardness 33.4 mg l ^{⁻1} CaCO ₃	[137] EU RAR (II)
Cr ⁶⁺ (Na ₂ Cr ₂ O ₇)	Oncorhynchus mykiss	Rainbow trout	Fish	NOEC	Growth Alevin- juvenile	8 months	0.10	f	У	pH 7.8; 7–15°C; hardness 42 mg l ^{⁻1} CaCO₃	[17] EU RAR (II)
Cr ⁶⁺ (Na₂Cr₂O ₇)	Oncorhynchus mykiss	Rainbow trout	Fish	NOEC LOEC	Growth fry	110 days	0.013 0.020	f	У	pH 7.6–8.2; 13– 19°C; hardness 70 mg l ⁻¹ CaCO ₃	[117] ECOTOX database KC 4
Cr ⁶⁺ (Na ₂ Cr ₂ O ₄)	Oncorhynchus mykiss	Rainbow trout	Fish	NOEC	Mortality eyed eggs	244 days	0.020	f	У	pH 6.5–7.8; 12°C; hardness 80 mg Γ^1 CaCO ₃	[164, 165] EU RAR (IIIb)
Cr ⁶⁺ (CrO ₃)	Oncorhynchus mykiss	Rainbow trout	Fish	LC50	Mortality embryo-larval	28 days	0.180	SS	У	pH 7.2–7.8; 12– 13°C; hardness 104 mg l ⁻¹ CaCO ₃	[19, 20] EU RAR (II)
Cr ⁶⁺ (K ₂ Cr ₂ O ₇)	Oncorhynchus mykiss	Rainbow trout	Fish		Biochemical alterations in liver – adults	180 days	0.200	f	У	pH 7.4; 15°C; hardness 320 mg l ^{⁻1} CaCO ₃	[12] KC 4
Cr ⁶⁺ (Na₂Cr₂O ₇)	Oncorhynchus tshawytscha	Chinook salmon	Fish	NOEC LOEC	Growth egg	7 months	0.010 0.016	f	У	pH 7.6–8.2; 3.5– 13.5°C; hardness 70 mg l ⁻¹ CaCO ₃	[117] ECOTOX database KC 4
Cr ⁶⁺ (K ₂ Cr ₂ O ₇)	Oryzias latipes	Medaka	Fish	NOEC	Mortality Embryo/ Iarvae	40 days	3.5	SS	n	23°C	[142] EU RAR (II)
Cr ⁶⁺ (Na ₂ Cr ₂ O ₇)	Pimephales promelas	Fathead minnow	Fish	NOEC	Growth Iarvae	30 days	0.050	f	У	pH 7.8; 25°C; hardness 220 mg l ^{⁻1} CaCO ₃	[27] EU RAR (II)
Cr ⁶⁺ (K₂Cr₂O ₇)	Pimephales promelas	Fathead minnow	Fish	NOEC	Growth Iarvae	7 days	1.10			Median of results of ring test	[47] EU RAR (II)
Cr ⁶⁺ (Na₂Cr₂O ₇)	Pimephales promelas	Fathead minnow	Fish	LOEC	Growth Iarvae	28 days		f	У	pH 8.17; 25°C	[15] KC 4
Cr ⁶⁺ (K ₂ Cr ₂ O ₇)	Pimephales promelas	Fathead minnow	Fish	NOEC	Survival 4-week juvenile	412 days	1.0	f	у	pH 7.5–8.2; 13– 27°C; hardness 209 mg l ⁻¹ CaCO ₃	[123] EU RAR (II)

Test substance	Scientific name	Common name	Taxonomic group	Endpoint	Effect	Test duration	Conc. (mg l ^{⁻1})	Exposure ¹	Toxicant analysis ²	Comments	Reference/ Source ³
Cr ⁶⁺ (Na₂Cr₂O ₇)	Pimephales promelas	Fathead minnow	Fish	MATC	Mortality/ Reproduction 30 days/0.15 g	32 days	2.27	f	У	pH 7.4; 25°C; hardness 43.9 mg l ⁻¹ CaCO ₃	[146] [185] KC 4
Cr ⁶⁺ (Na ₂ Cr ₂ O ₇)	Pimephales promelas	Fathead minnow	Fish	LC50	Mortality juvenile	30 days	4.36	f	У	pH 7.8; 25°C; hardness 220 mg l ^{⁻1} CaCO₃	[27] EU RAR (II)
Cr ⁶⁺ (K ₂ Cr ₂ O ₇)	Pimephales promelas	Fathead minnow	Fish	LC50	Mortality 3–14 days	30 days	0.900	S	У	pH 7–7.4; 23– 26°C; hardness ⁴ 88–108 mEq l ^{⁻1}	[64] KC 2
Cr ⁶⁺ (K ₂ Cr ₂ O ₇)	Poecilia reticulata	Guppy	Fish	NOEC	Mortality 3–4 weeks	28 days	3.5	SS	n	23°C	[142] EU RAR (II)
Cr ⁶⁺ (Na ₂ Cr ₂ O ₇)	Salmo salar	Atlantic salmon	Fish	MATC	Mortality eyed egg swim-up fry	113 days	0.010	SS	n	pH 6.3; 3–10°C; hardness 11 mg l ⁻¹ CaCO ₃	[68]
Cr ⁶⁺ (K ₂ Cr ₂ O ₇)	Salmo trutta	Brown trout	Fish	NR	Reduction body weight >1 year	266 days	1.01	f	У	pH 7.8; 15.5°C; hardness 207 mg l ^{⁻1} CaCO ₃	[118] [185] KC 4
Cr ⁶⁺ (Na ₂ Cr ₂ O ₇)	Salvelinus fontinalis	Brook trout	Fish	NOEC	Growth	8 months	0.01	f	У	pH 7–8; 7–15°C; hardness 45 mg l ⁻¹ CaCO ₃	[17] EU RAR (II) KC 2
Cr ⁶⁺ (Na ₂ Cr ₂ O ₇)	Salvelinus namaycush	Lake trout	Fish	NOEC	Growth eggs/fry	60 days	0.105	f	У	pH 6.8–7.1; 10°C; hardness 34 mg l ⁻¹ CaCO ₃	[137] EU RAR (II)
Cr ⁶⁺ (K ₂ Cr ₂ O ₇)	Wallago attu	Wallago	Fish	NOEC	Mortality	35 days	0.500	S	n		[3] KC 4
Cr^{6^+} (K ₂ Cr ₂ O ₇)	Xenopus laevis	Clawed toad	Amphibians	NOEC	Mortality tadpole <2 days	100 days	0.350	SS	n	20°C	[142] EU RAR (II)

¹ Exposure: s = static; ss = semi-static; f = flow-through. ² Toxicant analysis: y = measured; n = not measured. ³ Descriptions of the Validity Criteria used in the EU RAR and shown here in parenthesis and Klimisch Criteria (KC) used to quality assess other data are given in Tables 2.9 and 2.10, respectively. ⁴ Where 100 mg l⁻¹ Ca = 4.99 mEq l⁻¹.

NOEC = no observed effect concentration; LOEC = lowest observed effect concentration; MATC = maximum allowable toxicant concentration

ECx = concentration effective against X% of the organisms tested; LCx = concentration lethal to X% of the organisms tested

IC50 = concentration at which the population effect of the organisms tested is inhibited by 50%

LT50 = exposure time at which the test concentration is lethal to 50% of the organisms tested

NR = not reported

Test substance	Scientific name	Common name	Taxonomic group	Endpoint	Effect	Test duration	Conc. (mg l ⁻¹) ¹	Exposure ²	Toxicant analysis ³	Comments	Reference/ Source⁴
Algae and r	nicrobes	•	•		•			•		•	
Cr ⁶⁺ (K ₂ Cr ₂ O ₇)	Anacystis	Blue-green alga	Algae	EC50	Growth	96 hours	0.389	S	n	рН 7.8; 23°С	[4] ECOTOX database
Cr ⁶⁺ (K ₂ Cr ₂ O ₇)	Chlorella vulgaris	Green alga	Algae	EC50	Abundance	72 hours 96 hours	0.120 0.160	SS	n	20°C	[57] ECOTOX database
Cr ⁶⁺ (K ₂ Cr ₂ O ₇)	Drepanomonas revoluta		Protozoans	LC50	Mortality	24 hours	0.046	S	n	рН 7.3; 20°С	[97] ECOTOX database
Cr ⁶⁺ (K ₂ Cr ₂ O ₇)	Euglena gracilis	Flagellate	Algae	IC50	Cellular proliferation	96 hours	0.166	S	У	24°C	[134] KC 2
Cr ⁶⁺ (K ₂ Cr ₂ O ₇)	Nitzschia linearis	Diatom	Algae	EC50	Biomass	5 days	0.208	S	n	Soft water	[122] EU RAR (IIIa)
Cr ⁶⁺ (K ₂ Cr ₂ O ₇)	Selenastrum capricornutum	Green alga	Algae	EC50	Population change	72 hours	<u>0.0657</u>	SS		24°C	[128] ECOTOX database
Cr ⁶⁺ (K ₂ Cr ₂ O ₇)	Selenastrum capricornutum	Green alga	Algae	EC50	Population growth	72 hours	<u>0.0743</u>	SS	n	24°C	[16] ECOTOX database
Cr ⁶⁺ (K ₂ Cr ₂ O ₇)	Selenastrum capricornutum	Green alga	Algae	EC50	Growth rate log phase	72 hours	0.233	batch	n	рН 8.1; 24–26°С	[37, 38] EU RAR (II)
Cr ^{ö⁺} (K₂Cr₂O ₇)	Selenastrum capricornutum	Green alga	Algae	EC50	Growth	72 hours	0.104			Geometric mean	
Cr ⁶⁺ (K ₂ Cr ₂ O ₇)	Selenastrum capricornutum	Green alga	Algae	EC50	Population growth	96 hours	0.170	S	n	24°C	[76] ECOTOX database
Cr ⁶⁺ (K ₂ Cr ₂ O ₇)	Selenastrum capricornutum	Green alga	Algae	EC50	Biomass	96 hours	0.217		У	pH 5.6–8.9	[187] EU RAR (II)
Cr ⁶⁺ (Cr)	Selenastrum capricornutum	Green alga	Algae	NOEC	Carbon uptake	4 hours	0.020	S	n		[126] [185]
Cr ⁶⁺ (K₂Cr₂O ₇)	Selenastrum subspicatus	Green alga	Algae	EC50	Biomass log phase	72 hours	0.130	S	n	pH 8; 24°C	[91] EU RAR (I)

Table 2.12 Most sensitive short-term aquatic toxicity data for freshwater organisms exposed to Cr(VI)

Test substance	Scientific name	Common name	Taxonomic group	Endpoint		Test duration	Conc. (mg l ⁻¹) ¹	Exposure ²	Toxicant analysis ³	Comments	Reference/ Source⁴
Cr ⁶⁺ (K ₂ Cr ₂ O ₇)	platensis	Blue-green alga	Algae		Photosynthesis	6 hours	0.010	S	n	27°C	[14] KC 3
Higher plan		i	1	1	1	i	I	i .	i	1	
Cr ⁶⁺ (K ₂ CrO ₄)	Hydrilla verticillata	Hydrilla	Macrophytes	NOEC LOEC	Peroxidase activity	5 days	0.001 0.010			рН 6; 25°С	[31] KC 3
Cr ⁶⁺ (K ₂ Cr ₂ O ₇)	Lemna minor	Duckweed	Macrophytes	EC50	Growth	7–10 days	0.080	S	n	pH 8; 25°C; hardness 249.6 mg l⁻¹ CaCO₃	[188] ECOTOX database
Cr ⁶⁺ (K ₂ Cr ₂ O ₇)	Nelumbo lutea	Yellow lotus	Macrophytes	LOEC? <i>P</i> <0.05	Growth	96 hours	0.100			pH 8.2	[59] ECOTOX database
Invertebrat	es								•		•
Cr	Anodonta imbecillis	Mussel	Molluscs	LC50	Mortality	96 hours	0.039	S	n	23°C; hardness 39 mg l ⁻¹ CaCO ₃	[189] ECOTOX database
Cr ⁶⁺ (K ₂ Cr ₂ O ₇)		Round worm	Nematodes	LC50	Mortality	96 hours	0.060	S	n	20°C	[190] ECOTOX database
Сг ^{б+} (K ₂ Cr ₂ O ₇)	Ceriodaphnia dubia	Water flea	Crustaceans	EC50	Immobilisation	24 hours	0.053	S	n	pH 7.9; 20°C; hardness 250 mg l ⁻¹ CaCO ₃	[75] EU RAR (II)
Cr ⁶⁺ (Na ₂ Cr ₂ O ₇)	Ceriodaphnia reticula	Water flea	Crustaceans	EC50	Immobilisation	48 hours	0.195	S	n	pH 8; 23°C; hardness 240 mg Γ^1 CaCO ₃	[52] EU RAR (II)
Cr ^{ö⁺} (K₂Cr₂O ₇)	Ceriodaphnia sp.	Water flea	Crustaceans	EC50	Immobilisation	48 hours	0.030	S	У	Hardness 40–48 mg CaCO ₃ l ⁻¹	[191] EU RAR (II)
Cr^{6+} (K ₂ Cr ₂ O ₇)	Daphnia magna	Water flea	Crustaceans	EC50	Immobilisation	24 hours	0.003	S	n	рН 8; 20°С	[192] EU RAR (IIIa)
Cr ⁶⁺ (K ₂ Cr ₂ O ₇)	Daphnia magna	Water flea	Crustaceans	EC50	Immobilisation	48 hours	<u>0.035</u>	S	У	pH 8.3; 20°C; hardness 240 mg l⁻¹ CaCO₃	[148] EU RAR (II)
Cr ⁶⁺ (Na ₂ Cr ₂ O ₇)	Daphnia magna	Water flea	Crustaceans	EC50	Immobilisation	48 hours	<u>0.112</u>	S	n	pH 8; 23°C; hardness 240 mg l⁻¹ CaCO₃	[52] EU RAR (II)
Cr ⁶⁺ (K ₂ Cr ₂ O ₇)	Daphnia magna	Water flea	Crustaceans	LC50	Mortality	48 hours	<u>0.105</u>	S	У	pH 7.8; hardness 170 mg l ⁻¹ CaCO ₃	[193] KC 2

Test substance	Scientific name	Common name	Taxonomic group	Endpoint	Effect	Test duration	Conc. (mg l ⁻¹) ¹	Exposure ²	Toxicant analysis ³	Comments	Reference/ Source⁴
Cr ⁶⁺ (Na ₂ Cr ₂ O ₇)	Daphnia magna	Water flea	Crustaceans	LC50	Mortality	48 hours	<u>0.011</u>	S	n	23°C	[194] ECOTOX database
Cr ⁶⁺ (Na ₂ Cr ₂ O ₇)	Daphnia magna	Water flea	Crustaceans	LC50	Mortality/ immobilisation	48 hours	0.046			Geometric mean	
Cr ⁶⁺ (NaCrO₄)	Daphnia magna	Water flea	Crustaceans	LC50	Mortality	96 hours	0.050	S	У	рН 8–8.5; 21°С	[153] EU RAR (II)
Cr^{6+} (K ₂ CrO ₄)	Daphnia magna	Water flea	Crustaceans	EC50	Immobilisation	96 hours	0.007	S	У	pH 7.2–8; 20°C; hardness 45.4– 54.6 mg l⁻¹ CaCO₃	[33] EU RAR (Illa)
Cr ⁶⁺ (K ₂ Cr ₂ O ₇)	Daphnia pulex	Water flea	Crustaceans	EC50	Immobilisation	48 hours	<u>0.063</u>	S	У	hardness 40–48 mg l ⁻¹ CaCO ₃	[191] EU RAR (II)
Cr ⁶⁺ (Na₂Cr₂O ₇)	Daphnia pulex	Water flea	Crustaceans	EC50	Immobilisation	48 hours	<u>0.122</u>	S	n	pH 8; 23ºC; hardness 240 mg l ^{⁻1} CaCO₃	[52] EU RAR (II)
Cr ⁶⁺ (Na ₂ Cr ₂ O ₇)	Daphnia pulex	Water flea	Crustaceans	EC50	Immobilisation	48 hours	0.0877			Geometric mean	
Cr ⁶⁺ (K ₂ Cr ₂ O ₇)	Gammarus fasciatus	Amphipod	Crustaceans	LC50	Mortality	96 hours	0.110	S	n	pH 6.5–8.5; 20°C; hardness 130 mg l ⁻¹ CaCO₃	[195] EU RAR (IIIb)
Cr ⁶⁺ (K ₂ Cr ₂ O ₇)	Gammarus pseudolimnaeus	Amphipod	Crustaceans	LC50	Mortality	96 hours	0.067	f	У	hardness 48 mg l ⁻¹ CaCO ₃	[33] EU RAR (IIIa)
Cr ⁶⁺	Gammarus pulex	Amphipod	Crustaceans	LC50	Mortality	96 hours	0.070 0.110	S		pH 7.5–8; 13°C; hardness 88–99 mg I ⁻¹ CaCO ₃ hardness 236–268 mg I ⁻¹ CaCO ₃	[196] [185]
Cr ⁶⁺ (K ₂ Cr ₂ O ₇)	Mesocyclops pehpeiensis	Copepod	Crustaceans	LC50	Mortality	48 hours	0.510	S	n	25°C	[175] KC 2
Cr ⁶⁺ (K ₂ Cr ₂ O ₇)	Moina australiensis	Water flea	Crustaceans	EC50	Immobilisation	48 hours	0.020	S	у	pH 7.8; 23°C; hardness 36 mg l ⁻¹ CaCO ₃	[194] KC 2
Cr ⁶⁺ (K ₂ Cr ₂ O ₇)	Streptocephalus proboscideus	Fairy shrimp	Crustaceans	LC50	Mortality	24 hours	0.061	S		pH 6.4–6.6; 30°C; hardness 8–10 mg l ^{−1} CaCO ₃	[198] ECOTOX database

Test substance	Scientific name	Common name	Taxonomic group	Endpoint		Test duration	Conc. (mg l ⁻¹) ¹	Exposure ²	Toxicant analysis ³	Comments	Reference/ Source⁴
Cr ⁶⁺ (K ₂ Cr ₂ O ₇)	Tubifex tubifex	Bloodworm	Annelids	LC50	Mortality	48 hours	0.063	SS		pH 6.3; 20° C; hardness 0.1 mg I ⁻¹ CaCO ₃	[199] ECOTOX database
Fish											
Fish Cr ^{6⁺} (CrO ₃)	Carassius auratus	Goldfish	Fish	LC50	Mortality embryo-larval	7 days	0.660	SS	У	pH 7.4; 22°C; hardness 195 mg l ^{⁻1} CaCO₃	[19] EU RAR (II)
Cr ⁶⁺ (K ₂ Cr ₂ O ₇)	Lepomis macrochirus	Bluegill	Fish	LC50	Mortality	96 hours	0.113	S	n	Soft water	[32] ECOTOX database
Cr ⁶⁺ (K ₂ Cr ₂ O ₇)	Lepomis macrochirus	Bluegill	Fish	LC50	Mortality	96 hours	0.135	S	n	Hard water	[32] ECOTOX database
Cr ⁶⁺ (CrO ₃)	Micropterus salmoides	Largemouth bass	Fish	LC50	Mortality embryo-larval	8 days	1.17	SS	У	pH 7.2–7.8; 19– 22°C; hardness 93–105 mg l ⁻¹ CaCO ₃	[20] EU RAR (II)
Cr ⁶⁺ (K ₂ Cr ₂ O ₇)	Odonthestes bonariensis	Silverside	Fish	LC50	Mortality	96 hours	1.46	SS	У	pH 7.4; 22°C; hardness 215 mg l ^{⁻1} CaCO ₃	[34] KC 2
Cr ⁶⁺ (Na ₂ Cr ₂ O ₄)	Oncorhynchus mykiss	Rainbow trout	Fish	LC50	Mortality 10–30 g	72 hours	0.220		n	pH 6.9; 12°C; hardness 1.5 mg l ^{⁻1} CaCO₃	[77] ECOTOX database
Cr ⁶⁺ (K ₂ Cr ₂ O ₇)	Oncorhynchus mykiss	Rainbow trout	Fish	LOEC	Avoidance yearling	30 min	0.028	f	У	pH 7.2; 14.5°C; hardness 100 mg l ^{⁻1} CaCO ₃	[10] [185]
Cr ⁶⁺ (K₂Cr₂O ₇)	Oncorhynchus mykiss	Rainbow trout	Fish	-	Reduction in fertilisation	40 min	0.005	S	У	10°C	[18] KC 2
Cr ⁶⁺ (Na ₂ Cr ₂ O ₇)	Pimephales promelas	Fathead minnow	Fish	NOEC	Growth Iarvae	7 days	2.94– 3.19	ss f	n	hardness 44–49 mg l ⁻¹ CaCO ₃	[113] ECOTOX database
Cr ⁶⁺ Cr	Pimephales promelas	Fathead minnow	Fish	NOEC	Growth <24 hours	7 days	3.0	SS	n	pH 8.1–8.3; hardness 175 mg l ^{⁻1} CaCO ₃	[124] [185]
Cr ⁶⁺ (K ₂ Cr ₂ O ₇)	Pimephales promelas	Fathead minnow	Fish	NOEC	Growth (dry wt) Iarvae	7 days	1.5	SS	n	pH 8–8.5; 25° C; hardness 94–184 mg l ⁻¹ CaCO ₃	[125] ECOTOX database

Test substance	Scientific name		Taxonomic group	Endpoint		Test duration	Conc. (mg l ⁻¹) ¹		Toxicant analysis ³	Comments	Reference/ Source⁴
Cr		Common Indian toad	Amphibians	LC50	Mortality tadpole	96 hours	2.52	S	n	pH 8.2; 28°C	[200] ECOTOX database

 ¹ Data used for calculation of a geometric mean are underlined; geometric means are highlighted in bold.
 ² Exposure: s = static; ss = semi-static; f = flow-through.
 ³ Toxicant analysis: y = measured; n = not measured.
 ⁴ Descriptions of the Validity Criteria used in the EU RAR and shown here in parenthesis and Klimisch Criteria (KC) used to quality assess other data are given in Tables 2.9 and 2.10, respectively.

NOEC = no observed effect concentration

LOEC = lowest observed effect concentration

EC50 = concentration effective against 50% of the organisms tested

LC50 = concentration lethal to 50% of the organisms tested

IC50 = concentration at which the population effect of the organisms tested is inhibited by 50%

Table 2.13Most sensitive aquatic toxicity data for fish exposed to Cr(III) (as taken
from the EU RAR)**

Species	Method	Chemical tested	Hardness (mg/l)	Endpoint (mg Cr/l)	Reference
		FISH - freshwater	- short-term (48-96h)	studies	
Anguilla rosttrata (American eel)	S; M	-	55	LC ₅₀ = 13.9	Rehwoldt et al, 1973
Brachydanio rerio	Ν	Dichromium trioxide	-	96h-NOEC >6,840	IUCLID, 1999
(zebra fish)	М	Dichromium trioxide	-	96h-NOEC >0.001*	
Brachydanio rerio (zebra fish)	SS	Chromium hydroxide sulphate	-	96h-NOEC >3,130	IUCLID, 1999
Carassius auratus (goldfish)	S; N	Chromium potassium sulphate	20	96h-LC ₅₀ = 4.1	Pickering and Henderson, 1966
<i>Fundulus diaphanus</i> (banded killifish)	S; M	-	55	LC ₅₀ = 16.9	Rehwoldt et al, 1972
Cyrprinus carpio (common carp)	S; M	-	55	LC ₅₀ = 14.3	Rehwoldt et al, 1972
Lepomis gibbosus (pumpkinseed)	S; M	-	55	LC ₅₀ = 17.0	Rehwoldt et al, 1972
Lepomis macrochirus (bluegill)	S; U	Chromium potassium sulphate	20	96h-LC ₅₀ = 7.46	Pickering and Henderson, 1966
Leuciscus idus (ide)	N	Dichromium trioxide	-	48h-NOEC >684	IUCLID, 1999
Leuciscus idus (ide)		Chromium hydroxide sulphate	-	96h-LC ₅₀ = 157 (effects may have been due to pH changes)	IUCLID, 1999
Marone americana (white perch)	S; M	-	55	LC ₅₀ = 14.4	Rehwoldt et al, 1972
Marone saxatillis (striped bass)	S; M	-	55	LC ₅₀ = 17.7	Rehwoldt et al, 1972
Oncorhynchus mykiss (rainbow trout)	FT; M	Chromic nitrate		LC ₅₀ = 24.1	Hale, 1977
Oncorhynchus mykiss (rainbow trout)	S; N	Chromic chloride	44	LC ₅₀ = 11.2	Bills et al, 1977; Markin, 1982.
Oncorhynchus mykiss (rainbow trout)	FT; M	Chromic nitrate	26	LC ₅₀ = 4.4	Stevens and Chapman, 1984
Pimephales promelas	S; U	Chromium	20	96h-LC ₅₀ = 5.07	Pickering and
(fathead minnow)	innow) potassium sulphate		360	96h-LC ₅₀ = 67.4	Henderson, 1966
Pimephales promelas (fathead minnow)			203	LC ₅₀ = 27-29	Pickering (unpublished)
Poecillia reticulata (guppy)	S; N	Chromium potassium sulphate	20	96h-LC ₅₀ = 3.33	Pickering and Henderson, 1966

Table 2.13 (continued) Most sensitive aquatic toxicity data for fish exposed to
Cr(III) (as taken from the EU RAR)**

_

Species	Method	Chemical tested	Hardness (mg/l)	Endpoint (mg Cr/l)	Reference
FISH - saltwater - short	-term (48-96	h) studies			1
Fundulus heterociltus (mummichog)	S; U	Chromic chloride		LC ₅₀ = 31.5	Dorfman, 1977
FISH - freshwater - long	g-term studie	es			A
Brachydanio rerio (zebra fish)	early life stage	Chromium hydroxide sulphate	-	30d-NOEC >313	IUCLID, 1999
Oncorhynchus	early life	Chromic nitrate	26	NOEC = 0.050	Stevens and
<i>myki</i> ss (rainbow trout)	stage			LOEC =0.157	Chapman, 1984
				MATC = 0.089	
Pimephales promelas	life-cycle	Chromium	203	NOEC = 0.75	Pickering
(fathead minnow)		potassium sulphate		LOEC = 1.4	(unpublished)
				MATC = 1.03	

Note: *effective solubility limit in the test medium

S = static test system

FT = flow-through test system

SS = semi-static test system

N = nominal concentrations

M = measured concentrations

** For details of references, see EU RAR [56].

Table 2.14Most sensitive aquatic toxicity data for invertebrates exposed to Cr(III)
(as taken from the EU RAR)**

Species	Method	Chemical tested	Hardness (mg/l)	Endpoint (mg Cr/l)	Reference
INVERTEBRATES - freshwate	er - short-tern	n (48-96h) studies			
Crustaceans					
Asellus aquaticus (sowbug)	-	Chromic chloride	-	48h-EC ₅₀ = 937	DOSE, 1993
				96h-EC50 = 442	
Crangonyx pseudogracilis	-	Chromic chloride		48h-EC ₅₀ = 388	DOSE, 1993
(amphipod)				96h-EC ₅₀ = 291	
Daphnia magna (water flea)	-	Chromic chloride	-	24h-EC ₅₀ = 111	DOSE, 1993
Daphnia magna (water flea)	S; N	Chromic chloride	-	EC ₅₀ = 1.2	Anderson, 1948
Daphnia magna (water flea)	S; M	Chromic nitrate	52	EC ₅₀ = 16.8	Chapman et al
95.			92	EC ₅₀ = 27.4	(unpublished)
			110	EC ₅₀ = 26.3	
			195	EC ₅₀ = 51.4	
			215	EC ₅₀ = 58.7	
Gammarus sp. (amphipod)	S; M	-	50	EC ₅₀ = 3.2	Rehwoldt et al, 1973
Orconectes limosus (crayfish)	S; M	Chromic chloride	-	EC ₅₀ = 6.6	Boutet and Cheismemartin, 1973
Insects					
Caddis fly (unidentified)	S; M	-	50	EC ₅₀ = 58	Rehwoldt et al, 1973
Chironomus sp. (midge)	S; M	-	50	EC ₅₀ = 11.0	Rehwoldt et al, 1973
Damselfly (unidentified)	S; M	-	50	EC ₅₀ = 43.1	Rehwoldt et al, 1973
<i>Ephemarella subvaris</i> (mayfly)	S; N	Chromic chloride	44	EC ₅₀ = 2.0	Warnick and Bell, 1969
Hydropsyche bettoni (caddis fly)	S; M	Chromic chloride	44	EC ₅₀ = 64.0	Warnick and Bell, 1969
Molluscs					
Amnicola sp. (snail; embryo)	S; M	-	50	EC ₅₀ = 12.4	Rehwoldt et al, 1973
Amnicola sp. (snail; adult)	S; M	-	50	EC ₅₀ = 12.4	Rehwoldt et al, 1973
Annelids					
Neis sp. (worm)	S; M	-	50	EC ₅₀ = 9.3	Rehwoldt et al, 1973
INVERTEBRATES - saltwater	- short-term	(48-96h) studies			
Crassostrea virginica (eastern oyster)	S; U	Chromic chloride		EC ₅₀ = 10.3	Calabrese et al, 1973
Ophtyotrocha diadema (polychaete worm)	S	Chromic chloride	32‰	48h-EC ₅₀ = 100	Parker, 1984

Table 2.14 (continued) Most sensitive aquatic toxicity data for invertebrates
exposed to Cr(III) (as taken from the EU RAR)**

Species	Method	Chemical tested	Hardness (mg/l)	Endpoint (mg Cr/l)	Reference					
INVERTEBRATES - freshwate	r - long-term	ı studies								
Daphnia magna (water flea)	life- cycle	Chromic nitrate	52	NOEC = 0.047 LOEC = 0.093 MATC = 0.066	Chapman et al (unpublished)					
			100	NOEC = 0.129 LOEC = 0.291						
			206	MATC = 0.193 NOEC <0.044*						
Daphnia magna (water flea)	21-day repro.	Chromic chloride		NOEC = 3.4	Kühn et al, 1989; DOSE, 1993					
INVERTEBRATES - saitwater - long-term studies										
Neanthes arenaceodentata (ragworm)	mulit- gen.	Chromic chloride		NOEC >50.4	Oshida et al, 1976 and 1981					

Note: * effects were thought to be due to ingestion of precipitated chromium in particulate matter

S = static test system

FT = flow-through test system

N = nominal concentrations

M = measured concentrations

** For details of references, see EU RAR [56].

Table 2.15Most sensitive aquatic toxicity data for algae exposed to Cr(III) (as
taken from the EU RAR)*

Species	Chemical tested	Method/comment	Endpoint (mg Cr/l)	Reference
ALGAE	·	·		
Chlorella pyrenoidosa	Chromium potassium	Biomass	5d-NOEC >2	Meisch and
	sulphate	Cell no.	5d-NOEC 0.1	Schmitt-Beckmann, 1979
Selenastrum capricornutum	Chromic chloride	Biomass	96h-EC ₅₀ = 0.32	Greene et al, 1988
Scenedesmus subspicatus	Chromium hydroxide sulphate	Oxygen production inhibition	24h-NOEC > 0.313	IUCLID, 1999
BAÇTERIA				
Activated sludge	Chromium hydroxide sulphate	ISO 8192 - Inhibition of oxygen consumption	3h-NOEC >3,130	IUCLID, 1999
Azobacter vinelandii (soil bacterium)	Chromic chloride	Growth inhibition over 4 days	LOEC/NOEC ~ 0.26	Ueda et al, 1988
<i>Fusarium oxysporum</i> (soil fungus)	Chromic chloride	Growth inhibition over 27 hours	NOEC > 6.5	Ueda et al, 1988
Pseudomonas fluorescens	Dichromium trioxide		24h-NOEC >6,840	IUCLID, 1999
Pseudomonas fluorescens	Chromium hydroxide sulphate		24h-NOEC >313	IUCLID, 1999

Note: see Appendix VII for data on toxicity of chromium (III) to soil processes.

The toxicity data included in the tables have been largely taken from existing reviews. * For details of references, see EU RAR [56].

2.6.2 Toxicity to saltwater organisms

Chromium(VI)

Long-term aquatic toxicity data of saltwater organisms are presented in Table 2.16. Aquatic invertebrates such as the blue mussel (*Mytilus edulis*, 12-week NOEC_{growth} 4–6 μ g l⁻¹) or the polychaete worm *Nereis arenaceodentata* (2-week NOEC_{mortality} 6 μ g l⁻¹) and the yellow rock crab (*Cancer anthonyi*, 12-week LOEC_{mortality}, hatching 10 μ g l⁻¹) appear to be the most sensitive organisms. Some algae species may be equally sensitive, whereas the available (sub-chronic) studies with fish indicate a lower sensitivity of this group.

Short-term toxicity data of marine biota are presented in Table 2.17. Data on the effects of hexavalent chromium compounds are available for saltwater algae, crustaceans, fish and echinoderms.

Diagrammatic representations of the available saltwater data (cumulative distribution functions) for Cr(VI) are presented in Figures 2.6 and 2.7. These diagrams include all data regardless of quality and provide an overview of the spread of the available data. These diagrams are not species sensitivity distributions and have not been used to set the chromium PNECs.

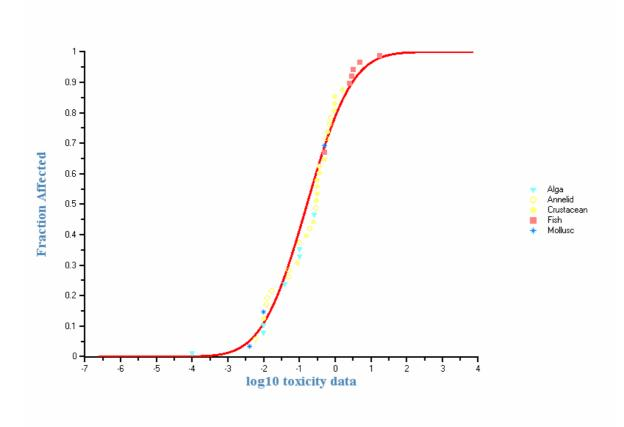


Figure 2.6 Cumulative distribution function of saltwater long-term data (mg l⁻¹) for Cr(VI)

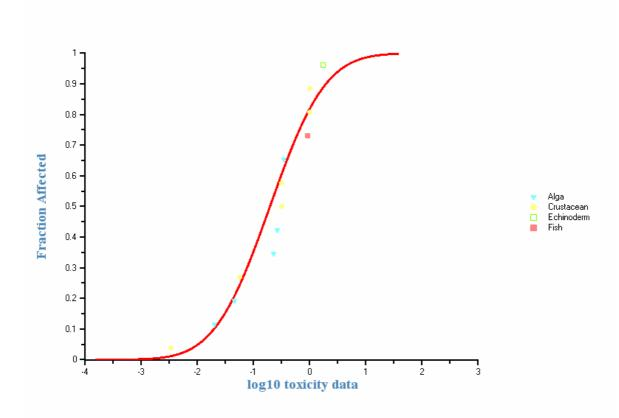


Figure 2.7 Cumulative distribution function of saltwater short-term data (mg l⁻¹) for Cr(VI)

Chromium(III)

There is only one multi-generation NOEC of >50 mg l⁻¹ for the polychaete worm *Neanthes arenaceodentata* and some acute studies for other marine invertebrates and fish available (see Tables 2.13–2.15). This database is deemed insufficient to derive PNECs for saltwater bodies.

Test substance	Scientific name	Common name	Taxonomic group	Endpoint	Effect	Test duration	Conc. (mg l⁻¹)	Expo- sure ¹	Toxicant analysis ²	Comments	Reference/ Source ³
Algae							1				1
Algae Cr ⁶⁺ (K₂CrO₄)	Champia parvula	Red seaweed	Algae	NOEC	Reproduction	48 hours	0.0001 0.010	S	n	pH 7.7–8.2; 22°C; salinity 27–31 ppt	[85] KC 4
Cr	Glenodinium halli	Dinoflagellate			Population decreasing	8–14 days	0.010	f	n	28°C; salinity 28 ppt	[174] ECOTOX database
Cr ⁶⁺ (K ₂ Cr ₂ O ₇)	Gracilaria tenuistipitata	Red algae	Algae	NOEC	Population growth	96 hours	0.040	S	n	pH 8; 25°C; salinity 6 ppt	[72] ECOTOX database
Cr ⁶⁺ (K ₂ Cr ₂ O ₇)	Gracilaria tenuistipitata	Red algae	Algae	NOEC	Population growth	96 hours	0.260	S	n	pH 8; 25°C; salinity 17 ppt	[72] ECOTOX database
Cr ⁶⁺ (K ₂ Cr ₂ O ₇)	Skeletonema costatum	Diatom	Algae	MATC	Biomass	96 hours	0.100	SS	n	Salinity 30 pp	[106] ECOTOX database
Cr ⁶⁺ (Na ₂ Cr ₂ O ₇)	Thalassiosira pseudonana	Diatom	Algae	NOEC	Growth inhibition	15 days	0.100	S	n	20°C; salinity 4–32.5 ppt	[60] EU RAR (IIIb)
Cr	Thalassiosira pseudonana	Diatom	Algae	LOEC	Population growth	48 hours	0.010	S	n	28°C; salinity 14 ppt	[174] ECOTOX database
Invertebrate	es					1	I				
Cr ⁶⁺ (CrO ₃)	Capitella capitata	Polychaete worm	Annelids	LC50	Mortality adult	28 days	0.280	S	n	рН 7.8	[133] EU RAR (II)
Cr ⁶⁺ (CrO ₃)	Ctenodrilus serratus	Polychaete worm	Annelids	LOEC	Reproduction adult	21 days	0.050	S	n	pH 7.8 (~25% reduction)	[132] EU RAR (II)
Cr ⁶⁺ (K ₂ CrO ₄)	Dinophilus gyrociliatus	Polychaete	Annelids	NOEC	Reproduction	7 days	0.100	S	У	pH 7.7–8.2; 20°C; salinity 25 ppt	[85] [185]
Cr ⁶⁺ (CrO ₃)	Neanthes arenaceodentata	Polychaete worm	Annelids	LC50	Mortality adult	28 days	0.55		n	pH 7.8	[133] EU RAR (II)
Cr ⁶⁺ (K ₂ Cr ₂ O ₇)	Nereis arenaceodentata	Polychaete worm	Annelids	ET50	Reproduction	123 days	0.050	SS	n	pH 7.5–8.3; 20°C; salinity 34 ppt	[121] ECOTOX database

Table 2.16 Most sensitive long-term aquatic toxicity data for saltwater organisms exposed to Cr(VI)

34 Science Report Proposed EQS for chromium

Test substance	Scientific name	Common name	Taxonomic group	Endpoint	Effect	Test duration	Conc. (mg l ^{⁻1})	Expo- sure ¹	Toxicant analysis ²	Comments	Reference/ Source ³
Cr ⁶⁺ (K ₂ Cr ₂ O ₇)	Nereis arenaceodentata	Polychaete worm	Annelids	LC50	Mortality	59 days	0.200	SS	n	pH 7.5–8.3; 20°C; salinity 34 ppt	[121] ECOTOX database
Cr ⁶⁺ (K ₂ Cr ₂ O ₇)	Nereis arenaceodentata	Polychaete worm	Annelids	NOEC	Reproduction F_1 gen.	2 gener- ation life- cycle	0.017	SS	У	pH 7.8–8.4; 20.8°C; salinity 33.6 ppt	[119] EU RAR (II)
Cr ⁶⁺ (K₂Cr₂O ₇)	Nereis arenaceodentata	Polychaete worm	Annelids	NOEC	Reproduction Reduction in no. of progeny 2nd generation	2 gener- ation life- cycle	0.0125	SS	У	pH 7.9; 20°C; salinity 33.6 ppt	[120] EU RAR (II)
Cr ⁶⁺ (CrO ₃)	Nereis arenaceodentata	Polychaete worm	Annelids	NOEC	Mortality	14 days	0.006	S	У	pH 7.8–8; 20°C; salinity 35.5 ppt	[103] EU RAR (II)
Cr ⁶⁺ (K ₂ Cr ₂ O ₇)	Nereis arenaceodentata	Polychaete worm	Annelids	LOEC	Reproduction	350 days	<0.012	SS	У	pH 7.8–8; 20°C; salinity 33.5 ppt	[103] EU RAR (II)
Cr ^{6⁺} (K₂Cr₂O ₇)	Nereis diversicolor	·Polychaete worm	Annelids	LC50	Mortality	16 days	0.700	S	n	10°C; salinity 10 ppt	[28] [185]
Cr ⁶⁺ (K ₂ Cr ₂ O ₇)	Acartia tonsa	Copepod	Crustaceans	NOEC	Development	5 days	1.0	SS	n	Salinity 18 pp	[8] ECOTOX database
Cr ⁶⁺ (K ₂ Cr ₂ O ₇)	Allorchestes compressa	Amphipod	Crustaceans	LOEC	Mortality	28 days	0.250	f	У	pH 8; 19°C; salinity 31 ppt	[5] ECOTOX database
Cr ⁶⁺ (K ₂ Cr ₂ O ₇)	Americamysis bahia	Opossum shrimp	Crustaceans	NOEC	Reproduction	7 days	0.320	SS	n	25°C; salinity 25 ppt	[65] ECOTOX database
Cr ⁶⁺ (K₂CrO₄)	Americamysis bahia	Opossum shrimp	Crustaceans	NOEC	Growth	7 days	0.600	SS	У	pH 7.7–8.2; 26°C; salinity 27–31 ppt	[85] ECOTOX database
Cr ⁶⁺ (NaCrO₄)	Callinectes sapidus	Blue crab	Crustaceans	EC50	Development	40 days	0.93		n	25°C; salinity 30 ppt	[23] EU RAR (IIIb)
Cr ⁶⁺ (K ₂ Cr ₂ O ₇)	Cancer anthonyi	Yellow rock crab	Crustaceans	LOEC	Mortality/ hatching success	7 days	0.01	SS	у	pH 7.8; 20°C; salinity 34 ppt	[95]

Test substance	Scientific name	Common name	Taxonomic group	Endpoint	Effect		Conc. (mg l ⁻¹)	Expo- sure ¹	Toxicant analysis ²		Reference/ Source ³
Cr ⁶⁺ (K ₂ Cr ₂ O ₇)	Mysidopsis bahia	Mysid shrimp	Crustaceans	NOEC	Reproduction brood size	38 days	0.088	f	У	pH 7.8–8.2; 20–25°C; salinity 30 ppt	[94] EU RAR (II)
Cr ⁶⁺ (NaCrO₄)	Neomysis integer	Shrimp	Crustaceans	NOEC	Mortality	14 days	0.156	SS	n	pH 8.4; 20°C; salinity 3.3 ppt	[163] EU RAR (IIIb)
Cr ⁶⁺ (NaCrO₄)	Palaemon elegans	Rockpool prawn	Crustaceans	NOEC	Mortality	38 days	1.56	SS	n	pH 8.4; 17– 20°C; salinity 33 ppt	[163] EU RAR (II)
Cr ⁶⁺ (NaCrO₄)	Palaemonetes pugio	Daggerblade grass shrimp	Crustaceans	LOEC	Histopatho- logical changes	28 days	0.500	SS	n	20°C; salinity 10 ppt	[131] [185]
Cr ⁶⁺ (NaCrO₄)	Palaemonetes varians	Atlantic shrimp	Crustaceans	LOEC	Survival and larval development	30 days	0.312	SS	n	pH 8.4; 20°C; salinity 3.3 ppt	[163] EU RAR (II)
Cr ^{6⁺} (K₂Cr₂O ₇)	Portunus pelagicus	Crab	Crustaceans	MATC	Growth	6 weeks	0.300	SS	n	26°C; salinity 33 ppt	[107] KC 3
Cr ⁶⁺ (NaCrO₄)	Praunus flexuosus	Mysid	Crustaceans	NOEC	Mortality	23 days	1.0	SS	n	pH 8.4; 20°C; salinity 23 ppt	[163]) EU RAR (II)
Cr ⁶⁺ (Na ₂ Cr ₂ O ₄)	harrisii	Mud crab	Crustaceans	NOEC	Survival to 1st crab stage	19 days	0.360	SS	n		[23] EU RAR (II)
Cr ⁶⁺ (NaCrO ₄)	harrisii	Mud crab	Crustaceans	NOEC	Survival Hatch – 1st crab	19 days	0.36	SS	n		[23] EU RAR (II)
Cr ⁶⁺ (K ₂ Cr ₂ O ₇)	Tisbe battagliai	Copepod	Crustaceans	NOEC	Reproduction	8 days	0.320	SS	У	pH 7.7–8.1; 20.5°C; salinity 35 ppt	[80] ECOTOX database
Cr	Crassostrea gigas	Pacific oyster	Molluscs		Growth inhibition	14 days	0.010	S	n		[171] [185]
Cr ^{6⁺} (Na₂Cr₂O ₇)	Mytilus edulis	Mussel	Molluscs	NOEC (unbounded)	Growth		0.004– 0.006	f	У	Salinity 29–32 ppt	[179] KC 3
Cr ⁶⁺ (K ₂ Cr ₂ O ₇)	Monodonta turbinate	Snail	Molluscs	LT50	Mortality	16.8 days	0.500		n		[99] ECOTOX database
Cr ^{6⁺} (NaCrO4)	Monhystera disjuncta	Nematode	Nematodes	LOEC	Reproduction	96 hours	0.750	S	n	17°C; salinity 30 ppt	[168] ECOTOX database

Test substance	Scientific name	Common name	Taxonomic group	Endpoint	Effect	Test duration	Conc. (mg l ⁻¹)	Expo- sure ¹	Toxicant analysis ²	Comments	Reference/ Source ³
Vertebrates	(fish)										
Cr ⁶⁺ (K₂Cr₂O ₇)	Citharichthys stigmaeus	Speckled sanddab	Fish	LC50	Mortality 5 g	21 days	5.0	f	У	pH 7.8–8.4; 12–12.3°C; salinity 33.5 ppt	[103] EU RAR (II)
Cr ⁶⁺ (K ₂ Cr ₂ O ₇)	Cyprinodon variegates	Sheepshead minnow	Fish	NOEC	Growth Iarvae <24 hours	7 days	3.2	SS	n	25°C; salinity 20–30 ppt	[102] ECOTOX database
Cr ⁶⁺ (K₂CrO₄)	Cyprinodon variegates	Sheepshead minnow	Fish	NOEC	Growth larvae <24 hours	7 days	2.5	SS	У	pH 7.7–8.2; 25°C; salinity 27–31 ppt	[85] ECOTOX database
Cr ⁶⁺ (K ₂ Cr ₂ O ₇)	Dicentrarchus Iabrax	Sea bass	Fish		Biochemical changes	15 days	2.84– 14	SS	n	15°C	[135] ECOTOX database
Cr ^{6⁺} (K₂CrO₄)	Oncorhynchus kisutch	Coho salmon	Fish	NOEC	Mortality 106 mm	11 days	17.8	S	n	рН 7.8; 7.2°С	[78] ECOTOX database
Cr ⁶⁺ (K₂Cr₂O ₇)	Pleuronectes platessa	Plaice	Fish		Histopatho- logical changes spleen macrophage	27 days	0.500	SS	n	15°C; salinity 30 ppt	[88] [185]

¹ Exposure: s = static; ss = semi-static; f = flow-through. ² Toxicant analysis: y = measured; n = not measured. ³ Descriptions of the Validity Criteria used in the EU RAR and shown here in parenthesis and Klimisch Criteria (KC) used to quality assess other data are given in Tables 2.9 and 2.10, respectively.

NOEC = no observed effect concentration; LOEC = lowest observed effect concentration; MATC = maximum allowable toxicant concentration

LC50 = concentration lethal to 50% of the organisms tested; EC50 = concentration effective against 50% of the organisms tested

ET50 = exposure time at which the test concentration is effective against 50% of the organisms tested

LT50 = exposure time at which the test concentration is lethal to 50% of the organisms tested

ppt = parts per trillion

Test substance	Scientific name	Common name	Taxonomic group	Endpoint	Effect	Test duration (hours)	Conc. (mg l ⁻¹)		Toxicant analysis ²	Comments	Reference/ source ³
Algae		1	1		1						1
Algae Cr ⁶⁺ (K₂CrO₄)	Cryptophycophyta			EC50	Population growth	72	0.230		n	16°C	[151] ECOTOX database
Cr	Gymnodinium splendens	Dinoflagellate		?	Population decreasing >65%	48	0.020– 0.500	S	n	28°C; salinity 28 ppt	[174] ECOTOX database
Cr ⁶⁺ (K ₂ CrO ₄)	<i>Nitzschia</i> sp.	Diatom	Algae	EC50	Population growth	72	0.260		n	16°C	[151] ECOTOX database
Cr ⁶⁺ (K ₂ Cr ₂ O ₇)	Skeletonema costatum	Diatom	Algae	EC10	Photosynthesis	20	0.046	S	n	pH 8; 15°C; salinity 20‰	[201] EU RAR (IIIb)
Cr	Thalassiosira pseudonana	Diatom	Algae	EC50	Population growth	48	0.350	S	n	28°C; salinity 14 ppt	[174] ECOTOX database
Invertebrat	es			4	•		4			P	4
Cr ⁶⁺ (K₂Cr₂O ₇)	Ampelisca araucana	Amphipod	Crustaceans	LC50	Mortality	48	56.9		n	13°C	[145] ECOTOX database KC 4
Cr ⁶⁺ (K₂Cr₂O ₇)	Artemia franciscana	Brine shrimp	Crustaceans	NOEC	Mortality	24	1.0	S	n	25°C; salinity 35 ppt	[71] KC 2
Cr ⁶⁺ (NaCrO ₄)	Callinectes sapidus	Blue crab	Crustaceans	LC50	Mortality	96	0.320	SS	n	25°C; salinity 30 ppt	[23] EU RAR (IIIb)
Cr ⁶⁺ (K₂Cr₂O ₇)	Paracentrotus lividus	Sea urchin	Echinoderms	NOEC	Embryo development	48	1.7 (0.78– 3.85)	S	n	18°C; salinity 36‰; geometric mean (<i>n</i> = 11)	[101] KC 2
Cr ⁶⁺ (K ₂ Cr ₂ O ₇)	Penaeus chinensis	Fleshy prawn	Crustaceans	LC50	Mortality	96	0.0034		n		[36]) ECOTOX database

Table 2.17 Most sensitive short-term aquatic toxicity data for saltwater organisms exposed to Cr(VI)

Test substance		Common name	Taxonomic group	Endpoint		Test duration (hours)	1.		Toxicant analysis ²		Reference/ source ³
Cr	Penaeus indicus	Indian prawn	Crustaceans	LC50	Mortality	48	1.010		n		[67] ECOTOX database
$(K_2Cr_2O_7)$	Portunus pelagicus	Crab	Crustaceans	MATC	Moult inhibition Z1–Z2	72	0.320	SS		26°C; salinity 33 ppt	[107] KC 3
Fish Cr ³⁺ (CrCl ₃)	Cynoglossus joyneri	Red tongue sole	Fish	LC50	Mortality larvae	72	0.900	S	n		[44] ECOTOX database

¹ Exposure: s = static; ss = semi-static. ² Toxicant analysis: n = not measured. ³ Descriptions of the Validity Criteria used in the EU RAR and shown here in parenthesis and Klimisch Criteria (KC) used to quality assess other data are given in Tables 2.9 and 2.10, respectively.

NOEC = no observed effect concentration

MATC = maximum allowable toxicant concentration

ECx = concentration effective against X% of the organisms tested LC50 = concentration lethal to 50% of the organisms tested

2.6.3 Toxicity to sediment-dwelling organisms

No experimental data with sediment-dwelling freshwater or saltwater organisms are available to derive a PNEC for sediment.

2.6.4 Endocrine-disrupting effects

No data could be located on the effects of chromium compounds on the endocrine system.

Derivation of quality standards for chromium

3.1 Use of the Added Risk Approach

The EU RAR on chromates adopted a total risk approach since almost all hexavalent chromium in the environment is of anthropogenic origin. The natural background levels of Cr(VI) are, therefore, insignificant and negligible.

Since Cr(VI) is converted into Cr(III) under some conditions in the environment, the possible effects of Cr(III) must also be taken into consideration. However, it appears that the Cr(III) species to which Cr(VI) may be reduced are much less soluble, and hence less bioavailable to pelagic organisms, than the soluble salts of Cr(III) used in toxicity tests. When the more insoluble forms of Cr(III) (e.g. chromium hydroxide sulfate and dichromium trioxide) have been tested, they have generally shown no effects on aquatic organisms at concentrations up to their effective water solubility.

Because of the low solubility and hence bioavailability of Cr(III) species occurring in the environment, it may be that there is no need for EQSs referring to Cr(III). However, if the necessity of such standards should be acknowledged, consideration could be given to applying the added risk approach for Cr(III) species to take account of spatial differences in natural chromium background levels.

3.2 Consideration of factors determining chromium bioavailability and toxicity in the water column

The EU RAR [56] states that the acute toxicity of Cr(VI) is dependent on a number of factors, including pH, water hardness, salinity and temperature. In general, Cr(VI) toxicity is increased with:

- decreased pH (i.e. 8.0 to 6.0);
- increased temperature (i.e. 15 to 25°C);
- decreased water hardness (>100 to <100 mg l^{-1} as CaCO₃) or salinity (<2%).

The values in parenthesis are general values for fish and aquatic invertebrates and will vary according to individual species' optimum environmental requirements. However, there are also studies that show little change in toxicity with changes in water properties.

Available long-term studies with freshwater invertebrates do not appear to show any clear dependence of Cr(VI) toxicity on the properties of the water. There are indications that toxicity may be higher in lower hardness waters, but there are few, if any, studies which allow the comparison to be made for the same species at different levels of hardness, or other properties. Although relationships between hardness and toxicity have

been described for divalent metal cations, the fact that the chromium species here are oxoanions means that their toxicity may be less influenced by water properties.

With regard to Cr(III), the EU RAR concludes that the available data appears to show that Cr(III) is less toxic than Cr(VI) in waters of medium hardness (>50 mg I^{-1} CaCO₃). In lower hardness waters, the acute toxicity would increase; however, there were also indications that NOEC values would decrease with decreasing hardness.

Detailed relationships between chromium properties and environmental factors were not developed in the EU RAR and the data available from the RAR and from the supplementary sources consulted (see Section 2.6) are not sufficient to allow for a normalisation of Cr(VI) acute toxicity for water quality parameters such as hardness, pH, etc., by, for example, (multiple) regression analysis. It was therefore only possible to derive PNECs without consideration of water quality parameters.

Calculation of PNECs as a basis for the derivation of quality standards

4.1 Derivation of PNECs by the TGD deterministic approach (AF method)

4.1.1 PNECs for freshwaters

PNEC referring to the annual average concentration

Chromium(VI)

According to the standard assessment factor approach, the PNEC is derived from the lowest high quality long-term NOEC available. A particularly low NOEC of 0.5 μ g l⁻¹ was reported for water flea (*Daphnia magna*) reproduction [52]. However, based on the available data the EU RAR regarded this value as an outlier. According to the EU RAR, the lowest reliable value was a NOEC of 4.7 μ g l⁻¹ for reproduction of the cladoceran *Ceriodaphnia dubia* [46] (Table 2.11).

There is a large amount of good quality long-term effect data on a wide range of aquatic organisms available including algae, insects, molluscs and fish (Table 2.11). An assessment factor of 10 is therefore used, giving a PNEC of 0.47 μ g l⁻¹.

$PNEC_{freshwater_{It}} = 4.7 \ \mu g \ I^{-1}/(AF \ 10) = 0.47 \ \mu g \ I^{-1} \ Cr(VI) \ (dissolved)$

Chromium(III)

Since Cr(VI) is converted into Cr(III) under some conditions in the environment, the possible effects of Cr(III) should also be considered. Aquatic toxicity data referring to Cr(III) were evaluated in the EU RAR (summarised in Tables 2.13–2.15).

From the available data, Cr(III) appears to be less toxic than Cr(VI) in waters of medium hardness (>50 mg l⁻¹ CaCO₃). In lower hardness waters, the acute toxicity increases; there are also indications that NOEC values decrease with decreasing hardness. From the freshwater data reported in Tables 2.13–2.15, the lowest good quality long-term NOEC values are 0.05 mg l⁻¹ for rainbow trout (*Oncorhynchus mykiss*) [149], 0.047 mg l⁻¹ for invertebrates (*Daphnia magna*) [35] and >2 mg l⁻¹ for algae (*Chlorella pyrenoidosa*) [104]. In addition, an EC50 of 0.32 mg l⁻¹ is reported for *Selenastrum capricornutum* [187]. The fish and invertebrate values relate to hardness levels of 26 and 52 mg l⁻¹, respectively.

As long-term toxicity data for representatives of at least three different taxonomic groups are available, the appropriate assessment factor is 10. Applying this assessment factor to the lowest available NOEC gives a tentative PNEC for Cr(III) of 4.7 μ g l⁻¹ for soft water.

$PNEC_{freshwater_It} = 47\mu g l^{-1}/(AF 10) = 4.7 \mu g l^{-1} Cr(III)$ (dissolved)

PNEC accounting for transient concentration peaks <u>Chromium(VI)</u>

Short-term ecotoxicological data on the effects of hexavalent chromium compounds are available for a wide variety of freshwater organisms (algae, plants, crustaceans, fish, amphibians, annelids and nematodes) (see Table 2.12).

The lowest reported value for algae was an effect on photosynthesis of *Spirullina platensis* after a 6-hour exposure to 0.01 mg l⁻¹ [14]. However, this value was based on nominal concentrations. It is also very difficult to establish the extent of the effect. Consequently, the relevance of the study is questioned. A particularly sensitive 5-day NOEC of 0.001 mg l⁻¹ was also reported for peroxidase activity in the plant *Hydrilla verticillata* [31]. However, the relevance of this effect is not known. The NOEC for growth of the plants in this test was 0.1 mg l⁻¹. In addition, there was no mention of chemical analysis in this study and so these data are used in a supporting capacity only.

The more detailed dataset for freshwater invertebrate species shows that the most sensitive group is cladocerans, such as *Moina australiensis* (48-hour EC50 20 μ g l⁻¹), *Ceriodaphnia* sp. (48-hour EC50 30 μ g l⁻¹) and *Daphnia magna* (48-hour geometric mean EC50 46 μ g l⁻¹). A low effect value for *Daphnia magna* (24-hour EC50 value of 3 μ g l⁻¹) was reported by Wernersson and Dave [192]. However, this value is not considered reliable because in a ring test involving 129 EC50 determinations from 46 laboratories, the mean 24-hour EC50 value was determined as 530 μ g l⁻¹ Cr(VI) [56]. A 96-hour EC50 of 7 μ g l⁻¹ for the same species [33] was also regarded as unreliable in the RAR.

Invertebrates of other taxonomic groups such as molluscs (*Anodonta imbecillis*, 96-hour LC50 39 μ g l⁻¹), nematodes (*Caenorhabditis elegans*, 96-hour LC50 60 μ g l⁻¹) and annelids (*Tubifex tubifex*, 48-hour LC50 63 μ g l⁻¹) also appear to be very sensitive to Cr(VI).

There was also a particularly sensitive value reported for reproduction in rainbow trout. A 40-minute exposure to a concentration of 5 μ g l⁻¹ resulted in a significant reduction in fertilisation in trout sperm and eggs [18]. However, the sperm underwent significant preparation/dilution in the test, so the relevance to the field may be in question. In addition, there was no mention of replication in this study. Consequently, these data have been used in a supporting capacity only.

The PNEC accounting for effects following short-term exposure to Cr(VI) is calculated on the basis of the general guidance given in the TGD [152] on the effects assessment for intermittent releases (Section 3.3.2 of Part II) and the lowest valid EC50 of 20 μ g l⁻¹ for immobilisation of the crustacean *Moina australiensis* [197]. As the acute effects values of these most sensitive species are nearly in the range of the lowest chronic effects values (i.e. very low acute to chronic effects ratios) and a broad range of taxonomic groups is covered by the acute database, the use of a reduced assessment factor of 10 (instead of 100) is suggested in order to extrapolate from the 50 per cent acute effect level to the short-term no effect level.

$PNEC_{freshwater_st} = 20 \ \mu g \ l^{-1}/AF \ (10) = 2 \ \mu g \ l^{-1} \ Cr(VI) \ (dissolved)$

Chromium(III)

Based on the available toxicity data for Cr(III), it appears that algae are the most sensitive organisms. The lowest EC50 of 0.32 mg l⁻¹ Cr(III) is reported for *Selenastrum capricornutum* biomass gain over 96 hours. For invertebrates, the lowest L(E)C50 values are in the range of 1–15 mg l⁻¹ (crustaceans, insects, molluscs and annelids) and, for fish, the lowest LC50 of 3.33 mg l⁻¹ reported refers to the guppy.

The PNEC accounting for effects following short-term exposure to Cr(III) is calculated on the basis of the general guidance given in the TGD [152] on the effects assessment for intermittent releases (Section 3.3.2 of Part II) and the lowest valid EC50 of 0.32 mg I^{-1} for biomass gain of the alga *Selenastrum capricornutum*. A reduced assessment factor of 10 may suffice to extrapolate from the 50 per cent acute effect level to the short-term no effect level.

$PNEC_{freshwater_st} = 320 \ \mu g \ l^{-1}/AF \ (10) = 32 \ \mu g \ l^{-1} \ Cr(III) \ (dissolved)$

From the available acute toxicity of *Daphnia magna*, it appears that Cr(III) is less toxic for this species in hard water than in soft water.

4.1.2 PNECs for saltwaters

Freshwaters and saltwaters differ in various abiotic physico-chemical factors including natural background concentrations of essential and other elements. For metals/metalloids, it was decided not to combine the freshwater and saltwater effects databases, but to derive PNECs for freshwaters and saltwaters on the basis of their respective effects data.

PNEC referring to the annual average concentration

Chromium(VI)

A PNEC referring to the pelagic community in saltwater was not derived in the EU RAR on chromates [56].

Long-term aquatic toxicity data of saltwater organisms are presented in Table 2.16. Aquatic invertebrates such as the blue mussel (*Mytilus edulis*, 12-week NOEC_{growth} 4–6 μ g l⁻¹) or the polychaete worm *Nereis arenaceodentata* (2-week NOEC_{mortality} 6 μ g l⁻¹) and the yellow rock crab (*Cancer anthonyi*, 12-week LOEC_{mortality, hatching} 10 μ g l⁻¹) appear to be the most sensitive organisms. An algal NOEC of 0.1 μ g l⁻¹ is also available [85]. However, there were very few details available to assess the quality of this study. Studies with fish indicate lower sensitivity than invertebrates.

The lowest available NOEC of 4–6 μ g l⁻¹ in *Mytilus edulis* was unbounded (highest concentration tested). Consequently, it was not suitable for PNEC derivation. The next lowest value, a 2-week NOEC_{mortality} of 6 μ g l⁻¹ in *Nereis arenaceodentata*, was regarded as valid for PNEC derivation by the EU RAR.

According to the provisions of the TGD on marine effects assessment, an assessment factor of 10 is appropriate to derive the PNEC on the basis of the lowest NOEC (additional good quality long-term data for fish, crustaceans and algae were available as well as for more than two additional marine taxonomic groups):

$PNEC_{saltwater_{It}} = 6 \ \mu g \ l^{-1} / (AF \ 10) = 0.6 \ \mu g \ l^{-1} \ Cr(VI) \ (dissolved)$

Chromium(III)

There was only one multi-generation NOEC of >50 mg l⁻¹ for the polychaete worm *Neanthes arenaceodentata* and some acute studies for other marine invertebrates and fish available for Cr(III) (see Tables 2.13–2.15). This database is deemed insufficient to derive a PNEC referring to the annual average concentration of Cr(III) in saltwater bodies.

The results of the available short-term studies with marine fish and invertebrates appear to cover the same range as the respective studies of their freshwater relatives. Therefore, the PNEC derived for Cr(III) in freshwater may be used as an indicative value for marine water bodies until sufficient long-term studies with marine organisms are available.

PNEC accounting for transient concentration peaks <u>Chromium(VI)</u>

Short-term ecotoxicological data on the effects of hexavalent chromium compounds are available for saltwater algae, crustaceans, fish and echinoderms (see Table 2.17).

Unfortunately, problems with the validation of data occurred. With regard to the alga data, the report by Wilson and Freeburg [174] is an internal US EPA report that was not available to quality assess. In addition, two other publications [44, 151] are in Chinese (with English abstracts) and could not be quality assessed. The same problem (Chinese language paper) prevented the quality assessment of the study by Chen and Chen [36], who reported a 48-hour LC50 of 0.0034 mg Γ^1 for the prawn *Penaeus chinensis*. However, in the light of the results obtained for other prawn and crab species where significantly higher Cr(VI) concentrations were required to cause toxic effects, the value of this LC50 appears questionable. The lowest quality assessed toxicity data that meet the minimum requirements used in the EU RAR are the 96-hour LC50 of 0.32 mg Γ^1 reported for the crab *Callinectes sapidus* [23] and the 20-hour EC10 of 46 µg Γ^1 reported for effects on photosynthesis of the diatom *Skeletonema costatum* [201]. However, the alga EC10 is for a non-standard test duration and endpoint.

The LC50 of 0.32 mg l⁻¹ obtained with *Callinectes sapidus* could be used as the basis for the derivation of the PNEC_{saltwater_st}. The TGD [152] does not provide specific guidance for assessment of acute effects of intermittent releases to marine water bodies. However, the PNEC may be derived on the basis of the general guidance given in the TGD on the effects assessment for intermittent releases (Section 3.3.2 of Part II). A reduced assessment factor of 10 (instead of 100) is considered sufficient to extrapolate from the 50 per cent acute effect level to the short-term no effect level because good quality data are available for algae, crustacean and echinoderms. Short-term saltwater fish data are lacking. However, long-term data indicate that fish are unlikely to be the most sensitive group. In addition, the resulting PNEC will also be in the range of the lowest NOECs obtained for species with a short life cycle, such as algae and crustaceans of the genus *Ceriodaphnia*.

$PNEC_{saltwater_{st}} = 320 \ \mu g \ l^{-1}/AF \ (10) = 32 \ \mu g \ l^{-1} \ Cr(VI) \ (dissolved)$

Chromium(III)

For Cr(III), the minimum data set of three short-term toxicity data with an alga, crustacean and fish species is not available. Data on marine algae and crustacean

species are lacking, but short-term data for a mussel and annelid species are available instead (Tables 2.13–2.15). Overall, the available dataset comprises only five saltwater L(E)C50s for one marine fish, one mollusc and one annelid species and, therefore, is considered too small for the calculation of a reliable PNEC.

The results of the available short-term studies with marine fish and invertebrates appear to cover the same range as the respective studies of their freshwater relatives. Therefore, the PNEC derived for Cr(III) in freshwater may be used as an indicative value for marine water bodies until sufficient long-term studies with marine organisms are available.

4.2 Derivation of PNECs by the TGD probabilistic approach (SSD method)

4.2.1 Annual average PNEC for freshwaters

Chromium(VI)

Twenty-six long-term NOECs (or geometric mean NOECs) were selected in the EU RAR [56] as input data for the derivation of a PNEC_{freshwater} by means of statistical extrapolation (Table 4.1). Searches for additional relevant studies from other sources such as the existing EQS [184], the US EPA ECOTOX database and Web of Science did not result in additional relevant long-term NOEC data (see Table 2.11). Therefore, the same approach as used in EU RAR is adopted here.

	Species	NOEC (mg l ⁻¹ Cr)	Notes
Blue-green algae	Microcystis aeruginosa	0.35	
Algae	Chlorella pyrenoidosa	0.1	
	Chlorella sp. (wild)	0.1	
	Scenedesmus	0.11	
	pannonicus		
	Selenastrum	0.033	Geometric mean of EC10 (g)
	capricornutum		
Macrophytes	Lemna gibba	0.1	
	Lemna minor	0.11	
	Spirodela polyrhiza	0.1	
	Spirodela punctata	0.5	
Crustaceans	Ceriodaphnia dubia	0.0047	Reproduction value
	Daphnia carinata	0.05	
	Daphnia magna	0.019	Geometric mean of reproduction values
Coelenterates	Hydra littoralis	0.035	
	Hydra oligactis	1.1	
Insect	Culex pipiens	1.1	Survival/growth NOEC
Mollusc	Lymnaea stagnalis	0.11	Reproduction value

Table 4.1Data used for establishing an SSD on the basis of long-term NOECs of
freshwater species

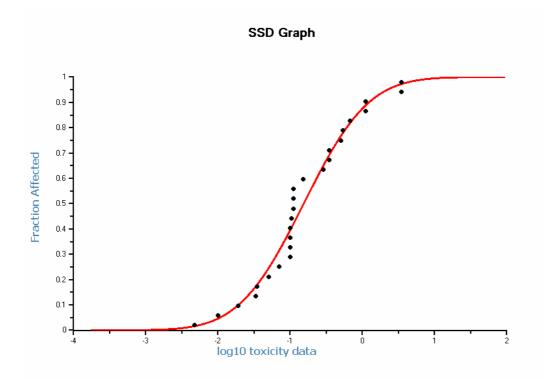
	Species	NOEC (mg l ⁻¹ Cr)	Notes
Fish	Catastomus commersoni	0.29	Longer growth value
	Esox lucius	0.538	
	Ictalurus punctatus	0.15	30-day growth NOEC
	Oncorhynchus mykiss	0.07	Geometric mean of growth NOECs
	Oryzias latipes	3.5	Survival NOEC
	Pimephales promelas	0.68	Geometric mean of growth NOECs
	Poecilia reticulata	3.5	Growth/mortality NOEC
	Salvelinus fontinalis	0.01	Growth NOEC
	Salvelinus namaycush	0.105	Growth NOEC
Amphibian	Xenopus laevis	0.35	Mortality NOEC

Based on the 26 NOECs presented in Table 4.1 and the program ETX 2.0 [55], the median (i.e. 50 per cent confidence) 5th percentile cut-off value of 10.3 μ g l⁻¹ Cr(VI) is calculated with a lower 95 per cent confidence interval (CI) of 3.8 μ g l⁻¹ and an upper 95 per cent CI of 21 μ g l⁻¹. The 5th percentile cut-off value is the same as calculated in the EU RAR for an assumed log-normal distribution using the method described by Wagner and Løkke [169].⁵

Using the Anderson–Darling Goodness-of-Fit test for normality and the Cramer van Mises test, normal distributions of the log-transformed data are accepted up to the highest significance levels of 10 per cent, thus, accepting the assumption of normally distributed input data. The Kolmogorov–Smirnov test accepted the null-hypothesis as well, but only to a significance level of P = 0.05. It could be suggested that the distribution (Figure 4.1) is bimodal given the poor fit around the midpoint. However, if the data were split and two distributions generated there would be insufficient data available to fulfil the TGD criteria for the generation of a species sensitivity distribution (SSD). Therefore, in line with the EU RAR, only one distribution has been generated using all the available long-term data.

⁵ ETX 2.0 is based on the publications of Aldenberg and Jaworska [6] and Aldenberg and Luttik [7]. These describe the approaches to set up an SSD and to calculate the 5th percentile based on the assumed log-normal distribution of the input data.

Figure 4.1 SSD of freshwater organisms (input data as presented in Table 4.1)



According to the TGD [152], an assessment factor of 1–5 should be applied to derive the PNEC from the 5th percentile of the SSD. The size of this assessment factor needs to be justified to take account of aspects such as:

- data comprehensiveness and quality;
- fit to the distribution;
- the occurrence of NOEC values below the 5th percentile;
- the results of field tests (if available) and the conventional assessment factor method.

A justified proposal for the size of the assessment factor to be used for the calculation of the PNEC from the 5th percentile is proposed in Section 3.2.1.7.1 of the chromates RAR [56]. The following is an abridged form of that proposal:

A considerable number of long-term NOEC values are available for calculating a 5th percentile cut-off value for Cr(VI) from a wide range of aquatic taxa including fish, crustaceans, algae, aquatic plants, insects, molluscs, amphibians and coelenterates. These values match the species recommendations set out in the TGD [152].⁶ The number of available NOEC values is significantly more than the minimum requirements of at least 10 different species. The tests from which the values come cover a range of chronic endpoints including growth, reproduction and survival, and cover sensitive life stages for longer lived-organisms (e.g. fish) and multiple life cycles

⁶ The EU RAR states that a test with a benthic amphipod species is lacking. However, this observation refers to the species requirements agreed at the so-called 'London workshop' on the use of statistical extrapolation for the derivation of PNEC values in case of data-rich substances. However, the species requirements were updated in the revised version of the TGD issued in 2003 [152]. As a result, the diversity of the species available for setting up a SSD is now in line with the recommendation of the TGD.

for shorter-lived species (e.g. cladocerans). Multiple data values for the same species and endpoint have been combined as agreed.

- A further consideration for the use of the method is whether the data fit to the expected distribution. All statistical tests applied do not reject the hypothesis that the data come from the expected distribution. Overall, the data set is considered suitable for use in the extrapolation method.
- As regards the application of a possible assessment factor to derive the PNEC value, the following points should be considered:
 - The data set used in the extrapolation covers a wide range of aquatic species and a range of chronic endpoints. It includes the types of organism indicated to be the most sensitive in acute tests and, thus, there do not appear to be any groups of sensitive organisms missing from the data set. The organisms cover a range of trophic levels and feeding strategies including primary producers, herbivores, fish that consume algae and invertebrates, fish that consume other fish, and detritivores.
 - Against these points, there are a relatively large number of results for fish (although they cover different types) and only one each for insects or molluscs. There are also no results from mesocosm or field studies to compare with the derived values. There are two values included in the data set which lie below the HC5–50 per cent value: one for the cladoceran *Ceriodaphnia dubia* and the other for the fish *Salvelinus fontinalis*. In the case of *Ceriodaphnia dubia*, the NOEC for reproduction was 4.7 µg l⁻¹; from the same report, the NOEC for survival was 8.4 µg l⁻¹. These values come from a ring test and are derived from 18 individual results. In the same study, the 50 per cent effect concentration for survival and reproduction over 7 days was 14 µg l⁻¹, indicating a steep dose-response. The NOEC for *Salvelinus fontinalis* is 10 µg l⁻¹, which is virtually the same as the HC5– 50 per cent value.

These considerations suggest that a small assessment factor could be applied to the extrapolated value to give a more protective PNEC. The choice of assessment factor to be used with the 5th percentile cut-off value makes little or no difference to the overall result of the assessment. A factor of 3 was accepted during Technical Meeting discussions as a reasonable compromise between those Member States that expressed a view. Hence, the resulting PNEC is as follows:

$PNEC_{freshwater_{It}} = 10.3 \ \mu g \ l^{-1} / (AF \ 3) = 3.4 \ \mu g \ l^{-1} \ Cr(VI) \ (dissolved)$

Chromium(III)

There are insufficient data available to carry out an SSD calculation for Cr(III).

4.2.2 Annual average PNEC for saltwaters

There are insufficient data available to carry out SSD calculations for Cr(III) or Cr(VI).

4.3 Derivation of existing EQSs

The UK EQS values derived in 1984 [184] (Table 4.2) were for total dissolved chromium and the freshwater standards were banded according to water hardness.

Few data were available at that time, in particular for Cr(III), and a comparison of the toxicities of each oxidation state was not possible. Both Cr(III) and Cr(VI) were found to be more toxic in soft water than in hard water under conditions that produced acute lethal responses, with Cr(III) tending to be the more toxic. Under chronic conditions, particularly in soft water, Cr(VI) was found to be more toxic, with the trivalent form showing little or no adverse effect. Therefore, it was suggested that any standard for the continuous discharge of chromium be solely set on the toxicity of hexavalent chromium. In view of the considerable difference between the proposed EQS values and the prevailing concentrations of total dissolved chromium in UK rivers, it was recommended that the EQS values be adopted as total dissolved chromium concentrations rather than for hexavalent chromium alone.

The EQSs for sensitive freshwater fish were derived to provide protection for salmonid fish populations continuously exposed to concentrations that were generally very low relative to acutely toxic concentrations. The preferred approach was to reduce the lowest (non-lethal) effect dose reported by a suitable margin and to recommend this as an annual mean concentration for the EQS. Typically, the values were derived by taking the lowest concentration having an adverse effect from the available data and halving it. However, the EQS for waters with a hardness between 50 and 100 mg l⁻¹ (as CaCO₃) was taken from a no adverse effects value reported for a 2-year study. In the case of waters with a hardness between 100 and 200 mg l⁻¹ (as CaCO₃), no data were available. Therefore, it was recommended that the EQS for such waters should be twice that for softer waters (i.e. 20 μ g l⁻¹).

Based on the available literature and the fact that experimental data were very limited, the EQS values proposed for salmonid fish were also adopted for the protection of other aquatic life.

For non-salmonid species, adequate toxicity data were lacking. While the standard for very soft waters was derived using the same general approach as above, the chronic toxicity data for waters of hardness >50 mg l⁻¹ (as CaCO₃) were insufficient to permit derivation of EQS values. The ratio of the 96-hour LC₅₀ values for the fathead minnow in soft and hard water were taken into account to derive the EQS of 250 μ g l⁻¹ for hard waters (>200 mg l⁻¹ as CaCO₃), although the report stated that there was no scientific basis for applying acute toxicity ratios in this way [184]. The standards for intermediate hardness were established by linear interpolation.

The data available for the effects of chromium on marine species indicated that the acute toxicity of hexavalent chromium was extremely variable. Fish appeared to be considerably less sensitive than invertebrates, although fish larvae were reported to be susceptible to chromium contamination. The limited information available did not entirely support the view that trivalent chromium was less toxic than the hexavalent form. Because of this and the possibility of transformation between the two species, the EQS was defined as being for total chromium. The standard was based on a chronic lowest adverse effects value of 30 μ g l⁻¹ for a polychaete worm. This value was halved to give the annual average standard.

The EQSs were subsequently revised [185], although they were never adopted as statutory values.

Table 4.2 EQS values for total dissolved chromium (III + VI) [184]

Use	Annual average concentration (μg l ⁻¹ total dissolved chromium)
Freshwater	
Protection of salmonid fish and other aquatic life:	
0–50 mg l ⁻¹ CaCO ₃	5
50–100 mg l ⁻¹ CaCO ₃	10
100–200 mg l ⁻¹ CaCO ₃	20
200–>250 mg l ⁻¹ CaCO ₃	50
Protection of non-salmonid fish:	
0–50 mg l ⁻¹ CaCO₃	150
50–100 mg l ⁻¹ CaCO₃	175
100–200 mg l ⁻¹ CaCO ₃	200
200–>250 mg l ⁻¹ CaCO ₃	250
Saltwater	15

4.4 Derivation of PNECs for sediment

4.4.1 PNEC derivation by the TGD deterministic approach

There are insufficient data available to derive a PNEC from studies on sediment-dwelling organisms.

4.4.2 PNEC derivation by the TGD probabilistic approach

Because no experimental effects data of benthic organisms are available, statistical extrapolation cannot be applied to derive PNECs referring to freshwater or saltwater sediments.

4.5 Derivation of PNECs for secondary poisoning of predators

4.5.1 Mammalian and avian toxicity data

In 2002, the Environment Agency and the Department for Environment, Food and Rural Affairs (Defra) published a report collating data on chromium with regard to soils [48]. This was assumed to contain the most sound and scientifically accurate mammalian data and was, therefore, the primary data source used. The US IRIS [79] was also used. Additional literature searches were performed from 2002 to May 2005 to locate any lower effect data, but none were found. A comprehensive literature search was also performed for all years to search for any relevant avian data.

Avian and mammalian oral toxicity studies with Cr(VI) compounds were also assessed in the EU RAR [56], but no avian studies suitable for the derivation of a PNEC_{oral} and the assessment of secondary poisoning were identified. However, two mammalian studies with a no observed adverse effect level (NOAEL) of 20 mg Cr(VI)/kg body weight (bw) per day were both considered suitable to derive a PNEC_{oral}. Study details are presented in Table 4.3.

Table 4.3Most sensitive mammalian and bird oral toxicity data relevant for the
assessment of secondary poisoning

Study and result	Details				
Sub-chronic toxicity to mammals					
ATSDR (2000) [13] did not derive any minimal risk levels (MRLs) for oral intermediate exposure to chromium because 'the available data on reproductive and developmental effects are insufficient or too contradictory to establish intermediate NOAELs or LOAELs'.					
Chronic toxicity to mammals					
Anderson <i>et al.</i> 1997 [9] Cited in Defra and Environment Agency 2002 [48] Chronic NOAEL = 5 mg Cr(III)/kg bw/day	Rats received either chromium chloride or chromium tripicolinate in their diet for 6 months at a corresponding maximum dose of 5 mg Cr(III)/kg bw/day. No effects were seen on body weight, organ weights, haematology, clinical biochemistry and histopathology. Hence the NOAEL was set at the highest dose tested.				
Ivankovic and Preussmann 1975 [83] Cited in Defra and Environment Agency 2002 [48] and US EPA 2001 [156] NOAEL = 1,468 mg Cr(III)/kg bw/day	Rats received Cr_2O_3 in their diet via baked bread for 840 days at a corresponding dose of 1,468 mg Cr(III)/kg bw/day. The NOAEL was based on no toxic effects observed at the dose tested. The US EPA used this value to set a chronic oral reference dose. However the study has a low overall confidence rating, due to lack of protocol detail [i.e. lack of toxicity endpoints studied, effect of vehicle (baked bread) used, etc.].				
MacKenzie <i>et al.</i> 1958 [96] Cited in Defra and Environment Agency 2002 [48] and US EPA 2001 [157] Chronic NOAEL = 2.5 mg Cr(VI)/kg bw/day	Rats received potassium dichromate in their drinking water for 1 year (20 animals per group). The NOAEL was based on no effects seen on appearance, weight gain, food consumption, haematology, liver, kidneys and femurs at the highest dose tested. Although the US EPA used this NOAEL to derive a chronic oral reference dose, it assigned a low overall confidence rating to this figure due to the small group size, small number of endpoints examined and the lack of toxic effects.				
Anwar <i>et al.</i> 1961 [11] Cited in Defra and Environment Agency 2002 [48] Chronic NOAEL = 0.30 mg Cr(VI)/kg bw/day	Female dogs received potassium dichromate in their drinking water for 4 years at corresponding doses of 0.012–0.30 mg Cr(VI)/kg bw/day (two animals per group). The NOAEL was based on no effects seen on appearance, body weight gain, organ weights, urinalysis, haematology and histopathology at any of the doses administered.				
EU RAR 2005 [56] Chronic NOAEL = 20 mg Cr(VI)/kg bw/day	A NOAEL of 20 mg Cr(VI)/kg bw/day was found for effects on the testes in mouse (oral gavage route). This NOAEL was considered a suitable basis for assessment of secondary poisoning and the derivation of a PNEC _{oral} in the EU RAR.				
EU RAR 2005 [56] Chronic LOAEL = 20 mg Cr(VI)/kg bw/day	A LOAEL of 20 mg Cr(VI)/kg bw/day for developmental effects in mice (drinking water route) was evaluated in the EU RAR and considered suitable for the assessment of secondary poisoning and the derivation of a PNEC _{oral} .				

Study and result	Details				
Study and result					
Although Cr(VI) is a known human and mammalian carcinogen, and Cr(III) a possible human carcinogen (via the inhalation route), no such classifications can be made for oral exposures. The 2002 Environment Agency/Defra report states that the carcinogenic potential of ingested Cr(VI) cannot be stated due to a lack of high quality data. However, limited studies on Cr(III)					
have shown it to be non-carcinogenic [48].					
Effects on reproduction of mammals					
Elbetieha and Al-Hamood 1997 [62] Cited in Defra and Environment Agency 2002 [48] LOEAL = 150 mg Cr(III)/kg bw/day	Male and female mice received chromium chloride in their drinking water for 12 weeks, at a corresponding dose of 150 mg Cr(III)/kg bw/day. The LOAEL was based on reduced fertility observed at this dose.				
Elbetieha and Al-Hamood 1997 [62] Cited in Defra and Environment Agency 2002 [48] LOEAL = 70 mg Cr(VI)/kg bw/day	Male and female mice received potassium dichromate in their drinking water for 12 weeks, at corresponding doses of 70–150 mg Cr(VI)/kg bw/day. The LOAEL was based on reduced fertility observed at all doses.				
ATSDR (2000) [13] did not derive any MRLs for oral chronic exposure to chromium because 'the available data on reproductive and developmental effects are insufficient or too contradictory to establishchronicNOAELs or LOAELs'.					
The US National Toxicology Program performed a three-part reproductive study on Cr(VI) in both rats and mice, and found that 20 and 60 mg Cr(VI)/kg bw/day, respectively, were not reprotoxic [157].					
Embryotoxicity and teratogenicity					
Kanojia <i>et al.</i> 1996 [86] Cited in Defra and Environment Agency 2002 [48] LOAEL = 40 mg Cr(VI)/kg bw/day	Female rats received potassium dichromate in their drinking water for 12 weeks at a corresponding maximum dose of 40 mg Cr(VI)/kg bw/day. At this level, unspecified foetal, embryo and maternal toxicity was reported.				
Ivankovic and Preussmann 1975 [83] Cited in Defra and Environment Agency 2002 [48] NOAEL = 1,500 mg Cr(III)/kg bw/day	Male and female rats received Cr(III) in their diet for 60 days prior to mating and during the female gestational period. The NOAEL was based on no adverse reproductive or developmental effects observed at the dose tested.				
Neurotoxicity to mammals					
No data were available on the potential neurotoxic effects of chromium.					
Sub-chronic toxicity to birds					
Krolickzewska <i>et al.</i> 2004 [89] NOAEL = 1,355 µg Cr (via Cr yeast)/kg diet/day	One-day-old male Hubbard-ISA broiler chicks received chromium (via chromium yeast) in their diets at a maximum level of approximately 1,355 µg/kg diet (including the basal dietary level; 30 birds per group). No adverse toxicity effects were observed apart from increased body weight, weight gain, feed efficiency and HDL cholesterol, decreased total cholesterol, LDL cholesterol, triglycerides and serum glucose. However				

Details
these latter effects are thought not to be adverse and are in fact beneficial as they improve the performance of the chicken. Based on the absence of any observed toxic effects at the highest dose used, the NOAEL was set at $1,355 \mu g/kg$ diet.
Two-month-old male Japanese quail (<i>Coturnix coturnix japonica</i>) received potassium dichromate in their diets at a level of 0.142 g/kg diet for 3 months as part of a reproduction study. Effects observed were decreased hatchability of F1 embryos when males were mated with untreated females. However, it is unclear whether any other possible effects were investigated. Also only one dose was used; thus, no dose–response relationship was defined.
One-day-old herring gull chicks (<i>Larus argentatus</i>) received a single intraperitoneal administration of 50 mg chromium nitrate/kg bw (approximately 11 mg Cr(III)/kg bw) at 2 days of age. Four to five days post-injection significant differences were observed in body weight (decrease), weight gain (decrease), and various behaviours including begging, righting, balance, thermoregulation, visual cliff and actual cliff (all inhibited). However, no immediate toxicity was observed. From these results it is possible to set a LOAEL, but caution is necessary as no dose–response relationship was established.
The toxicity of Cr(VI) (as sodium chromate) was studied in a 1-year feeding study using chickens (<i>Gallus gallus</i>). In the study, the chickens were fed parboiled rice containing 0.7 mg Cr/kg rice. The estimated average daily intake of Cr(VI) from the treated rice was 40.9 μ g/bird. The control chickens were fed non-spiked rice, and the background daily exposure to total chromium from this rice was around 3.5 μ g/bird. No effects were seen over this time period on body weight, organ weights or haematological parameters. No gross or histological changes attributable to the exposure were found in liver, spleen, kidneys, heart, lungs and gonads. Similar results were found in experiments with mice.

LOAEL = lowest observed adverse effect level

4.5.2 PNECs for secondary poisoning of predators

Chromium(VI) has been shown to be taken up by a wide range of organisms from water, sediment and soil. For fish, although uptake does occur, the bioconcentration factors for Cr(VI) are usually very low (~1 l kg⁻¹).

In the EU RAR [56], a PNEC_{oral} for Cr(VI) was derived on the basis of ecologically relevant effects seen in oral studies with mice. The relevant results are a NOAEL of 20 mg Cr(VI)/kg bw/day for effects on the testes in mouse (oral gavage route) and a LOAEL of 20 mg Cr(VI)/kg bw/day for developmental effects in mice (drinking water route). For the purpose of the secondary poisoning assessment, both 20 mg/kg bw/day values are used as effects were seen at this level in one of the studies.

Converting the NOAEL into a concentration in food (the conversion factor from the TGD is 8.3) gives a NOEC in food of 166 mg/kg. As the studies with mice are chronic tests, an assessment factor of 10 was considered appropriate in the EU RAR and a PNEC for secondary poisoning (secpois) of 17 mg Cr(VI)/kg food was derived. However, the size of the assessment factors to be used for derivation of the PNEC_{oral} was modified during the course of the TGD revision. The revised edition [152] recommends that the use of an AF of 30 should be considered. Application of an AF of 30 on the NOEC_{food} would result in a **PNEC_{oral} of 5.7 mg Cr(VI)/kg food**.

As Cr(VI) taken up from water is transformed to Cr(III) in fish, and presumably in crustaceans and other invertebrate species, the PNEC_{secpois} should be based on mammalian and avian toxicity data for Cr(III). However, there is an absence of a suitable mammalian or avian oral toxicity data for Cr(III). Consequently, it is deemed inappropriate to base the PNEC_{secpois} on data for Cr(VI).

5. Analysis and monitoring

In most ambient environmental and occupational samples, chromium may be present in both the trivalent and hexavalent oxidation states. Measurements of low levels of chromium concentrations in water (ng I⁻¹) have been made by specialised methods such as:

- chelation-extraction atomic absorption spectrometry (AAS) [40];
- inductively coupled plasma mass spectrometry (ICP-MS);
- capillary column gas chromatography (HRGC) of chelated chromium with electron capture detection (ECD);
- electrothermal vaporisation inductively coupled plasma mass spectrometry [74, 100, 138].

A method using high performance liquid chromatography (HPLC) interfaced with a direct current plasma emission spectrometer has been used for the determination of Cr(III) and Cr(VI) in water samples [90]. Direct analysis using AAS or ICP-MS usually provides a limit of detection of around 1 μ g l⁻¹. An alkaline digestion procedure followed by ultraviolet–visible (UV-vis) spectroscopy has been developed which can quantify Cr(VI) in soil, sediment and sludge [162]. The preferred methods for digestion of environmental samples are discussed by Griepink and Toelg (1989) [70].

A number of reviews provide a detailed description of the available analytical methods for determining chromium in biological samples [58, 81, 82, 154, 159, 173]. The four most frequently used methods are:

- neutron activation analysis (NAA);
- mass spectrometry (MS);
- graphite spark atomic emission spectrometry (AES);
- graphite furnace atomic absorption spectrometry (GFAAS).

Of these four methods, GFAAS has previously been only readily available in laboratories with R&D capability (i.e. that would have had state-of-the-art equipment), although ICP-MS is now becoming the method of choice in commercial laboratories. GFAAS is capable of determining chromium levels in biological samples when an appropriate background correction method is used [69, 127, 155, 167]. Depending on the matrix analysed, limits of detection of less than 0.1 μ g/kg can be achieved using this method.

The lowest proposed PNEC derived for freshwaters and saltwaters for either Cr(VI) or Cr(III) is 0.47 μ g l⁻¹. To provide adequate precision and accuracy, the data quality requirements are that, at a third of the EQS, total error of measurement should not exceed 50 per cent. From the literature, it can be seen that analytical methodologies provide detection limits as low as 1 μ g l⁻¹, which suggests that current analytical methodologies methodologies may not offer adequate performance to analyse for the lowest derived PNECs for water.

6. Conclusions

6.1 Availability of data

Substantial short-term and long-term ecotoxicological datasets are available that describe the effects of Cr(III) and Cr(VI) compounds for a wide variety of organisms (freshwater and marine fish, invertebrates, algae, plants and amphibians). Saltwater data are available only for Cr(VI) compounds from studies with algae, crustaceans, fish and echinoderms. There are few reliable ecotoxicological data for saltwater organisms exposed to Cr(III).

6.2 Derivation of PNECs

The EU RAR [56] adopted a total risk approach as almost all hexavalent chromium [Cr(VI)] in the environment is of anthropogenic origin and natural background levels of Cr(VI) are, therefore, negligible.

Because of the low solubility and hence reduced availability of Cr(III) species, there would seem to be little requirement for thresholds for Cr(III). However, if such standards were needed, the added risk approach could be recommended to take account of spatial differences in natural chromium background levels if the background concentrations were significantly lower than those of the derived PNEC. Sufficient data are available to permit the derivation of freshwater PNECs for Cr(III), but there are insufficient data to derive saltwater PNECs.

Long-term studies with freshwater invertebrates do not show any clear dependence of Cr(VI) toxicity on the properties of the water. Relationships between hardness and toxicity have been described for divalent metal cations but, because the chromium species here are oxoanions, their toxicity may be less influenced by water properties. Detailed relationships between the behaviour of chromium and environmental factors were not developed in the EU RAR and it is accepted that the data do not warrant normalisation of chromium toxicity for water quality parameters.

PNECs for Cr(III) were developed in the EU RAR but, due to a lack of saltwater toxicity data, only for the protection of freshwater organisms. There are no existing EQSs specifically for Cr(III).

The outcomes of the EU RAR have been subject to extensive peer review and the UK is committed to the use of these data for chemical risk assessment purposes. RAR PNECs have also been adopted for the derivation of the Water Framework Directive Annex X EQSs. Consequently, the available RAR PNECs have been adopted as the corresponding proposed PNECs in this document.

The proposed PNECs are described below and summarised in Table 6.1.

6.2.1 Long-term PNEC for freshwaters

Chromium(VI)

There are sufficient long-term data to construct a species sensitivity distribution and to estimate a threshold based on the lower 5th percentile from the model fitted to the ranked NOEC data (the HC5). Indeed, this is the basis of the PNEC_{freshwater_lt} recommended in the EU RAR. In accordance with the Annex V methodology, an assessment factor of 3 is applied to the HC5 to reflect the substantial taxonomic spread in the available dataset and the fact that there was considered to be a reasonable fit of the available data to the model. The resulting PNEC_{freshwater_lt} of 3.4 µg l⁻¹ Cr(VI).

The external peer review group considering PNECs for consideration as Annex VIII EQSs took issue with the last assertion and suggested that the data actually reflected two distinct distributions. There was also a lack of consensus about the validity of the SSD approach, even though it is an accepted approach for chemical risk assessment and allowed under the Annex V methodology.

A separate PNEC_{freshwater_lt} can also be derived using the deterministic (critical data/assessment factor) approach. This value is more stringent, being based on an assessment factor of 10 applied to the lowest reliable NOEC of 4.7 μ g l⁻¹ for reproduction of the cladoceran *Ceriodaphnia dubia*, i.e. a PNEC_{freshwater_lt} of 0.47 μ g l⁻¹ Cr(VI). This is the lowest factor permitted under the Annex V approach for laboratory data, even with a substantial dataset.

The existing EQSs for chromium are banded according to water hardness, with values ranging between 5 and 50 μ g l⁻¹ as dissolved chromium for the protection of 'sensitive taxa'. The PNEC_{freshwater_lt} derived from the SSD is comparable with the most stringent value from this range, but the PNEC_{freshwater_lt} based on a deterministic approach is at least 10 times more stringent.

Chromium(III)

The lowest reliable chronic NOEC values are 0.05 mg l⁻¹ for rainbow trout (*Oncorhynchus mykiss*) and 0.047 mg l⁻¹ for *Daphnia magna* from studies using soft water. Long-term toxicity data are available for representatives of at least three different taxonomic groups, permitting the use of an assessment factor of 10. Applying this factor to the lowest available NOEC gives a PNEC_{freshwater_lt} of 4.7 μ g l⁻¹ Cr(III).

6.2.2 Short-term PNEC for freshwaters

Chromium(VI)

The lowest valid acute EC50 (20 μ g l⁻¹) is for immobilisation of the crustacean *Moina australiensis* after 48-hour exposure. Similar effect concentrations were evident from acute studies with other crustaceans, molluscs and annelids. A small assessment factor is justified because:

- acute effects values of the most sensitive species are close to the lowest chronic effects values (i.e. a low acute to chronic effects ratios);
- a broad range of taxonomic groups is represented by the acute dataset.

This results in a PNEC_{freshwater_st} of 2 μ g l⁻¹ Cr(VI).

There is no existing short-term EQS for chromium.

Chromium(III)

Based on the available toxicity data for Cr(III), algae are the most sensitive organisms. The lowest EC50 of 0.32 mg l⁻¹ is reported for *Selenastrum capricornutum* biomass gain over 96 hours. For invertebrates, the lowest L(E)C50 values are in the range of 1–15 mg l⁻¹ and, for fish, the lowest acute LC50 is 3.33 mg l⁻¹. Given the availability of data for a number of taxa, an assessment factor of 10 applied to the EC50 of 0.32 mg l⁻¹ for *Selenastrum capricornutum* is recommended, resulting in a PNEC_{freshwater_st} of 32 µg l⁻¹ Cr(III).

6.2.3 Long-term PNEC for saltwaters

Chromium(VI)

The lowest available NOEC of 4–6 μ g l⁻¹ in *Mytilus edulis* is unbounded (highest concentration tested) and consequently unsuitable for PNEC derivation. The next lowest value, a 2-week NOEC_{mortality} of 6 μ g l⁻¹ in *Nereis arenaceodentata* was regarded as valid for PNEC derivation in the EU RAR. Since reliable long-term data are also available for five other taxa, an assessment factor of 10 can be justified, leading to a PNEC_{saltwater_lt} of 0.6 μ g l⁻¹ Cr(VI).

The existing EQS for the protection of marine organisms is $15 \ \mu g \ l^{-1}$ dissolved chromium, based on a range of acute and chronic data to which no assessment factor was applied. The proposed PNEC_{saltwater_lt} is lower by a factor of ~30, reflecting both the availability of new data and the assessment factor used.

6.2.4 Short-term PNEC for saltwaters

Chromium(VI)

A 96-hour LC50 of 0.32 mg l⁻¹ obtained with *Callinectes sapidus* is the basis for the derivation of the PNEC_{saltwater_st}. An assessment factor of 10 is considered adequate to extrapolate to the PNEC because good quality data are available for algae, crustaceans and echinoderms. Although acute data for saltwater fish are lacking, chronic data indicate they are unlikely to be the most sensitive group. In addition, the resulting PNEC will be in the range of the lowest NOECs obtained for species with a short life-cycle such as algae and crustaceans. The proposed PNEC_{saltwater_st} of 32 μ g l⁻¹ Cr(VI).

There is no existing short-term EQS for chromium.

6.2.5 PNEC for secondary poisoning

There are avian and mammalian toxicity data for Cr(VI) but not Cr(III). Although there is evidence of bioaccumulation of chromium, in fish and possibly other biota, Cr(VI) is reduced to Cr(III). It is not possible to derive a $PNEC_{secpois}$ for Cr(III) as there are no mammalian or avian toxicity data for this form.

6.2.6 PNEC for sediments

There are insufficient sediment toxicity data to derive a sediment PNEC for chromium.

Receiving medium/exposure scenario	Proposed PNEC (µg l ⁻¹ dissolved)	Existing EQS (µg l ⁻¹ total dissolved chromium)
Chromium(VI)		
Freshwater/long-term	0.47 (det), 3.4 (SSD)	Range from 5–50, depending on hardness
Freshwater/short-term	2	No standard
Saltwater/long-term	0.6	15
Saltwater/short-term	32	No standard
Chromium(III)		
Freshwater/long-term	4.7	-
Freshwater/short-term	32	-
Saltwater/long-term	No proposal	-
Saltwater/short-term	No proposal	-

Table 6.1 Summary of proposed PNECs

6.3 Analysis

The lowest proposed PNEC derived for chromium is 0.47 μ g l⁻¹. Current analytical methodologies provide detection limits as low as 1 μ g l⁻¹. Since the data quality requirements are that, at a third of the EQS, total error of measurement should not exceed 50 per cent, they may not offer adequate performance to analyse for the lowest TGD-derived PNECs for water.

6.4 Implementation issues

Before PNECs for chromium can be adopted as EQSs, it will be necessary to address the following issues:

Chromium(VI)

- 1. The proposed PNECs for the protection of freshwater organisms from long-term exposure to Cr(VI) are suitable for adoption as EQSs. However, risks from Cr(VI) are greater than from Cr(III) and should, therefore, take priority.
- 2. The PNEC derived using the SSD approach is preferred over the PNEC obtained by application of an assessment factor to critical data. Whilst the use of an SSD is a legitimate option within the Annex V methodology, this approach was not unanimously supported by the EQS peer review panel.
- 3. Analytical sensitivity may not be adequate for assessing compliance with the PNECs for Cr(VI) and so further method development may be necessary before PNECs can be adopted as EQSs.
- 4. Existing EQSs are recommended as interim standards whilst this work is being undertaken.

Chromium(III)

- 1. Risks from Cr(III) are small so any EQSs may be required only in exceptional circumstances.
- 2. Because background levels of Cr(III) are low, an added risk approach may be recommended, but would first require an appreciation of background concentrations of Cr(III) at a defined range of scales.
- 3. Since there is no existing EQS, there can be no interim standard for Cr(III) whilst this work is being undertaken.

References & Bibliography

- 1. Bookhout C G, Monroe R J, Forward R B and Costlow J D, 1984 *Effects of hexavalent chromium on development of crabs,* Rhithropanopeus harrisii and Callinectes sapidus. Water Air and Soil Pollution, **21**, 199–216.
- 2. Abbasi S A and Soni R, 1984 *Toxicity of lower than permissible levels of chromium* (*VI*) to the freshwater teleost Nuria denricus. Environmental Pollution Series A Ecological Biology, **36**, No. 1, 75–82.
- 3. Abbasi S A, Baji V, Madhavan K and Soni R, 1991 *Impact of chromium (VI) on catfish* Wallago attu. Indian Journal of Environmental Health, **33**, No. 3, 336–340.
- Adema D M M, Canton J H, Slooff W and Hanstveit A O, 1981 Research for a useful combination of test methods to determine the aquatic toxicity of environmentally dangerous chemicals. Report No. CL81/100. Bilthoven, the Netherlands: National Institute of Public Health and Environmental Hygiene (RIVM).
- 5. Ahsanullah M and Williams A R, 1991 *Sublethal effects and bioaccumulation of cadmium, chromium, copper and zinc in the marine amphipod* Allorchestes compressa. Marine Biology, **108**, 59–65.
- 6. Aldenberg T and Jaworska J S, 2000 Uncertainty of the hazardous concentration and fraction affected for normal species sensitivity distributions. Ecotoxicology and Environmental Safety, **46**, 1–18.
- Aldenberg T and Luttik R, 2002 Extrapolation factors for tiny toxicity data sets from species sensitivity distributions with known standard deviation. In Species Sensitivity Distributions in Ecotoxicology (ed. L Posthuma, G W Suter II, T P Traas), pp. 103–118. Boca Raton, FL: Lewis Publishers.
- Andersen H R, Wollenberger L, Halling-Sorensen B and Kusk K O, 2001 Development of copepod nauplii to copepodites – a parameter for chronic toxicity including endocrine disruption. Environmental Toxicology and Chemistry, 20, 2821– 2829.
- 9. Anderson R, Bryden N and Polansky M, 1997 *Lack of toxicity of chromium chloride and chromium picolinate in rats*. Journal of the American College of Nutrition, **113**, 276–281.
- Anestis I and Neufeld R J, 1986 Avoidance-preference reactions of rainbow trout (Salmo gairdneri) after prolonged exposure to chromium(VI). Water Research, 20, No. 10, 1233–1241.
- 11. Anwar R, Langham R, Hoppert C, Alfredson B and Byerrum R, 1961 *Chronic toxicity studies. III. Chronic toxicity of cadmium and chromium in dogs.* Archives of Environmental Health, **3**, 456–460.

- 12. Arillo A, Margiocco C, Melodia F and Mensi P, 1982 *Biochemical effects of long term exposure to Cr, Cd, Ni on rainbow trout (*Salmo gairdneri *Rich.). Influence of sex and season.* Chemosphere, **11**, No. 1, 47–57.
- 13. Agency for Toxic Substances and Disease Registry (ATSDR), 2000 *Toxicological profile for chromium*. Atlanta, GA: ATSDR, US Department of Health and Human Services.
- 14. Azeez P A and Banerjee D K, 1987 *Influence of light on chlorophyll a content of blue-green algae treated with heavy metals*. Bulletin of Environmental Contamination and Toxicology, **38**, No. 6, 1062–1069.
- 15. Barron M G and Adelman I R, 1984 *Nucleic acid, protein content and growth of larval fish sublethally exposed to various toxicants.* Canadian Journal of Fish and Aquatic Science, **41**, No. 1, 141–.150
- 16. Benhra A, Radetski C M and Ferard J F, 1997 *Cryoalgotox: use of cryopreserved alga in a semistatic microplate test.* Environmental Toxicology and Chemistry, **16**, 505–508.
- 17. Benoit D A, 1976 *Toxic effects of hexavalent chromium on brook trout (*Salvelinus fontinalis) *and rainbow trout (*Salmo gairdneri). Water Research, **10**, 497–500.
- 18. Billard R and Roubaud P, 1985 *The effect of metals and cyanide on fertilization in rainbow trout (Salmo gairdneri)*. Water Research, 19, No. 2, 209–214.
- Birge W J, 1978 Aquatic toxicology of trace elements of coal and fly ash. In Department of Energy (DOE) Symposium Series Energy and Environmental Stress in Aquatic Systems (Augusta, GA, 1977), edited by J H Thorp and J W Gibbons, 48, 219–240. Springfield, VA: DOE.
- Birge W J, Hudson J E, Black J A and Westerman A G, 1978 Embryo-larval bioassays on inorganic coal elements and in situ biomonitoring of coal-waste effluents. In Proceedings of US Fish and Wildlife Service Symposium on Surface Mining and Fish/Wildlife Needs in Eastern United States, edited by D E Samuel, J R Stauffer, C H Hocutt and W T Mason, 97–104. Washington, DC: US Fish and Wildlife Service.
- 21. Birge W J, Black J A, Westerman A G and Hudson J E, 1980 Aquatic toxicity tests on inorganic elements occurring in oil shale. In Proceedings of Symposium on Oil Shale Sampling, Analysis and Quality Assurance (1979), edited by C Gale, 519–534. EPA-600/9-80-022. Cincinnati, OH: US Environmental Protection Agency.
- Birge W J, Black J A and Westerman A G, 1979 Evaluation of aquatic pollutants using fish and amphibian eggs as bioassay organisms. In Proceedings of Symposium on Animals as Monitors of Environmental Pollutants (1977), edited by C T Storrs, S W Nielsen, G Migaki, and D G Scarpelli, 108–118. Washington, DC: National Academy of Sciences.
- 23. Bookhout C G, Monroe R J, Forward R B and Costlow J D, 1984 *Effects of soluble fractions of drilling fluids on development of crabs,* Rhithropanopeus harrisii *and* Callinectes sapidus. Water Air and Soil Pollution, **21**, 183–197.

- 24. Bringmann G, 1975 Determination of the biologically harmful effect of water pollutants by means of the retardation of cell proliferation of the blue algae microcystis [In German; English translation]. Gesundheits Ingenieur, **96**, No. 9, 238–241.
- 25. Bringmann G and Kühn R, 1978 *Testing of substances for their toxicity threshold: model organisms* Microcystis (Diplocystis) aeruginosa *and* Scenedesmus quadricauda. Mitteilungen. Internationale Vereiningung für Theoretische und Angewandte Limnologie, **21**, 275–284.
- 26. Bringmann G and Kühn R, 1978 *Limiting values for the noxious effects of water pollutant material to blue algae* (Microcystis aeruginosa) *and green algae* (Scenedesmus quadricauda) *in cell propagation inhibition test*. Vom Wasser, **50**, 45–60.
- 27. Broderius S J and Smith L L, 1979 *Lethal and sublethal effects of binary mixtures of cyanide and hexavalent chromium, zinc, or ammonia to the fathead minnow (Pimephales promelas) and rainbow trout (Salmo gairdneri). Journal of the Fisheries Research Board of Canada, 36, 164–172.*
- Bryant V D, McLusky S, Roddie K and Newbery D M, 1984 Effect of temperature and salinity on the toxicity of chromium to three estuarine invertebrates (Corophium volutator, Macoma balthica, Nereis diversicolor). Marine Ecology Progress Series, 20, 137–149.
- 29. Burger J and Gochfeld M, 1995 Growth and behavioural effects of early postnatal chromium and manganese exposure in herring gull (Larus argentatus) chicks. Pharmacology Biochemistry and Behavior, **50**, No. 4, 607–612.
- 30. Butkauskas D and Sruoga A, 2004 *Effect of lead and chromium on reproductive success of Japanese quail*. Environmental Toxicology, **19**, 412–415.
- 31. Byl T D, Sutton H D and Klaine S J, 1994 *Evaluation of peroxidase as a biochemical indicator of toxic chemical exposure in the aquatic plant* Hydrilla verticillata, *Royle*. Environmental Toxicology and Chemistry, **13**, 509–515.
- 32. Cairns J Jr, 1957 *Environment and time in fish toxicity*. Industrial Wastes, **2**, No. 1, 1–4.
- 33. Call D J, Brooke L T, Ahmad N and Vaishnav D D, 1981 Aquatic pollutant hazard assessments and development of a hazard prediction technology by quantitative structure–activity relationships. Second Quarterly Report, US EPA Co-operative Agreement No. CR 809234-01-0. Superior, WI: Center for Lake Superior Environmental Studies, University of Wisconsin-Superior.
- Carriquiriborde P and Ronco A, 2002 Sensitivity of the neotropical teleost Odonthestes bonariensis (pisces, atherinidae) to chromium(VI), copper(II), and cadmium(II). Bulletin of Environmental Contamination and Toxicology, 69, 294–301.
- 35. Chapman G A, *et al.* Effects of water hardness on the toxicity of metals to Daphnia magna. Unpublished manuscript quoted in US EPA 1985. Corvallis, OR: Great Lakes Environmental Center.

- Chen B and Chen M, 1990 Acute toxicity of arsenic, phenol, mercury and chromium to the larvae of Penaeus orientali [In Chinese; English abstract]. Marine Sciences/Haiyang Kexue, 3, 51–53.
- 37. Christensen E R and Nyholm N, 1984 *Ecotoxicological assays with algae: Weibull dose-response curves*. Environmental Science and Technolology, **18**, 713–718.
- Christensen E R, Chen C-Y and Kroeger S R, 1983 Algal growth under single and multiple toxicant stress. In Proceedings of the Fourth International Conference on Heavy Metals in the Environment, Volume 1, 662–665. Edinburgh: CEP Consultants.
- Comber M H I, Smyth D V and Thompson R S, 1995 Assessment of the toxicity to algae of colored substances. Bulletin of Environmental Contamination and Toxicology, 55, 922–928.
- 40. Comber S D W and Gardner M J, 2003 *Chromium redox speciation in natural waters*. Journal of Environmental Monitoring, **5**, No. 3, 410–413.
- 41. Coniglio L and Baudo R, 1989 Life-tables of Daphnia obtusa (Kurz) surviving exposure to toxic concentrations of chromium. Hydrobiologia, **188/189**, 407–410.
- 42. Corradi M G, Gorbi G, Abd-El-Monem H M, Torelli A and Bassi M, 1998 *Exudates from the wild type and a Cr-tolerant strain of* Scenedesmus acutus *influence differently Cr*(*VI*) *toxicity to algae*. Chemosphere, **37**, 3019–3025.
- 43. Crommentuijn T, Polder M D and van de Plassche E J, 1997 *Maximum permissible concentrations and negligible concentrations for metals, taking background concentrations into account*. RIVM Report No. 601501001. Bilthoven, the Netherlands: National Institute of Public Health and the Environment (RIVM).
- 44. Cui K, Liu Y and Hou L, 1987 *Effects of six heavy metals on hatching eggs and survival of larvae of marine fish* [In Chinese; English abstract]. Oceanologia et Limnologia Sinica/Haiyang Yu Huzhao, **18**, No. 2, 138–144.
- 45. Dannenberg R, 1984 *Erfahrungen mit einem limnischen Hydroidentest.* Zeitschrift für Wasser und Abwasser Forschung, **17**, 16–19.
- De Graeve G M, Cooney J D, Marsh B H, Polluck T L and Reichenbach N G, 1992 Variability in the performance of the 7-d Ceriodaphnia dubia survival and reproduction test an intra-and interlaboratory study. Environmental Toxicology and Chemistry, **11**, 851–866.
- 47. De Graeve G M, Cooney J D, McIntyre D O, Pollock T L, Reichenbach N G, Dean J H and Marcus M D, 1991 Variability in the performance of the 7-day fathead minnow (Pimephales promelas) larval survival and growth test an intralaboratory and interlaboratory study. Environmental Toxicology and Chemistry, **10**, 1189–1203.
- 48. Department for Environment, Food and Rural Affairs (Defra) and the Environment Agency, 2002 *Contaminants in soil: collation of toxicological data and intake values for humans. Chromium.* R&D Publication TOX 4. Bristol: Environment Agency.

- 49. Diamantino T C, Guilhermino L, Almeida E and Soares A, 2000 *Toxicity of sodium molybdate and sodium dichromate to* Daphnia magna *Straus evaluated in acute, chronic, and acetylcholinesterase inhibition tests.* Ecotoxicology and Environmental Safety, **45**, 253–259.
- Dyer S D, Dickson K L and Zimmerman E G, 1993 A laboratory evaluation of the use of stress proteins in fish to detect changes in water quality. In Environmental Toxicology and Risk Assessment (ed. G W Landis, J S Hughes and M A Lewis), pp. 247–261. ASTM STP 1179. West Conshohocken, PA: American Society for Testing and Materials (ASTM).
- 51. Elderfield H, 1970 Earth planet. Science Letter, 9, 10–16.
- 52. Elnabarawy M T, Welter A N and Robideau R R, 1986 *Relative sensitivity of three Daphnid species to selected organic and inorganic chemicals*. Environmental Toxicology and Chemistry, **5**, No. 4, 393–398.
- 53. Enserink L, Delahaye M and Maas H, 1993 *Reproductive strategy of* Daphnia magna *implications for chronic toxicity tests*. Aquatic Toxicology, **25**, 111–123.
- 54. European Chemicals Bureau (ECB), 2005 European Chemical Substances Information System (ESIS). Version 3.40, July 2005. Available from: <u>http://ecb.jrc.it/existing-chemicals/</u> ⇒ ESIS-button [Accessed 5 February 2007]
- 55. Van Vlaardingen P L A, Traas T P, Wintersen A M and Aldenberg T, 2004 *ETX* 2.0. *A* program to calculate hazardous concentrations and fraction affected, based on normally distributed toxicity data. Report No. 601501028/2004. Bilthoven, the Netherlands: National Institute for Public Health and the Environment (RIVM).
- European Commission, 2005 European Union Risk Assessment Report: Chromium trioxide, sodium chromate, sodium dichromate, ammonium dichromate, potassium dichromate. Series: 3rd Priority List, Volume 53. Final Report June 2005. EUR 21508 EN. European Chemicals Bureau, Institute for Health and Consumer Protection. Luxembourg: Office of Official Publications of the European Communities. Available from: <u>http://ecb.jrc.it/DOCUMENTS/Existing-Chemicals/RISK_ASSESSMENT/REPORT/chromatesreport329.pdf</u> [Accessed 24 February 2006]
- 57. Ferard J F, Vasseur P and Jouany J M, 1983 Value of dynamic tests in acute ecotoxicity assessment in algae. In Proceedings of the Ninth Annual Aquatic Toxicity Workshop, edited by W C McKay, 38–56. Canadian Technical Report of Fisheries and Aquatic Sciences No. 1163. Edmonton, Canada: University of Alberta.
- Fishbein L, 1984 Overview of analysis of carcinogenic and/or mutagenic metals in biological and environmental samples I. Arsenic, beryllium, cadmium, chromium and selenium. International Journal of Environmental Analytical Chemistry, **17**, 113– 170.
- 59. Francko D A, Delay L and Al Hamdani S, 1993 *Effect of hexavalent chromium on photosynthetic rates and petiole growth in* Nelumbo lutea *seedlings*. Journal of Aquatic Plant Management, **31**, 29–33.

- 60. Frey B E, Riedel G F, Bass A E and Small L F, 1983 *Sensitivity of estuarine phytoplankton to hexavalent chromium*. Estuarine Coastal and Shelf Science, 17, 181–187.
- 61. Friis J C, Holm C and Halling-Sorensen B, 1998 *Evaluation of elemental composition of algal biomass as toxical endpoint*. Chemosphere, **37**, 2665–2676.
- 62. Elbetieha A and Al-Hamood M H, 1997 *Long-term exposure of male and female mice to trivalent and hexavalent chromium compounds: effect on fertility.* Toxicology, **116**, 39–47.
- 63. Gardner M J and Comber S D W, 2003 *Chromium redox speciation in natural waters*. Journal of Environmental Monitoring, **5**, 1–5.
- 64. Gendusa T C, Beitinger T L and Rodgers J H, 1993 *Toxicity of hexavalent chromium from aqueous and sediment sources to Pimephales promelas and Ictalurus punctatus*. Bulletin of Environmental Contamination and Toxicology, **50**, 144–151.
- Goodfellow Jr W L and Rue W J, 1989 Evaluation of a chronic estimation toxicity test using Mysidopsis bahia. In Aquatic Toxicology and Hazard Assessment (Vol. 12) (ed. U M Cowgill and L R Williams), pp. 333–344. ASTM STP 1027. West Conshohocken, PA: American Society for Testing and Materials.
- 66. Gorbi G, Corradi M G, Invidia M, Rivara L and Bassi M, 2002 *Is Cr(VI) toxicity to* Daphnia magna *modified by food availability or algal exudates? The hypothesis of a specific chromium/algae/exudates interaction.* Water Research, **36**, 1917–1926.
- Govindarajan S, Valsaraj C P, Mohan R, Hariprasad V and Ramasubramanian R, 1993 *Toxicity of heavy metals in aquaculture organisms* Penaeus indicus, Perna viridis, Artemia salina *and* Skeletonema costatum. Pollution Research, **12**, No. 3, 187–189.
- 68. Grande M and Andersen S, 1983 Lethal effects of hexavalent chromium, lead and nickel on young stages of Atlantic salmon (Salmo salar L.) in soft water. Vatten, **39**, No. 4, 405–416.
- 69. Greenberg R R and Zeisler R, 1988 *A radiochemical procedure for ultratrace determination of chromium in biological materials.* Journal of Radioanalytical and Nuclear Chemistry, **124**, No. 1, 5–20.
- Griepink B and Tolg G, 1989 Sample digestion for the determination of elemental traces in matrices of environmental concern. Pure and Applied Chemistry, 61, No. 6, 1139–1146.
- 71. Hadjispyrou S, Kungolos A and Anagnostopoulos A, 2001 *Toxicity, bioaccumulation, and interactive effects of organotin, cadmium, and chromium on* Artemia franciscana. Ecotoxicology and Environmental Safety, **49**, 179–186.
- 72. Haglund K, Bjorklund M, Gunnare S, Sandberg A, Olander U and Pedersen M, 1996 New method for toxicity assessment in marine and brackish environments

using the macroalga Gracilaria tenuistipitata (*Gracilariales, Rhodophyta*). Hydrobiologia, **327**, 317–325.

- 73. Halling-Sorensen B, 2000 *Algal toxicity of antibacterial agents used in intensive farming*. Chemosphere, **40**, No. 7, 731–739.
- 74. Henshaw J M, Heithmar E M and Hinners T A, 1989 Inductively coupled plasma mass spectrometric determination of trace elements in surface waters subject to acidic deposition. Analytical Chemistry, **61**, 335–342.
- Hickey C W, 1989 Sensitivity of four New Zealand cladoceran species and Daphnia magna to aquatic toxicants. New Zealand Journal of Marine Freshwater Research, 23, 131–137.
- 76. Hickey C W, Blaise C and Costan G, 1991 *Microtesting appraisal of ATP and cell recovery toxicity end-points after acute exposure of* Selenastrum capricornutum *to selected chemicals*. Environmental Toxicology and Water Quality, **6**, 383–403.
- 77. Hogendoorn-Roozemond A S, Ten Holder V J H M, Strik J J T W A, Kolar Z and Koeman J A, 1978 The influence of the pH on the toxicity of hexavalent chromium to rainbow trout (Salmo gairdnerii). In Aquatic Pollutants Transformation and Biological Effects. Proceedings of the Second International Symposium on Aquatic Pollutants, edited by O Hutzinger, I H VanLelyveld and B C J Zoetman, 477–478. Oxford: Pergamon.
- 78. Holland G A, Lasater J E, Neumann E D and Eldridge W E, 1960 *Toxic effects of organic and inorganic pollutants on young salmon and trout.* State of Washington Department of Fish (Seattle, WA) Research Bulletin No. 5, 263.
- Division of Specialized Information Services (SIS) of the US National Library of Medicine (NLM), 2005 Toxicology Data Network (TOXNET®): Hazardous Substances Data Bank (HSDB®) [online]. Bethesda, MD: SIS. <u>http://toxnet.nlm.nih.gov/</u> [Accessed 5 February 2007]
- 80. Hutchinson T H, Williams T D and Eales G J, 1994 *Toxicity of cadmium, hexavalent chromium and copper to marine fish larvae (*Cyprinodon variegatus) *and copepods* (Tisbe battagliai). Marine Environmental Research, **38**, 275–290.
- O'Neill I K, Schuller P and Fishbein L, 1986 Editors Environmental Carcinogens. Methods of Analysis and Exposure Measurement. Volume 8. Some Metals: As, Be, Cd, Cr, Ni, Pb, Se, Zn, (i) 141–158; (ii) 291–317; (iii) 433–440. IARC Scientific Publications No. 71. Lyon, France: World Health Organization, International Agency for Research on Cancer (IARC).
- 82. International Agency for Research on Cancer (IARC), 1990 *Chromium, nickel and welding*. IARC Monographs on the Evaluation of Carcinogenic Risks to Humans, Volume 49, 49–256. Lyon, France: World Health Organization, IARC.
- 83. Ivankovic S and Preussmann R, 1975 Absence of toxic and carcinogenic effects after administration of high doses of chromium oxide pigment in subacute and long-term feeding experiments in rats. Food and Cosmetics Toxicology, **13**, 347–351.

- 84. James B R and Bartlett R J, 1983 *Behavior of chromium in soils. V. Fate of organically-complexed Cr (III) added to soil.* Journal of Environmental Quality, 12, 169–172.
- 85. Jop K M, 1989 Acute and rapid chronic toxicity of hexavalent chromium to five marine species. In Aquatic Toxicology and Hazard Assessment (Vol. 12) (ed. U M Cowgill and L R Williams), pp. 251–260. ASTM STP 1027. West Conshohocken, PA: American Society for Testing and Materials (ASTM).
- 86. Kamojia R, Junaid M and Murthy R, 1996 *Chromium induced teratogenicity in female rat*. Toxicology Letters, **89**, 207–213.
- 87. Klimisch H-J, Andreae M and Tillmann U, 1997 *A systematic approach for evaluating the quality of experimental toxicological and ecotoxicological data.* Regulatory Toxicology and Pharmacology, **25**, 1–5.
- 88. Kranz H and Gercken J, 1987 *Effects of sublethal concentrations of potassium dichromate on the occurrence of splenic melano-macrophage centers in juvenile plaice*, Pleuronectes platessa, *L.* Journal of Fish Biology, **31**, 75–80.
- 89. Kroliczewska B, Zawadzki W, Dobrzanski Z and Kaczmarek-Oliwa A, 2004 *Changes in selected serum parameters of broiler chickens fed supplemental chromium.* Journal of Animal Physiology and Animal Nutrition, **88**, 393–400.
- Krull I S, Panaro K W and Gershman L L, 1983 Trace analysis and speciation for Cr(VI) and Cr(III) via HPLC-direct current plasma emission spectroscopy (HPLC-DCP). Journal of Chromatographic Science, 21, 460–472.
- Kühn R and Pattard M, 1990 Results of the harmful effects of water pollutants to green algae (Scenedesmus subspicatus) in the cell multiplication inhibition test. Water Research, 24, 31–38.
- Kühn R, Pattard M, Pernak K D and Winter A, 1988 Schadstoffwirkungen von Umweltchemikalien im Daphnien-Reproduktions-Test als Grundlage für die Bewertung der Umweltgefaehrlichkeit in aquatischen Systemen. Report No. 10603052. Berlin: Institutes für Wasser, Boden- und Lufthygiene des Bundesgesundheitsamtes.
- Kühn R, Pattard M, Pernak K D and Winter A, 1989 Results of the harmful effects of water pollutants to Daphnia magna in the 21 day reproduction test. Water Research, 23, 501–510.
- Lussier S M, Gentile J H and Walker J, 1985 Acute and chronic effects of heavy metals and cyanide on Mysidopsis bahia (Crustacea, Mysidacea). Aquatic Toxicology, 7, 25–35.
- 95. MacDonald J M, Shields J D and Zimmer-Faust R K, 1988 Acute toxicities of eleven metals to early life-history stages of the yellow crab Cancer anthonyi. Marine Biology, **98**, No. 2, 201–207.
- 96. MacKenzie R, Byerrum R, Decker C, Hoppert C and Langham R, 1958 *Chronic toxicity studies. II. Hexavalent and trivalent chromium administered in drinking*

water to rats. American Medical Association Archives of Industrial Health, **18**, 232–234.

- 97. Madoni P, Davoli D and Gorbi G, 1994 *Acute toxicity of lead, chromium and other heavy metals to ciliates from activated sludge plants.* Bulletin of Environmental Contamination and Toxicology, **53**, 420–425.
- 98. Mallick N, Shardendu P and Rai L C, 1996 *Removal of heavy metals by two free floating aquatic macrophytes*. Biomedical and Environmental Science, **9**, No. 4, 399–407.
- Manelis R, Hornung H, Fishelson L and Yawetz A, 1993 The effects of exposure to heavy metal ions on cytochrome-B5 and components of the mixed function oxidases from the digestive gland microsomes of the mollusk Monodonta turbinata. Water Science and Technology, 27, 473–480.
- 100. Malinski T, Fish J and Matusiewicz H, 1988 *Determining ultratrace metal concentrations by inductively coupled plasma emission spectrometry.* American Water Works Association Journal, **80**, 81–85.
- 101. Manzo S, 2004 *Sea urchin embryotoxicity test proposal for a simplified bioassay.* Ecotoxicology and Environmental Safety, **57**, 123–128.
- 102. McCulloch W L and Rue W J, 1989 Evaluation of seven-day chronic toxicity estimation test using Cyprinodon variegatus. In Aquatic Toxicology and Hazard Assessment (Vol. 12) (ed. U M Cowgill and L R Williams), pp. 355–364. ASTM STP 1027. West Conshohocken, PA: American Society for Testing and Materials (ASTM).
- Mearns A J, Oshida P S, Sherwood M J, Young D R and Reish D J, 1976 Chromium effects on coastal organisms. Journal of Water Pollution Control Federation, 48, No. 8, 1929–1939.
- 104. Meisch H-U and Schmitt-Beckmann I, 1979 *Influence of tri and hexavalent chromium on two Chlorella strains*. Zeitschrift für Pflanzenphysiologie, **94**, 231–239.
- 105. Budavari S, O'Neil M J, Smith A, Heckelman P E and Kinneary J F, 1996 Editors *The Merck Index: An Encyclopaedia of Chemicals, Drugs, and Biologicals* (12th edn.). Rahway, NJ: Merck & Co., Inc.
- 106. Missimer C L, Lemarie D P and Rue W L, 1989 Evaluation of a chronic estimation toxicity test using Skeletonema costatum. In Aquatic Toxicology and Hazard Assessment (Vol. 12) (ed. U M Cowgill and L R Williams), pp. 345–354. ASTM STP 1027. West Conshohocken, PA: American Society for Testing and Materials (ASTM).
- 107. Mortimer M R and Miller G J, 1994 Susceptibility of larval and juvenile instars of the sand crab, Portunus pelagicus (*L*), to sea-water contaminated by chromium, nickel or copper. Australian Journal of Marine and Freshwater Research, **45**, 1107–1121.

- 108. Mount DI, 1982 *Description of the toxicity tests performed on Cr+6 using Cladocerans*. Duluth, MN: US Environmental Protection Agency (US EPA). [Memo to C. Stephan, US EPA, Duluth, MN, as cited in ECOTOX database].
- 109. Mount D I and Norberg T J, 1984 *A seven-day life-cycle cladoceran toxicity test*. Environmental and Toxicological Chemistry, **3**, No. 3, 425–434.
- 110. Munzinger A and Monicelli F, 1992 *Heavy metal co-tolerance in a chromium tolerant strain of* Daphnia magna. Aquatic Toxicology, **23**, No. 3/4, 203–216.
- 111. Nalecz-Jawecki G and Sawicki J, 1998 *Toxicity of inorganic compounds in the Spirotox test: a miniaturized version of the* Spirostomum ambiguum *test.* Archives of Environmental Contamination and Toxicology, **34**, No. 1, 1–5.
- 112. National Academy of Sciences (NAS), 1974 *Medical and Biological Effects of Environmental Pollutants: Chromium*. Washington, DC: National Academy Press.
- Norberg-King T J, 1989 An evaluation of the fathead minnow seven-day subchronic test for estimating chronic toxicity. Environmental Toxicology and Chemistry, 8, No. 11, 1075–1089.
- 114. Nyholm N, 1991 *Toxic effects on algal phosphate uptake*. Environmental Toxicology and Chemistry, **10**, 581–584.
- 115. Olson P A, 1958 Comparative toxicity of Cr(VI) and Cr(III) in salmon, (i) 215–218. Biological Research – Annual Report 1957. HW-53500. Richland, WA: Hanford Atomic Products Operation.
- 116. Olson P A and Foster R F, 1957 Further studies on the effect of sodium dichromate on juvenile chinook salmon, (i) 214–224. Biological Research – Annual Report 1956. HW-47500. Richland, WA: Hanford Atomic Products Operation.
- 117. Olson P A and Foster R F, 1956. Effect of chronic exposure to sodium dichromate on young chinook salmon and rainbow trout, (i) 35–48. Biological Research – Annual Report 1955. HW-41500. Richland, WA: Hanford Atomic Products Operation.
- 118. O'Neill J G, 1981 *The humoral immune response of* Salmo trutta *L. and* Cyprinus carpio *L. exposed to heavy metals.* Journal of Fish Biology, **19**, 297–306.
- 119. Oshida P S and Word L S, 1982 *Bioaccumulation of chromium and its effects on reproduction in* Neanthes arenaceodentata (*Polychaeta*). Marine Environmental Research, **7**, 167–174.
- 120. Oshida P S, Word L S and Mearns A J, 1981 *Effects of hexavalent and trivalent chromium on the reproduction of* Neanthes arenaceodentata *(Polychaeta)*. Marine Environmental Research, **5**, 41–49.
- 121. Oshida P S, Mearns A J, Reish D J and Word C S, 1976 *The effects of hexavalent and trivalent chromium on* Neanthes arenaceodentata (*Polychaeta annelida*). Project No. TM225. El Segundo, CA: Southern California Coastal Water Research.

- 122. Patrick R, Cairns J Jr and Scheier A, 1968 The relative sensitivity of diatoms, snails, and fish to twenty common constituents of industrial wastes. Progressive Fish-Culturist, **30**, No. 3, 137–140.
- Pickering Q H, 1980 Chronic toxicity of hexavalent chromium to the fathead minnow (Pimephales promelas). Archives of Environmental Contamination and Toxicology, 9, 405–413.
- 124. Pickering Q H, 1988 Evaluation and comparison of two short-term fathead minnow tests for estimating chronic toxicity. Water Research, **22**, No. 7, 883–893.
- 125. Pickering Q H and Lazorchak J M, 1995 *Evaluation of the robustness of the fathead minnow*, Pimephales promelas, *larval survival and growth test*, *U.S. EPA Method 1000.0*. Environmental Toxicology and Chemistry, **14**, No. 4, 653–659.
- 126. Pillard D A, Rocchio P M, Cassidy K M, Stewart S M and Vance B D, 1987 *Hexavalent chromium effects on carbon assimilation in* Selenastrum capricornutum. Bulletin of Environmental Contamination and Toxicology, **38**, No. 4, 715–721.
- 127. Plantz M R, Fritz J S, Smith F G and Houk R S, 1989 Separation of trace metal complexes for analysis of samples of high salt content by inductively coupled plasma mass spectrometry. Analytical Chemistry, **61**, 149–153.
- 128. Radetski C M, Ferard J F and Blaise C, 1995 *A semistatic microplate-based phytotoxicity test*. Environmental Toxicology and Chemistry, **14**, No. 2, 299–302.
- 129. Rai U N, Tripathi R D and Kumar N, 1992 *Bioaccumulation of chromium and toxicity on growth, photosynthetic pigments, photosynthesis, in vivo nitrate reductase activity and protein content in a chlorococcalean green alga* Glaucocystis nostochinearum *Itzigsohn*. Chemosphere, **25**, 1721–1732.
- 130. Rao C N, Vijayaraghavan M and Rao B S N, 1983 *Effect of long-term feeding of chromate treated parboiled rice in chicks and mice.* Indian Journal of Medical Research, **77**, 353–358.
- 131. Rao K R and Doughtie D G, 1984 *Histopathological changes in grass shrimp exposed to chromium, pentachlorophenol and dithiocarbamates.* Marine Environmental Research, **14**, 371–395.
- 132. Reish D J and Carr R S, 1978 *The effect of heavy metals on the survival, reproduction, development and life cycles for two species of polychaetous annelids.* Marine Pollution Bulletin, **9**, No. 1, 24–27.
- 133. Reish D J, Martin J M, Piltz F M and Word J Q, 1976 *The effect of heavy metals on laboratory populations of two polychaetes with comparisons to the water quality conditions and standards in Southern Caliornia*. Water Research, **10**, 299–302.
- 134. Rocchetta I, Ruiz L B, Magaz G and Conforti V T D, 2003 *Effects of hexavalent chromium in two strains of* Euglena gracilis. Bulletin of Environmental Contamination and Toxicology, **70**, 1045–1051.

- 135. Roche H and Boge G, 1996 Fish blood parameters as a potential tool for identification of stress caused by environmental factors and chemical intoxication. Marine Environmental Research, 41, 27–43.
- 136. Sastry K V and Sunita K, 1983 *Enzymological and biochemical changes produced by chronic chromium exposure in a teleost fish,* Channa punctatus. Toxicology Letters, **16**, No. 1/2, 9–15.
- 137. Sauter S, Buxton K S, Macek K J and Petrocelli S R, 1976 *Effects of exposure to heavy metals on selected freshwater fish*. EPA-600/3-76-105. Duluth, MN: US Environmental Protection Agency (US EPA).
- 138. Schaller H and Neeb R, 1987 Gas-chromatographic elemental analysis via di(trifluoroethyl)dithiocarbamato-3 chelates X. Capillary gas chromatography at the pg-level determination of Co and Cr[VI] besides Cr[III] in river water. Fresenius Journal of Analytical Chemistry **327**, 170–174.
- 139. Schmidt J A and Andren A W, 1984 *Deposition of airborne metals into the Great Lakes: an evaluation of past and present estimates.* Advances in Environmental Science and Technology, **14**, 81–103.
- 140. Sherwood M J, 1975 *Toxicity of chromium to fish*, (i) 61–62. Annual Report 1974. El Segundo, CA: Southern California Coastal Water Research.
- 141. Sinha S, Rai U N, Tripathi R D and Chandra P, 1993 Chromium and manganese uptake by Hydrilla verticillata (*If*) Royle – amelioration of chromium toxicity by manganese. Journal of Environmental Science and Health Part A: Environmental Science and Engineering & Toxic and Hazardous Substance Control, 28, 1545– 1552.
- 142. Slooff W and Canton J H, 1983 *Comparison of the susceptibility of 11 fresh-water species to eight chemical compounds. 2. (Semi) chronic toxicity tests.* Aquatic Toxicology, **4**, 271–282.
- 143. Sobrero M C, Beltrano J and Ronco A E, 2004 Comparative response of Lemnaceas clones to copper(II), chromium(VI), and cadmium(II) toxicity. Bulletin of Environmental Contamination and Toxicology, 73, 416–423.
- 144. Sornaraj R, Baskaran P and Thanalakshmi S, 1995 *Effects of heavy metals on some physiological responses of air-breathing fish* Channa punctatus (*Bloch*). Environmental Ecology, **13**, No. 1, 202–207.
- 145. Soto E, Larrain A and Bay-Schmith E, 2000 *Sensitivity of* Ampelisca araucana *juveniles (Crustacea amphipoda) to organic and inorganic toxicants in tests of acute toxicity.* Bulletin of Environmental Contamination and Toxicology, **64**, 574–578.
- 146. Spehar R L and Fiandt J T, 1986. Acute and chronic effects of water quality criteriabased metal mixtures on three aquatic species. Environmental and Toxicological Chemistry, **5**, No. 10, 917–931.
- 147. Staves R P and Knaus R M, 1985. *Chromium removal from water by three species of duckweeds*. Aquatic Botany, **23**, 261–273.

- 148. Stephenson R R and Watts S A, 1984 Chronic toxicity tests with Daphnia magna: the effects of different food and temperature regimes on survival, reproduction and growth. Environmental Pollution Series A – Ecological and Biological, 36, No. 2, 95– 107.
- Stevens D G and Chapman G A, 1984 Toxicity of trivalent chromium to early life stages of steelhead trout. Environmental and Toxicological Chemistry, 3, No. 1, 125–133.
- 150. Struijs J, van de Meent D, Peijenburg W J G M, van den Hoop M A G T and Crommentuijn T, 1997 Added risk approach to derive maximum permissible concentrations for heavy metals: how to take into account the natural background levels? Ecotoxicology and Environmental Safety, **37**, No. 2, 112–118.
- 151. Sun B, Yap L, Shi Z, Wang Y and Xie M, 1990 Effects of chromium (VI) on the growth phytoplankton in sea water. Journal of Ocean University of Qingdao/Qingdao Haiyang Daxue Xuebao, 20, No. 4, 1–8.
- 152. European Commission Joint Research Centre (JRC), 2003 Technical Guidance Document on risk assessment in support of Commission Directive 93/67/EEC on risk assessment for new notified substances and Commission Regulation (EC) No. 1488/94 on risk assessment for existing substances and Directive 98/8/EC of the European Parliament and of the Council concerning the placing of biocidal products on the market. Part II. EUR 20418 EN/2. Luxembourg: Office for Official Publications of the European Communities. Available from: <u>http://ecb.jrc.it/tgdoc</u> [Accessed 5 February 2007]
- 153. Trabalka J R and Gehrs C W, 1977 *An observation on the toxicity of hexavalent chromium to* Daphnia magna. Toxicology Letters, **1**, 131–134.
- 154. Torgrimsen T, 1982 *Analysis of chromium.* In Biological and Environmental Aspects of Chromium (ed. S Langård), pp. 65–99. New York: Elsevier Biomedical Press.
- 155. Urasa I T and Nam S H, 1989 Direct determination of chromium(III) and chromium(VI) with ion chromatography using direct current plasma emission as element-selective detector. Journal of Chromatographic Science, **27**, 30–37.
- 156. US Environmental Protection Agency (US EPA), 2001 Integrated Risk Information System for Chromium III Insoluble salts [online]. Integrated Risk Information System (IRIS) Database for Risk Assessment. Washington, DC: US EPA.
- 157. US Environmental Protection Agency (US EPA), 2001 Integrated Risk Information System for Chromium VI [online]. Integrated Risk Information System (IRIS) Database for Risk Assessment. Washington, DC: US EPA.
- 158. US Environmental Protection Agency (US EPA), 1980 *Ambient Water Quality Criteria Document Chromium* – 1980. US EPA 440/5-80-035. Washington, DC: US EPA.
- 159. US Environmental Protection Agency (US EPA), 1985 *Ambient Water Quality Criteria Document Chromium* – 1984. US EPA 440/5-84-029. Washington, DC: US EPA.

- 160. US Environmental Protection Agency (US EPA), 1986 Quality Criteria for Water 1986, (i) Chromium(VI). US EPA 440/5-86-001 (the 'Gold Book'). Washington, DC: US EPA. Available from: <u>http://www.epa.gov/waterscience/criteria/goldbook.pdf</u> [Accessed 26 January 2006]
- 161. US Environmental Protection Agency (US EPA), 1984 *Health assessment document for chromium*. EPA 600/8-83-014F. Research Triangle Park, NC: US EPA, Environmental Assessment and Criteria Office.
- 162. US Environmental Protection Agency (US EPA), 1997 Special report on environmental endocrine disruption: an effects assessment and analysis. EPA/630/R-96/012. Washington, DC: US EPA, Risk Assessment Forum.
- 163. Van der Meer C, Teunissen C and Boog T F M, 1988 *Toxicity of sodium chromate and 3,4-dichloroaniline to crustaceans*. Bulletin of Environmental Contamination and Toxicology, **40**, No. 2, 204–211 (OECDG Data File).
- 164. Van Der Putte I, Laurier M B H M and Van Eijk G J M, 1982 *Respiration and* osmoregulation in rainbow trout (Salmo gairdneri) exposed to hexavalent chromium at different pH values. Aquatic Toxicology, **2**, 99–112.
- 165. Van der Putte I, Van Der Galien W and Strik J J T W A, 1982 *Effects of hexavalent chromium on rainbow trout (*Salmo gairdneri) *after prolonged exposure at two different pH levels*. Ecotoxicology and Environmental Safety, **6**, 246–257.
- 166. Van Leeuwen C J, Niebeek G and Rijkevoer M, 1987 *Effects of chemical stress on the population dynamics of* Daphnia magna: *a comparison of two test procedures.* Ecotoxicology and Environmental Safety, **14**, 1–11.
- 167. Veillon C, 1989 *Analytical chemistry of chromium*. Science of the Total Environment, **86**, 65–68.
- 168. Vranken G, Vandergaeghen R and Heip C, 1991 *Effects of pollutants on life-history parameters of the marine nematode* Monhystera disjuncta. ICES Journal of Marine Science, **48**, 325–334.
- 169. Wagner C and Løkke H, 1991 *Estimation of ecotoxicological protection levels from NOEC toxicity data.* Water Research, **25**, 1237–1242.
- 170. Wang Y T and Shen H, 1993 Biological reduction of hexavalent chromium with simultaneous degradation of aromatic pollutants. In Proceedings of the 66th Annual Conference and Exposition of the Water Environment Federation (Vol. 1), 385–394. Alexandria, VA: Water Environment Federation.
- 171. Watling H R, 1983 *Comparative study of the effects of metals on the settlement of* Crassostrea gigas. Bulletin of Environmental Contamination and Toxicology, **31**, 344–351.
- 172. World Health Organization (WHO), 2004 Guidelines for Drinking-Water Quality. Volume 1: Recommendations (3rd edn.), (i) 334–335. Geneva: WHO. Available from: <u>http://www.who.int/water_sanitation_health/dwq/gdwq3/en/index.html</u> [Accessed 5 February 2007]
- 76 Science Report Proposed EQS for chromium

- 173. World Health Organization (WHO), 1988 Environmental Health Criteria 61: Chromium. International Programme on Chemical Safety (IPCS). Geneva: WHO. Available from: <u>http://www.who.int/ipcs/publications/ehc/en/</u> [Accessed 5 February 2007]
- 174. Wilson W B and Freeburg L R, 1980 *Toxicity of metals to marine phytoplankton cultures.* EPA-600/3-80-025. Narragansett, RI: US Environmental Protection Agency.
- 175. Wong C K and Pak A P, 2004 Acute and subchronic toxicity of the heavy metals copper, chromium, nickel, and zinc, individually and in mixture, to the freshwater copepod Mesocyclops pehpeiensis. Bulletin of Environmental Contamination and Toxicology, **73**, 190–196.
- 176. Wong C K, 1993 *Effects of chromium, copper, nickel and zinc on longevity and reproduction of the cladoceran* Moina macrocopa. Bulletin of Environmental Contamination and Toxicology, **50**, 633–639.
- 177. Zabel T F and Cole S, 1999 *The derivation of environmental quality standards for the protection of aquatic life in the UK.* Journal of the Chartered Institution of Water and Environmental Management, **13**, 436–440.
- 178. Zarafonetis J H and Hampton R E, 1974 *Some effects of small concentrations of chromium on growth and photosynthesis in algae*. Michigan Academy of Science, Arts and Letters, **6**, No. 4, 417–421.
- Zaroogian G E and Johnson M, 1983 Chromium uptake and loss in the bivalves Crassostrea virginica and Mytilus edulis. Marine Ecology-Progress Series, **12**, 167– 173.
- 180. Fromm P O and Stokes R M, 1962 *Assimilation and metabolism of chromium by trout*. Journal of the Water Pollution Control Federation, **34**, 1151.
- 181. Calamari D, Gaggino G F and Pacchetti G, 1982 *Toxicokinetics of low levels of Cd, Cr, Ni and their mixtures in long-term treatment on* Salmo gairdneri *Rich.* Chemosphere, **11**, 59–70.
- 182. Janus J A and Krajnc E I, 1990 *Integrated Criteria Document Chromium: Effects Appendix*. National Institute for Public Health and the Environment (RIVM) Report No. 710401002. Bilthoven, The Netherlands: RIVM.
- 183. Braunschweiler H, Mattsoff L and Assmuth T, 1996 *Ecotoxicological assessment of CCA (Chromium, Copper, Arsenic) and CC (Chromium, Copper) wood preservatives*. Helsinki: Finnish Environment Institute.
- 184. Mance G, Brown V M, Gardiner J and Yates J, 1984 *Proposed Environmental Quality Standards for List II substances in water: chromium*. TR 207. Prepared for the Department of the Environment (DoE). Medmenham, Buckinghamshire: WRc.
- 185. Hunt S M, Hedgecott S, 1992 Revised Environmental Quality Standards for chromium in water (DWQ 9026). Final Report to the Department of the Environment (DoE). Report No. DoE 2858-M/1. Medmenham, Buckinghamshire: WRc.

- 186. Canivet V, Chambon P and Gibert J, 2001 *Toxicity and bioaccumulation of arsenic and chromium in epigean and hypogean freshwater macroinvertebrates.* Archives of Environmental Contamination and Toxicology, **40**, 345–354.
- 187. Greene J C, Miller W E, Debacon M, Long M A and Bartels C L, 1988 Use of Selenastrum capricornutum to assess the toxicity potential of surface and ground water contamination caused by chromium waste. Environmental Toxicology and Chemistry, 7, 35–39.
- 188. Adema D M M and De Zwart D, 1984 Research for a useful combination of test methods to determine the aquatic toxicity of environmentally dangerous chemicals. Rep. No. 668114-003. Natl. Inst. Public Health Environ. Hyg. 15p (DUT). Cited in US Environmental Protection Agency 2006 ECOTOX User Guide: ECOTOXicology Database System. Version 4.0. Available from: <u>http://cfpub.epa.gov/ecotox/</u> [Accessed 5 February 2007]
- Keller A E and Zam S G, 1991 The Acute toxicity of selected metals to the freshwater mussel, Anodonta imbecillis. Environmental Toxicology and Chemistry, 10, No. 4, 539–546.
- 190. Williams P L and Dusenbery D B, 1990 Aquatic toxicity testing using the nematode, Caenorhabditis elegans. Environmental Toxicology and Chemistry, **9**, No. 10, 1285– 1290.
- 191. Dorn P B, Rodgers J H, Jop K M, Raia J C and Dickson K L, 1987 *Hexavalent chromium as a reference toxicant in effluent toxicity tests*. Environmental Toxicology and Chemistry, **6**, No. 6, 435–444.
- 192. Wernersson A S and Dave G, 1997 *Phototoxicity identification by solid phase extraction and photoinduced toxicity to* Daphnia magna. Archives of Environmental Contamination and Toxicology, **32**, 268–273.
- 193. Kim S D, Park K S and Gu M B, 2002 *Toxicity of hexavalent chromium to* Daphnia magna: *influence of reduction reaction by ferrous iron*. Journal of Hazardous Materials, **93**, 155–164.
- 194. Dowden M, 1961 *Cumulative toxicities of some inorganic salts to* Daphnia magna *as determined by median tolerance limits.* Proceedings of the Lousiana Academy of Sciences, **23**, 77–85.
- 195. Ewell W S, Gorsuch J W, Kringle R O, Robillard K A and Spiegel R C, 1986 Simultaneous evaluation of the acute effects of chemicals on seven aquatic species. Environmental Toxicology and Chemistry, **5**, No. 9, 831–840.
- 196. Tinsley D, 1987 *Environmental standards for freshwater life III (MDE 9163 SLD)*. Final report to the Department of the Environment (DoE). WRc report DoE 1494-M. Medmenham, Buckinghamshire: WRc.
- 197. Krassoi F R and Julli M, 1994 Chemical batch as a factor affecting the acute toxicity of the reference toxicant potassium dichromate to the Cladoceran-Moina australiensis (Sars). Bulletin of Environmental Contamination and Toxicology, **53**, 153–157.
- 78 Science Report Proposed EQS for chromium

- 198. Centano M D F, Brendonck L and Persoone G, 1993 Acute toxicity tests with Streptocephalus proboscideus (crustacea, branchiopoda: anostraca): influence of selected environmental conditions. Chemosphere, **27**, No. 11, 2213–2224.
- 199. Brkovic-Popovic I and Popovic M, 1977 *Effects of heavy metals on survival and respiration rate of tubificid worms: part I effects on survival*. Environmental Pollution, **13**, 65.
- Anusuya D and Christry I, 1999 Effects of chromium toxicity on hatching and development of tadpoles of Bufo melanostictis. Journal of Environmental Biology, 20, No. 4, 321–323.
- 201. Kusk K O and Nyholm N, 1991 *Evaluation of a phytoplankton toxicity test for a water pollution assessment and control*. Archives of Environmental Contamination and Toxicology, **20**, 375–379.
- 202. Elbetieha A and Al-Hamood M H, 1997 *Long-term exposure of male and female mice to trivalent and hexavalent chromium compounds: effect on fertility.* Toxicology, **116**, 39–47.

List of abbreviations

AA	annual average
AAS	atomic absorption spectroscopy
AES	graphite spark atomic emission spectrometry
AF	assessment factor
BCF	bioconcentration factor
BNC	base-neutralising capacity
bw	body weight
CAS	Chemical Abstracts Service
CI	confidence interval
Defra	Department for Environment, Food and Rural Affairs
DO	dissolved oxygen
EC50	concentration effective against 50% of the organisms tested
ECB	European Chemicals Bureau
ECD	electron capture detection
ECx	concentration effective against X% of the organisms tested
ET50	exposure time at which the test concentration is effective against 50% of the organisms tested
EQS	Environmental Quality Standard
GFAAS	graphite furnace atomic absorption spectrometry
GLP	Good Laboratory Practice (OECD)
HRGC	capillary column gas chromatography
HSDB	Hazardous Substances Data Bank
IC50	concentration at which the population effect of the organisms tested is inhibited by 50%
ICP-MS	inductively coupled plasma mass spectrometry
IRIS	Integrated Risk Information System
IUPAC	International Union of Pure and Applied Chemistry
KC	Klimisch Criteria
LC50	concentration lethal to 50% of the organisms tested
LCx	concentration lethal to X% of the organisms tested
LOAEL	lowest observed adverse effect level
LOEC	lowest observed effect concentration
It	long term

LT50	exposure time at which the test concentration is lethal to 50% of the organisms tested
MAC	maximum allowable concentration
MATC	maximum allowable toxicant concentration
MRL	minimum risk level
NAA	neutron activation analysis
NGO	non-governmental organisation
NOAEL	no observed adverse effect level
NOEC	no observed effect concentration
NR	not reported
OECD	Organisation for Economic Co-operation and Development
PNEC	predicted no-effect concentration
ppt	parts per trillion
RAR	Risk Assessment Report
SEPA	Scottish Environment Protection Agency
secpois	secondary poisoning
SNIFFER	Scotland & Northern Ireland Forum for Environmental Research
SSD	species sensitivity distribution
st	short term
TGD	Technical Guidance Document
UKTAG	UK Technical Advisory Group
US EPA	US Environmental Protection Agency
UV-vis	ultraviolet-visible
WFD	Water Framework Directive

ANNEX 1 Data quality assessment sheets

Identified and ordered by reference number (see References & Bibliography).

Data relevant for PNEC derivation were quality assessed as outlined in Section 2.6.

Reference	2
Information on the test energies	
Information on the test species	
Test species used	Nuria denricus
Life stage of the test species used	adult, 5 cm, 500 mg
Holding conditions prior to test	Not stated
Source of the test organisms	Not stated

Information on the test design	
Methodology used	Not stated
Form of the test substance	Potassium dichromate
Source of the test substance	Not stated
Type and source of the exposure medium	Not stated
Test concentrations used	Range between 194 and 472 μ g l ⁻¹
Number of replicates per concentration	Not stated
Number of organisms per replicate	Not stated
Nature of test system (static, semi-static or flow-through, duration, feeding)	Static
Measurement of exposure concentrations	No
Measurement of water quality parameters	Yes
Test validity criteria satisfied	Not stated
Water quality criteria satisfied	Not stated
Endpoint comment	WRc EQS and ECOTOX database have different effective concentrations. WRc = 1.7 mg l ⁻¹
Study conducted to GLP	Not stated

Reliability of study	Unknown
Relevance of study	Supporting information
Klimisch Code	4

Reference	3
Information on the test species	
	Mallaga attu
Test species used	Wallago attu
Life stage of the test species used	9.9 g
	0.0 g
Holding conditions prior to test	Not stated
Source of the test organisms	Not stated

Information on the test design	
Methodology used	Not stated
Form of the test substance	Potassium dichromate
Source of the test substance	Not stated
Type and source of the exposure medium	Not stated
Test concentrations used	Not stated
Number of replicates per concentration	Not stated
Number of organisms per replicate	Not stated
Nature of test system (static, semi-static or flow-through, duration, feeding)	Static
Measurement of exposure concentrations	No
Measurement of water quality parameters	Not stated
Test validity criteria satisfied	Not stated
Water quality criteria satisfied	Not stated
Endpoint comment	MATC reported as 250 μg l ⁻¹ ; NOEC as 500 μg l ⁻¹
Study conducted to GLP	Not stated

Reliability of study	Unknown
Relevance of study	Supporting information
Klimisch Code	4

Reference	12	
Information on the test species		
Test species used	Salmo gairdneri Rich.	
Life stage of the test species used	Adult, 150–200 g	
Holding conditions prior to test	Not stated	
Source of the test organisms	Not stated	

Information on the test design	
Methodology used	Not stated
Form of the test substance	Potassium dichromate
Source of the test substance	Not stated
Type and source of the exposure medium	Not stated
Test concentrations used	Not stated
Number of replicates per concentration	Not stated
Number of organisms per replicate	Not stated
Nature of test system (static, semi-static or flow-through, duration, feeding)	Flow-through
Measurement of exposure concentrations	Yes
Measurement of water quality parameters	Yes
Test validity criteria satisfied	Not stated
Water quality criteria satisfied	Not stated
Endpoint comment	
Study conducted to GLP	Not stated

Reliability of study	Unknown
Relevance of study	Supporting information
Klimisch Code	4

Reference	14
Information on the test species	
Test species used	Spirulina platensis
Life stage of the test species used	Not stated
Holding conditions prior to test	Not stated
Source of the test organisms	Laboratory culture; origin not stated

Information on the test design	
Methodology used	Not carried out to a standardised methodology.
Form of the test substance	Potassium dichromate
Source of the test substance	Not stated
Type and source of the exposure medium	Not stated
Test concentrations used	0.01, 0.1 1 and 10 mg l ⁻¹
Number of replicates per concentration	3
Number of organisms per replicate	Not stated
Nature of test system (static, semi-static or flow-through, duration, feeding)	Static
Measurement of exposure concentrations	No
Measurement of water quality parameters	Temperature
Test validity criteria satisfied	Not stated
Water quality criteria satisfied	Not stated
Endpoint comment	No analysis and very difficult to establish the extent of the effect. The relevance of the study therefore is in question.
Study conducted to GLP	Not stated

Reliability of study	Reliable with restriction
Relevance of study	Questionable relevance
Klimisch Code	3

Reference	15
Information on the test species	
Test species used	Pimephales promelas
Life stage of the test species used	Larvae
Holding conditions prior to test	Not stated
Source of the test organisms	Not stated

Information on the test design	
Methodology used	Not stated
Form of the test substance	Sodium dichromate
Source of the test substance	Not stated
Type and source of the exposure medium	Not stated
Test concentrations used	Not stated
Number of replicates per concentration	Not stated
Number of organisms per replicate	Not stated
Nature of test system (static, semi-static or flow-through, duration, feeding)	Flow-through
Measurement of exposure concentrations	Yes
Measurement of water quality parameters	Yes
Test validity criteria satisfied	Not stated
Water quality criteria satisfied	Not stated
Endpoint comment	
Study conducted to GLP	Not stated

Reliability of study	Unknown
Relevance of study	Supporting information
Klimisch Code	4

Reference	18
Information on the test encoder	
Information on the test species	
Test species used	Oncorhynchus mykiss
Life stage of the test species used	Gemetes
Holding conditions prior to test	Not stated
Source of the test organisms	Stock brood
Ŭ	

Information on the test design	
Methodology used	Not carried out to a standardised methodology.
Form of the test substance	Potassium dichromate
Source of the test substance	Merck
Type and source of the exposure medium	Diluent (not seawater)
Test concentrations used	0.0004–100 mg l ⁻¹
Number of replicates per concentration	Not stated (from graphs there appears to be no replication)
Number of organisms per replicate	Not stated (diluted sperm)
Nature of test system (static, semi-static or flow-through, duration, feeding)	Static
Measurement of exposure concentrations	Yes
Measurement of water quality parameters	Not stated
Test validity criteria satisfied	Not stated
Water quality criteria satisfied	Not stated
Endpoint comment	Effects based on measured concentrations, but no mention of replication. This appears to be a valid study. However, the sperm underwent significant preparation in the test so the relevance to the real world may be in question.
Study conducted to GLP	Not stated

Reliability of study	Reliable
Relevance of study	Relevant
Klimisch Code	2

Reference	31
Information on the test species	
Test species used	Hydrilla verticillata
Life stage of the test species used	Not stated
Holding conditions prior to test	Held under constant light at 25°C
Source of the test organisms	Field collected

Information on the test design	
Methodology used	Not carried out to a standardised methodology.
Form of the test substance	Potassium dichromate
Source of the test substance	Not stated
Type and source of the exposure medium	Hoaglands solution
Test concentrations used	0.001–1 mg l ⁻¹
Number of replicates per concentration	3
Number of organisms per replicate	1?
Nature of test system (static, semi-static or flow-through, duration, feeding)	Static
Measurement of exposure concentrations	Not stated
Measurement of water quality parameters	Not stated
Test validity criteria satisfied	Not stated
Water quality criteria satisfied	Not stated
Endpoint comment	No analysis. The relevance of the effect (peroxidase activity) is in question. Effects on growth only occurred at 1 mg l ⁻¹ .
Study conducted to GLP	Not stated

Reliability of study	Reliable with restriction
Relevance of study	Questionable relevance
Klimisch Code	3

Reference	34
Information on the test species	
Test species used	Odonthestes bonariensis
Life stage of the test species used	14 days
Holding conditions prior to test	Dechlorinated tap water, hardness 215 mg l ⁻¹ CaCO ₃ ; pH 7.4; 22 ± 1°C; dissolved oxygen (DO) ≥7 mg l ⁻¹
Source of the test organisms	Field fertilization of eggs from Lobos Lagoon (35°17' S, 59° 7' W, Lobos, Buenos Aires

Information on the test design	
Methodology used	Non-standard but well described
Form of the test substance	Potassium dichromate
Source of the test substance	Anedra
Type and source of the exposure medium	Dechlorinated tap water as above
Test concentrations used	Control + five test concentrations
Number of replicates per concentration	3
Number of organisms per replicate	10
Nature of test system (static, semi-static or flow-through, duration, feeding)	Semi-static renewal every 24 hours
Measurement of exposure concentrations	Yes
Measurement of water quality parameters	Yes
Test validity criteria satisfied	Yes
Water quality criteria satisfied	Yes
Endpoint comment	
Study conducted to GLP	Not stated

Reliability of study	Reliable
Relevance of study	Relevant
Klimisch Code	2

Reference	39
· · · · · · · · · · · · · · · · · · ·	
Information on the test species	
Test species used	Selenastrum capricornutum
Life stage of the test species used	Exponential growth
Holding conditions prior to test	Not stated
Source of the test organisms	Strain ATCC 22662

Information on the test design	
Methodology used	Not stated
Form of the test substance	Potassium dichromate
Source of the test substance	Not stated
Type and source of the exposure medium	Not stated
Test concentrations used	Not stated
Number of replicates per concentration	Not stated
Number of organisms per replicate	Not stated
Nature of test system (static, semi-static or flow-through, duration, feeding)	Not stated
Measurement of exposure concentrations	No
Measurement of water quality parameters	Yes
Test validity criteria satisfied	Not stated
Water quality criteria satisfied	Not stated
Endpoint comment	
Study conducted to GLP	Not stated

Reliability of study	Unknown
Relevance of study	Supporting information
Klimisch Code	4 (ECOTOX database document code M)

Reference	49
Information on the test species	
Test species used	Daphnia magna Straus
Life stage of the test species used	Neonate <24 hours
Holding conditions prior to test	ASTM hard water with organic additive at 20°C in groups of 10 animals per litre of medium
Source of the test organisms	Not stated

Information on the test design	
Methodology used	Not carried out to a standardised methodology,
	but the test procedure was described.
Form of the test substance	Sodium dichromate
Source of the test substance	Not stated
Type and source of the exposure medium	ASTM medium with an organic additive
Test concentrations used	control + six toxicant concentrations
Number of replicates per concentration	10
Number of organisms per replicate	One animal per litre of medium, fed <i>C. vulgaris</i> (0.322 mg carbon/daphnia/day).
Nature of test system (static, semi-static or flow-through, duration, feeding)	Static renewal every other day
Measurement of exposure concentrations	No
Measurement of water quality parameters	Yes
Test validity criteria satisfied	Not stated
Water quality criteria satisfied	Yes
Endpoint comment	Stated as total Cr concentration not as Cr ⁶⁺ ion
Study conducted to GLP	Not stated

Reliability of study	Reliable
Relevance of study	Relevant
Klimisch Code	2

Reference	61
Information on the test species	
Test species used	<i>Chlorella</i> sp.
Life stage of the test species used	Exponential growth
Holding conditions prior to test	Cultivated on a mechanical shaker (Gerhardt LS 5) with 100 rpm. The shaking was performed to improve gas exchange and reduce pH variation in the stock solutions. Every day the stock solution was diluted with fresh medium in order to keep it in exponential growth.
Source of the test organisms	Not stated

Information on the test design	
Methodology used	Amended ISO 8692
Form of the test substance	Potassium dichromate
Source of the test substance	Riedel-de Haën, Seelze, Germany, (UN No. 2811)
Type and source of the exposure medium	Algal medium
Test concentrations used	0, 0.1035, 0.207, 0.3105 mg l ⁻¹
Number of replicates per concentration	Not stated
Number of organisms per replicate	10 ³ cells/ml
Nature of test system (static, semi-static or flow-through, duration, feeding)	Static
Measurement of exposure concentrations	No – stock solution only
Measurement of water quality parameters	Yes
Test validity criteria satisfied	Not stated
Water quality criteria satisfied	Not stated
Endpoint comment	Non-standard endpoint – nitrogen content; study authors suggest refinement of test method required.
Study conducted to GLP	Not stated

Reliability of study	Unreliable
Relevance of study	Relevant
Klimisch Code	3

Reference	64

Information on the test species	
Test species used	Pimephales promelas
	Ictalurus punctatus
Life stage of the test species used	P. promelas: 3–14 days
	I. punctatus: 4 weeks
Holding conditions prior to test	Dechlorinated tap water; 23–26°C; pH 7.9–8.1;
	hardness 88–108 mEq I ⁻¹ ; DO 7.9–8.5 mg I ⁻¹ .
Source of the test organisms	P. promelas: established laboratory culture
	University of North Texas.
	<i>I. punctatus</i> : 2-week-old fish obtained from D &
	B Fish Farms in Crockett, Texas

Information on the test design	
Methodology used	Non-standard but described
Form of the test substance	Potassium dichromate
Source of the test substance	Fisher Scientific Co. (Fair Lawn, NJ)
Type and source of the exposure medium	Dechlorinated tap water, as for holding conditions
Test concentrations used	Range 0–12 mg l ⁻¹
Number of replicates per concentration	2
Number of organisms per replicate	10
Nature of test system (static, semi-static or flow-through, duration, feeding)	Static
Measurement of exposure concentrations	Yes on first and last days. Minimal difference found and mean used for computing LC50
Measurement of water quality parameters	Yes
Test validity criteria satisfied	Yes
Water quality criteria satisfied	Yes
Endpoint comment	
Study conducted to GLP	Not stated

Reliability of study	Reliable
Relevance of study	Relevant
Klimisch Code	2

Reference	66
Information on the test species	
Test species used	Daphnia magna (Straus)
Life stage of the test species used	<24 hours
Holding conditions prior to test	Same conditions as test without toxicant
Source of the test organisms	Italian Institute of Hydrobiology, Pallanza, Italy

Information on the test design	
Methodology used	Not carried out to a standardised methodology, but the test procedure was described.
Form of the test substance	Potassium dichromate
Source of the test substance	Not stated
Type and source of the exposure medium	Well water
Test concentrations used	3.5, 7 and 14 μ g l ⁻¹ Cr(VI) at two feeding levels
Number of replicates per concentration	6
Number of organisms per replicate	5
Nature of test system (static, semi-static or flow-through, duration, feeding)	Semi-static (food and medium renewed every other day) Half fed on 1.2×10^5 cells/ml of <i>S. acutus</i> and rest on 0.24×10^5 cells/ml
Measurement of exposure concentrations	Stock solution only
Measurement of water quality parameters	Yes
Test validity criteria satisfied	Not stated
Water quality criteria satisfied	Yes
Endpoint comment	NOEC survival, growth and fecundity $3.5 \ \mu g \ l^{-1}$ at both feeding levels 7 $\ \mu g \ l^{-1}$ significant reduction (<i>P</i> <0.001) life span, but no effect on growth and no. of neonates. 14 $\ \mu g \ l^{-1}$: significant reduction (<i>P</i> <0.001) survival with extinction of both cohorts within 40 days and had different effects on growth and fecundity depending on feeding regime.
Study conducted to GLP	Not stated

Reliability of study	Reliable
Relevance of study	Relevant
Klimisch Code	2

Reference	68
Information on the test species	
Test species used	Salmo salar
Life stage of the test species used	Eyed egg swim-up fry
Holding conditions prior to test	Not stated
Source of the test organisms	Not stated

Information on the test design	
Methodology used	Not stated
Form of the test substance	Sodium dichromate
Source of the test substance	Not stated
Type and source of the exposure medium	Not stated
Test concentrations used	Not stated
Number of replicates per concentration	Not stated
Number of organisms per replicate	Not stated
Nature of test system (static, semi-static or flow-through, duration, feeding)	Static
Measurement of exposure concentrations	No
Measurement of water quality parameters	Yes
Test validity criteria satisfied	Not stated
Water quality criteria satisfied	Not stated
Endpoint comment	WRc EQS 10% mortality; 70% at 0.1 mg l ⁻¹
Study conducted to GLP	Not stated

Reliability of study	Unknown
Relevance of study	Relevant
Klimisch Code	4

Reference	71
Information on the test species	
Test species used	Artemia franciscana
Life stage of the test species used	Neonate <24 hours
Holding conditions prior to test	Standard seawater was prepared by dissolving the following substances in distilled and deionized water: NaCl, 26.4 g l ⁻¹ ; KCl, 0.84 g l ⁻¹ ; CaCl ₂ , 1.26 g l ⁻¹ ; MgCl ₂ , 2.15 g l ⁻¹ ; MgSO ₄ , 2.72 g l ⁻¹ ; NaHCO ₃ , 0.17 g l ⁻¹ ; and H ₃ BO ₃ , 0.03 g l ⁻¹ .
Source of the test organisms	Hatched from cysts that were bought from Creasel, Belgium.

Information on the test design	
Methodology used	Multiwell plates. Experiment carried out in duplicate.
Form of the test substance	Potassium dichromate
Source of the test substance	Fluka, Germany.
Type and source of the exposure medium	Standard seawater as above
Test concentrations used	Concentration range (1–12 mg l ⁻¹)
Number of replicates per concentration	3
Number of organisms per replicate	10
Nature of test system (static, semi-static or flow-through, duration, feeding)	Static
Measurement of exposure concentrations	No
Measurement of water quality parameters	Not stated
Test validity criteria satisfied	Yes
Water quality criteria satisfied	Not stated
Endpoint comment	
Study conducted to GLP	Not stated

Reliability of study	Reliable
Relevance of study	Relevant
Klimisch Code	2

Reference	85
Information on the test species	
Test species used	Champia parvula
Life stage of the test species used	Not stated
Holding conditions prior to test	Not stated
Source of the test organisms	Not stated

Information on the test design	
Methodology used	Not stated
Form of the test substance	Chromium(VI)
Source of the test substance	Not stated
Type and source of the exposure medium	Not stated
Test concentrations used	Not stated
Number of replicates per concentration	Not stated
Number of organisms per replicate	Not stated
Nature of test system (static, semi-static or flow-through, duration, feeding)	Static
Measurement of exposure concentrations	Not stated
Measurement of water quality parameters	Yes
Test validity criteria satisfied	Not stated
Water quality criteria satisfied	Not stated
Endpoint comment	Very few details available with which to quality assess the study
Study conducted to GLP	Not stated

Reliability of study	Unknown
Relevance of study	Relevant
Klimisch Code	4 (unknown)

Reference	92
Information on the test species	
Test species used	Daphnia magna
Life stage of the test species used	<24 hours
Holding conditions prior to test	Not stated
Source of the test organisms	Not stated

Information on the test design	
Methodology used	Not stated
Form of the test substance	Chromium chloride
Source of the test substance	Not stated
Type and source of the exposure medium	Not stated
Test concentrations used	Not stated
Number of replicates per concentration	Not stated
Number of organisms per replicate	Not stated
Nature of test system (static, semi-static or flow-through, duration, feeding)	Semi-static
Measurement of exposure concentrations	No
Measurement of water quality parameters	Yes
Test validity criteria satisfied	Not stated
Water quality criteria satisfied	Not stated
Endpoint comment	EU RAR reports NOEC as 3.4 mg l ⁻¹ , WRc EQS and ECOTOX database as 0.7 mg l ⁻¹
Study conducted to GLP	Not stated

Reliability of study	Unknown
Relevance of study	Relevant
Klimisch Code	4 (ECOTOX database document code C)

Reference	101
Information on the test species	
Test species used	Paracentrotus lividus (Lamark)
Life stage of the test species used	Embryo
Holding conditions prior to test	Filtered natural seawater salinity 36 ‰; 18 ± 1°C
Source of the test organisms	Adults collected from Tyrrenian Sea (Bay of Naples), gametes were harvested and embryos reared for toxicity testing

Information on the test design	
Methodology used	Standard embryo toxicity test
Form of the test substance	Potassium dichromate
Source of the test substance	Not stated
Type and source of the exposure medium	Natural seawater from pristine site
Test concentrations used	Nominal concentration range 2.9–24 mg l ⁻¹
Number of replicates per concentration	3
Number of organisms per replicate	250–300 fertilised eggs, observations made on 100 randomly chosen individuals
Nature of test system (static, semi-static or flow-through, duration, feeding)	Static
Measurement of exposure concentrations	No
Measurement of water quality parameters	Not stated
Test validity criteria satisfied	Yes
Water quality criteria satisfied	Not stated
Endpoint comment	Experiment carried out 13 times and 11 used to produce a mean value since those not meeting test validity criteria excluded
Study conducted to GLP	Not stated

Reliability of study	Reliable
Relevance of study	Relevant
Klimisch Code	2

Reference	107
Information on the test species	
Test species used	Portunus pelagicus
Life stage of the test species used	Megalopa (final larval stage)
Holding conditions prior to test	Held at 26°C; 33 g l ⁻¹ salinity; substrate clean beach sand
Source of the test organisms	Crab larvae hatched in laboratory from eggs extruded by mature <i>P. pelagicus</i> females captured in Moreton Bay, Queensland, Australia

Information on the test design	
Methodology used	Non standard
Form of the test substance	Potassium dichromate (analytical grade)
Source of the test substance	Not stated
Type and source of the exposure medium	Seawater pumped ~1 km offshore Moreton Bay, Queensland, Australia
Test concentrations used	Test concentrations based on logarithmic scale of cation
Number of replicates per concentration	5
Number of organisms per replicate	Not stated
Nature of test system (static, semi-static or flow-through, duration, feeding)	Semi-static
Measurement of exposure concentrations	No
Measurement of water quality parameters	Yes
Test validity criteria satisfied	Not stated
Water quality criteria satisfied	Yes
Endpoint comment	Geometric mean of NOEC and LOEC
Study conducted to GLP	Not stated

Reliability of study	Reliable with restrictions
Relevance of study	Relevant
Klimisch Code	3

Reference	108
Information on the test species	
Test species used	Daphnia magna
Life stage of the test species used	<24 hours
Holding conditions prior to test	Not stated
Source of the test organisms	Not stated

Information on the test design	
Methodology used	Not stated
Form of the test substance	Sodium dichromate
Source of the test substance	Not stated
Type and source of the exposure medium	Not stated
Test concentrations used	Not stated
Number of replicates per concentration	Not stated
Number of organisms per replicate	Not stated
Nature of test system (static, semi-static or flow-through, duration, feeding)	Flow-through
Measurement of exposure concentrations	Yes
Measurement of water quality parameters	Yes
Test validity criteria satisfied	Not stated
Water quality criteria satisfied	Not stated
Endpoint comment	
Study conducted to GLP	Not stated

Reliability of study	Unknown
Relevance of study	Relevant
Klimisch Code	4 (ECOTOX database document code C)

Reference	110
Information on the test species	
Test species used	Daphnia magna
Life stage of the test species used	<24 hours
Holding conditions prior to test	Not state
Source of the test organisms	Not stated

Information on the test design	
Methodology used	Not stated
Form of the test substance	Chromium
Source of the test substance	Not stated
Type and source of the exposure medium	Not stated
Test concentrations used	Not stated
Number of replicates per concentration	Not stated
Number of organisms per replicate	Not stated
Nature of test system (static, semi-static or flow-through, duration, feeding)	Static
Measurement of exposure concentrations	No
Measurement of water quality parameters	Yes
Test validity criteria satisfied	Not stated
Water quality criteria satisfied	Not stated
Endpoint comment	After 21 days of exposure to 5 ppb Cr, the descendants of a single chromium-tolerant individual of <i>Daphnia magna</i> produced 67% more neonates than animals of the same age from the stock culture. At the end of the experiment, 93% of the chromium-tolerant descendants were still alive, but no individual from the stock culture survived.
Study conducted to GLP	Not stated

Reliability of study	Unknown
Relevance of study	Relevant
Klimisch Code	4 (ECOTOX database document code C)

Reference	111
Information on the test species	
Test species used	Spirostomum ambiguum
Life stage of the test species used	Not stated
Holding conditions prior to test	Static renewal; pH 7.5; hardness 150 mg l ⁻¹ CaCO ₃ ; 20–25°C
Source of the test organisms	Established laboratory culture

Information on the test design	
Methodology used	Test performed in 24-well polystyrene multiwell plate
Form of the test substance	Chromic nitrate
Source of the test substance	Not stated
Type and source of the exposure medium	
Test concentrations used	Control + five toxicant concentrations
Number of replicates per concentration	3
Number of organisms per replicate	10
Nature of test system (static, semi-static or flow-through, duration, feeding)	Static
Measurement of exposure concentrations	No
Measurement of water quality parameters	Not stated
Test validity criteria satisfied	Not stated
Water quality criteria satisfied	Not stated
Endpoint comment	EC50 determined by graphical interpolation of test response versus toxicant concentration (log scale)
Study conducted to GLP	Not stated

Reliability of study	Reliable
Relevance of study	Relevant
Klimisch Code	2

Reference	117	
Information on the test species		
Test species used	Oncorhynchus tshawytscha Oncorhynchus mykiss	
Life stage of the test species used	Egg	
Holding conditions prior to test	Not stated	
Source of the test organisms	Not stated	

Information on the test design	
Methodology used	Not stated
Form of the test substance	Sodium dichromate
Source of the test substance	Not stated
Type and source of the exposure medium	Not stated
Test concentrations used	Not stated
Number of replicates per concentration	Not stated
Number of organisms per replicate	Not stated
Nature of test system (static, semi-static or flow-through, duration, feeding)	Flow-through
Measurement of exposure concentrations	Yes
Measurement of water quality parameters	Yes
Test validity criteria satisfied	Not stated
Water quality criteria satisfied	Not stated
Endpoint comment	
Study conducted to GLP	Not stated

Reliability of study	Unknown
Relevance of study	Supporting information
Klimisch Code	4

Reference	118	
Information on the test species		
Test species used	Salmo trutta L	

	Cyprinus carpio
Life stage of the test species used	>1 year: 105–176 g
	>3 year: 57–190 g
Holding conditions prior to test	Not stated
Source of the test organisms	Not stated

Information on the test design	
Methodology used	Not stated
Form of the test substance	Potassium dichromate
Source of the test substance	Not stated
Type and source of the exposure medium	Not stated
Test concentrations used	Not stated
Number of replicates per concentration	Not stated
Number of organisms per replicate	Not stated
Nature of test system (static, semi-static or flow-through, duration, feeding)	Flow-through
Measurement of exposure concentrations	Yes
Measurement of water quality parameters	Yes
Test validity criteria satisfied	Not stated
Water quality criteria satisfied	Not stated
Endpoint comment	WRc EQS reduction in body weight, suppression of immune response (<i>Salmo</i> <i>trutta</i>)
Study conducted to GLP	Not stated

Reliability of study	Unknown
Relevance of study	Supporting information
Klimisch Code	4

Reference	129
Information on the test species	
Test species used	Glaucocystis nostochinearum
Life stage of the test species used	Not recorded
Holding conditions prior to test	Axenic cultures in modified Chu-10 medium at 26 ± 2°C
Source of the test organisms	Organism field collected from a Cr polluted pond, Unnao, UP, India).

Information on the test design	
Methodology used	Not carried out to a standardised methodology,
	but the test procedure was described.
Form of the test substance	Potassium chromate
Source of the test substance	Not stated
Type and source of the exposure medium	Algal medium
Test concentrations used	0, 0.01, 0.05, 0.1, 1.0, 2.5, 5.0 and 10 mg l ⁻¹
Number of replicates per concentration	Not stated
Number of organisms per replicate	15 µg protein/ml of algal inoculum
Nature of test system (static, semi-static or flow-through, duration, feeding)	Static
Measurement of exposure concentrations	No
Measurement of water quality parameters	Not stated
Test validity criteria satisfied	Not stated
Water quality criteria satisfied	Not stated
Endpoint comment	
Study conducted to GLP	Not stated

Reliability of study	Unreliable
Relevance of study	Relevance unknown
Klimisch Code	3

Reference	134
Information on the test species	
Test species used	Euglena gracilis
Life stage of the test species used	In exponential growth
Holding conditions prior to test	Mineral medium (Buetow 1982), with sodium acetate as a carbon source, pH 7 at 24 ± 1°C
Source of the test organisms	Axenic culture, strain UTEX 364 from the Culture collection of Algae of the Texas University

Information on the test design	
Methodology used	US EPA/600/4-85/014/:76–103
	Assay repeated three times
Form of the test substance	Potassium dichromate
Source of the test substance	Not stated
Type and source of the exposure medium	Culture medium as above
Test concentrations used	0, 2, 4, 6, 8 and 12 μM Cr(VI)
Number of replicates per concentration	2
Number of organisms per replicate	10 ⁴ cells/ml
Nature of test system (static, semi-static or flow-through, duration, feeding)	Static
Measurement of exposure concentrations	Yes
Measurement of water quality parameters	NA
Test validity criteria satisfied	Not stated
Water quality criteria satisfied	NA
Endpoint comment	IC50 obtained using the Probit Algae program (Walsh <i>et al.</i> 1987)
Study conducted to GLP	Not stated

Reliability of study	Reliable
Relevance of study	Relevant
Klimisch Code	2

Buetow D E, 1982 Editor The Biology of Euglenoids Volume III. New York: Academic.

Walsh G E, Deans C H and McLaughlin L L, 1987 *Comparison of the EC50s of algal toxicity tests calculated by four methods*. Environmental and Toxicological Chemistry, **6**, No. 10, 767–770.

Reference	141
-	
Information on the test species	
Test species used	Hydrilla verticillata
Life stage of the test species used	Not stated
Holding conditions prior to test	Not stated
Source of the test organisms	Not stated

Information on the test design	
Methodology used	Not stated
Form of the test substance	Chromium
Source of the test substance	Not stated
Type and source of the exposure medium	Not stated
Test concentrations used	Not stated
Number of replicates per concentration	Not stated
Number of organisms per replicate	Not stated
Nature of test system (static, semi-static or flow-through, duration, feeding)	Not stated
Measurement of exposure concentrations	No
Measurement of water quality parameters	Yes
Test validity criteria satisfied	Not stated
Water quality criteria satisfied	Not stated
Endpoint comment	
Study conducted to GLP	Not stated

Reliability of study	Unknown
Relevance of study	Supporting information
Klimisch Code	4 (ECOTOX database document code M)

Reference	143
Information on the test species	
Test species used	Lemna gibba
	Lemna minor
Life stage of the test species used	Not stated
Holding conditions prior to test	Standard growth conditions with sterile, 7-day
	renewed nutrient solution. Clones acclimated
	for 1 month at assay conditions.
Source of the test organisms	L. gibba field collected El Pescado stream,
	Buenos Aires Province, Argentina, L. gibba
	clone (G3) and <i>L. minor</i> provided by Institute of
	General Botany, Friedrich-Schiller-University of
	Jena, Germany

Information on the test design	
Methodology used	Non standard
Form of the test substance	Potassium dichromate
Source of the test substance	Anedra
Type and source of the exposure medium	Nutrient solution
Test concentrations used	Nominal as Cr^{6+} six concentrations in range 0.1–5 mg l ⁻¹ (<i>L. gibba</i>) 0.05–3 mg l ⁻¹ (<i>L. minor</i>)
Number of replicates per concentration	3-4
Number of organisms per replicate	4–8 fronds
Nature of test system (static, semi-static or flow-through, duration, feeding)	Static partial renewal every 2–3 days.
Measurement of exposure concentrations	No (total metal concentration verified in stock solution by atomic absorption spectrophotometry.
Measurement of water quality parameters	Yes
Test validity criteria satisfied	Not stated
Water quality criteria satisfied	Not stated
Endpoint comment	Taken from graph – question as to relevancy as grown in nutrient solution
Study conducted to GLP	Not stated

Reliability of study	Reliable
Relevance of study	Unknown
Klimisch Code	3

Reference	145
Information on the test species	
Test species used	Ampelisca araucana
Life stage of the test species used	Not stated
Holding conditions prior to test	Not stated
Source of the test organisms	Not stated

Information on the test design	
Methodology used	Not stated
Form of the test substance	Potassium dichromate
Source of the test substance	Not stated
Type and source of the exposure medium	Not stated
Test concentrations used	Not stated
Number of replicates per concentration	Not stated
Number of organisms per replicate	Not stated
Nature of test system (static, semi-static or flow-through, duration, feeding)	Not stated
Measurement of exposure concentrations	No
Measurement of water quality parameters	Temperature
Test validity criteria satisfied	Not stated
Water quality criteria satisfied	Not stated
Endpoint comment	Not stated
Study conducted to GLP	Not stated

Reliability of study	Unknown
Relevance of study	Relevant
Klimisch Code	4 (ECOTOX database document code M)

Reference	146	
Information on the test species		
Test species used	Pimephales promelas	
Life stage of the test species used	30 day, 0.15 g	
Holding conditions prior to test	Not stated	
Source of the test organisms	Not stated	

Information on the test design	
Methodology used	Not stated
Form of the test substance	Sodium dichromate
Source of the test substance	Not stated
Type and source of the exposure medium	Not stated
Test concentrations used	Not stated
Number of replicates per concentration	Not stated
Number of organisms per replicate	Not stated
Nature of test system (static, semi-static or flow-through, duration, feeding)	Flow-through
Measurement of exposure concentrations	Yes
Measurement of water quality parameters	Yes
Test validity criteria satisfied	Not stated
Water quality criteria satisfied	Not stated
Endpoint comment	
Study conducted to GLP	Not stated

Reliability of study	Unknown
Relevance of study	Supporting information
Klimisch Code	4

Reference	175
Information on the test species	
Test species used	Mesocyclops pehpeiensis
Life stage of the test species used	3–4-day-old nauplii: 48-hour test <12-hour-old: 9-day test
Holding conditions prior to test	Filtered water
Source of the test organisms	Laboratory culture derived from single egg- bearing female from reservoir in the northern part of Hong Kong

Information on the test design	
Methodology used	Non-standard but adequately described
Form of the test substance	Potassium dichromate
Source of the test substance	Not stated
Type and source of the exposure medium	Moderately hard synthetic water solution (APHA 1995)
Test concentrations used	Control + five test concentrations
Number of replicates per concentration	5
Number of organisms per replicate	6
Nature of test system (static, semi-static or	Static (48-hour test)
flow-through, duration, feeding)	Semi-static (24-hour renewal) 9-day test
Measurement of exposure concentrations	No
Measurement of water quality parameters	Not stated
Test validity criteria satisfied	Yes
Water quality criteria satisfied	Not stated
Endpoint comment	
Study conducted to GLP	Not stated

Reliability of study	Reliable
Relevance of study	Relevant
Klimisch Code	2

American Public Health Association (APHA), 1995 Standard methods for the examination of water and waste water (14th edn.). Washington: APHA.

Reference	179
Information on the test species	
Test species used	Mytilus edulis
Life stage of the test species used	Not stated
Holding conditions prior to test	Not stated
Source of the test organisms	Not stated

Information on the test design	
Methodology used	Not stated
Form of the test substance	Chromium(VI)
Source of the test substance	Not stated
Type and source of the exposure medium	Not stated
Test concentrations used	Not stated
Number of replicates per concentration	Not stated
Number of organisms per replicate	Not stated
Nature of test system (static, semi-static or flow-through, duration, feeding)	Static
Measurement of exposure concentrations	Not stated
Measurement of water quality parameters	Not stated
Test validity criteria satisfied	Not stated
Water quality criteria satisfied	Not stated
Endpoint comment	Bioconcentration study. No effects on growth at highest concentration tested.
Study conducted to GLP	Not stated

Reliability of study	Unreliable
Relevance of study	Not relevant
Klimisch Code	3

Reference	186
Information on the test species	
Test species used	1. Physa fontinalis
	2. Asellus aguaticus
	3. Gammarus fossarum
	4. Niphargus rhenorhodanensis
	5. Hydropsyche pellucidula
	6. Heptagenia sulphurea
Life stage of the test species used	1–4. adult
	5 and 6. last-instar larvae
Holding conditions prior to test	Acclimatised to laboratory conditions for 2 days
	prior to testing
Source of the test organisms	Organisms collected from field; Ain River 30
U U	km upstream from Lyon (France) in July 1999;
	240-hour test. River weakly contaminated but
	regularly used as test station.

Information on the test design	
Methodology used	Subacute toxicity test.
Form of the test substance	Potassium chromium stock solution
Source of the test substance	Not stated
Type and source of the exposure medium	Tests carried out with filtered river water collected at the same time as organisms
Test concentrations used	Three plus control – 2, 20 and 200 mg l ⁻¹ nominal mean measured 1.88, 19.92 and 207.2 mg l ⁻¹
Number of replicates per concentration	3
Number of organisms per replicate	5
Nature of test system (static, semi-static or flow-through, duration, feeding)	Flow-through – fed every 48 hours with Tetramin
Measurement of exposure concentrations	Yes. Samples taken every 24 hours. Analysis – HACH colorimetric method*
Measurement of water quality parameters	Yes
Test validity criteria satisfied	Yes
Water quality criteria satisfied	Yes
Endpoint comment	Spearman–Karber method used to calculate LC50 using measured concentrations of the metal ion. Only three test concentrations at wide intervals making LC50 calculation unsuitable for risk assessment.
Study conducted to GLP	Not stated

Reliability of study	Reliable
Relevance of study	Supporting information
Klimisch Code	3

* Hach Company, 1992 HACH colorimetric method. *Chromium, hexavalent, for water and wastewater, Method 8023*, In DR/2000 Spectrophotometer Procedures Manual (7th edn.). pp. 113–117. Loveland, CO: Hach Company.

Reference	193	
Information on the test species		
Test species used	Daphnia magna	
Life stage of the test species used	<24 hours	
Holding conditions prior to test	US EPA standard protocol	
Source of the test organisms	Korea Research Institute of Chemical Technology, Taejon, South Korea	

Information on the test design	
Methodology used	Not carried out to a standardised methodology,
	but the test procedure was described.
Form of the test substance	99.5% analytical grade potassium dichromate
Source of the test substance	Aldrich Chemical Co., Milwaukee, WI
Type and source of the exposure medium	Not stated
Test concentrations used	Control + nine concentrations
Number of replicates per concentration	4
Number of organisms per replicate	5
Nature of test system (static, semi-static or	static
flow-through, duration, feeding)	
Measurement of exposure concentrations	Yes
Measurement of water quality parameters	Yes
Test validity criteria satisfied	Yes
Water quality criteria satisfied	Yes
Endpoint comment	Presence of Fe(II) decreased toxicity of Cr ⁶⁺
	due to reduction of Cr ⁶⁺ to Cr ³⁺ . Equilibration
	of Fe(II) prior to addition of organisms had no
	effect on Cr ⁶⁺ toxicity. Lowest LC50 of 0.105
	mg l ⁻¹ generated in the absence of iron.
Study conducted to GLP	Not stated

Reliability of study	Reliable
Relevance of study	Relevant
Klimisch Code	2

Reference	197
Information on the test species	
Test species used	Moina-australiensis (Sars)
Life stage of the test species used	<24 hours
Holding conditions prior to test	23°C, pH 7.2 and water hardness 36 mg I^{-1} as CaCO ₃
Source of the test organisms	Laboratory culture origin not stated

Information on the test design	
Methodology used	Not carried out to a standardised methodology, but the test procedure was described. Each test repeated three times.
Form of the test substance	Potassium dichromate
Source of the test substance	Ajax Univar® BDH AnalaR® Mallinckrodt AR®
Type and source of the exposure medium	Not stated
Test concentrations used	0, 0, 15, 25, 37.5, 60 μg l ⁻¹ 0, 5, 10, 20, 40 and 80 μg l ⁻¹ 0, 10, 20, 30, 50 and 80 μg l ⁻¹
Number of replicates per concentration	4
Number of organisms per replicate	5
Nature of test system (static, semi-static or flow-through, duration, feeding)	static
Measurement of exposure concentrations	Yes (Cr^{6+}) at end of test (48 hours) by ICP- AES*
Measurement of water quality parameters	Yes
Test validity criteria satisfied	Yes
Water quality criteria satisfied	Yes
Endpoint comment	Significant difference in EC50 for one of the sourced substances
Study conducted to GLP	Not stated

Reliability of study	Reliable
Relevance of study	Relevant
Klimisch Code	2

*ICP-AES = inductively coupled plasma atomic emission spectroscopy

We are The Environment Agency. It's our job to look after your environment and make it **a better place** – for you, and for future generations.

Your environment is the air you breathe, the water you drink and the ground you walk on. Working with business, Government and society as a whole, we are making your environment cleaner and healthier.

The Environment Agency. Out there, making your environment a better place.

Published by:

Environment Agency Rio House Waterside Drive, Aztec West Almondsbury, Bristol BS32 4UD Tel: 0870 8506506 Email: enquiries@environment-agency.gov.uk www.environment-agency.gov.uk

© Environment Agency/SNIFFER

All rights reserved. This document may be reproduced with prior permission of the Environment Agency and SNIFFER.