Naval Service Monthly Personnel Situation Report



1st February 2012

Produced By:

Defence Analytical Services and Advice



Revisions to historic data from the Joint Personnel Administration System

DASA has recently undertaken a major review of all Armed Forces personnel data from the Joint Personnel Administration system. This has resulted in changes to the strengths, intake and outflow data reported in this publication, affecting the following periods:

Flow statistics from the period ending 31 October 2006 to the period ending 31 March 2009 and strength from 1 May 2007 to 1 April 2009 (inclusive)

Changes to headline strengths range from fewer than 10 to approximately 30. Changes to monthly intake figures range from fewer than 10 to approximately 100, and changes to monthly outflow figures range from fewer than 10 to around 130.

The revised data are considered finalised and are therefore no longer marked provisional. Data subsequent to April 2009 remain provisional. DASA is continuing to review JPA data post April 2009.

This Naval Service Monthly Personnel Situation Report is published by DASA Navy (Portsmouth).

We welcome feedback on the report.

Please contact the Statistician responsible for the report

Peter Shute

E-Mail:-DASA-PSANavyHd@mod.uk

Phone: - 023-9254-7426



Naval Service Monthly Personnel Situation Report

Contents 1st February 2012

1	a b	Current & Historic Trained Strengths Trained Strengths and Liability Summary Strengths by Service and Arm
	С	Graph of Trained Strengths, Liability and Surplus/Deficit for the Naval Service
2	a b c d e f	Trained Strengths by Branch, Specialisation and Arm Trained Regular Officer Strengths and Liability by Branch, Specialisation and Arm Trained Regular Rating Strengths and Liability by Branch, Specialisation and Arm Trained FTRS Officer Strengths by Branch, Specialisation and Arm Trained FTRS Rating Strengths by Branch, Specialisation and Arm Officer Transfer Trainee Strengths by Branch, Specialisation and Arm Rating Transfer Trainee Strengths by Branch, Specialisation and Arm
3	a b c d e f	Trained Regular Strengths by Branch and Paid Rank Trained Regular Officer Strengths and Liability Trained Regular Rating Strengths and Liability Graphs of Trained Regular Officer Surplus/Deficit by Paid Rank Graphs of Trained Regular Rating Surplus/Deficit by Paid Rank Trained FTRS Officer Strengths by Branch and Paid Rank Trained FTRS Rating Strengths by Branch and Paid Rank
4	b (GS) b (SM)	Trained Regular Strengths by Branch, Specialisation, Arm and Paid Rank Trained Regular Officer General Service Strengths by Branch, Specialisation, Arm and Paid Rank Trained Regular Officer Submariner Strengths by Branch, Specialisation, Arm and Paid Rank Trained Regular Officer Fleet Air Arm Strengths by Branch, Specialisation, Arm and Paid Rank Trained Regular Rating General Service Strengths by Branch, Specialisation, Arm and Paid Rank Trained Regular Rating Submariner Strengths by Branch, Specialisation, Arm and Paid Rank Trained Regular Rating Fleet Air ArmStrengths by Branch, Specialisation, Arm and Paid Rank
5	a b	Untrained Regular Strengths by Branch and Paid Rank Untrained Regular Officer Strengths by Branch and Paid Rank Untrained Regular Rating Strengths by Branch and Paid Rank
6		Trained Regular Strengths By Budgetary Area
7	a b c	Trained Regular Length of Service Trained Regular Length of Service by Rank Trained Regular Officer Length of Service by Paid Rank Trained Regular Rating and Other Rank Length of Service by Paid Rank
8	a b c	Trained Regular Officer and Rating Due Outflow Over next 12 months Trained Regular Officer and Rating Due Voluntary Outflow Over next 12 Months Trained Regular Officer and Rating Due Time Expiry Exits Over next 12 Months Trained Regular Officer and Rating Due Other/Unknown/Incorrect Exits Over next 12 months
9	a b	Trained Regular Naval Service Outflows Trained Regular Naval Service Officer Outflows Trained Regular Naval Service Rating Outflows
10	a b	Trained Regular Voluntary Outlfow Trained Regular Officer Voluntary Outflow by Paid Rank Trained Regular Rating Voluntary Outflow by Paid Rank
11	a b	Trained Regular Promotions to Substantive Rank Trained Regular Officer Promotions To Substantive Rank Trained Regular Rating and Other Rank Promotions To Substantive Rank
12	a b	Gains to Trained Strength Gains to the Officer Trained Strength by Branch Gains to the Rating Trained Strength by Branch
13		Trained Intake to Trained Regular Strength

Glossary of Terms Officer

Ratings

Other

Naval Service Monthly Personnel Situation Report

February 2012

This was previously known as the Royal Naval Monthly Personnel Situation Report

All data are derived from DASA's ARES2 Manpower Database. Strength data represents the position at the first of the month and flows data is movement reported during the previous calendar month.

The date of this situation report represents data as at the last day of the preceding month, i.e the January 2010 report represents data as at 31 December 2009.

Totals may not equal the sum of parts due to rounding. All numbers over 100 are rounded to the nearest 10 with numbers ending in 5 rounded to the nearest multiple of 20, to avoid bias. Numbers under 100 are rounded to the nearest 5, with numbers that would be rounded to 0 represented by '~'.

Cells with "-" indicate 0.

From June 2011, overall Liability figures are calculated as a straight line interpolation between the PR11 April 2011 and April 2012 figures. Where liability is broken out by branch/specialisation, Planning Liability 2a-10 has been used and scaled to the interpolated monthly PR11 total figure.

The Ratings "Branch" split has been changed to reflect the branch manager structure.

RM Aircrewmen are included with XAV, and RM Medical Assistants are included with Medical. Where an RM/RN total split is given, they are included with RM.

Royal Marines Officers includes RM pilots.

'No Spec' (Officers) and 'No Trade' (Ratings) covers personnel whose specialisation has not yet been assigned.

Only Table 1 includes Full Time Reservists (FTRS), unless otherwise stated.

Premature Voluntary Release (PVR) has now been renamed Voluntary Outflow (VO).

VO exit rates are the 12 month total exits divided by the average strength. (Strength calculated on a 13 month rolling average).

Figures for previous periods have been revised to reflect the reclassification of some re-entrants from Untrained to Trained. These should now be the final figures.

LTAs and AWOLs have been removed from the strengths.

In the Trained Strengths tables involving branch and specialisation, Transfer Trainees have been removed from the totals. Transfer Trainees are shown in tables 2e and 2f. From May 2008, Transfer Trainees include Sideways Entries.

NA(Met) are shown as HM(M) under Warfare General Service regardless of their Arm.

Previously published graphs linked to future exits have been removed in line with the Data Protection Act 1998. Logistics trades have been reported in line with 2010DIN01-128

Data from the Joint Personnel Administration system introduced October 2006 have been revised and are considered final to 1st April 2009. Data post April 2009 to 1st October 2011 remains provisional and continues to be reviewed by DASA. Data from 1st November 2011 are final.

Naval Service Monthly Personnel Situation Report

Published by DASA

If you have any comments or queries please contact us at navy@dasa.mod.uk

Summary of NATO Ranks

		Royal Navy	Royal Marines
	OF-10	Admiral of the Fleet	
****	OF-9	Admiral	General
***	OF-8	Vice Admiral	Lieutenant General
**	OF-7	Rear Admiral	Major General
*	OF-6	Commodore	Brigadier
	OF-5	Captain	Colonel
	OF-4	Commander	Lt Colonel
	OF-3	Lieutenant Commander	Major
	OF-2	Lieutenant	Captain
	OF-1	Sub-Lieutenant	Lieutenant/2nd Lieutenant
	OF(D)	Officer Designate	Officer Designate
	OR-9	Warrant Officer 1	Warrant Officer 1
	OR-8	Warrant Officer 2	Warrant Officer 2
	OR-7	Chief Petty Officer	Colour Sergeant
	OR-6	Petty Officer	Sergeant
	OR-5		
	OR-4	Leading Rate	Corporal
	OR-3		Lance Corporal
	OR-2	Able Rate	Marine (1st Class)
	OR-1 ¹	Ordinary Rate/Junior	Marine (2nd Class)/Junior
		1=:	

¹ The rank of OR-1 is now obsolete.

		Apr-08	Apr-09	Apr-10	Apr-11	Aug	-11	Sep-11	Oct-11	Nov-11	Dec-11	Jan-12	Feb-12
	RNS Regulars	34,520	34,400	35,170	35,250	34,8	390	34,700	34,560	34,440	34,350	34,320	34,120
	FTRS "Regulars" *	540	620	330	180		140	120	120	110	110	110	100
	FTRS "Non-Regulars" *			250	250		250	260	250	250	250	250	260
Total	Naval Service	35,060	35,020	35,500	35,430	35,0	030	34,830	34,680	34,560	34,460	34,430	34,220
	Royal Navy	27,890	27,660	28,120	27,870	27,		27,340	27,180	27,070	26,990	26,960	26,820
	Royal Marines	6,630	6,740	7,060	7,380		390	7,370	7,380	7,370	7,350	7,360	7,300
	FTRS "Regulars" *	540	620	330	180		140	120	120	110	110	110	100
	Liability	36,260	35,760	35,790	35,700	35,4		35,320	35,250	35,170	35,100	35,020	34,950
	Regular Surplus/Deficit	-1740	-1360	-620	-450		510	-620	-690	-730	-750	-700	-830
	Regular Surplus/Deficit (%)	-4.8%	-3.8%	-1.7%	-1.3%	-1.		-1.8%	-1.9%	-2.1%	-2.1%	-2.0%	-2.4%
	Total Surplus/Deficit	-1200	-740	-290	-270		370	-490	-570	-620	-640	-590	-730
	Total Surplus/Deficit (%)	-3.3%	-2.1%	-0.8%	-0.8%	-1.	0%	-1.4%	-1.6%	-1.8%	-1.8%	-1.7%	-2.1%
	FTRS "Non-Regulars" *			250	250	:	250	260	250	250	250	250	260
	Non Regular Liability		-	-		:	240	240	240	240	240	240	240
	Non-Regular Surplus/Deficit		-	-			10	20	10	10	10	10	20
	Non-Reguar Surplus/Deficit (%)	0.0%	0.0%	0.0%	0.0%	5.	8%	6.3%	5.4%	5.0%	5.4%	5.8%	6.7%
Officers		0.000	0.000	0.040	6 600			C F00	C F00	C 400	C 400	C 540	C 400
Officers	Devel New (See Occurry)	6,620	6,690	6,640	6,620		550	6,520	6,500	6,480	6,480	6,510	6,490
	Royal Navy (inc Careers)	5,770	5,760	5,720	5,720		80	5,660	5,640	5,630	5,640	5,640	5,630
	RM GS (inc Careers)	660	720	770	790		780	770	770	760	760	790	780
	RM Band	10 40	10	10 20	10 30		10	10	10	10	10	10	10
	Transfer Trainees	-	30				20	20	20	20	20	20	20
	FTRS "Regulars" *	140	170	120	80		60	50	50	50	50	50	50 6,530
	Liability	6,670	6,580	6,630	6,610		590	6,580	6,570	6,560	6,550	6,540	
	Surplus/Deficit	-50 -0.8%	110 1.7%	10 0.2%	10		-40 6%	-70 -1.0%	-70 -1.1%	-80 -1.3%	-70 -1.1%	-30 -0.5%	-40 -0.7%
	Surplus/Deficit (%)	-0.0%	1.770	0.2%	0.1%	-0.	070	-1.0%	-1.170	-1.3%	-1.170	-0.5%	-0.7%
Ratings		28,440	28,330	28,860	28,800	28,4	180	28,310	28,180	28,080	27,980	27,920	27,730
	XR	5,570	5,540	5,680	5,530	5,4	120	5,380	5,340	5,310	5,320	5,300	5,270
	XSM	820	840	880	860		360	860	860	850	850	850	840
	XAV	760	760	790	820	8	310	800	800	810	810	810	810
	Eng GS	5,160	5,140	5,240	5,100	4,9	940	4,900	4,830	4,800	4,750	4,750	4,710
	Eng SM	2,030	2,070	2,140	2,150	2,	170	2,160	2,160	2,180	2,160	2,170	2,160
	Air Eng	3,310	3,340	3,470	3,530		580	3,560	3,540	3,520	3,520	3,510	3,490
	Logistics	3,270	3,170	3,230	3,180	3,	120	3,100	3,080	3,060	3,030	3,020	3,000
	Medical	990	980	1,000	980		970	970	960	960	970	970	960
	RM GS	5,540	5,580	5,840	6,130		140	6,130	6,140	6,140	6,120	6,100	6,040
	RM Band	320	330	320	330	;	330	330	340	340	340	340	340
	FTRS "Regulars" *	390	450	200	100		80	70	70	60	60	60	60
	Careers RN		-	-		-	-	-	-			-	
	Careers RM		-	-		 -	-	-	-			-	
	Unknown		-	-		 -	-	-	-			-	
	Transfer Trainees	260	130	70	80		60	60	60	50	50	40	50
	Liability	29,590	29,180	29,160	29,090	28,8	310	28,740	28,680	28,610	28,550	28,490	28,420
	Surplus/Deficit	-1,150	-850	-310	-280		30	-430	-500	-530	-570	-560	-690
	Surplus/Deficit (%)	-3.9%	-2.9%	-1.1%	-1.0%	-1.	1%	-1.5%	-1.7%	-1.9%	-2.0%	-2.0%	-2.4%

Feb-12 Edition.

From Apr 08 until Dec 09, in this table only, the Liability used is the DP09 Liability Ceiling against which Manning Balance is now measured.

Pre-Apr 08, from Jan 10 and elsewhere in this document, Liability split by Officer/Rating, Branch & Spec is taken from the relevant Planning Liability (currently PL 2a-10) scaled to DP11. Total Liability figures are calculated as a straight line interpolation between the PR11 April 2011 and April 2012 figures.

*From Jun 09 in this table only, the FTRS Strength has been split into those that are counted against the Regular Liability - FTRS "Regulars", and those that count against a separate FTRS only Liability - FTRS "Non-Regulars"

Data are Provisional from 1st May 2009 to 1st Oct 2011 Situation Dates. All data from 1st Nov 2011 are final.

Summary of Naval Service Strength by Service and Arm

Total

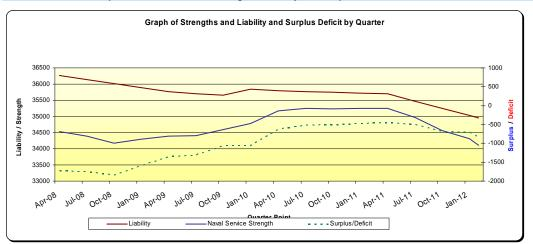
	· • tu:
Naval Service:-	34,220
Royal Navy:-	26,920
Royal Marines:-	7,300

	Officers	Ratings
Naval Service:-	6,490	27,730
Royal Navy:-	5,680	21,240
Royal Marines:-	800	6,500

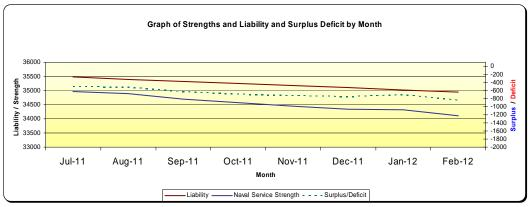
	Surface Fleet Personnel	Submarine Personnel	Aviation Personnel
Naval Service:-		4,490	5,780
Royal Navy:-	16,750	4,490	5,680
Royal Marines:-	7,200	•	100

The Strength shown is the total trained Regular and FTRS Regular Personnel Total Strength is taken from DASA's ARES Manpower Database Total Strength include all Regular and FTRS Regular Personnel Naval Service figures are the Royal Navy and Royal Marines Combined

1c Graph of Historic Trained Strengths, Liability and Surplus/Deficit for the Naval Service



1d Graph of Recent Trends Trained Strengths, Liability and Surplus/Deficit for the Naval Service



Branch	Specialisation	GS	SM	FAA	Total	Liability	Surplus/Deficit
Total		4,140	930	1,360	6,420	6,530	-110
Warfare		1,420	330	1,000	2,760	2,830	-70
	Air Traffic Control	-	-	80	80		
	Aviation	-	-	50	50		
	Communicators	40	-	-	40		
	Intelligence Officer	110	-	-	110		
	Fighter Controller	50	-	-	50		
	General Service Warfare	370	-	-	370		
	НМ	160	-	-	160		
	Mine Clearance Diver	60	-	-	60		
	Mine Warfare	30	-	-	30		
	Observer	-	-	360	360		
	Pilot	-	-	520	520		
	PWO	100	-	-	100		
	PWO(A)	220	-	-	220		
	PWO(C)	70	-	-	70		
	PWO(N)	70	-	-	70		
	PWO(U)	130	-	-	130		
	RN Police	20	-	-	20		
	Submariner	-	330	-	330		
	Unspecified	-	-	-	-		
Engineer		960	500	310	1,760	1,850	-80
_	Air Engineer	-	-	310	310		
	E(IS)	70	-	-	70		
	E(IS SM)	-	10	-	10		
	E(TM)	190	-	-	190		
	E(TM SM)	-	20	-	20		
	Marine Engineer	300	-	-	300		
	Marine Engineer (Submariner)	-	260	-	260		
	Weapons Engineer	400	-	-	400		
	Weapons Engineer (Submariner)	-	210	-	210		
	Unspecified	-	-	-	-		
Logistics		480	100	-	580	560	20
_	Barrister	30	~	-	40		
	CMA	20	~	-	20		
	Logistics	430	100	-	520		
	Logistics Family Services	~	-	-	~		
Medical		270	-	-	270	220	50
Medical Serv	rices	60	-	-	60	70	-10
Dental Servi	ces	60	-	-	60	70	-10
QARNNS		70	-	-	70	110	-30
Chaplain		60	-	-	60	70	-10
No Spec		-	-	-	-	-	-
Other	inc Careers	-	-	-	-	-	-
Royal Marine	es	750	-	40	800	760	40
-	Band Service	10	-	-	10		
	General Service	740	-	-	740		
ı	Pilot	_	_	40	40		

^{*} The Trained Strength shown in this table is less the Transfer Trainee Strength, hence a slight difference. For the Transfer Trainee Strength please see tables 2e and 2f

^{**} Smoothed Planning Liability 2a-10 has been used and scaled to the interpolated monthly PR11 total figure.

Branch	Specialisation	GS	SM	FAA	Total	Liability	Surplus/Deficit
Total		19,720	3,510	4,390	27,620	28,420	-800
XR		5,180	-	90	5,270	5,580	-320
AII.	WS	690	-	-	690	3,500	320
	WS(AWT)	400	-	-	400		
	WS(AWW)	350	-	-	350		
	WS(UW)	180	-	-	180		
	WS(EW)	410	-	-	410		
	CIS HM	940 20		-	940 20		
	HM(H)	90	-	-	90		
	HM(M)	-	-	90	90		
	MW	300	-	-	300		
	Diver	320	-	-	320		
	SEA	740	-	-	740		
	WPN A	~	-	-	~		
	PT RN Police	240			240 260		
	Telephonist	260	-	-	200		
	CT	240	-		240		
	Unspecified	-			-		
	•						
XSM		-	840	-	840	840	~
	Coxswain (SM)		30	-	30		
	WS(SSM)	•	340		340		
	WS(TSM)	-	240		240		
	CISSM	-	230	-	230		
XAV		=	_	810	810	920	-110
	Aircrewman		-	90	90	320	-110
	NA(AC)		-	110	110		
	NA(AH)	-	-	460	460		
	NA(PHOT)	-	-	90	90		
	RM Aircrewman		-	50	50		
	Unspecified	-	-	-	-		
Engineer Ge	neral Service	4,710	-	-	4,710	4,950	-240
	MEM	270	-	-	270		
	WEM ET/ME)	100	-	-	100		
	ET(ME) ET(WE)	2,580 1,760	-	-	2,580 1,760		
	ETS	~	_		~		
	Unspecified	-	-		-		
Engineer Sul	bmariner	-	2,160	-	2,160	2,110	50
	ET(MESM)	-	1,230	-	1,230		
	ET(WESM)	-	910	-	910		
	MEM	-	10	-	10		
	WEM	•	~	-	~		
Air Engineer		_	-	3,490	3,490	3,470	20
All Eligilieer	AEA	-	-	210	210	3,470	20
	AEM		-	310	310		
	AET	-	-	2,790	2,790		
	NA(SE)	-	-	180	180		
Logistics		2,590	410	-	3,000	3,060	-60
	Caterer	230	30	-	260		
	Chef	570	120		690		
	Family Service Steward	30 420	70	-	30 490		
		420 600	70 100	-	490 700		
	Supply Chain Writer	750	80		830		
	Unspecified	-	-	-	-		
	5.10p65.1154						
Medical		860	100	-	960	1,030	-60
	Dental Hyg	20	-	-	20	,	
	Dental SA	90	-	-	90		
	Med Assist	490	100	-	600		
	Med Tech	20	-	-	20		
	Unspecified	-	-	-	-		
	NN DM Maria Arabian	180	-	-	180		
	RM Med Assist	50	•	-	50		
Marines (evo	I MA & Acmn)	6,380		_	6,380	6,460	-80
	Band	280	-	-	280	0,400	-00
	Bugler	70	-	-	70		
	General Service	6,040		-	6,040		
Other (e.g. C	areers)	-	-	-	-	-	-
Unspecified		-	-	-	-	-	-

^{*} Trained Strengths are less the Transfer Trainee Strength, hence the slight decrease in figures. See Tables 2e and 2f.

** Smoothed Planning Liability 2a-10 has been used and scaled to the interpolated monthly PR11 total figure.

2c Trained FTRS Officer Strengths by Branch, Specialisation and Arm

Branch	Specialisation	GS	SM	FAA	Total
Total		60	10	10	80
Warfare		20	~	10	40
· · · · · · · · · · · · · · · · · · ·	Air Traffic Control	-	-	~	~
	Aviation	-	-	-	-
	Communications	~	-	-	~
	Intelligence Officer	-	-	-	-
	Fighter Controller	-	-	-	-
	General Service Warfare HM	~	-	-	~ ~
	Mine Clearance Diver	~	-	-	~
	Mine Warfare	10	-	_	10
	Observer	-	-	~	~
	Pilot	-	-	~	~
	PWO	-	-	-	-
	PWO(A)	~	-	-	~
	PWO(C)	~	-	-	~
	PWO(N)	-	-	-	-
	PWO(U)	~	-	-	~
	RN Police Submariner	-	-	-	-
	Unspecified	-	~	-	~
	Onspecified	-	-	-	-
Engineer		_	~	_	~
Liigiiiooi	Air Engineer	-	-	_	_
	E(IS)	-	-	-	-
	E(IS SM)	-	-	-	-
	E(TM)	-	-	-	-
	E(TM SM)	-	-	-	-
	Marine Engineer	-	-	-	-
	Marine Engineer (Submariner)	-	-	-	-
	Weapons Engineer	-	-	-	-
	Weapons Engineer (Submariner)	-	~	-	~
	Unspecified	-	-	-	-
Logistics		10	-		10
g	Barrister	-	-	-	-
	CMA	-	-	-	-
	Logistics	10	-	-	10
	Logistics Family Services	-	-	-	-
Medical		-	-	-	-
Medical Sei	rvices	-	-	-	-
Dental Serv	ices	-	-	-	_
QARNNS		_	_	_	_
Chaplain		-	-	-	-
No Spec		-	-	-	-
Other	inc Careers	~	-	-	~
Royal Marin		10	-	-	10
	Band Service	-	-	-	-
	General Service	10	-	-	10
	Pilot	-	-	-	-
RNR		30	-	-	30
RMR		_			

Branch	Specialisation	GS	SM	FAA	Total
Total		230	50	-	280
XR	WS	40	-	-	40
	WS(AWT)	~		-	~
	WS(AWW)	10	-	-	10
	WS(UW)	-	-	-	-
	WS(EW)	-	-	-	-
	CIS HM	~	-		~
	HM(H)	-	-		-
	HM(M)				-
	MW	~	-	-	~
	Diver	10	-	-	10
	SEA	10	-	-	10
	WPN A	-	-	-	-
	PT RN Police	10	-	-	10
	Telephonist	-			-
	CT	~	-	-	~
	Unspecified	-	-	-	-
(SM	Covergin (SM)	-	~	-	~
	Coxswain (SM) WS(SSM)		~	-	~
	WS(TSM)	-	-	-	-
	CISSM	-	~		~
(AV		-	-	-	-
	Aircrewman	-	-	-	-
	NA(AC)	-	-	-	-
	NA(AH)	-	-	-	-
	NA(PHOT) RM Aircrewman	-	-		
	Unspecified	-	-	-	-
Engineer Ge	eneral Service	~	-	-	~
	MEM	-	-	-	-
	WEM	~	-		~
	ET(ME) ET(WE)		-		-
	ETS		-		
	Unspecified	-	-	-	-
Engineer Su		-	40	-	40
	ET(MESM)	-	30	-	30
	ET(WESM)	-	10	-	10
	MEM WEM	-	~	-	~
	VV E IVI	-	~	-	~
Air Enginee	r	-	-	-	-
	AEA	-	-	-	-
	AEM	-	-	-	-
	AET	-		:	-
	NA(SE)	-	-	-	-
ogistics.		10	~	-	10
	Caterer	~	-	-	~
	Chef	-	-	-	-
	Family Service	-	-	-	-
	Steward	-	-	-	-
	Supply Chain Writer	~	-		~
	Writer Unspecified	~	-		~
Medical		-	-	-	-
	Dental Hyg	-	-	-	-
	Dental SA	-	-	-	-
	Med Assist	-	-	-	-
	NN Unspecified	-	-	-	
	RM Med Assist		-	-	-
	Med Tech	-			-
Marines (ex	cl MA & Acmn)	30	-	-	30
	Band	-	-	-	-
	Bugler	-	-	-	-
	General Service	30	-	-	30
RNR		~	-	-	~
RMR		-	-	-	-
Other (e.g. 0	`~~~~\	160			160

GS SM FAA T	
	otal

Branch	Specialisation
Total	

	Transf	ering To	
GS	SM	FAA	Total
~	~	20	20

10	_		10
10			10 10
•	•	-	•
-	-	-	-
-	-	-	-
-	-	-	
-	-	-	-
-	-	-	-
-	-	-	-
10	-	-	10
-	-	-	-
		-	
		~	~
	_	_	
•	-	-	•
•	-	•	•
-	-	-	-
-	-	-	-
-	-	-	-
-	~	-	~
-	-	-	-
_	_	_	_
~	-	-	-
	-	-	-
~	-	-	~
-	-	-	•
~	-	-	~
-	-	-	-
-	-	-	
~	-	-	~
	-	-	
•	•	•	•
-	-	-	-
-	-	-	
-	-	-	-
-	-	-	-
•	•	•	•
•	-		
		-	_
-	•	•	-
•	-	•	•
	-		
~			~
			-
-	-	•	•

Warfare	A: T (O)
	Air Traffic Control Advanced Warfare Officer
	Anti-Air Warfare Officer
	Aviaton
	Communicators Intelligence Officer
	Fighter Controller
	General Service Warfare
	HM B:
	Mine Clearance Diver Mine Warfare
	Observer
	Pilot
	PWO PWO(A)
	PWO(A) PWO(C)
	PWO(N)
	PWO(U)
	RN Police Submariner
	Unspecified
	•
Engineer	
	Air Engineer
	E(IS) E(IS SM)
	E(TM)
	Marine Engineer
	Marine Engineer (Submariner) Weapons Engineer
	Weapons Engineer (Submarine
	Unspecified
Logistics	Barrister
	CMA
	Logistics
	Logistics Family Services
Medical	
Medical services	
Dental Services	
QARNNS	
Chaplain	
No Spec	
Other	
Royal Marines	
	Band Service General Service
	Pilot
1	

	-	10 	10
		~	~
_	_		_
•	•	•	•
•	-	•	-
-	-	-	-
-	-	-	-
	-		-
	-		
_	_	10	10
		10	10
•	•	~	~
-	-	-	-
-	-	-	-
-	-		-
	-		-
_	_		_
-	-	•	-
-	-	-	-
-	-		-
_			
		- - - - - - -	- - - - - - - -
-	-		-
-	-		-
-	~		~
	-		-
_	_		_
•	-	•	-
-	-	-	-
-	-	-	-
-	-	-	-
~	•	•	~
-			-
-	-		-
~	-		~
-	-	•	•
-	-	•	•
•	•	•	•
	-		
_	_		_
•	•	•	•
	-	~	~
	-		-
-			
	-	-	-

*Transfer Trainees include Sideways Entrants

		ing From				. –			ering To	
3S	SM	FAA	Total	Branch	Specialisation	ı 🗆	GS	SM	FAA	То
40	~	10	50	Total]	30	~	20	5
						_				
20	-	-	20	XR		1 [20	-	•	2
10	-	-	10		WS		-	-	-	
-	-	-			WS(AWT) WS(AWW)		-	-	-	
~	-		~		WS(EW)		-	-		
~	-	-	~		WS(UW)		-	-	-	
~	-	-	~		CIS		-	-	-	
-	-	-	-		HM		-	-	-	
-	-				HM(H) HM(M)		-	-		
~	-	-	~		MW		-	-	-	
-	-	-	-		Diver		10	-	-	1
~		-	~		SEA WPN A		-	-	-	
-	-		-		PT		-	-		
-	-	-	-		RN Police		10	-	-	1
-	-	-	-		Telephonist		-	-	-	
~			~		CT Unspecified		-	-	-	
~	-	-	~		Orispecilled		-	-	-	
	~		~	хѕм				-		
-	-	-	-		Coxswain (SM)		-	-	-	
-	-	-	-		WS(SSM)		-	-	-	
-	-	-	-		WS(TSM)		-	-	-	
-	-	-	~		CISSM Unspecified		-		-	
					2.100001100					
	-	~	~	XAV				-	20	2
-	-	-	-		Aircrewman		-	-	~	-
-	-	-	-		NA(AC)		-	-	~	
-	-	~	~		NA(AH) NA(PHOT)		-	-	~	
	-		-		RM Aircrewman			-	10	1
-	-	-	-		Unspecified		-	-	-	
10			10	Engineer Gene	oral Sanciae					
-	-	-	- 10	Engineer Gene	MEM Service			-	-	
-	-	-	-		WEM		-	-	-	
~	-	-	~		ET(ME)		-	-	-	
~	-	-	~		ET(WE)		-	-	-	
-	-	-	-		ETS Unspecified		-	-	-	
-	-	-	-	Engineer Subi	mariner			~	-	
-	-	-	-	-	ET(MESM)		-	-	-	
-	-	-	-		ET(WESM)		-	~	-	
-		-	-		MEM WEM		-	-	-	
-	-	-	-		WSM		-	-	-	
-	-	-	-		Unspecified		-	~	-	
-	-	~	~	Air Engineer	454		-	-	-	
-	-	-	-		AEA AEM		-		-	
-	-	~	~		AET		-	-	-	
-	-	~	~		NA(SE)		-	-	-	
-	-	-	-		Unspecified		-	-	-	
~	-		~	Logistics				~		
-	-	-	-	-	Caterer		-	-	-	
~	-	-	~		Steward		-	~	-	
-	-	-	-		Chef Family Services		-	- -	-	
~	-	-	~		Supply Chain		-	-	-	
-	-	-	-		Writer		-	-	-	
-	-	-	-		Unspecified		-	-	-	
~			~	Medical			20	~		2
-			-	modical	Dental SA		-	-		
-	-	-	-		Dental Hyg		-	-	-	
-	-	-	~		Medical Asst		~	~	-	1
-	-	-	-		NN Med Techn		-	-	-	
	-		-		RM Med Asst		~	-		
	-	-	-		Unspecified		-	-	-	
10	-	-	10	Marines (excl M				-		
-	-	-	-		Band		-	-	-	
-	-	-	-		Bugler		-	-	-	
10	-	-	10		General Service		-	-	-	
	-		-	Other (e.g. Car	eers)			-	-	
				J. (J.g. Out						
				Unspecified						

^{*}Transfer Trainees include Sideways Entrants

3a Trained* Regular Officer Strengths and Liability** by Branch and Paid Rank

		OF7							
Branch		and above	OF-6	OF-5	OF-4	OF-3	OF-2	OF-1	Total
Total	Strength	40	80	300	1100	2140	2620	140	6420
	Liability	30	80	270	1100	2190	2850	-	6530
	Surplus / Deficit	10	~	20	~	-50	-240	140	-110
Warfare									
vvariare	Strength	20	40	120	410	920	1170	80	2760
	Liability	20	40	100	400	970	1300	-	2830
	Surplus / Deficit	10	~	100	10	-60	-130	80	-70
	% Surplus / Deficit	42.0%	-5.4%	14.5%	2.3%	-5.7%	-9.7%	-	-2.6%
Engineer	70 Surpius / Delicit	72.070	-J.+70	17.070	2.070	J.1 /0	-0.170	_	-2.070
g1001	Strength	10	20	90	300	620	730	~	1760
	Liability	10	20	80	300	640	790	-	1850
	Surplus / Deficit	~	~	~	~	-30	-60	~	-80
	% Surplus / Deficit	-30.5%	-4.6%	4.9%	0.8%	-4.2%	-7.3%	-	-4.4%
Logistics	, o Surpido / Bollolt	00.070	1.070	1.070	0.070	7.2 /0	1.070		-1170
_09.01100	Strength	~	10	20	100	190	250	20	580
	Liability	_	10	20	90	190	250	-	560
	Surplus / Deficit	~	~	~	~	~	10	20	20
	% Surplus / Deficit	_	13.4%	-5.0%	3.0%	-1.5%	2.4%	-	4.0%
Medical	70 Garpiao 7 Bonon		101170	0.070	0.070	11070	2		
	Strength	~	~	20	100	100	50	-	270
	Liability	~	~	20	90	70	40	-	220
	Surplus / Deficit	~	~	10	10	30	10	-	50
	% Surplus / Deficit	100.6%	0.3%	44.3%	9.0%	35.7%	27.3%	_	23.9%
Dental	Sarpiao / Sonon		0.070		0.070	30 ,0	,		20.070
	Strength	-	_	~	10	30	10	-	60
	Liability	-	_	~	20	20	20	-	70
	Surplus / Deficit	-	-	~	~	10	-10	-	-10
	% Surplus / Deficit	-	_	25.5%	-21.2%	30.5%	-45.6%	-	-11.6%
Medical Services	serpies / 2 short				,				
	Strength	-	_	_	10	20	40	-	60
	Liability	-	-	~	10	20	40	-	70
	Surplus / Deficit	-	-	~	~	-10	~	-	-10
	% Surplus / Deficit	-	-	-100.0%	-23.5%	-21.2%	-3.8%	-	-14.8%
QARNNS									
-	Strength	-	-	~	10	30	30	-	70
	Liability	-	-	~	10	30	60	-	110
	Surplus / Deficit	-	-	~	~	~	-30	-	-30
	% Surplus / Deficit	-	_	-33.1%	-33.1%	-3.6%	-45.7%	-	-32.2%
Ob	5a.p.ao , 2 611011			5570	5570	0.070	.5 70		52.270

50

70

-10

-19.8%

120

120

1.1%

-1.3%

240

230

10

2.2%

-1.3%

320

350

-30

-8.7%

10

10

38.1%

50

50

~

-100.0%

40

30

10.1%

10

10

26.3%

60

70

-10

-20.4%

780

750

40

4.8%

10

10

18.4%

Chaplain

RM Band

Careers/Other

Unspecified

RM General Service

Strength

Surplus / Deficit

% Surplus / Deficit

Surplus / Deficit

Surplus / Deficit % Surplus / Deficit

% Surplus / Deficit

0.3%

10

10

167.7%

Liability

Strength

Liability

Strength

Strength Liability Surplus / Deficit % Surplus / Deficit

Strength

Liability

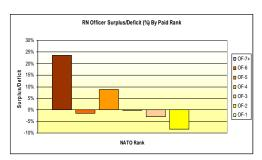
^{*} Trained Strength is less the Transfer Trainee Strength, hence the slight decrease in figures. For the Transfer Trainee Strength see 2e and 2f

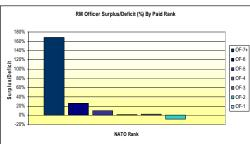
^{**} Smoothed Planning Liability 2a-10 has been used and scaled to the interpolated monthly PR11 total figure.

Branch		OR-9	OR-8	OR-7	OR-6	OR-4	OR-3	OR-2	Total
Total									
	Strength	690	770	3,680	4,310	6,090	620	11,470	27,620
	Liability	720	860	3,540	4,770	7,050	-	11,470	28,420
	Surplus / Deficit	-30	-100	140	-470	-960	620	~	-800
XR									
741	Strength	160	20	640	880	1,310	-	2,260	5,270
	Liability	160	30	640	1,030	1,550	-	2,180	5,580
	Surplus / Deficit	~	-10	~	-150	-240	-	70	-320
	% Surplus / Deficit	~	~	~	~	~	-	~	~
XSM									
	Strength	40	-	100	120	180	-	400	840
	Liability	40	-	100	140	190	-	370	840
	Surplus / Deficit	~	-	~	-20	-10	-	30	~
	% Surplus / Deficit	~	-	~	~	~	-	~	~
XAV									
	Strength	30	-	90	160	250	-	280	810
	Liability	40	-	100	210	350	-	220	920
	Surplus / Deficit	-10	-	-10	-50	-100	-	60	-110
	% Surplus / Deficit	~	-	~	~	~	-	~	~
EGS									
	Strength	160	270	960	860	890	-	1,570	4,710
	Liability	160	310	830	1,000	1,070	-	1,580	4,950
	Surplus / Deficit	-10	-40	130	-140	-180	-	-10	-240
	% Surplus / Deficit	~	~	~	~	~	-	~	~
ESM									
LOW	Strength	70	180	530	380	350	_	660	2,160
	Liability	70	220	590	230	410	-	590	2,110
	Surplus / Deficit	~	-40	-70	150	-60	-	70	50
	% Surplus / Deficit	~	~	~	~	~	-	~	~
EAE	Strongth	50	50	560	710	740	-	1,370	3,490
	Strength Liability	60	60	520	710	890	-	1,220	3,490
	Surplus / Deficit	-10	-20	40	-10	-150	-	160	20
	% Surplus / Deficit	~	~	~	~	~	-	~	~
LOGS	Carrenth	70		000	400	000		4 000	2 000
	Strength Liability	70 80	- ~	260 250	460 490	830 920		1,390 1,330	3,000 3,060
	Surplus / Deficit	-10	~	10	-30	-90	-	60	-60
	% Surplus / Deficit	~	~	~	~	~	-	~	~
MED									
	Strength	30	~	120	180	320	10	300	960
	Liability Surplus / Deficit	30 ~	~	120	220 -40	350 -30	- 10	310 -10	1,030 -60
	% Surplus / Deficit	~	~	~	~	~	-	~	~
RM GS	Excludes RM Med A								
	Strength	80	240	380	500	1,170	590	3,070	6,040
	Liability Surplus / Deficit	70 ~	240	360 20	670 -170	1,270 -100	- 590	3,490 -420	6,110 -70
	% Surplus / Deficit	~	~	~	~170	-100	-	~420	-70 ~
	/6 Surplus / Delicii	~	~	~	~	~	-	~	~
RM Band									
	Strength	~	10	30	50	60	20	180	340
	Liability	10	10	30	60	60	-	190	350
	Surplus / Deficit	~	~	~	-10	~	20	-10	-10
	% Surplus / Deficit	~	~	~	~	~	-	~	~
Career									
Caleei	Strength	_	_	_	_	_	_	-	_
	Liability	-	-		-		-	-	-
	Surplus / Deficit	-	-	-	-	-	-	-	-
	% Surplus / Deficit	-	-	-	-	-	-	-	-
	Strength			-	-	-	-	-	-
Unspecified	Strength								
Unspecified CAPPS	Liability								_

 ^{*} Trained Strength is less the Transfer Trainee Strength, hence the slight decrease in figures.
 For the Transfer Trainee Strength see 2e and 2f
 ** Smoothed Planning Liability 2a-10 has been used and scaled to the interpolated monthly PR11 total figure.

Trained Regular Officer Surplus/Deficit by Paid Rank

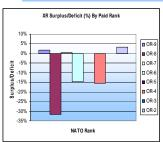





3d


3с


Trained Regular Rating Surplus/Deficit by Paid Rank




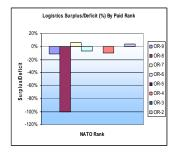


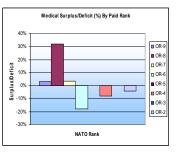





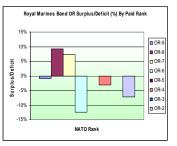












Feb-12 Edition.

3e	Trained	Officer FT	RS Strer	gth by	Branch	and P	aid Rar	ık
Branch	OF7+	OF6	OF5	OF4	OF3	OF2	OF1	Total
Total	-	-	~	20	40	20	-	80
Warfare	-	-	~	10	20	~	-	40
Engineer	-	-		-	~	-	-	~
Logistics	-	-	-	~	~	-	-	10
Medical	-	-	-	-	-	-	-	-
Medical Services	-	-	-	-	-	-	-	-
Dental	-	-	-	-	-	-	-	-
QARNNS	-	-		-	-	-	-	-
Chaplain	-	-		-	-	-	-	-
RM General Service	-	-	~	~	~	~	-	10
RM Band			-	-			-	
RNR	_	_	_	~	10	10	_	30
RMR								-
	-	-	•	•	-	-	•	•
Careers/Other	-	-		-	-	~	-	~

Feb-12 Edition.

3f	Trained	Rating FT	RS Stren	gth by	Branci	n and P	aid Rar	ık
Branch	OR9	OR8	OR7	OR6	OR4	OR3	OR2	Total
Total	30	30	100	120	10	~	~	280
XR	10	~	10	10	~	-	~	40
XSM	-	-	~	~	~		-	~
XAV	-	-	-	-	-	-	-	-
EGS	-	-	~	-	-	-	-	~
ESM	-	10	20	10	~	-	-	40
EAE	-	-	-	-	-	-	-	-
LOGS	-	-	~	~	-	-	-	10
MED	-	-	-	-	-	-	-	-
RMGS	-	~	10	10	~	~	~	30
Excludes RM Med	Assistant, RM Airc	rewman, RM B	and and RM	1 Careers	Service			
RM Band	-	•	-	-	-	-	-	-
RNR	-	-	-	-	-	-	-	-
RMR	-	-	-	-	-	-	-	-
Career	20	10	40	80	-	-	-	160
Unspecified	-	-		-				-

Trained* Regular Officer General Service Strengths 4a (GS) by Branch and Specialisation and Paid Rank

OF-7
Branch Specialisation and above OF-6 OF-5 OF-4 OF-3 OF-2 OF-1 Total

Total		20	50	190	740	1,370	1,660	100	4,140
Warfare		10	20	50	220	480	590	40	1,420
Wanare	Communications	-	-	-	~	10	20	-	40
	Intelligence Officer	_	_	_	_	40	70	_	110
	Fighter Controller	-	_	_	_	10	40	_	50
	General Service Warfare	-	-	_	~	30	300	40	370
	HM	_	_	10	30	50	70	~	160
	Mine Clearance Diver	-	-	-	~	30	30	~	60
	Mine Warfare	_	_	-	~	10	20	-	30
	PWO	-	-	_	~	80	20	_	100
	PWO(A)	~	10	20	100	100	~	-	220
	PWO(C)	~	~	10	20	30	_	-	70
	PWO(N)	~	~	10	20	30	10	-	70
	PWO(U)	~	10	20	50	60	~	_	130
	RN Police	-	-	-	~	10	10	-	20
	Unspecified	-	-	-	-	-	-	-	-
Engineer		~	10	50	150	340	400	~	960
	E(IS)	-	-	~	10	20	30	-	70
	E(TM)	-	~	10	20	60	100	-	190
	Marine Engineer	~	~	20	50	110	120	~	300
	Weapons Engineer	~	~	20	70	140	160	-	400
	Unspecified	-	-	-	-	-	-	-	-
Logistics		~	~	20	70	150	220	20	480
	Barrister	~	~	~	10	10	~	-	30
	CMA	-	-	-	10	10	~	-	20
	Logistics	-	~	20	60	130	210	20	430
	Logistics Family Services	-	-	-	-	~	~	-	~
Medical		~	~	20	100	100	50	-	270
Medical Serv	vices	-	-	-	10	20	40	-	60
Dental Servi	ces	-	-	~	10	30	10	-	60
QARNNS		-	-	~	10	30	30	-	70
Chaplain		~	~	-	50	-	-	-	60
Other		-	-	-	-	-	-	-	-
Royal Marine		10	10	40	110	220	310	50	750
	Band Service	-	-	-	~	~	10	-	10
	General Service	10	10	40	110	220	300	50	740

^{*} Trained Strength is less the Transfer Trainee Strength, hence the slight decrease in figures. For the Transfer Trainee Strength see 2e and 2f

Trained* Regular Officer Submarine Strengths 4a (SM) by Branch and Specialisation and Paid Rank

Branch	Specialisation	OF-7 and above	OF-6	OF-5	OF-4	OF-3	OF-2	OF-1	Total
Total		10	20	60	170	300	340	20	930
Warfare		10	~	30	50	100	120	20	330
	Submariner	10	~	30	50	100	120	20	330
Engineer		~	10	30	100	170	180		500
	E(IS SM)	-	-	-	-	_	10	-	10
	E(TM SM)	-	-	-	10	10	~	-	20
	Marine Engineer (Submariner)	~	~	10	50	90	100	-	260
	Weapons Engineer (Submariner)	-	~	20	40	70	80	-	210
	Unspecified	-	-	-	-	-	-	-	-
Logistics		-	~	~	20	40	40	-	100
	Barrister	-	-	-	~	~	-	-	~
	CMA	-	-	-	~	~	-	-	~
	Logistics	-	~	~	20	30	40	-	100
	Logistics Family Services	-	-	-	-	-	-	-	-
Other		-	-	-	-	-	-	-	-

^{*} Trained Strength is less the Transfer Trainee Strength, hence the slight decrease in figures. For the Transfer Trainee Strength see 2e and 2f

Trained* Regular Officer Fleet Air Arm Strengths 4a (FAA) by Branch and Specialisation and Paid Rank

Branch	Specialisation	OF-7 and above	OF-6	OF-5	OF-4	OF-3	OF-2	OF-1	Total
Total		10	10	50	180	460	620	20	1,360
Warfare		10	10	40	130	340	460	20	1,000
	Air Traffic Control	-	-	~	~	20	50	10	80
	Aviation	-	-	-	~	20	30	-	50
	Observer	~	10	20	70	130	130	10	360
	Pilot	~	~	20	60	180	250	~	520
	Unspecified	-	-	-	-	-	-	-	-
Engineer		-	~	10	50	100	140	-	310
	Air Engineer	-	~	10	50	100	140	-	310
Other		-	-	-	-	-	-	-	-
Royal Marines		-	~	~	~	20	20	-	40
General Service	Pilot	-	~	~	~	20	20	-	40

^{*} Trained Strength is less the Transfer Trainee Strength, hence the slight decrease in figures. For the Transfer Trainee Strength see 2e and 2f

Trained* Regular Rating General Service Strengths 4b (GS) by Branch and Specialisation and Paid Rank

Branch	Specialisation	OR-9	OR-8	OR-7	OR-6	OR-4	OR-3	OR-2	Total
Total		490	540	2,370	2,850	4,430	620	8,520	19,810
Warfare		160	20	640	880	1,310		2,260	5,270
	WS	-	-	-	-	20	-	670	690
	WS(AWT)	20	-	90	110	180	-	~	400
	WS(AWW)	30	-	90	110	120	-	-	350
	WS(UW)	10	-	40	60	70	-	-	180
	WS(EW)	10	-	40	60	100	-	200	410
	CIS	30	-	80	140	220	-	470	940
	HM	-	-	-	-	-	-	20	20
	HM(H)	~	-	10	20	20	-	50	90
	HM(M)	~	=	10	20	30	-	30	90
	MW	10	=	20	50	60	-	160	300
	Diver	10	-	20	50	80	-	150	320
	Sea	10	-	40	60	140	-	480	740
	Weapons Analyst	-	-	~	-	-	-	-	~
	PT	10	-	30	80	130	-	-	240
	RNP	10	-	40	80	120	-	-	260
	Telephonist	-	-	-	-	-	-	-	-
	CT	10	20	120	50	40	-	10	240
	Unspecified	-	-	-	-	-	-	-	-
Engineer		160	270	960	860	890	-	1,570	4,710
	MEM	30	-	90	150	-	-	-	270
	WEM	10	-	40	40	-	-	-	100
	ET(ME)	70	150	390	380	570	-	1,020	2,580
	ET(WE)	50	120	440	300	320	-	550	1,760
	ETS	-	-	-	~	-	-	-	~
	Unspecified	-	-	-	-	-	-	-	-
Logistics		60	-	240	400	720	-	1,170	2,590
	Caterer	30	-	90	110	~	-	-	230
	Steward	-	-	-	~	130	-	280	420
	Chef	-	-	~	20	220	-	320	570
	Writer	20	-	80	130	200	-	320	750
	Supply Chain	20	-	50	110	170	-	250	600
	Family Services	-	-	10	20	-	-	-	30
Med		20	~	110	160	270	10	280	860
I we u	Dental Hyg	20 ~	-	110	160	10	-	280	20
	Dental SA	~	-	~ 10	~ 10	30	-	- 50	20 90
	Med Asst	20	-	60	100	120	-	200	490
	NN	~	_	30	50	90	_	~	180
	RM Med Asst	-	-	-	~	10	10	30	50
	Med Techn	-	~	10	~	~	-	-	20
Other		-	-	-	-	-	-	-	-
L									
Royal Marines	DM Bond	80	250	410	550	1,230	610	3,250	6,380
RM	RM Band	~	10	30	50	60	20	180	340
	RM GS	80	240	380	500	1,170	590	3,070	6,040

^{*} Trained Strength is less the Transfer Trainee Strength, hence the slight decrease in figures. For the Transfer Trainee Strength see 2e and 2f

Trained* Regular Rating Submarine Strengths 4b (SM) by Branch and Specialisation and Paid Rank

Branch	Specialisation	OR-9	OR-8	OR-7	OR-6	OR-4	OR-3	OR-2	Total
Total		110	180	660	580	670	-	1,300	3,510
•									
Warfare		40	-	100	120	180	-	400	840
	OP COX(S)	10	-	20	-	-	-	-	30
	WS(SSM)	10	-	40	60	80	-	150	340
	WS(TSM)	10	-	20	30	50	-	130	240
	CISSM	10	-	20	40	50	-	120	230
	Unspecified	-	-	-	-	-	-	-	-
Engineer		70	180	530	380	350	-	660	2,160
	MEM	-	-	10	-	-	-	-	10
	WEM	-	-	~	-	-	-	-	~
	ET(ME)	40	120	310	190	190	-	370	1,230
	ET(WE)	30	60	200	180	160	-	290	910
	Unspecified	-	-	-	-	-	-	-	-
LOGS		~	_	20	60	100	_	220	410
	Caterer	-	-	10	20	~	-	_	30
	Steward	-	-	-	~	20	-	50	70
	Chef	-	-	~	~	40	-	80	120
	Writer	-	-	~	10	20	-	50	80
	Supply Chain	~	-	10	20	20	-	40	100
	Family Services	-	-	-	-	-	-	-	-
MED		~	_	10	20	40	-	20	100
	Med Asst	~	-	10	20	40	-	20	100
Other		-			-	-	-	-	

^{*} Trained Strength is less the Transfer Trainee Strength, hence the slight decrease in figures. For the Transfer Trainee Strength see 2e and 2f

Trained* Regular Rating Fleet Air Arm Strengths 4b (FAA) by Branch and Specialisation and Paid Rank

Branch	Specialisation	OR-9	OR-8	OR-7	OR-6	OR-4	OR-3	OR-2	Total
Total		90	50	650	870	990	-	1,650	4,300
Warfare		30	-	90	160	250	-	280	810
	Aircrewmen	10	-	20	30	30	-	-	90
	NA(AC)	10	-	20	30	30	-	20	110
	NA(AH)	10	-	30	50	120	-	260	460
	NA(PHOT)	~	-	10	30	50	-	-	90
	RM Aircrewmen	~	-	10	20	20	-	-	50
	Unspecified	-	-	-	-	-	-	-	-
Engineer		50	50	560	710	740	-	1,370	3,490
•	AEA	-	-	210	-	-	-		210
	AEM	20	-	110	190	-	-	-	310
	AET	40	50	220	510	690	-	1,280	2,790
	NA(SE)	~	-	20	20	50	-	90	180
Other		-	-	-	-	-	-	-	-

^{*} Trained Strength is less the Transfer Trainee Strength, hence the slight decrease in figures. For the Transfer Trainee Strength see 2e and 2f

Untrained Regular Officer Strengths by Branch and Paid Rank

	_
~	2
v	u

	OF4+	OF3	OF2	OF1	OFD	Total Untrained
Total	~	-	260	490	80	830
Warfare	-	-	150	250	70	470
Engineer	-	-	70	130	~	200
Logistics	-	-	~	10	~	20
Medical	-	-	30	40	-	70
Medical Services	-	-	-	-	-	-
Dental	-	-	~	~	-	~
QARNNS	-	-	-	-	-	-
Chaplain	~	-	-	-	-	~
No Spec	-	-	-	-	-	-
RM General Servi	-	-	-	60	~	60
RM Band	-	-	-	-	-	-
Careers/Other	<u>-</u>					-

Feb-12 Edition.

Note: Midshipmen are counted as OF-D

		OR6+	OR4	OR3	OR2	Total Untrained
Total		-	-	-	1,460	1,460
XR		-	-	-	190	190
	WS				60	60
	WS(AWT) WS(AWW)	-	-	-	-	-
	WS(EW)				-	-
	WS(UW)	-	-	-	-	-
	CIS	-	-	-	30	30
	HM	-	-	-	-	-
	HM(H) HM(M)		-		-	-
	MW				10	10
	Diver	-	-	-	30	30
	SEA	-	-	-	20	20
	WPNA	-	-	-	-	-
	PT		-	-	-	-
	RNP Telephonist	-		-	-	-
	CT	-	-	-	30	30
	Unspecified	-	-	-	~	~
XSM		-	-	-	40	40
	Coxswain (SM		-	-	-	-
	WS(SSM) WS(TSM)		-		10 20	10 20
	CISSM	-		-	10	20 10
	Unspecified		-		-	-
XAV		-	-	-	20	20
	Aircrewman	-	-	-	-	-
	NA(AC)		-		10	10 20
	NA(AH) NA(Phot)	-	-	-	20	20
	RM Aircrewma				-	-
	Unspecified		-		-	-
EGS		-	-	-	180	180
	MEM	-	-	-	-	-
	WEM	-			- 120	- 120
	ET(ME) ET(WE)				60	60
	ETS	-	-	-	-	-
	Unspecified	-	-	-	~	~
ESM		-	-	-	140	140
	MEM	-	-	-		-
	WEM ET(MESM)	-	-	-	100	100
	ET(WESM)	-	-	-	40	40
	WSM	-			-	-
	Unspecified	-	-	-	-	-
EAE		-	-	-	120	120
	AEA	-	-	-	-	-
	AEM AET	-	-	-	- 120	- 120
	NA(SE)			-	120	120
	Unspecified	-	-	-	-	-
LOGS		-	-	-	100	100
	Caterer	-	-	-	-	-
	Chef	-	-	-	30	30
	Steward	-	-	-	10	10
	Supply Chain Writer	-	-	-	20 40	20 40
	Family Service		-		-	-
	Unspecified		-		-	-
	•					
MED		-	-	-	70	70
	Dental Hyg	-	-	-	-	-
	Dental SA Med Asst	-	-	-	~ 50	~ 50
	NN NN	-	-		10	10
	Med Techn	-			~	~
	RM Med Asst	-	-	-	-	-
	Unspecified	-	-	-	-	-
RM GS		-	-	-	520	520
RM Band		_	_	_	90	on
nw band	Band	-	-	-	80 60	80 60
	Bugler		-		10	10
	Unspecified	-	-	-	-	-
	,					
Unknown		_	-	-	-	

Trained* Regular Strength by Top Level Budget and Paid Rank

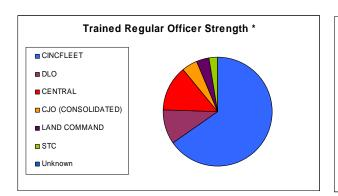
Officers

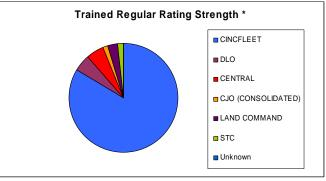
6

<u>TLB</u>	OF9	OF8	OF7	OF6	OF5	OF4	OF3	OF2	OF1	Total	% of Total Trained Strength
Total	~	10	30	80	300	1,100	2,140	2,620	140	6,420	100.0%
CINCFleet	~	~	10	30	120	540	1,400	1,940	140	4,200	65.4%
DES/DLO	-	~	~	10	60	140	230	200	10	650	10.1%
Central **	-	~	10	20	90	310	260	180	-	880	13.8%
CJO (CON)	-	~	~	10	20	70	120	60	-	270	4.3%
Land Command	-	-	-	~	~	20	80	140	~	250	3.8%
Air Command	-	-	-	~	~	20	50	90	-	170	2.6%
Unknown	-	-	-	-	-	-	~		~		0.0%

Ratings

<u>TLB</u>	OR9	OR8	OR7	OR6	OR4	OR3	OR2	Total	% of Total Trained Strength
Total	690	770	3,680	4,310	6,090	620	11,470	27,620	100.0%
CINCFleet	480	560	2,560	3,390	5,090	540	10,490	23,100	83.6%
DES/DLO	130	110	470	270	210	-	160	1,340	4.8%
Central **	30	60	280	250	400	60	400	1,490	5.4%
CJO (CON)	20	10	70	60	120	~	80	360	1.3%
Land Command	20	10	150	220	210	20	280	900	3.3%
Air Command	20	20	150	120	60	-	60	430	1.6%
Unknown	-	-	-	-	-	-	-	-	0.0%





^{*} Trained Regular Strength excludes Transfer Trainees. For Transfer Trainee Figures see table 2e and 2f

^{**} Defence Estates is included in Central TLB

Royal Navy Officers

Rank		Average LOS	Current	Average LOS on Exit				
		on Promotion	Average LOS	Overall	VO	TX	ow	
OF7+	Admiral	31.7	33.8	34.1	N/A	34.1	N/A	
OF6	Commodore	29.9	31.5	34.5	35.5	31.2	N/A	
OF5	Captain	25.6	29.3	32.0	31.6	32.2	33.8	
OF4	Commander	20.3	23.3	25.3	24.7	25.4	30.7	
OF3	Lt Commander	10.5	16.5	20.5	18.4	23.4	13.0	
OF2	Lieutenant	6.1	9.8	10.3	9.5	12.4	8.6	
OF1	Sub-Lieutenant	2.3	3.6	5.6	5.6	N/A	N/A	
OFD	Midshipman	N/A	N/A	N/A	N/A	N/A	N/A	
	Overall	15.0	15.6	20.0	18.8	22.6	13.3	

Royal Marine Officers

Rank		Average LOS	Current	Avera	ige L0	OS on	Exit
		on Promotion	Average LOS	Overall	vo	тх	ow
OF7+	Major General and Above	31.6	32.0	34.4	N/A	34.4	N/A
OF6	Brigadier	27.2	29.4	32.7	N/A	32.7	N/A
OF5	Colonel	21.9	26.0	35.6	N/A	35.6	N/A
OF4	Lt Colonel	18.2	21.6	22.5	19.4	26.7	N/A
OF3	Major	8.7	13.2	16.9	11.8	21.2	12.9
OF2	Captain	7.3	10.1	10.9	8.9	12.3	15.8
OF1	Lieutenant	2.8	3.2	6.7	N/A	11.7	1.8
	Overall	10.1	13.6	16.9	12.0	21.9	12.0

Royal Navy Ratings

Rank		Average LOS	Current	-	Averaç	ge LOS	on E	xit
		on Promotion	Average LOS	Overall	vo	тх	ow	РТО
OR-9	Warrant Officer 1st Class	26.1	28.8	32.4	30.2	33.8	28.3	N/A
OR-8	Warrant Officer 2nd Class	22.8	25.1	26.0	25.3	29.3	26.6	19.5
OR-7	Chief Petty Officer	14.6	20.4	23.2	22.4	24.7	24.6	16.0
OR-6	Petty Officer	12.2	16.1	18.6	16.6	22.2	15.5	11.8
OR-4	Leading Hand	6.6	10.4	13.5	11.0	21.3	12.1	11.9
OR-2	Able Rating	N/A	4.4	5.3	5.6	11.6	4.3	3.5
	Overall	11.2	11.5	13.2	11.4	23.6	7.7	14.6

Royal Marine Ratings

Rank		Average LOS on	Current	Average LOS on Exit					
		Promotion	Average LOS	Overall	VO	TX	ow	РТО	
OR-9	Warrant Officer 1st Class	23.3	26.8	28.3	27.1	29.4	28.1	N/A	
OR-8	Warrant Officer 2nd Class	22.0	23.5	26.6	24.5	27.4	N/A	25.2	
OR-7	Colour Sergeant	18.7	20.5	22.3	22.7	24.4	21.2	17.9	
OR-6	Sergeant	13.2	15.1	20.2	19.8	22.3	16.9	17.7	
OR-4	Corporal	8.2	10.7	12.7	9.9	22.1	13.9	N/A	
OR-3	Lance Corporal	7.4	6.7	12.3	N/A	N/A	12.3	N/A	
OR-2	Marine	N/A	4.4	7.2	6.8	13.4	7.3	3.9	
	Overall	13.1	8.9	11.3	8.7	22.9	9.6	15.8	

Notes

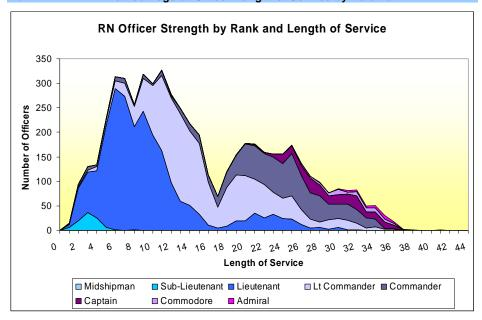
- 1 Flows data are for the last 12 months
- 2 LOS is taken from entry into the Naval Service
- 3 RN Rating and RM Other Rank exits include Promotion to Officer
- 4 Paid rank has been used for the current average LoS, but all other calculations feature substantive rank

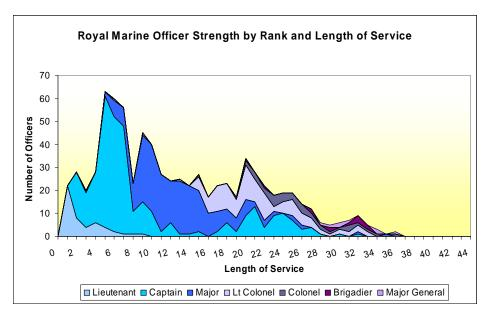
Key

- VO Voluntary Outflow
- TX Time Expiry
- OW Other Wastage
- PTO Promotion to Officer



Trained Regular Officer Length of Service by Paid Rank

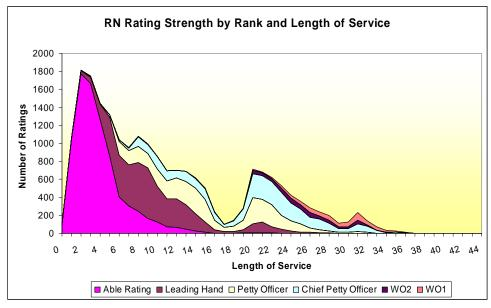


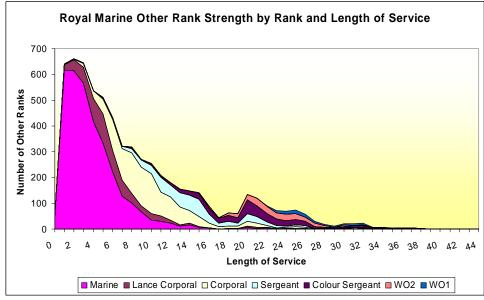


Feb-12 Edition.

Provisional Data

7c Trained Regular RN Rating and RM Other Ranks Length of Service by Paid Rank





Feb-12 Edition.

Provisional Data

Trained Regular Officer and Rating Due Voluntary Outflow over the next 12 Months 8a 12 Month Total Mar-12 Apr-12 May-12 Jun-12 Jul-12 Aug-12 Sep-12 Oct-12 Nov-12 Dec-12 Jan-13 Warfare Engineer Logistics Medical Dental Medical Services QARRNS 10 60 50 10 10 ~ ~ Chaplain RM GS RM BS Careers No Spec 30 Ratings 100 90 110 140 140 130 110 160 160 130 50 260 1,570 XR XSM XAV Eng GS Eng SM Air Eng Logistics Medical RM GS RM BS Careers 250 20 20 250 90 60 90 40 740 20 10 20 50 10 20 10 10 10 10 10 ~ ~ 10 ~ 10 ~ 10 ~ 10 ~ 20 ~ 10

Feb-12 Edition.

Provisional Data

These figures are based on current strengths who have applications extant. In some cases the month of exit is estimated using 12 months from date of application. Not all of the people will exit as it is possible some may withdraw or cancel. Please be aware the notice period has been reduced to allow for personnel to exit earlier if required, therefore only applications currently captured on the workflow system are shown here.

	Warfare Engineer Logistics Medical	10	20	20	20	30								
	Engineer Logistics	-				30	20	20	20	20	20	20	30	240
	Logistics		10	10	10	10	10	10	10	10	10	10	20	120
	Logistics		~	~	10	10	~	10	10	10	~	10	10	70
		~	~	~	-	-	~	~	-	-	-	~	-	20
		~	-	~		~	~	~		-		~		10
	Dental	-	-	-	-	-	-	-	~	-	-		-	~
	Medical Services	~	~	-	-	~	-	-		-	-		-	~
	QARRNS	-	-	-	-	-	-	-		-	-	~	-	~
	Chaplain	-	-	~		-	~	-	-		~	~	-	~
	RM GS	~	~	-	~	~	~	~	~	~	~	-	~	20
	RM BS	-	-	-	-	-	-	-		-	-		-	-
	Careers	-	-	-	-	-	-	-	-	-		-	-	-
	No Spec				-	-	-	-					-	-
tings		50	90	50	50	70	40	40	70	60	60	40	110	710
	XR	10	10	20	10	10	10	10	10	10	10	10	20	140
	XSM	10							10					
	XAV	~	-	-	-	-	:	-	-	-	-	~	10	30
		10	10		10	20	10			10		10	30	20 130
	Eng GS		10	~	10	10		10	10		10			
	Eng SM	-	10	-	-	10	-	10	10 10	10	10 10	-	10 10	60 70
	Air Eng													
	Logistics Medical	10	10	-	10	10	-	-	10	10	10	~	10	90 20
	RM GS	10	30	10	10	10	10	10	10	10	10	10	10	140
	RM GS RM BS	10											-	
	Careers	-	~		~	~		~	~			-	~	20
	No Spec	-	-		-	-		-						1 :

Provisional Data

These figures are based on current strengths who have TX exit dates in the next 12 months. Not all of the people will exit at the proposed date as it is possible that some may extend, re-engage or leave early.

		Feb-12	Mar-12	Apr-12	May-12	Jun-12	Jul-12	Aug-12	Sep-12	Oct-12	Nov-12	Dec-12	Jan-13	12 Month Tota
Officers		~	~	~	~	~	•		-	•	•	-	-	10
	Warfare	~	~	~										~
	Engineer	-	-	~	-	-	-	-	-	-	-	-	-	~
	Logistics				-		-						-	
	Medical				-		-						-	
	Dental	-	-	-	-	-		-	-	-	-	-	-	-
	Medical Services	-	-	-	-	-		-	-	-	-	-	-	-
	QARRNS				-		-						-	-
	Chaplain				-		-						-	-
	RM GS	~	~	-	~	~		-	-	-	-	-	-	~
	RM BS	-	-	-	-	-	-	-	-	-	-	-	-	-
	Careers	-	-	-	-	-	-	-	-	-	-	-	-	-
	No Spec	-			-								-	-
Ratings		50	30	20	20	~	~		~	~		-	~	130
	XR	10	_	_	_				_	_				20
	XSM	~	_											
	XAV		~							_				~
	Eng GS	20	10	_	_									30
	Eng SM	-	~	_	_		~							10
	Air Eng	10	~	~	~			-	-	-		-	~	20
	Logistics	~	~	~	~	~							-	20
	Medical	_	~		-	-			-			-	-	~
	RM GS	10	10	10	10	_		-	-	~		-	-	40
	RM BS		-	~	-			-	-	-		-	-	~
	Careers												-	-
	No Spec												_	

Feb-12 Edition.

Provisional Data

These figures are based on current strengths who have a recorded exit date in the next 12 months. Not all of the people will exit at this time for various reasons.

8d Trained Regular Officer and Rating Due Redundancy Exits Over next 12 Months

		Feb-12	Mar-12	Apr-12	May-12	Jun-12	Jul-12	Aug-12	Sep-12	Oct-12	Nov-12	Dec-12	Jan-13	12 Month Tota
Officers		~	60	-	-	~			20				-	80
	Warfare		20											20
	Engineer		20			~								20
	Logistics	~	20			~			20				_	40
	Medical		-						-					
	Dental													
	Medical Services													
	QARRNS													
	Chaplain													
	RM GS		~											_
	RM BS													
	Careers												-	-
	No Spec													-
atings		20	550	~		~		~	300				-	880
	XR	~	80						140	-			-	220
	XSM								-	-			-	-
	XAV		20		-				20				-	40
	Eng GS	~	170		-	~			80				-	260
	Eng SM			-					-				-	-
	Air Eng	10	180		-	~	-	~	10				-	200
	Logistics	~	90	-		-			50				-	140
	Medical		~	~	-		•		~				-	10
	RM GS			-					-				-	-
	RM BS												-	-
	Careers												-	-
	No Spec													1 -

Feb-12 Edition.

Provisional Data

Table 8d (Redundancy Exits) and RM Table 6d (Redundancy Exits)

These figures are based on current strengths and reflect those who have an expected redundancy exit within the next 12 months.

2007/2008 2008/2009 2009/2010 2010/2011 12 Mths to 1st Feb 12 Actual Jan Nos Nos. 12 Total Officers 460 7.1% 420 6.5% 360 5.6% 390 6.0% 440 6.7% 40 Royal Navy Officers Total 410 7.0% 6.6% 320 5.7% 340 6.0% 390 6.8% 230 Voluntary Outflow 250 4.2% 3.9% 200 3.4% 160 2.9% 170 3.0% 20 Other Wastage 0.7% 30 0.5% 20 0.3% 0.5% 40 0.7% 10 Time Expiry 120 2.1% 120 2.1% 110 1.9% 150 2.6% 180 3.1% 0.0% 0.0% 0.0% 0.0% Redundancy 0.1% Royal Marine Officers 7.9% 5.8% 5.5% 6.2% 6.5% Total 50 40 40 50 50 Voluntary Outflow 4.3% 30 4.1% 30 3.9% 20 2.4% 20 2.5% 30 Other Wastage 1.5% 0.7% 0.5% 0.6% 10 0.8% 10 10 20 Time Expiry 2.2% 0.9% 1.1% 3.2% 20 3.1% 20 Redundancy 0.0% 0.0% 0.0% 0.0% 0.1% Warfare 6.5% 6.4% 5.2% 150 180 20 Total 180 180 140 5.3% 6.6% Voluntary Outflow 4.0% 110 3.9% 10 80 2.6% 3.0% Other Wastage 20 0.7% 10 0.5% 10 0.3% 10 0.3% 20 0.7% 1.9% 60 2.0% 50 1.8% 80 Time Expiry 50 70 Redundancy 0.0% 0.0% 0.0% 0.0% 0.0% Engineer 7.0% 140 7.2% 130 130 6.9% 120 6.8% 10 Voluntary Outflow 4.5% 80 3.9% 70 4.0% 3.6% 60 3.1% Other Wastage 10 0.5% 10 0.5% 0.3% 10 0.4% 10 0.7% Time Expiry 40 2.0% 50 2.7% 50 2.6% 2.9% 50 3.0% Redundancy 0.0% 0.0% 0.0% 0.0% 0.0% Logistics 8.1% 4.9% 6.0% Voluntary Outflow 30 5.2% 0.5% 20 3.8% 20 3.6% 20 3.1% 20 2.6% 0.5% 0.7% 0.5% 0.2% Time Expiry 10 2.3% 0.9% 0.7% 10 1.6% 20 2.6% 0.0% 0.0% 0.0% 0.0% 0.3% Medical Total 5.9% 4.1% 3.9% 6.9% 6.9% Voluntary Outflow 10 10 3.5% 10 2.6% 10 2.1% 2.4% 10 2.4% Other Wastage 0.4% 10 Time Expiry 1.6% 1.1% 1.8% 10 3.1% 3.8% ental Services Total 8.9% 3.5% 3.4% 6.7% 6.9% 3.4% Voluntary Outflow 0.0% 0.0% 3.3% 1.7% Other Wastage 1.8% 0.0% 0.0% 0.0% 0.0% 3.5% Time Expiry Redundancy 0.0% 0.0% 0.0% 0.0% 0.0% 13.9% 8.4% 3.4% 10.3% 10 10 10 9.8% Voluntary Outflow 4.6% 6.7% 3.4% 1.7% 6.5% 6.2% 3.1% Other Wastage 1.7% 0.0% 1.7% 0.0% Redundancy 0.0% 0.0% 0.0% 0.0% 0.0% QARNNS 10 6.3% 14.6% 10 8.5% 3.8% 10 Voluntary Outflow 5.2% 10 7.8% 3.7% 0.0% 2.6% Other Wastage 0.0% 2.2% 2.4% 1.3% 3.8% Time Expiry 4.5% 2.4% Redundancy 0.0% 0.0% 0.0% 0.0% 0.0% Chaplain 10 11.2% 7.7% 7.8% 4.6% 10 18.2% Voluntary Outflow 3.1% 1.6% 4.7% 0.0% 6.6% Other Wastage 1.6% 3.1% 0.0% 1.5% 0.0% 10 Time Expiry 8.0% 1.5% 3.1% 3.1% 11.6% Redundancy 0.0% 0.0% 0.0% 0.0% 0.0% Other / No Spec Total N/A N/A N/A N/A N/A Voluntary Outflow N/A N/A N/A N/A N/A Other Wastage N/A Time Expiry Redundancy RM GS Total 50 7.8% 40 5.7% 40 5.3% 50 6.3% 50 6.5% Voluntary Outflow 30 4.2% 30 20 30 4.3% 3.7% 2.5% 20 2.6% Other Wastage 10 1.3% 0.6% 0.5% 0.6% 10 0.8% Time Expiry 10 10 0.9% 10 3.2% 20 Redundancy 0.0% 0.0% 0.0% 0.0% 0.1% RM BS 17.5% 0.0% 8.7% 17.8% 0.0% Voluntary Outflow 0.0% 0.0% 17.8% 0.0% 0.0% Other Wastage 8.7% 8.7% 0 0.0% 0.0% 0.0% Time Expiry 0.0% 0.0% Redundancy 0.0% 0.0% 0.0% 0.0% 0.0% Career * N/A N/A Total Voluntary Outflow Other Wastage N/A N/A n N/A N/A N/A N/A N/A N/A N/A N/A Time Expiry N/A N/A 0 N/A N/A N/A N/A Redundancy N/A N/A N/A N/A

^{*} No outflow as a percentsage of strength is shown for Other/No Spec or Careers

Feb-12 Edition.

Regular Naval Service	

		20	07/2008	20	08/2009	20	09/2010	20	10/2011	12 Mths to	o 1st Feb 12	Actual Jan
		Nos.	%	Nos.	%	Nos.	%	Nos.	%	Nos.	%	12
Total Ratings		2,840	10.2%	3,100	11.1%	2,260	8.0%	2,440	8.5%	2,800	9.9%	280
Royal Navy Rating									1			
Koyai Navy Kating	Total	2,320	10.5%	2,420	11.1%	1,780	8.1%	1,980	8.9%	2,170	10.0%	180
	Voluntary Outflow	1,380	6.3%	1,270	5.8%	910	4.1%	880	3.9%	900	4.1%	70
	Other Wastage	550	2.5%	640	2.9%	380	1.7%	530	2.4%	680	3.1%	40
	Time Expiry	310	1.4%	410	1.9%	410	1.9%	490	2.2%	510	2.3%	60
	Promotion to Officer	80	0.3%	100	0.4%	80	0.4%	90	0.4%	60	0.3%	-
	Redundancy	-	0.0%	-	0.0%	-	0.0%	-	0.0%	30	0.1%	20
Royal Marine Ratir	ıas											
.,	Total	520	8.9%	680	11.4%	480	7.8%	460	7.2%	630	9.6%	100
	Voluntary Outflow	330	5.6%	370	6.3%	260	4.2%	240	3.7%	350	5.3%	60
	Other Wastage	120	1.9%	200	3.3%	110	1.8%	110	1.7%	170	2.6%	20
	Time Expiry	60	0.9%	70	1.2%	80	1.4%	100	1.6%	90	1.4%	10
	Promotion to Officer	20	0.4%	40	0.6%	20	0.3%	20	0.2%	20	0.3%	10
	Redundancy	•	0.0%	-	0.0%	-	0.0%	-	0.0%	-	0.0%	-
XR												
	Total	690	12.3%	670	12.0%	470	8.5%	540	9.7%	600	11.0%	50
	Voluntary Outflow	440	7.8%	340	6.1%	240	4.4%	260	4.5%	270	5.0%	20
	Other Wastage	170	3.0%	200	3.5%	120	2.2%	150	2.6%	180	3.3%	10
	Time Expiry	60	1.2%	110	2.0%	100	1.8%	130	2.3%	140	2.5%	20
	Promotion to Officer	20	0.3%	20	0.4%	10	0.2%	10	0.2%	10	0.1%	-
	Redundancy	-	0.0%	-	0.0%	-	0.0%	-	0.0%	~	0.1%	~
XSM												
	Total	60	7.0%	90	11.3%	60	7.2%	80	8.6%	80	8.8%	10
	Voluntary Outflow	30	3.8%	60	7.0%	20	2.8%	30	3.6%	30	3.7%	~
	Other Wastage	20	2.0%	20	2.8%	20	1.9%	20	2.0%	20	2.1%	~
	Time Expiry	10	1.3%	10	1.4%	20	2.3%	20	2.5%	20	2.9%	~
	Promotion to Officer	-	0.0%	~	0.1%	~	0.2%	~	0.5%	~	0.1%	-
	Redundancy	-	0.0%	-	0.0%	-	0.0%	-	0.0%	-	0.0%	-
XAV												
	Total	70	9.9%	80	10.9%	60	8.3%	60	7.9%	60	7.4%	~
	Voluntary Outflow	40	5.3%	50	6.8%	40	4.5%	30	4.0%	30	4.1%	~
	Other Wastage	20	3.3%	20	2.2%	20	2.1%	10	1.5%	10	1.6%	~
	Time Expiry	10	0.8%	10	1.6%	10	1.3%	20	2.2%	10	1.7%	~
	Promotion to Officer	~	0.4%	~	0.3%	~	0.4%	~	0.2%	-	0.0%	-
	Redundancy	•	0.0%	-	0.0%	-	0.0%	-	0.0%	-	0.0%	-
EGS												
	Total	580	11.1%	580	11.2%	480	9.3%	480	9.2%	600	12.1%	50
	Voluntary Outflow	340	6.5%	310	5.9%	250	4.8%	220	4.2%	240	4.9%	20
	Other Wastage	120	2.3%	150	2.9%	90	1.8%	140	2.6%	190	3.8%	10
	Time Expiry	90	1.8%	100	1.9%	110	2.2%	100	1.9%	130	2.7%	20
	Promotion to Officer	20	0.5%	20	0.5%	20	0.5%	30	0.5%	20	0.5%	-
	Redundancy	-	0.0%	-	0.0%	-	0.0%	-	0.0%	10	0.2%	~
ESM												
	Total	190	9.3%	230	11.0%	150	6.9%	170	8.0%	160	7.3%	20
	Voluntary Outflow	100	4.8%	120	5.7%	70	3.1%	50	2.4%	50	2.4%	~
	Other Wastage	40	1.7%	40	2.1%	30	1.3%	60	2.6%	50	2.3%	10
	Time Expiry	50	2.4%	60	2.7%	50	2.2%	50	2.4%	50	2.4%	10
	Promotion to Officer	10	0.4%	10	0.5%	10	0.3%	10	0.6%	~	0.2%	-
	Redundancy	•	0.0%	-	0.0%	-	0.0%	-	0.0%	-	0.0%	-
EAE												
	Total	280	8.5%	280	8.5%	230	6.9%	260	7.5%	290	8.1%	20
	Voluntary Outflow	180	5.5%	160	5.0%	150	4.3%	120	3.5%	110	3.1%	10
	Other Wastage	50	1.6%	60	1.8%	20	0.7%	50	1.5%	90	2.6%	~
	Time Expiry	30	1.0%	40	1.2%	40	1.2%	70	2.1%	60	1.8%	~
	Promotion to Officer	20	0.5%	20	0.5%	20	0.6%	20	0.5%	10	0.3%	
	Redundancy	-	0.0%		0.0%	-	0.0%	-	0.0%	10	0.3%	10
Feb-12 Edition.												

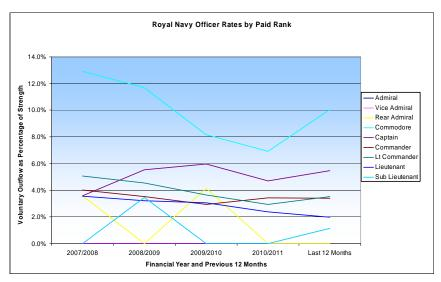
9b

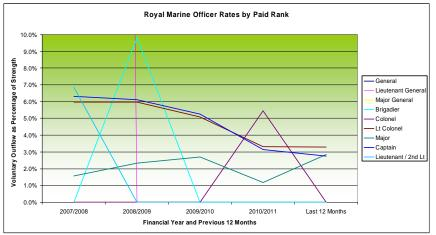
9b	Trained Regular Naval Service Rating	Outflow (continued)

		20	07/2008	20	08/2009	20	09/2010	20	10/2011	12 Mths t	o 1st Feb 12	Actual Jar
		Nos.	%	Nos.	%	Nos.	%	Nos.	%	Nos.	%	12
LOGS												
	Total	350	10.5%	380	11.8%	250	7.8%	280	8.9%	300	9.6%	20
	Voluntary Outflow	200	6.0%	180	5.6%	110	3.6%	120	3.9%	130	4.0%	10
	Other Wastage	100	3.0%	120	3.8%	60	1.9%	80	2.4%	100	3.1%	~
	Time Expiry	50	1.5%	70	2.1%	60	2.0%	80	2.4%	70	2.2%	10
	Promotion to Officer	~	0.1%	20	0.5%	10	0.3%	10	0.2%	~	0.2%	-
	Redundancy		0.0%		0.0%		0.0%		0.0%	~	0.1%	~
	,,,,,,,,,,,,,,,,,,,,,,,,,,,,,,,,,,,,,,,										*****	
MED												
	Total	100	9.5%	110	10.8%	70	7.4%	110	10.5%	100	10.5%	10
	Voluntary Outflow	60	5.5%	50	5.3%	40	3.5%	50	4.8%	40	3.9%	10
	Other Wastage	30	2.7%	30	3.4%	10	1.3%	30	3.3%	40	4.2%	~
	Time Expiry	10	0.8%	20	1.5%	20	1.9%	20	1.9%	20	1.8%	~
	Promotion to Officer	~	0.5%	10	0.6%	10	0.7%	10	0.6%	-	0.4%	
	Redundancy		0.0%	-	0.0%	-	0.0%	-	0.0%		0.1%	_
	recontinuity		0.070		0.076		0.070		0.070		0.170	-
Other / No Spec *												
Other / No opec	Total	10	N/A	~	N/A	_	N/A	_	N/A	_	N/A	_
	Voluntary Outflow	~	N/A	~	N/A		N/A		N/A	~	N/A	
	Other Wastage	~	N/A		N/A		N/A		N/A		N/A	
	Time Expiry		N/A	~	N/A		N/A		N/A	~	N/A	
	Promotion to Officer		N/A	-	N/A		N/A		N/A	_	N/A	
	Redundancy		N/A		N/A		N/A		N/A	-	N/A	-
	,											
RM GS												
	Total	500	9.1%	640	11.5%	440	7.8%	430	7.2%	610	10.0%	100
	Voluntary Outflow	330	5.9%	360	6.4%	250	4.4%	220	3.6%	330	5.5%	50
	Other Wastage	110	2.0%	190	3.4%	100	1.7%	100	1.7%	170	2.8%	20
	Time Expiry	40	0.8%	60	1.0%	80	1.3%	100	1.6%	90	1.5%	10
	Promotion to Officer	20	0.3%	30	0.6%	20	0.3%	20	0.3%	20	0.3%	10
	Redundancy	-	0.0%		0.0%	-	0.0%		0.0%	-	0.0%	-
RM BS												
	Total	20	6.7%	30	9.9%	30	8.8%	20	7.0%	10	4.2%	~
	Voluntary Outflow	~	1.5%	10	3.7%	10	2.1%	10	3.0%	10	2.1%	~
	Other Wastage	~	1.2%	~	1.6%	10	3.6%	10	2.1%	~	0.6%	-
	Time Expiry	10	3.4%	10	4.0%	10	2.7%	10	1.8%	~	1.5%	-
	Promotion to Officer	~	0.6%	~	0.6%	~	0.3%	-	0.0%	-	0.0%	-
	Redundancy	-	0.0%	-	0.0%	-	0.0%	-	0.0%	-	0.0%	-
Career *												
	Total	•	N/A	-	N/A	-	N/A	•	N/A	•	N/A	
	Voluntary Outflow	-	N/A	-	N/A	-	N/A	-	N/A	-	N/A	-
	Other Wastage	-	N/A	-	N/A	-	N/A	-	N/A	-	N/A	-
	Time Expiry	-	N/A	-	N/A	-	N/A	-	N/A	-	N/A	-
	Promotion to Officer	-	N/A	-	N/A	-	N/A	-	N/A	-	N/A	-
	Redundancy	-	N/A	-	N/A	-	N/A	-	N/A	-	N/A	-

 $^{^{\}star}$ No outflow as a percentage of strength is shown for Other/No Spec or Careers Feb-12 Edition.

	200	7/2008	2008	3/2009	2009	/2010	2010	/2011	12 Mths t	o 1st Feb 12	Actua
	Nos.	%	Nos.	%	Nos.	%	Nos.	%	Nos.	%	1:
otal Officers	280	4.2%	250	3.9%	220	3.5%	180	2.8%	190	2.9%	2
oyal Navy Officers											
Total	250	4.2%	230	3.9%	200	3.4%	160	2.9%	170	3.0%	2
Admiral	-	-	_	_	-	-	-	-		-	
Vice Admiral	-	-	-	-	-	-	-	-	-	-	-
Rear Admiral	~	3.6%	-	-	~	4.1%	-	-	-	-	-
Commodore	10	12.9%	10	11.7%	10	8.2%	~	6.9%	10	10.1%	-
Captain	10	3.6%	10	5.5%	20	6.0%	10	4.7%	10	5.5%	-
Commander	40	4.0%	40	3.5%	30	2.9%	40	3.4%	30	3.4%	-
Lt Commander	100	5.1%	90	4.6%	70	3.6%	60	2.9%	70	3.5%	1
Lieutenant	80	3.5%	80	3.2%	70	3.1%	60	2.4%	50	2.0%	-
Sub Lieutenant	-	-	~	3.5%	-	-	-	-	~	1.1%	-
oyal Marine Officers											
Total	30	4.3%	30	4.1%	30	3.9%	20	2.4%	20	2.5%	
General	-	-	-	-	-	-	-	-	-	-	-
Lieutenant Gene	~	342.9%	-	-	-	-	-	-	-	-	-
Major General	-	-	-	-	-	-	-	-	-	-	-
Brigadier	-	-	~	9.8%	-	-	-	-	-	-	-
Colonel	-	-	-	-	-	-	~	5.5%	-	-	-
Lt Colonel	10	6.0%	10	6.0%	10	5.1%	~	3.3%	~	3.3%	
Major	~	1.6%	10	2.3%	10	2.7%	~	1.2%	10	2.9%	-
Captain	20	6.3%	10	6.1%	20	5.3%	10	3.1%	10	2.7%	-
Lieutenant / 2nd	~	6.9%	-	-	-	-	-	-	-	-	- 1





10h	Trained Beauler Beting Valuator	v Outflow Evito by Doid Book
10b	Trained Regular Rating Voluntar	v Outflow Exits by Paid Rank

		2007 Nos.	/2008 %	2008 Nos.	/2009 %	2009 Nos.	/2010 %	2010 Nos.	/2011 %	12 Mths Nos.	to 1st Feb %
Γotal R	atings	1,720	6.1%	1,640	5.9%	1,170	4.2%	1,110	3.9%	1,250	4.4%
KR											
N.N.	Total	440	7.8%	340	6.1%	240	4.4%	260	4.5%	270	5.0%
	WO1	20	10.9%	10	5.3%	~	2.7%	10	3.8%	10	4.2%
	WO2	~	4.5%	-	-	-	-	-	-	~	10.5%
	CPO	40	5.4%	30	4.1%	40	5.5%	20	3.2%	30	4.7%
	PO	30	3.1%	40	4.1%	20	1.9%	30	2.8%	20	1.9%
	LDG	80	5.7%	60	4.6%	40	2.8%	40	3.2%	30	2.3%
	AB	270	11.5%	200	8.5%	140	6.0%	160	6.3%	180	7.8%
SM											
	Total	30	3.8%	60	7.0%	20	2.8%	30	3.6%	30	3.7%
	WO1	_	_	~	2.2%	~	2.1%	~	4.6%	~	9.8%
	WO2	-	-	-	-	-	-	-	-	-	-
	CPO	10	6.2%	10	5.0%	~	3.5%	~	2.8%	~	1.9%
	PO	~	1.5%	~	1.6%	~	2.5%	~	3.3%	~	3.2%
	LDG	~	1.7%	10	7.6%	~	1.1%	~	2.1%	~	2.7%
	AB	20	5.5%	30	10.0%	10	3.6%	20	4.6%	20	4.2%
	AD	20	J.J /0	30	10.076	10	3.0 /0	20	4.0 /0	20	4.2/0
٩V	_			_				_			
	Total	40	5.3%	50	6.8%	40	4.5%	30	4.0%	30	4.1%
	WO1	~	0.4%	~	9.5%	~	10.3%	~	8.1%	~	5.5%
	WO2	-	-	-	-	-	-	-	-	-	-
	CPO	~	0.4%	10	6.5%	~	4.4%	~	5.5%	10	7.6%
	PO	~	0.2%	10	4.9%	10	3.4%	10	5.5%	~	3.1%
	LDG	10	0.3%	10	5.7%	10	3.8%	10	2.3%	10	3.2%
	LCpl	-	-	-	-	-	-	-	2.570	-	-
	AB	20	0.8%	20	9.0%	10	5.2%	10	3.6%	10	4.2%
			0.070	20	0.070		0.270		0.070		270
S	Total	340	6.7%	310	5.9%	250	4.8%	220	4.2%	240	5.0%
	Total	340	0.7 /6	310	J.5 /6	250	4.0 /0	220	4.2 /0	240	3.0 %
	WO1	30	13.5%	20	8.4%	10	4.7%	10	4.9%	10	5.6%
	WO2	20	6.7%	20	7.4%	10	4.7%	10	4.7%	20	7.1%
	CPO	70	5.6%	50	4.3%	70	5.8%	40	3.3%	40	4.3%
	PO	40	4.2%	30	3.3%	40	4.1%	20	2.7%	40	4.0%
	LDG	30	3.1%	50	4.6%	30	2.8%	40	3.8%	30	2.9%
	AB	160	9.4%	140	8.9%	100	5.8%	100	5.5%	110	6.6%
SM	Total	100	4.8%	120	5.7%	70	3.1%	50	2.4%	50	2.4%
	WO1		6 40/	10	0 00/		7 00/		1 /10/		A A0/
		~	6.4%	10	8.8%	~	7.0%	~	1.4%	~	4.4%
	WO2	10	7.2%	10	6.7%	10	5.1%	~	2.2%	~	1.6%
	CPO	40	6.6%	40	6.6%	20	3.9%	20	2.9%	10	2.3%
	PO	10	2.2%	10	2.4%	10	3.0%	20	3.9%	10	3.0%
	LDG	10	2.7%	20	4.3%	10	1.7%	~	1.6%	~	1.5%
	AB	20	5.0%	40	7.9%	10	2.3%	10	1.5%	20	2.5%
E											
	Total	180	5.5%	160	5.0%	150	4.3%	120	3.5%	110	3.1%
	WO1	10	11.5%	~	4.3%	~	6.0%	~	4.8%	~	5.2%
	WO1	~	1.5%	~	3.0%	~	6.5%	~	5.2%	~	5.8%
	CPO	40	5.9%	30	4.9%	30	4.2%	30	5.2%	20	3.0%
	PO	20	3.3%	30	3.6%	20	3.2%	20	2.5%	20	2.5%
	LDG	20	2.8%	20	4.0%	20	3.6%	~	0.5%	10	1.1%
	AB	90	7.9%	80	6.5%	60	5.1%	60	4.4%	60	4.2%

										_			ı	
			7/2008		3/2009		/2010		/2011			o 1st Feb 12		Actual Jan
		Nos.	%	Nos.	%	Nos.	%	Nos.	%		Nos.	%		12
										_			i	
LOGS	Total	200	6.00/	100	E C0/	110	2 60/	120	2 00/		120	4.00/		10
	lotai	200	6.0%	180	5.6%	110	3.6%	120	3.9%		130	4.0%		10
	WO1	10	8.8%	~	3.8%	~	5.0%	~	3.9%		~	6.8%		
	WO2	-	-	_	-	_	-	_	-		_	-		_
	CPO	20	5.7%	10	4.6%	10	2.7%	10	2.3%		10	5.2%		~
	PO	10	2.2%	10	2.4%	10	1.7%	10	2.1%		10	2.8%		_
	LDG	40	3.7%	40	5.0%	30	2.9%	20	2.8%		20	2.7%		~
	AB	130	8.6%	110	7.3%	70	4.7%	80	5.4%		70	4.9%		10
	,,,,	100	0.070	110	1.070	70	4.1 70	00	0.470		70	4.570		10
Med														
	Total	60	5.5%	50	5.3%	40	3.5%	50	4.8%		40	3.9%		10
	WO1	~	13.0%	~	4.2%	~	3.8%	~	14.3%		~	3.8%		-
	WO2	~	19.5%	-	-	-	-	-	-		-	-		-
	СРО	~	2.4%	~	3.3%	~	2.5%	~	1.7%		~	1.6%		-
	PO	~	2.6%	~	2.1%	10	3.7%	10	3.7%		~	1.6%		~
	LDG	20	6.4%	20	6.5%	10	4.2%	10	2.7%		20	4.6%		~
	LCpl		-		-	-	-	-			~	11.7%		-
	AB	20	6.7%	20	7.1%	10	3.2%	30	8.1%		20	5.4%		~
		20	3.7 70	_0	/0	.0	J.2 /0	30	5.170			5.770		1
RM GS														
55	Total	320	5.9%	360	6.4%	250	4.4%	220	3.6%		330	5.4%		50
												511,5		
	WO1	~	4.5%	10	8.2%	~	2.7%	~	4.1%		~	5.3%		-
	WO2	10	4.3%	10	4.7%	10	3.3%	~	0.9%		10	3.1%		~
	CSgt	10	1.6%	~	1.3%	10	2.1%	~	1.3%		10	2.4%		~
	Sgt	10	2.1%	10	2.2%	10	1.4%	10	1.8%		10	1.5%		~
	Cpl	40	3.4%	50	4.1%	40	3.5%	50	4.1%		70	5.8%		10
	LCpl	30	5.7%	30	5.8%	20	4.1%	20	3.3%		20	4.1%		~
	Mne	230	8.6%	240	9.4%	160	5.9%	130	4.3%		210	6.7%		30
	wite	230	0.0%	240	9.4%	160	5.9%	130	4.3%		210	0.7%		30
RM Ban	d													
	Total	~	1.5%	10	3.7%	10	2.1%	10	3.0%		10	2.1%		~
	WO1	-	-	~	27.6%	-	-	-	-		-	-		-
	WO2	-	-	~	14.1%	-	-	~	9.5%		~	9.2%		-
	CSgt	-	-	-	-	-	-	~	3.4%		-	-		-
	Sgt	~	1.8%	~	1.9%	~	4.0%	~	2.0%		-	-		-
	Cpl	~	1.7%	~	3.5%	~	1.8%	~	1.6%		~	1.7%		~
	LCpl	-	-	~	12.1%	-	-	-	-		-	-		-
	Mne	~	2.1%	~	3.2%	~	2.2%	10	3.5%		~	2.8%		~
Career/	Other													
	Total	-	N/A	-	N/A	-	N/A	-	N/A		-	N/A		-
	WO1	-	N/A	-	N/A	-	N/A	-	N/A		-	N/A		-
	WO2	-	N/A	-	N/A	-	N/A	-	N/A		-	N/A		-
	CPO / CSgt	-	N/A	-	N/A	-	N/A	-	N/A		-	N/A		-
	PO / Sgt	-	N/A	-	N/A	-	N/A	-	N/A		-	N/A		-
	LDG / CPL	-	N/A	-	N/A	-	N/A	-	N/A		-	N/A		-
	LCpl	-	N/A	-	N/A	-	N/A	-	N/A		-	N/A		-
	AB / Mne	-	N/A	-	N/A	-	N/A	-	N/A		-	N/A		-
No Spec	:													
	Total	~	N/A	~	N/A	-	N/A	-	N/A		-	N/A		-
	WO1	-	N/A	-	N/A	-	N/A	-	N/A		-	N/A		-
	WO2	-	N/A	-	N/A	-	N/A	-	N/A		-	N/A		-
	CPO / CSgt	-	N/A	-	N/A	-	N/A	-	N/A		-	N/A		-
	PO / Sgt	~	N/A	-	N/A	-	N/A	-	N/A		-	N/A		-
	LDG / CPL	-	N/A	-	N/A	-	N/A	-	N/A		-	N/A		-
	LCpl	~	N/A	-	N/A	-	N/A	-	N/A		-	N/A		-
	AB / Mne	-	N/A	~	N/A	-	N/A	-	N/A	I	-	N/A	l	-
										1			1	i .

^{*} No outflow as a percentsage of strength is shown for Other/No Spec or Careers Feb-12 Edition.

11a Trained Regular Officer Promotions to Substantive Rank

	2007/2008	2008/2009	2009/2010	2010/2011
Total Officers	460	590	540	500
OF7 and Above	10	10	10	10
OF-6	20	20	10	20
OF-5	40	90	40	40
OF-4	120	110	130	110
OF-3	220	270	250	240
OF-2	60	90	100	80
OF-1	N/A	N/A	N/A	N/A

12 Months to 1st Feb 12
490
20
30
40
100
190
110
N/A

11b Trained Regular Rating & Other Rank Promotions to Substantive Rank

	2007/2008	2008/2009	2009/2010	2010/2011
Total Ratings	3,070	2,460	3,430	2,540
OR-9	120	90	150	90
OR-8	180	90	250	120
OR-7	580	440	670	460
OR-6	910	760	950	700
OR-4	1,270	1,060	1,400	1,150
OR-3	20	10	10	20

12 Months to 1st Feb 12
2,180
80
120
440
580
960
~

Feb-12 Edition.

Data are Provisional from 1st May 2009 to 1st October 2011 Situation Dates. All data from 1st November 2011 are final

- 2	п	•	

Gains to the Trained Regular Officer Strength from Untrained by Branch

		2007/2008	2008/2009	2009/2010	2010/2011
Royal Navy	Officers				
	Total	240	350	290	340
Royal Marines	Officers				
	Total	40	90	90	80
Ì	Warfare	120	150	130	180
	Engineer	80	100	80	90
	Logistics	20	40	40	40
	Medical	~	40	20	20
	Medical Services	-	10	10	~
	Dental	~	~	~	~
	QARNNS	10	~	~	~
	Chaplain	~	10	~	~
	Other	-	-	-	-
	RMGS	40	90	90	80
	RMBS	~	~	=	~
İ	Careers	-	-	-	-
	No Spec	-	-	-	-

12 Months to 1st Feb 12	
310	
50	
150	
90	
40	
20	
~ ~	
~	
~	
-	
50	
-	
-	
-	

-11	11	Apr-11	May-11	Jun-11	Jul-11	Aug-11	Sep-11	Oct-11	Nov-11	Dec-11	Jan-12
	_										
))	10	60	10	~	10	30	30	30	40	20
		-	-	-	-	-	-	-	-	30	~
)		~	20	10	~	10	20	20	30	20	~
)		~	20	~	~	-	10	-	~	10	10
)		-	20	-	-	-	-	20	-	-	-
)		-	-	-	-	-	-	-	-	-	-
		-	~	-	-	-	~	-	-	~	-
		-	-	-	-	-	-	-	-	~	-
		-	-	-	-	-	-	-	-	-	-
		-	-	~	-	-	-	-	-	-	-
		-	-	-	-	-	-	-	-	-	-
		-	-	-	-	-	-	-	-	30	~
		-	-	-	-	-	-	-	-	-	-
		-	-	-	-	-	-	-	-	-	-
		-	-	-	-	-	-			-	
		-									

Feb-12 Edition.

Data are Provisional from 1st May 2009 to 1st October 2011 Situation Dates. All data from 1st November 2011 are final

Royal Navy	2,560 570 640 300 160 40	2,120 680 610 240 140 20 40 40 130 10 -	2,210 700 590 250 120 10 10 - 50 30 100 20	1,710 730 400 150 60 10 - 30 20 1110 20	1,040 600 250 80 20 10 - 30 20 60
Royal Marines	570 640 300 160 40 - 40 40 10 40 40 20 40 80 - 30	680 610 240 140 20 40 40 130 10	700 590 250 120 10 - 50 30 100 20	730 400 150 60 10 - 30 20 110 - 10 - 110	600 250 80 20 10 - 30 20 60
Total XR WS WS(AWT) WS(AWW) WS(EW) WS(UW) CIS HM HM(H) HM(H) HM(H) HM(H) HM(H) HM(H) Tover SEA WPN A PT RNP Telephonist CT Unspecified XSM Coxswain (SM) WS(SSM) WS(SSM) WS(SSM) Usspecified XAV Aircrewman NA(AC) NA(AH) NA(Phot) RM Aircrewmen Unspecified EGS MEM WEM ET(ME) ET(WE)	640 300	610 240 140 20 40 40 130 10	590 250 - - - 120 10 10 - - 50 30 100 - - -	400 150 - - - 60 10 - - 30 20 110 - -	250 80 20 10 30 20 60
XR	640 300	610 240 140 20 40 40 130 10	590 250 - - - 120 10 10 - - 50 30 100 - - -	400 150 - - - 60 10 - - 30 20 110 - -	250 80 20 10 30 20 60
WS	300	240	250 - - - 120 10 10 - - 50 30 100 - - -	150 - - - 60 10 - - - 30 20 110 - -	80 - - 20 10 - - 30 20 60
WS(AWT) WS(EW) WS(EW) WS(UW) CIS HM HM(H) HM(M) MW Diver SEA WPN A PT RNP Telephonist CT T Unspecified XSM Coxswain (SM) WS(SSM) WS(TSM) CISSM Unspecified XAV Aircrewman NA(AC) NA(AH) NA(Phot) RM Aircrewmen Unspecified EGS MEM WEM ET(ME) ET(WE)			120 10 10 10 - 50 30 100 - -	60 10 - - - 30 20 110 - -	- - 20 10 - - 30 20 60
WS(EW) WS(UW) CIS HM HM(H) HM(M) MW Diver SEA WPN A PT RNP Telephonist CT Unspecified XSM Coxswain (SM) WS(SSM) WS(TSM) CISSM Unspecified XAV Aircrewman NA(AC) NA(AH) NA(Phot) RM Aircrewmen Unspecified EGS MEM WEM ET(ME) ET(ME) ET(WE)		- 140 20 - - 40 40 130 - - - - 10	120 10 10 10 - 50 30 100 - - 20	-0 60 10 	- 20 10 - - 30 20 60
W S(UW) CIS HM HM(H) HM(H) HM(M) MW Diver SEA WPN A PT Telephonist CT Unspecified XSM Coxswain (SM) WS(SSM) WS(TSM) CISSM Unspecified XAV Aircrewman NA(AC) NA(AH) NA(Phot) RM Aircrewmen Unspecified EGS MEM WEM ET(ME) ET(ME) ET(WE)	. 160 40	140 20 - - 40 40 130 - - - 10	120 10 10 - 50 30 100 - - -	-0 60 10 	20 10 - - 30 20 60
CIS HM HM(H) HM(M) HM(M) MW Diver SEA WPN A PT RNP Telephonist CT Unspecified XSM Coxswain (SM) WS(SSM) WS(TSM) CISSM Unspecified XAV Aircrewman NA(AC) NA(AH) NA(Phot) RM Aircrewmen Unspecified EGS MEM WEM ET(ME) ET(WE)	160 40 40 10 40 20 40 80 30 20	140 20 - - 40 40 130 - - - 10	10 10 - 50 30 100 - - - 20	60 10 - - 30 20 110 - - 10	20 10 - - 30 20 60
HM HM(H) HM(M) HM(M) MW Diver SEA WPN A PT RNP Telephonist CT Unspecified XSM Coxswain (SM) WS(SSM) WS(TSM) CISSM Unspecified XAV Aircrewman NA(AC) NA(AH) NA(Phot) RM Aircrewmen Unspecified EGS MEM WEM ET(ME) ET(ME) ET(WE)	40 40 10 40	20 - - 40 40 130 - - - - 10	10 10 - 50 30 100 - - - 20	10 	10 - - 30 20 60 -
HM(M) MW Diver SEA WPN A PT RNP Telephonist CT Unspecified XSM Coxswain (SM) WS(SSM) WS(TSM) CISSM Unspecified XAV Aircrewman NA(AC) NA(AH) NA(Phot) RM Aircrewmen Unspecified EGS MEM WEM ET(ME) ET(ME) ET(WE)	40 10 40 - - - 20 40 80 - 30 20	- 40 40 130 10 - 100	50 30 100 - - - 20	30 20 110 - 10	- 30 20 60
MW Diver SEA WPN A PT RNP Telephonist CT Unspecified XSM Coxswain (SM) WS(SSM) WS(TSM) CISSM Unspecified XAV Aircrewman NA(AC) NA(AH) NA(Phot) RM Aircrewmen Unspecified EGS MEM WEM ET(ME) ET(ME) ET(WE)	40 10 40 - - - 20 40 80 30 20	40 40 130 - - - - 10 -	50 30 100 - - - 20	20 110 - - 10	30 20 60
Diver SEA WPN A PT RNP Telephonist CT Unspecified	10 40 - - - 20 40 80 - 30 20	40 130 - - - - 10 -	30 100 - - - - 20	20 110 - - 10	20 60 -
WPN A PT RNP Telephonist CT Unspecified XSM Coxswain (SM) WS(SSM) WS(TSM) CISSM Unspecified XAV Aircrewman NA(AC) NA(AH) NA(Phot) RM Aircrewmen Unspecified EGS MEM WEM ET(ME) ET(WE) ET(WE)		- - - 10 -	- - - - 20	- - 10 -	-
PT RNP RNP Telephonist CT Unspecified XSM Coxswain (SM) WS(SSM) WS(TSM) CISSM Unspecified XAV Aircrewman NA(AC) NA(AH) NA(Phot) RM Aircrewmen Unspecified EGS MEM WEM ET(ME) ET(ME) ET(WE)	20 40 80 30 20	- - - 10 -	- - - 20	10	
RNP Telephonist CT Unspecified XSM Coxswain (SM) WS(SSM) WS(TSM) CISSM Unspecified XAV Aircrewman NA(AC) NA(AH) NA(Phot) RM Aircrewmen Unspecified EGS MEM WEM ET(ME) ET(WE)	20 40 80 30 20	- - 10 -	- - 20	10	
Telephonist CT Unspecified XSM Coxswain (SM) WS(SSM) WS(TSM) CISSM Unspecified XAV Aircrewman NA(AC) NA(AH) NA(Phot) RM Aircrewmen Unspecified EGS MEM WEM ET(ME) ET(WE)	20 40 80 - 30 20	10 - 100		-	10
Unspecified XSM Coxswain (SM) WS(SSM) WS(TSM) CISSM Unspecified XAV Aircrewman NA(AC) NA(AH) NA(Phot) RM Aircrewmen Unspecified EGS MEM WEM ET(ME) ET(WE)	40 80 - 30 20	100		20	
XSM Coxswain (SM) WS(SSM) WS(TSM) CISSM Unspecified XAV Aircrewman NA(AC) NA(AH) NA(Phot) RM Aircrewmen Unspecified EGS MEM WEM ET(ME) ET(WE)	80 - 30 20	100	-		10
Coxswain (SM) W S(SSM) W S(TSM) UNSPECIFIED Aircrewman NA(AC) NA(AH) NA(Phot) RM Aircrewmen Unspecified EGS MEM WEM ET(ME) ET(WE)	- 30 20			-	-
Coxswain (SM) W S(SSM) W S(TSM) UNSPECIFIED Aircrewman NA(AC) NA(AH) NA(Phot) RM Aircrewmen Unspecified EGS MEM WEM ET(ME) ET(WE)	- 30 20		100	60	40
WS(TSM) CISSM Unspecified XAV Aircrewman NA(AC) NA(AH) NA(Phot) RM Aircrewmen Unspecified EGS MEM WEM ET(ME) ET(WE)	20	~	-	-	-
CISSM Unspecified XAV Aircrewman NA(AC) NA(AH) NA(Phot) RM Aircrewmen Unspecified EGS MEM WEM ET(ME) ET(WE)		40	40	20	20
Unspecified XAV Aircrewman NA(AC) NA(AH) NA(Phot) RM Aircrewmen Unspecified EGS MEM WEM ET(ME) ET(WE)	20	40 20	30 30	20 20	~ 20
XAV Aircrewman NA(AC) NA(AH) NA(Phot) RM Aircrewmen Unspecified EGS MEM WEM ET(ME) ET(ME) ET(WE)	-	-	-	-	-
Aircrewman NA(AC) NA(AH) NA(Phot) RM Aircrewmen Unspecified EGS MEM WEM ET(ME) ET(WE)					
NA(AC) NA(AH) NA(Phot) NA(Phot) RM Aircrewmen Unspecified EGS MEM WEM ET(ME) ET(WE)	40	60	80	80	50
NA(AH) NA(Phot) RM Aircrewmen Unspecified EGS MEM WEM ET(ME) ET(WE)	- ~	~	20	20	10
NA(Phot) RM Aircrewmen Unspecified EGS MEM WEM ET(ME) ET(WE)	40	60	60	60	40
Unspecified EGS MEM WEM ET(ME) ET(WE)	~	-	-	-	-
EGS MEM WEM ET(ME) ET(WE)	-	-	-	-	-
MEM WEM ET(ME) ET(WE)	-	~	-	-	-
WEM ET(ME) ET(WE)	680	490	530	360	160
ET(ME) ET(WE)	-	-	-	-	-
ET(WE)	-	-	-	-	-
	410 270	310 180	360 160	220 130	100 60
	-	-	-	-	-
Unspecified	~	-	-	-	-
ESM	270	210	190	160	140
MEM	270 -	-	-	-	-
WEM	-	-	-	-	-
ET(MESM)	160	110	100	100	60
ET(WESM)	100	100	90	60	70
EAE	440	300	350	340	240
AEA AEM	90	~	-	-	-
AET	320	290	320	320	230
NA(SE)	20	10	20	20	~
Unspecified	-	-	-	-	-
LOGS	320	280	300	230	110
Caterer	10	-	-	-	-
Chef	90	80	90	50	40
Steward Supply Chain	90	80	90	60	20
Supply Chain Writer	50 70	70 60	60 60	40 80	10 40
Family Service	-	-	-	-	-
Unspecified	10	-	-	-	-
MED	90	70	80	70	60
Dental Hyg	-	-	-	-	-
Dental SA	10	10	10	10	~
Med Asst NN	80 10	50 10	60 10	50 10	50 10
Med Techn	···	-	-	-	-
RM Med Asst	-	-	-	-	-
Unspecified	-	-	-	-	-
RM GS Excludes Career, Med Assi	, Aircrewmen and Band 560	640	680	700	580
RM Band	40	40	20	20	20
RM Band Band	10 10	40 40	20 20	30 20	20 20
Bugler	~	~	~	10	~
	-				1
Career	-				
Feb-12 Edition.	-	-	-	-	-

		Feb-11	Mar-11	Apr-11	May-11	Jun-11	Jul-11	Aug-11	Sep-11	Oct-11	Nov-11	Dec-11	Jan-12
Royal Navy	Ratings												
	Total	180	50	10	180	170	120	~	70	60	60	70	60
Royal Marines	Other Ranks Total	70	60	~	60	70	90	30	80	50	50	-	40
XR		30	20	~	40	30	20	_	20	10	40	20	20
,	ws	~	10	-	20	10	-		~	~	10	20	-
	WS(AWT)	-	-	-	-	-	~	-	-	-	-	-	-
	WS(AWW)	-	-		-		-		-	-	-	-	
	WS(EW) WS(UW)	-	~										
	CIS	-	-	-	10		10	-	-		-	-	-
	HM	-	-	-	-	-	-	-	-	-	~	-	10
	HM(H)	-	-	-	-	-	-	-	-	-	-	-	-
	HM(M) MW	10	-	- :	-	- 10	-	-	-	•		-	- 10
	Diver	~	-		~	-	~		-		10	-	-
	SEA	~	10	~	~	20	-	-	10		10	-	-
	W PN A	-	-	-	-	-	-	-	-	-	-	-	-
	PT	-	-	-	-	-	-	-	-	-	-	~	-
	RNP Telephonist	10	-		-		-	-		-		-	:
	CT	10	-							10		-	
	Unspecified		-	-		-	-			-		-	-
XSM	0	10	-	-	10	-	10	-	10	~	~	~	-
	Coxswain (SM) WS(SSM)	- ~	-	-	- ~		- 10		- 10	-	-	-	:
	WS(TSM)	~	-		-		- 10		- 10	~			-
	CISSM	~	-	-	10	-	~			~	~	~	-
	Unspecified	-	-	-	-	-	-	-	-	-	-	-	-
XAV	Aireseumen	30	~	-	-	-	-	•	-	20	-	-	
	Aircrewman NA(AC)	10	~									-	
	NA(AH)	20	-	-		-	-			20	-	-	-
	NA(Phot)	-	-	-	-	-	-	-	-	-	-	-	-
	RM Aircrewmen	-	-	-	-	-	-	-	-	-	-	-	-
	Unspecified	-	-	-	-	-	-	-	-	-	-	-	-
EGS		40	_	_	10	70	_		_		_	20	20
200	MEM	-	-		-	-	-		-	-	-	-	-
	WEM	-	-	-	-	-	-	-	-	-	-	-	-
	ET(ME)	40	-	-	-	40	~	-	-	-	-	20	-
	ET(WE)	-	-	-	10	20			-	-	-	-	20
	ETS Unspecified		-		-	-							
	Chapeonica												
ESM		10	-	-	40	~	20	-	20	30	-	10	10
	MEM	-	-	-	-	-	-	-	-	-	-	-	-
	WEM	-	-		-	- ~	-		-	-		-	
	ET(MESM) ET(WESM)	10	-		20 20	~	20		10	10 20		10	10
	21(112311)				20					20			
EAE		40	10	~	40	50	50	-	20	-	20	10	-
	AEA	-	-	-	-	-	-		-	-		-	-
	AEM	40	- 10	-	40	- 50	- 40		20	-	20	- 10	-
	AET NA(SE)	40	-	~	40	50	40		20		20	- 10	-
	Unspecified	-	-	-	-	-	-	-			-	-	-
LOGS	0.44	30	10	~	20	20	10	•	10	~	-	10	~
	Caterer Chef	- 10			- 10	- ~	- 10	-	10	- ~	:	-	- ~
	Steward	10	10	-	10	~	10		10	-	-	-	-
	Supply Chain	~	10	-		~			~				
	Writer	10	-	-	10	10	~		-	-	-	~	
	Family Service	-	-	-	-	-	-			-	-	-	
	Unspecified	-	-	-	-	-	-	-	-	•	-	-	-
MED		~	10	_	10	_	~	~	~	~	10	10	10
	Dental Hyg		-	-	-						-	-	-
	Dental SA	-	-	-	-	-	-		-	-	-	~	
	Med Asst	~	~	-	10	-	~	~	~	~	10	~	10
	NN Med Techn	~	~	-	~	-	~	-	-		-	~	:
	RM Med Asst		-	-		-	-			-	-		
	Unspecified			-									
RM GS	Excludes Career, Med Asst and Aircrewmen and Band	70	60	-	60	70	90	30	60	50	50	-	30
RM Band		_		-	_	_	_	_	10		_	_	10
r.m Dallu	Band	-	-	~		-	-	-	10	-	-		10
	Bugler	-	~	~	-	-	-		-		-	-	~
Career		-	-	-	-	-	-	-	-	-	-	-	-
Eab.12 Edition													

13	Trained I	ntake to	Trained F	Regular St	rength	า	
	2007/2008	2008/2009	2009/2010	2010/2011		12 Months to 1st Feb 12	
Total Officers	10	20	10	10	[~	
Warfare	10	10	~	~	l f	~	
Engineer	-	~	-	-		-	
Logistics	~	~	-	-		-	
Medical	-	~	-	~		-	
Medical Services	-	-	-	-		~	
QARNNS	-	-	~	-		-	
Dental	~	-	~	~		-	
Chaplain	~	-	-	-		-	
RM GS	~	~	10	~		~	
RM Band	~	-	-	-		-	
No Value	-	-	-	-		-	
otal Ratings	160	140	140	80		50	
XR	30	30	30	20		20	
XSM	10	~	~	~		~	
XAV	~	~	~	~		~	
EGS	20	20	20	10		~	
ESM	~	~	10	~		~	
EAE	10	10	10	~		~	
LOGS	30	20	10	10		~	
MED	10	~	~	~		~	
QARNNS RM GS	~ 40	- 50	~	-		~ 10	
RM GS RM Band		50	50	30		10	
KIVI Band	~	-	-	~		-	
No Value	~	-	-	-		-	

The figures shown above are for Trained Intake to the Regular strengths and shows people entering from Civil Life, Another Service and Maritime Reserves.

Feb-12 Edition.

Data are Provisional from 1st May 2009 to 1st October 2011 Situation Dates. All data from 1st November 2011 are final

Naval Service Personnel Situation Report

Glossary of Terms
Branch and Specialisation Definitions for Abbreviated Branches and Specialisations

Warfare Air Traffic Control Aviation Communications Electronic Warfare Fighter Controller General Service Warfare HM Hydrographic & Meteorologic	
Air Traffic Control Aviation Communications Electronic Warfare Fighter Controller General Service Warfare	
Aviation Communications Electronic Warfare Fighter Controller General Service Warfare	
Communications Electronic Warfare Fighter Controller General Service Warfare	
Electronic Warfare Fighter Controller General Service Warfare	
Fighter Controller General Service Warfare	
General Service Warfare	
	al
Mine Clearance Diver	
Mine Warfare	
Observer	
Pilot	
PWO Principal Warfare Officer	
PWO(A) Principal Warfare Officer (Air	
Principal Warfare Officer	
PWO(C) (Communications)	
PWO(N) Principal Warfare Officer (Na	/igation)
RN Police	J/
Submariner	
Other & No Value	
Engineering	
Air Engineer	
E(IS) Engineer - Information System	
Engineer - Information System	IS
E(IS SM) Submarine	
E(TM) Engineering Training Manage	
Engineering Training Manage	r
E(TM SM) Submarine	
Marine Engineer	
Marine Engineer (Submariner)	
Weapon Engineer	
Weapon Engineer (Submariner)	
Logistics	
Barrister	
CMA Chartered Management Acco	untant
Logistics	
Logistics Family Services	
Medical	
Dental Services	
Delital Services	
Queen Alexandra's Royal Naval	
Queen Alexandra's Royal Naval QARNNS Nursing Service	
QARNNS Nursing Service	
· · · · · · · · · · · · · · · · · · ·	
QARNNS Nursing Service	
QARNNS Nursing Service Medical Services	
QARNNS Nursing Service	
QARNNS Nursing Service Medical Services Chaplain	
QARNNS Nursing Service Medical Services	
QARNNS Nursing Service Medical Services Chaplain	
QARNNS Nursing Service Medical Services Chaplain No Spec	
QARNNS Nursing Service Medical Services Chaplain	
QARNNS Nursing Service Medical Services Chaplain No Spec Other Includes Careers	
QARNNS Nursing Service Medical Services Chaplain No Spec Other Includes Careers Royal Marines Band Service Royal Marines Band	
QARNNS Nursing Service Medical Services Chaplain No Spec Other Includes Careers	viation,

	Rating	
		7
XR	Warfare General Service	Wadaa Caasialiat
	WS	Warfare Specialist Warfare Specialist - Above Water
	WS(AWT)	Tactical
	WC(AMMA)	Warfare Specialist - Above Water
	WS(AWW)	Warfare Warfare Specialist - Underwater
	WS(UW)	Warfare
	WS(EW)	Warfare Specialist - Electronic Warfare
	CIS	Communications Information Systems
	HM	Hydrographical Meteorological
		Survey Recorders - Now part of the Hydrographical & Meteorological
	HM(H)	specialisation
		Naval Meteorological - Now part of the
	HM(M)	Hydrographical & Meteorological specialisation
	MW	Mine Warfare
	Diver SEA	Diver
	WPN A	Seaman Specialist Weapon Analyst
	PT	Physical Training Instructor
	RN Police	Royal Navy Police
	Telephonist CT	Communications Technician
j		_
XSM	Warfare Submarine	
	Coxswain (SM)	
	WS(SSM)	Warfare Specialist Sensors Submarine
	WS(TSM)	Warfare Specialist Tactical Submarine
	CISSM	Communications Information Systems Submarine
		_
XAV	Warfare Aviation and Royal Marine Aircrew	
AAV	Aircrewmen	Royal Navy Aircrew
	NA(AC)	Naval Airman Aircraft Controller
	NA(AH)	Naval Airman Aircraft Handler
	NA(PHOT) RM Aircrewmen	Naval Airman Photographer Royal Marines Aircrew
		_
Eng GS (EGS)	General Service Engineers	
	MEM	Marine Engineering Mechanic
	WEM	Weapon Engineering Mechanic Engineering Technician Marine
	ET(ME)	Engineer
	ET(WE)	Engineering Technician Weapon Engineer
	ETS	Education Training & Support
	•	
Eng SM (ESM)	Submariners Engineers	
	ET(MESM)	Engineering Technician Marine Engineer Submarine
	ET(MEOM)	Engineering Technician Weapon
	ET(WESM)	Engineer Submarine
	WEM	Marine Engineering Mechanic Weapon Engineering Mechanic
		_
Air Eng (EAE)	Air Engineering	
	AEA AEM	Air Engineer Artificer
	AET	Air Engineer Mechanic Air Engineering Technician
	NA(SE)	Naval Airman Survival Equipment
Lamintina (LOCS)	1	¬
Logistics (LOGS)	Logistics Caterer	Logistics Catering Service
	Catelei	Logistics Catering Service
	Chef	Logistics Catering Service Preparation
	Family Services Steward	Logistics Catering Service Delivery
	Supply Chain	Logistics Supply Chain
	Writer	Logistics Personnel
Medical		
	Dental Hyg	Dental Hygienist
	Dental SA	Dental Surgery Assistant
	Med Asst NN	Medical Assistant Naval Nurse
	RM Medical Asst	Royal Marines Medical Assistant
	Med Tech	Medical Technician
	Royal Marines General Service	This is all Royal Marines who are not
DM CC		Medical, Band, Helicopter Pilots and Aircrew
RM GS	Poval Marinos Rand Canica	Zuiciew
RM BS (RM Band)	Royal Marines Band Service	_
Careers RN		
Careers RM	I	

Other Terms	
RNR	Royal Navy Reserves
RMR	Royal Marines Reserves
FTRS	Full Time Reserve Service
FTRS Regular	FTRS Personnel counted against the
	Regular Liability
FTRS Non Regular	FTRS Personnel not counted against
	the Regular Liability
Transfer Trainees	People who are trained but are
	undergoing further training in an
	alternative discipline
CS	Careers Service

Abbreviations of Arm

GS General Service - Surface Fleet
SM Submarine - Submarines
FAA Fleet Air Arm - Aviation

Notes

Transfer Trainees

There are some branches in the Naval Service which are only open to sideways entrants or Transfer Trainees.

Within this report Transfer Trainees are split out and shown on a separate table.

Personnel within a Branch with no specialisation are shown as Unspecified.