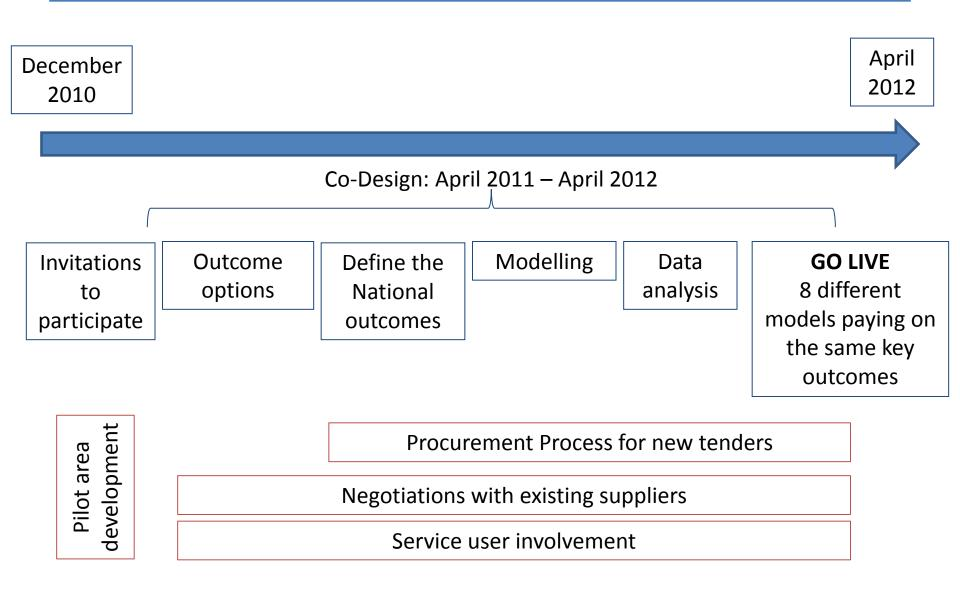
# Drug and Alcohol Recovery Pilots

Lessons learnt from Co-Design and commissioning with payment by results

# Introduction

- This document is aimed at local commissioners, partners, providers and service users. It outlines the key findings and lessons learnt from the development of the eight pilots to help local partnerships design for themselves effective outcomes-based models for drug and alcohol recovery services.
- Over the last 12 months, eight pilot areas have worked with central government departments and invited experts to co-design local 'payment by results' (PbR) models for drug and alcohol recovery services. The intention now is to share the lessons we have learnt during this process for the benefit of other areas interested in adopting similar principles.
- The document includes: reasons for adopting payment by results; the basic model for the pilots; design details for the national outcomes; decisions on pricing and weighting and finally resource and support.

# **Co-Design Timeline**



# **Contents**

1. Why use payment by results?

2. Co-Designing models:

Key principles of model

**LASARS** 

Different models (prime/framework)

3. Co-Designing Outcomes:

Freedom from drug(s) of dependence

Offending

Improved health and wellbeing

**Employment** 

4. Pricing and weighting

Making decisions

Minimising gaming opportunities

5. Resources and support

# Part 1: Why use payment by results?

## Introduction

Payment by results is at heart extremely simple: it is about paying providers on the basis of the **outcomes achieved** rather than activities undertaken. Payment by results models should, when designed and implemented well, drive efficiencies, improve value for money, encourage new ideas and new entrants to the service provision, and deliver better outcomes for service users.

The Drug Strategy 2010 committed to introduce pilots to test how payment by results could work for drug services. The intention is that by on the basis of the outcomes we expect to see – recovery – we help free up providers to innovate rather than follow target-driven processes, and encourage them to support more people to full recovery.

After an intensive bidding process involving Drug and Alcohol Action Teams (DAATs) across England eight areas were selected to be pilots for Drug and Alcohol recovery:

Bracknell Forest, Enfield, Lincolnshire, Oxfordshire, Kent (west Kent only), Stockport, Wakefield and Wigan.

Assessors of the bids looked for...

- Specific focus on the recovery outcomes
- Innovative responses to local needs
- Evidence of a potential local market of willing providers

# Part 1: Why use payment by results?

## Local reasons for adopting payment by results

The eight pilots areas were keen to adopt PbR for a variety of reasons:

- To put the principle of outcome-based payment at the heart of a re-designed and re-commissioned new recovery system
- To challenge historic performance and attract new providers
- To build on a developing recovery system already in place
- To create a more efficient and effective recovery system
- To take a broad "whole world" approach to recovery
- To support clients in their recovery ambitions
- To achieve a measurable increase in the number of people exiting the services in a successful and planned way

## Purpose of Co-Design

Designing a PbR scheme for something as complex as drug and alcohol recovery needs extra care, attention and time to manage the risk and deliver the benefits.

The Co-design process was a new way of working where central government and local areas came together to look at risks, issues and concerns as a joint team.

The process enabled us to strike a balance between the Drug Strategy and wider Government aims being met and local areas having autonomy over designing their own models.

We designed a generic model for PbR which pilot areas were able to modify to suit their own aims and objectives.

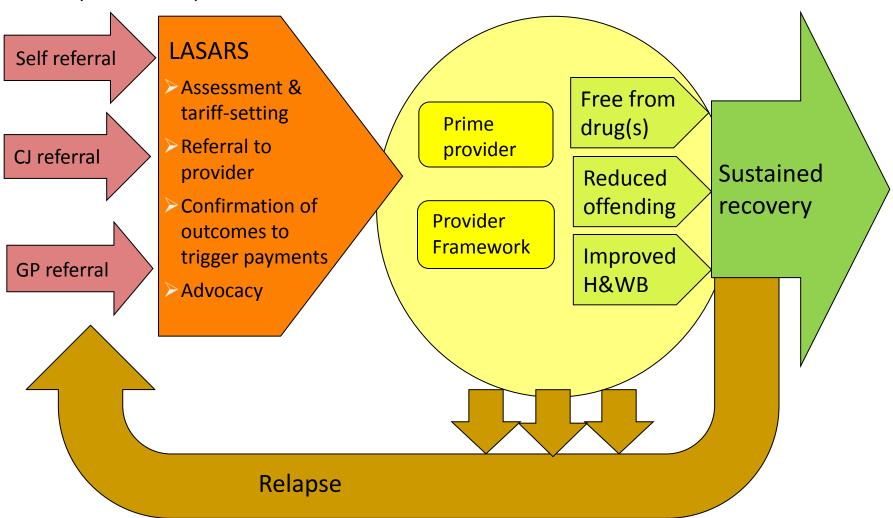
Through co-design we agreed on the definition and measurement of a set of national outcomes.

Central government departments provided baseline data for local areas on which to model future outcome-payment systems.

Pilot areas developed the payments attached to the agreed national outcomes based on their local needs.

## Generic model

We originally started with a generic model on how payment by results for drug and alcohol recovery could be implemented.



## Role of Local Area Single Assessment & Referral Service (LASARS)

LASARS are essential to the payments by results model, ensuring that service users are assessed consistently and tariffs are assigned fairly.

LASARS are required to have 3 key features:

- They need to be competent to assess and segment the treatment population
- They need to be financially independent
- They need to provide an element of service user advocacy.

Like all aspects of the pilot models LASARS have developed differently in each area to represent the needs of the service user population and the requirements of the local system and the resources available. Some are completely independent, some sit within the DAAT, and some sit within providers themselves. Some LASARS build on the long established DIP model for assessment and referral.

For those pilots who do not have independent LASARS they are implementing essential audit functions to ensure service users are being assessed correctly and to protect the financial integrity of the system.

## Locally determined models

The pilot areas have developed their models independently, allowing for considerable local discretion. This has resulted in eight different models reflecting the needs of the treatment populations and maturity of local treatment systems, and the different speed with which the areas expected to achieve full implementation.

The next few pages capture some of the comments, lessons learnt and questions raised by the pilot areas whilst they have been tailoring the generic model to meet local needs.

A lot of these will be familiar to commissioners, but they become increasingly important when looking at a payment by results model.

#### They look at 5 themes:

- Vision/Strategy
- Design
- Stakeholders
- Time/Resource
- Data and Measurement

## The 8 models at a glance

#### Bracknell Forest LASAR

Located in the DAAT

**Providers** 

1 prime provider delivering an end to end service.

#### **Interesting fact**

Out of all 8 models
Bracknell Forest have
placed the largest stretch
on their providers to
reduce re-offending.

#### Enfield LASAR

Located in the DAAT.

#### **Providers**

1 prime provider supported by an IOM provider (also commissioned on a PbR basis)

#### **Interesting fact**

Enfield have included lots of local outcomes to reflect local needs.

#### <u>Kent</u> LASAR

Located in the DAAT.

#### **Providers**

1 prime provider delivering an end to end service.

#### **Interesting fact**

A holistic view to recovery means providers only get paid after progress on the full range of client needs.

#### Lincolnshire LASAR

Located in the providers with an independent audit.

#### **Providers**

2 providers delivering the same end to end service.

#### **Interesting fact**

Strong focus on working with current providers to deliver a new service.

#### Oxfordshire LASAR

Independent provider: Aquarius

#### **Providers**

2 providers. 1 focusing on harm minimisation and 1 on recovery.

#### **Interesting fact**

Oxfordshire use a local incentivisation scheme aimed at moving people from harm minimisation and into recovery.

#### Stockport LASAR

Located in the DAAT/IOM team

#### **Providers**

4 providers offering different services to different client groups.

#### Interesting fact

Providers will not be in competition with each other. Instead they will be assigned different areas of service; young people aged 18-25, prescribing, psychosocial, with an overlap of 26+ service.

#### Wakefield LASAR

Located in the providers with auditing taking place in the DAAT.

#### **Providers**

2 co-dependent providers.

Interesting fact

### Makefield have develor

Wakefield have developed a local employment metric.

#### Wigan LASAR

Located in providers. Will be audited and payments agreed by the DAAT.

#### **Providers**

3 providers. Wigan are investigating bringing in more.

#### **Interesting fact**

Wigan are assessing all clients on a cohort basis for all the outcomes.

# **Vision and Strategic Focus**

Be clear on what is important to you locally

Have a clear vision on what you want to incentivise

Link PbR to the wider commissioning strategy

Consider PbR alongside the move to full recovery

WHAT THE PILOT AREAS SAY

Begin with the evaluation in mind. How will you measure success?

### **Case Study**

Wigan were keen to use the opportunity to test how financial incentives can help achieve recovery outcomes, and improve communities in Wigan. Consider the long term strategy for your model.
How might this fit within IOM?

Will your vision require you to completely recommission or can you work with your current providers?

## **Key questions raised**

What is the motivation to do PbR?

Will the model actually change behaviours?

Is there enough competition in the market to drive performance efficiency?

Where does PbR fit into your plan?

# **Design of model**

Concentrate No need to PbR is complex reinvent the on key so keep the wheel. Work with priorities for design as what is already your area and simple as good. E.g. DIP. service users possible Be realistic **WHAT THE** about your PbR Remember financial **PILOT** your vision! allocation. What **AREAS SAY** can you afford? How will your To help design fit with mitigate local IOM gaming, practices? maximise the independence of your LASAR **Case Study** Oxfordshire use payments to incentivise providers to Ensure your move more clients from providers can harm reduction and into be audited.

full recovery.

## **Key questions raised**

Does the design incentivise the right outcomes?

Does the design align with your budget?

Is the design stretching enough for providers?

Does your design mitigate against gaming opportunities?

# **Stakeholders**

Make sure you have the right people involved from the beginning (providers, service users, PCT/CCG, GPs)

Identify local corporate and organisational blockages early

Involve your service users early

Work closely with your providers from the outset

WHAT THE PILOT AREAS SAY

Be transparent about your aims, outcomes and data.

## **Case Study**

Oxfordshire have spoken to over 1000 service users to help develop the services in their area.

Seek legal/ procurement advice early

Encourage providers to involve service staff early

## **Key questions raised**

Who are the key stakeholders? Work with those who are not engaged with PbR early.

Do you have strategic buy-in?

Is the plan to work with existing providers or re-tender?

Have you considered external stakeholders? Criminal Justice Service colleagues and Work Programme providers could be a source of additional investment.

## Time and Resource

Allow plenty of time for planning. You will need more than you think Understand the additional work this will generate (analysing data, modelling outcomes) Tap into all the available resource you can. Finance, people etc.

Ensure staffing capacity – prioritise PbR

# WHAT THE PILOT AREAS SAY

Things that took longer then expected:

- Finalising pricing and weighting
- Contract negotiations
- Designing the LASARS

## **Key questions raised**

Commissioning on a PbR basis does take longer so give extra time to recommission.

Do you have sufficient resources to design and run PbR?

Do you have the right skills in your team?

## **Case Study**

Enfield was very keen on having more local outcomes. Enfield managed to secure additional funding from the PCT in order to finance these.

## **Data and Measurement**

The Co-design group spent a lot of time looking at how we measured the outcomes and what data we would require to do this.

Work on Improving local and national data quality. E.g. improve TOPS performance

Study your baseline data. What does it tell you about past and projected performance?

Ensure data sources are robust and auditable

Have an efficient data capture and reporting system

# WHAT THE PILOT AREAS SAY

Ask yourself if you can measure it. Do you have the right data and baseline information?

#### **Case Study**

Wigan will be measuring the re-presentation outcome on a 6 months basis. This is because they only have a 12 month contract and wish to test the outcome before re-commissioning in 2013.

Have a clear understanding of the tools to help you measure and calculate your payments

Is your measurement practical? Can it be verified and work in a tight timeframe?

## **Key questions raised**

Do you have the right data available to measure your outcomes? Is it accurate enough and of sufficient quality?

Do you have the skills and expertise to model and analyse the data?

## National outcomes

The original invitation to tender set out 4 outcome domains:

- Recovery
- Health and Wellbeing
- Reduced offending
- Employment

The full outcome definitions are available from the Department for Health website. The following section outlines the starting principles, what was considered and why we chose the option we did.

## Freedom from drug(s) of dependence

#### **Starting Principles**

We wanted to incentivise providers to work with service users to reduce their drug use and work towards sustaining a drug free lifestyle

#### **Options Considered**

We considered paying only for abstinence and successful completion outcomes.

# Why we chose what we did

Consultation showed commissioners and providers wanted to include some "intreatment" improvement measures, so we included reliable change as an additional outcome.

Measuring whether successful completers represent to treatment or CJ services was chosen as the best available proxy measure for sustained recovery

## Reduced reoffending and continued non-offending

#### **Starting Principles**

We wanted to incentivise providers to work with drug and alcohol misusing offenders on their caseload to further reduce their re-offending.

Whilst we knew that drug treatment played a key factor in reducing reoffending we wanted providers to do more to address offending behaviour.

We wanted to incentivise better partnership working with local organisations such as probation, and reengaging with prolific and priority offenders.



We considered measuring a reduction in offending at an individual and a cohort level.

We also considered having a binary or frequency measure.

Our advice to areas was to use a cohort, frequency measure. However we also published an individual measure for areas to use if they wished.

# Why we chose what we did

We understand that the client group we work with will not always stop offending after one intervention. The cohort, frequency measure reflects this. It provides incentive for providers, whilst not unfairly penalising them for more chaotic clients.

In addition we are unable to provide data at an individual level from the centre. Areas wishing to use an individual measure will need to have robust data sharing arrangements in place locally, creating additional work and burdens.



## Improved health and wellbeing

#### **Starting Principles**

Helping service users to access and sustain suitable accommodation is highlighted within the 2010 Drug Strategy as a key outcome for drug and alcohol users to achieve.

Beyond this, health and wellbeing outcomes were not included in the early prototype PbR models

#### **Options Considered**

A universal independent housing measure was impossible to identify, because of the locally-determined nature of housing support services and relevant data collection.

At a series of early stakeholder events, consistent calls were made by providers for an interim health outcome to incentivise engagement and recognise gains such as reductions in blood borne viruses

# Why we chose what we did

Housing information collected on the TOP form is used to measure the housing outcome because it is a measure collected nationally, for which there is an adequate baseline available

For the same reasons
TOP data is used for the
general health &
wellbeing outcome and
the injecting outcome.
These, along with the
Hep B immunisation
outcome, reflect the
issues raised by
stakeholders.



## Employment - this did not become a nationally agreed outcome

#### **Starting Principles**

Understanding the links between drug and alcohol recovery and stable employment, we wanted to incentivise providers to work with service users to help them back into employment.



#### **Options Considered**

We considered having a national employment outcome on similar lines to the Work Programme.

We also considered outcomes that looked at getting service users ready for work through education, training and volunteer activities.

# Why we chose what we did

We acknowledged that areas would need additional funding to fully realise a national employment outcome.

Therefore pilot areas have looked at adopting their own local outcomes based on getting service users ready for employment.

In addition government is exploring other ways in which drug and alcohol providers can work with work programme providers to help service users into employment.

## The outcomes

Interim outcome

Final outcome

# Free from Drug(s) of dependence

Drug and/or alcohol abuse significantly improved

Abstinence

Successful completion of treatment

Does not re-present in either the treatment or Criminal Justice
System for 12 months

# Reduced Reoffending

INDIVIDUAL
No offending in a 6
month period\*

INDIVIDUAL
No offending in a 12
month period\*

COHORT
Reduction in the average offending compared to the baseline

# Health and Wellbeing

Ceased injecting

Improved housing

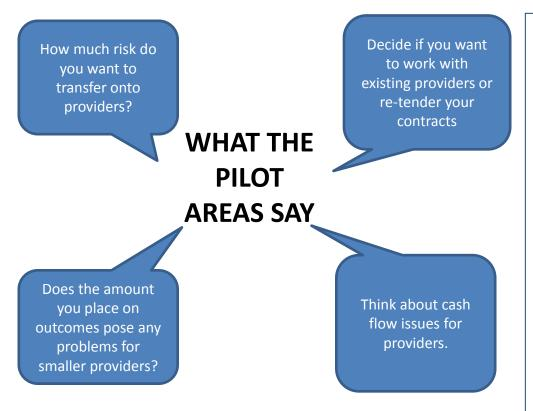
Hepatitis B course taken (3 injections)

Health and wellbeing (client achieves a normative quality of life)

<sup>\*</sup>None of the pilots chose to use the individual measures.

## Deciding how much to place on outcomes

Each pilot area has placed very different percentages on outcome payments. The percentage of the budget being paid on outcomes ranges from 100% (with an attachment fee) to 5% in the first year.



## **Key questions raised**

Should contracts include attachment fees?

Should larger organisations be made to sub-contract to smaller ones?

Can you strike the balance between initial, interim and final payments?

## Setting tariffs

The most common approach used by all the pilot areas is to separate their caseload into complexity groups. Some clients need greater support and/or challenge to achieve outcomes than others, and should therefore attract a larger outcome payment, incentivising providers to work more intensively with them

The data plays a crucial role in setting tariffs. It allows you to look at your case mix and complexity groups, and the extent to which they have achieved certain outcomes over the baseline period. This allows commissioners to set tariffs that encourage providers to achieve outcomes for clients from all complexity levels.

This also helps to set tariffs that keep within the available budget.

Caps and floors are also helpful where there is doubt about the likely level of achievement within a fixed budget. All of our 8 pilot areas have incorporated caps and floors.

## **Determining payments**

With the exception of the outcome for reliable change the pilot areas were free to set the price and weighting of each outcome.

As the focus on payment by results is on improving recovery outcomes it was agreed between the pilot areas and ministers that the reliable change outcome could account for only 20% of the money made available for the free from drug(s) of dependence outcome domain. 80% or more must be on sustained recovery.

In determining how much to pay on each outcome the pilot areas looked to ensure that recovery outcomes remained key, whilst at the same time ensuring sufficient incentive in the system to engage with clients who are least likely to achieve outcomes.

The payment structure also needed to reflect the provider market, making tenders attractive and competitive.

Different pilot areas have taken very different approaches in trying to achieve this. For example some have not paid on all the outcomes, concentrating on those that characterise the end result of recovery.

## Using pricing and weighting to minimise gaming opportunities

Government set up a temporary Gaming Commission to look at the possible gaming opportunities in the pilots and how we can mitigate against them. The key findings of their report are:

Specific risks of Gaming fell into 3 main areas

- Assessment of clients
- Weighting and timing of payments for different PbR outcomes
- Misrepresenting or inflating success

Identifying gaming and deterring it fell into 3 main areas

- Monitoring data
- Robust auditing and assessment of outcomes
- Involvement of service users in systematic, independent assessment of their views and experiences

Many of the gaming risks can be reduced or eliminated through effective setting of tariff weightings and payment structures.

## Pilot areas' perspective

Look at the potential for gaming in your model

Use your pricing and weighting to mitigate gaming

Look at payment structures and cash flows into your providers

Ensure you have a mix of interim outcomes and payments

WHAT THE PILOT AREAS SAY

Do your incentives allow for attractive and competitive tender for providers?

# **Key questions raised**

Does your model provide any perverse incentives?

Do you want to include attachment fees?

Does your pricing and weighting reflect your vision?

## **Case Study**

Bracknell Forest have set their tariffs to focus on a whole family approach to focus the provider on achieving positive outcomes.

# **Part 5: Resource and support**

There are a number of sources of support available to DAATs/commissioning partnerships to help them implement PbR successfully.

Department for Health payment by results site

(http://www.dh.gov.uk/health/2011/10/drugs-recovery/)

Department for Health payment by results microsite

http://recoverypbr.dh.gov.uk/)

NTA payment by results site

(http://www.nta.nhs.uk/healthcare-pbr.aspx)

Final outcome definitions (pdf)

(http://www.dh.gov.uk/prod consum dh/groups/dh digitalassets/documents/digitalasset/dh 130714.pdf)

Gaming Commission Report (pdf)

(https://www.wp.dh.gov.uk/recoverypbr/files/2012/03/Gaming-Commission-Report.pdf)

Audit Commission "Local Payment by Results" Report

(http://www.audit-commission.gov.uk/nationalstudies/localgov/Pages/localpbr.aspx#downloads)

**Integrated Offender Management** 

(http://www.homeoffice.gov.uk/crime/reducing-reoffending/iom/)

**Drug Interventions Programme** 

(http://www.homeoffice.gov.uk/crime/reducing-reoffending/dip/)

Home Office payment by results site

(http://www.homeoffice.gov.uk/crime/reducing-reoffending/pbr/)

Thank you to everyone who contributed to the lessons learnt.

For further information please email: <a href="mailto:pbrfordrugsrecovery@dh.gsi.gov.uk">pbrfordrugsrecovery@dh.gsi.gov.uk</a>