# NatCen Social Research that works for society

# National Travel Survey 2011

**Technical Report** 

Authors: Eleanor Taylor, Alun Humphrey, Kevin Pickering and SarahTipping

Date: December 2012

**Prepared for:** The Department for Transport

At NatCen Social Research we believe that social research has the power to make life better. By really understanding the complexity of people's lives and what they think about the issues that affect them, we give the public a powerful and influential role in shaping decisions and services that can make a difference to everyone. And as an independent, not for profit organisation we're able to put all our time and energy into delivering social research that works for society.

NatCen Social Research 35 Northampton Square London EC1V 0AX T 020 7250 1866 www.natcen.ac.uk

A Company Limited by Guarantee Registered in England No.4392418. A Charity registered in England and Wales (1091768) and Scotland (SC038454)

# **Contents**

17	
$K \triangle V$	IIV
I/C	ΙΛ
1	

Symb	ools and conventions	ix
Ack	knowledgements	Х
1	INTRODUCTION	
1.1	Background 1	
1.2	Uses of the NTS data	1
1.3	Review of fieldwork sequence	
	1.3.1 GPS Pilot	
	1.3.2 Sample selection	3
	1.3.3 The interview	3
	1.3.4 Data input and editing	3
	1.3.5 Data file protection	
1.4	Response	5
2	SAMPLE SELECTION	6
2.1	Sample size and structure	6
2.2	Quasi-panel design	6
2.3	Selection of sample points	6
2.4	Oversampling of London	8
2.5	Selection of addresses	8
2.6	The GPS pilot sample	9
2.7	Allocation of PSUs	9
2.8	Selection of households at sampled addresses	9
2.9	Ineligible (deadwood) addresses	10
2.10	PSU level variables	11
3	FIELDWORK PROCEDURES AND RESPONSE RATE	12
3.1	Introduction	12
3.2	Interviewer briefings	12
3.3	Questionnaire and document despatch to interviewers	12
3.4	Contacting respondents	13
3.5	Confidentiality	

3.6	Allocation of Travel Weeks	14
3.7	The placement interview	15
	3.7.1 The 2011 NTS questionnaire	17
	3.7.2 Harmonised questions	19
	3.7.3 Placing the travel record and other documents	20
	3.7.4 Length of the placement call	23
3.8	The reminder call	23
3.9	The mid-week check call	24
3.10	The pick-up call	25
3.11	Gazetteer	26
3.12	Outcome coding	27
3.13	The £5 gift voucher incentive	28
3.14	Response rates	29
3.15	Back-checking and quality control	30
4	DATA PROCESSING	32
4.1	Diary coding and entry	32
4.2	Editing the travel record data	
4.3	Geocoding of address data	
4.4	Coding and editing the CAPI questionnaire data	
	4.4.1 Examining notes	
	4.4.2 Back-coding other answers	
	4.4.3 SOC & SIC coding	33
	4.4.4 Registration number checking	35
	4.4.5 Vehicle coding	35
	4.4.6 Distance checks and area coding	
	4.4.7 Data conversion	36
5	WEIGHTING	38
5.1	Introduction	38
5.2	The interview sample weights	38
	5.2.1 Selection weights for the GPS pilot, multiple dwelling units and households	39
	5.2.2 Weighting for household participation	39
	5.2.3 Weighting for the removal of households with missing individual interviews	40
	5.2.4 Calibration weighting	40
5.3	Fully responding sample weights	40
	5.3.1 Weighting for the removal of households which did not fully respond	
	5.3.2 Calibration weighting	
5.4	Weighting the travel data	
	5.4.1 The travel diary	
	5.4.2 Short walks	
	5.4.3 Long distance travel records	44

#### NatCen Social Research

6 Glossary	46
Appendix A. Questionnaire Documentation 2011	49
Appendix B. 2011 ALLOCATION OF PSUs TO QUOTA	
MONTHS	. 158
Appendix C. Advance letter	. 160
Appendix D. non contact letter	. 162
Appendix E. survey leaflet (january to july) and redesig	ned
leaflet (august to december)	. 164
Appendix F. adult and young persons travel records	. 168
Appendix G. memory joggers	. 178
Appendix H. Fuel and mileage chart	. 181
Appendix I. promissory note	. 183
Appendix J. SHOWCARDS	. 184
Appendix K. "where do you work" lookup table	. 209
Appendix L. Logistic regression model for household	
participation	. 211
Appendix M. Calibration weighting control totals: interv	iew
sample	. 212
Appendix N. Logistic regression model for removing	
household that did not fully respond	. 213
Appendix O. Calibration weighting control totals: fully	
responding sample	. 215

Tables		
Table 3.1	Mean number of calls, by outcome	13
Table 3.2	Method of individual interview at placement	16
Table 3.3	Timing of the placement interview in relation to the Travel Week	17
Table 3.4	Mean length of placement call (mins) by household size in 2011	23
Table 3.5	Proportion of productive households where a reminder was conducted	24
Table 3.6	Proportion of productive households where a mid-week check conducted	25
Table 3.7	Mean length of pick up interview in minutes, from 2002 to 2011	26
Table 3.8	NTS National response rates in 2011	29
Table 3.9	NTS Inner London response rates in 2011	29
Table 3.10	NTS Outer London response rates in 2011	30
Table 3.11	NTS National excluding London response rates in 2011	30
Table 5.1	Average number of journeys recorded on each day of the travel diary	42
Table 5.2 purpose of	Average number of journeys recorded on each day of the travel diary I journey	
Table 5.3	Weighting for short walks	.43
Table 5.4	Number of long distance journeys made during the travel week	45
Figures		
Figure 1-1	Examples of the uses of NTS data	2
Figure 1-2	The sequence of NTS tasks	2
Figure 1-3	NTS fieldwork procedures	4
Figure 2-1	NTS regional stratification variable	7
Figure 2-2	NTS regional stratification variable (continued)	8
Figure 2-3	Description of P-level variables	11
Figure 3-1	NTS 2011 quota month dates	14
Figure 3-2	Placement interview topics, 2011	18
Figure 3-3	Rotated questions 2011	19
Figure 3-4	Subsample questions 2011	19
Figure 3-5	Harmonised questions used in the 2011 NTS	20

#### NatCen Social Research

Figure 3-6	Seven Day Travel Diaries	. 22
Figure 3-7	Pick-up interview topics	. 25
Figure 3-8	NTS outcome codes	. 27
Figure 4-1	Standard Occupational Classification 2010 (SOC 2010)	33
Figure 4-2	Standard Industrial Classification 2007 (SIC2007)	34
Figure 4-3	National Statistics Socio-economic Classification (NS-SEC) Analyst Classes	
Figure 4-4	NTS CSV data files, 2011	. 36

# Key

# Symbols and conventions

In tables where figures have been rounded to the nearest final digit, there may be an apparent slight discrepancy between the sum of the constituent items and the total shown.

Symbols. The following symbols have been used throughout.

- .. = not available
- . = not applicable
- = Negligible (less than half the final digit shown)
- 0 = NiI

# **Acknowledgements**

We owe a great deal to the NTS team at the Department for Transport for their support and guidance. At NatCen, the NTS is very much a team effort and thanks are due to the programmers, operations staff and interviewers who have worked so well together to make the survey a success. Particular thanks go to Lyndsey Avery, Abby Sneade, Will Laffan, Gary Smith, Craig Medhurst, Tim Stamp and Darren Williams at the Department for Transport. Finally, we are very grateful to all the respondents who gave their time to participate in the survey.

#### 1 INTRODUCTION

# 1.1 Background

The National Travel Survey (NTS) provides up-to-date and regular information about personal travel within Great Britain and monitors trends in travel behaviour. The Ministry of Transport commissioned the first NTS in 1965/1966, and it was repeated on an ad-hoc basis in 1972/1973, 1975/1976, 1978/1979, and 1985/1986. In July 1988, the NTS became a continuous survey (i.e. fieldwork was conducted on a monthly basis) with an annual set sample size of 5,040 addresses which had increased to 5,796 by 2001. In 2002 the annual set sample size increased to 15,048 addresses.

Since January 2002, the Department for Transport (DfT) has commissioned NatCen Social Research (NatCen), an independent social research institute, as the contractor for the NTS. NatCen is responsible for questionnaire development, sample selection, data collection and editing and data file production. The DfT is responsible for building the database, data analysis, publication and archiving.

This report describes the methodology for sample design, fieldwork procedures, data preparation and data provision for the 2011 NTS.

#### 1.2 Uses of the NTS data

The NTS is one of DfT's main sources of data on personal travel patterns in Great Britain. The survey collects detailed information on the key characteristics of each participating household and any vehicle to which they have access. In addition, each individual within the household is interviewed and then asked to complete a 7 day travel record. The survey therefore produces a rich dataset for analysis with information recorded at a number of different levels (household, individual, vehicle, long distance journey, day, trip and stage).

Data from the NTS is used extensively by DfT to monitor changes in travel patterns and to inform the development of policy. The findings and data are also used by a variety of other organisations including: other Government departments (such as HM Revenue and Customs, the Department for Education, the Department for Environment, Food and Rural Affairs); university academics and students; transport consultants; local authorities and voluntary sector organisations representing a wide range of interests including motorists, cyclists, the elderly, rural communities and children. Figure 1-1 gives examples of the uses of NTS data.

Key results from the 2011 NTS are published by DfT in the statistical release, 'National Travel Survey: 2011', which is available on the Department's website at https://www.gov.uk/government/publications/national-travel-survey-2011 A range of methodological reports and additional analyses, including a set of personal travel factsheets, are also available via this link. DfT deposit a non-disclosive version of the NTS dataset at the UK Data Archive at the University of Essex.

Figure 1-1 Examples of the uses of NTS data

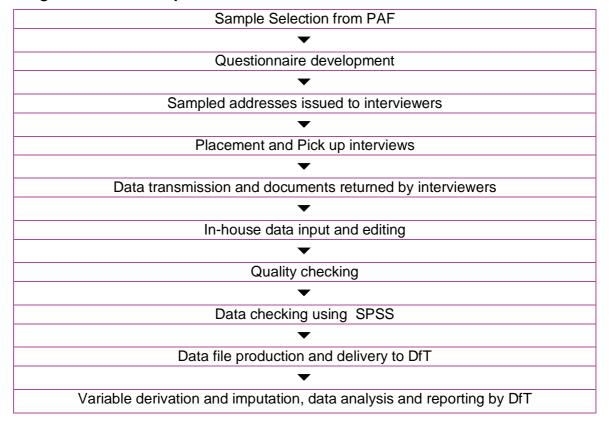
NTS data has been used to:

- Build up a picture of changes in personal travel over time
- Examine travel among different groups, such as children, elderly people and people with mobility difficulties
- Understand the circumstances in which people will tend to use cars or public transport
- Understand how people travel to the shops and the impact of home deliveries
- Assess the take-up of concessionary passes and the impact on bus use
- Understand how increased car ownership has led to increased driving among women
- Study how children travel to school and how this has changed
- Monitor accident rates amongst different types of road users
- Establish annual mileage for cars in order to advise on road and fuel tax
- Measure the contribution to total transport CO<sub>2</sub> emissions of different trip purposes and lengths
- Examine the uptake of sustainable transport modes, e.g. walking and cycling
- Understand how travel patterns vary according to area type, e.g. in urban or rural areas

# 1.3 Review of fieldwork sequence

The NTS uses two data collection methods: face to face interviewing using computer assisted personal interviewing (CAPI) and self-completion of a 7 day travel record. Figure 1-2 outlines the sequence of NTS tasks.

Figure 1-2 The sequence of NTS tasks



#### 1.3.1 GPS Pilot

In 2011 an experiment was conducted to test the possibility of replacing travel diaries with GPS devices. This pilot was conducted with a randomly selected sub-sample of

the main NTS sample for February and March 2011. Across the two months 902 addresses, were selected to take part in the pilot. All respondents living at these addresses aged 12 and over were asked to carry a GPS device for a week commencing the day after the placement interview; no diaries or fuel and mileage charts were used in the pilot. An altered version of the placement and pick-up interview was used to collect additional information to inform the processing of GPS data. This report provides details of the main National Travel Survey i.e. excluding the GPS pilot, for which there is a separate report.<sup>1</sup>

#### 1.3.2 Sample selection

The 2011 NTS was based on a random sample of 15,048 private households, drawn from the Postcode Address File (PAF). 902 of these households were selected for the GPS experiment, therefore 14,146 households took part in the main NTS survey in 2011. The sample was designed to ensure that the addresses for each quarter were representative of the total GB population (see Section 2).

#### 1.3.3 The interview

Interviewers were instructed to begin fieldwork at the beginning of the quota month. Travel Week start dates were allocated within quota months, which ran from midmonth to mid-month. The fieldwork procedure is outlined in Figure 1-3 and began with the interviewer sending **advance letters** to the sampled addresses. These letters briefly explained the purpose of the NTS, and mentioned that an interviewer would contact them. It also stated that each respondent would receive a £5 gift voucher if all household members completed every section of the survey. From June 2004, a **book of six first-class stamps** was also included with the advance letter.

Interviewers followed up the advance letter by making **face-to-face contact** with the household to arrange a placement interview. The **placement interview** generally took place before the Travel Week started. This interview was conducted with all household members and gathered information about the household, its individual members, household vehicles and long distance journeys that the household members had recently made. At the end of this interview the interviewer explained and placed the 7 day **travel diaries** with all household members.

If there was a gap of more than a few days between the placement interview and the start of the Travel Week, interviewers made a **reminder call** or sent a **reminder card** to the household to remind them that their Travel Week was about to start. This was followed by a **mid week check call** (either by telephone or face-to-face) during the Travel Week to check on the household's progress in completing their diaries.

Within 6 days of the end of the Travel Week a **pick up interview** was conducted and the diaries were collected and checked. The pick up interview was used to complete any outstanding sections of the placement interview and to check whether any key factors had changed since the placement, such as the purchase of a new car.

#### 1.3.4 Data input and editing

The CAPI data was **transmitted** back to the NatCen operations department, usually on the day after the pick up call, and all paper documents were **returned** by post.

<sup>&</sup>lt;sup>1</sup> Rofique, J., Humphrey, A. and Killpack, C. (2011) *National Travel Survey 2011 GPS Pilot Field Report*, Department for Transport, available at https://www.gov.uk/government/organisations/department-for-transport/series/national-travel-survey-statistics

Once the documents had been received, a team of NTS coders booked the diaries into the control system, and coded, keyed and edited the travel record information using the **Diary Entry System**. The **contents of the CAPI questionnaire** were edited and checked and all interviewer notes examined. The interviewers were contacted if there were any queries that could not be resolved by the coders. If necessary, the interviewer re-contacted respondents to resolve any issues.

Interviewers' progress was monitored on a weekly basis. The in-office deadline for fieldwork completion was approximately 8 weeks after the start of the first Travel Week for the quota month in question. For example, the cut off deadline for the January quotas was around 10th March. Quality checks were also made on selected interviewers on a rota basis and ten percent of addresses were back-checked<sup>2</sup>.

Post advance letters

Make contact

Placement interview

Reminder call/card

Travel Week starts

Mid week check call

Travel Week ends

Pick-up interview

Return work & transmit data

Figure 1-3 NTS fieldwork procedures

#### 1.3.5 Data file protection

The data were organised into levels; household, individuals, vehicles, long distance journeys made in the seven days before the placement interview or before the Travel Week which ever date was earliest (two records), days within the Travel Week, journeys made during the Travel Week, and the stages of these journeys. Lastly, NatCen provided DfT with PSU-level variables associated with each household but which were not collected directly from households. See Section 2.9 for a detailed description of PSU-level variables.

NatCen Social Research | National Travel Survey 2011

<sup>&</sup>lt;sup>2</sup> Back-checking involves contacting participating households by telephone to ensure that they were happy with the way that the interview was conducted.

# 1.4 Response

Only households classed as 'fully co-operating' are included in the response calculations. A national response rate of 61% was achieved in 2011. This is equivalent to an achieved sample rate (ASR) of 55%. The ASR includes those households classified as ineligible in the denominator.

<sup>3</sup> See Section 3.12 for a definition of 'fully co-operating' and for full response details.

#### 2 SAMPLE SELECTION

# 2.1 Sample size and structure

The sample was designed to provide a representative sample of households in Great Britain for each survey year. The NTS has an annual issued sample size of 15,048 addresses. The sample size has remained the same since 2002, when it was increased to provide annual estimates with a greater degree of precision. Previously, it had been necessary to combine three years' data for most analyses.

The NTS is based on a stratified two-stage random probability sample of private households in Great Britain. The sampling frame is the 'small user' Postcode Address File (PAF), a list of all addresses (delivery points) in the country. For practical reasons, the Scottish islands and the Isles of Scilly were excluded from the sampling frame. This excludes 2.2% of addresses in Scotland and 0.2% in Great Britain.

The sample was drawn firstly by selecting the Primary Sampling Units (PSUs), and then by selecting addresses within PSUs. The sample design employs postcode sectors as PSUs. There were 684 PSUs in 2011.

# 2.2 Quasi-panel design

Following a review of the NTS methodology<sup>4</sup>, it was decided that the NTS should introduce a quasi-panel design from 2002 onwards. According to this design, half the PSUs in a given year's sample are retained for the next year's sample and the other half are replaced. This has the effect of reducing the variance of estimates of year-on-year change. Hence 342 of the PSUs selected for the 2010 sample were retained for the 2011 sample, supplemented with 342 new PSUs. The PSUs carried over from the 2010 sample for inclusion in 2011 were excluded from the 2011 sample frame, so they could not appear twice in the sample. The dropped PSUs from 2010 were included in the sample frame.

Whilst the same PSU sectors might appear in different survey years, no single addresses were allowed to be included in three consecutive years. Each year, NatCen provided the sampling company with a list of the addresses selected for the previous three survey years. These addresses were excluded from the sampling frame before the addresses for 2011 were selected. This means respondents to the previous year's survey in the carried over PSUs could not be contacted again.

# 2.3 Selection of sample points

A list of all postcode sectors in Great Britain was generated, excluding those in the Scottish Islands and the Isles of Scilly. Sectors carried over from each year were also excluded. Sectors south of the Caledonian Canal with less than 500 delivery points and sectors north of the Caledonian Canal with less than 250 delivery points were grouped with an adjacent sector. Grouped sectors were then treated as one PSU. On average each PSU contained about 2,900 delivery points.

<sup>&</sup>lt;sup>4</sup> Elliott, D. (2000) ONS Quality Review of the National Travel Survey: Some Aspects of Design and Estimation Methods.

This list of postcode sectors in Great Britain was stratified using a regional variable, car ownership and population density. This was done in order to increase the precision of the sample and to ensure that the different strata in the population are correctly represented. Random samples of PSUs were then selected within each stratum.

In 2006, NatCen carried out a piece of analysis to examine whether the current set of NTS stratifiers is the most optimal available<sup>5</sup>. This concluded that the existing stratifiers should be retained.

The regional strata for Great Britain are based on the NUTS2 areas, grouped in a few cases where single areas are too small. NUTS or Nomenclature of Units for Territorial Statistics is a European-wide geographical classification developed by the European Office for Statistics (Eurostat). NUTS2 roughly relates to counties or groups of counties in England, and groups of unitary authorities or council areas in Scotland and Wales. The 40 regional strata for the survey are shown in Figure 2-1.

Within each region, postcode sectors were listed in increasing order of the proportion of households with no car (according to the 2001 Census). Cut-off points were then drawn approximately one third and two thirds (in terms of delivery points) down the ordered list, to create three roughly equal-sized bands. Within each of the 120 bands thus created (40x3), sectors were listed in order of population density (people per hectare). 342 postcode sectors were then systematically selected with probability proportional to delivery point count<sup>6</sup>. Differential sampling fractions were used in Inner London, Outer London and the rest of Great Britain in order to oversample London (see Section 2.4 for further details). These sectors were then added to the 342 sectors carried over from the previous year's survey to make the final sample of 684 sectors for each year.

Figure 2-1 NTS regional stratification variable

	England	GOR code
1	Inner London – East	7 Greater London
2	Inner London – West	7 Greater London
3	Outer London – East and North East	7 Greater London
4	Outer London – South	7 Greater London
5	Outer London West and North West	7 Greater London
6	Devon and Cornwall	9 South West
7	North Somerset, North East Somerset, Bath,	9 South West
	Somerset and Dorset	
8	Bristol, South Gloucestershire, Gloucestershire	9 South West
	and Wiltshire	
9	Oxfordshire, Buckinghamshire and Berkshire	8 South East
10	Hampshire and Isle of Wight	8 South East
11	Kent	8 South East
12	West Sussex and East Sussex	8 South East
13	Surrey	8 South East
14	Essex	6 Eastern
15	Cambridgeshire, Suffolk and Norfolk	6 Eastern
16	Hertfordshire and Bedfordshire	6 Eastern

<sup>&</sup>lt;sup>5</sup> For further details see Scholes, S, (2006), Choosing optimal stratifiers for the National Travel Survey on DfT's website

NatCen Social Research | National Travel Survey 2011

7

<sup>&</sup>lt;sup>6</sup> After expansion by the Multiple Occupancy Indicator (MOI) in Scotland (see Section 2.7).

	England	GOR code
17	Leicestershire, Lincolnshire and	4 East Midlands
	Northamptonshire	
18	Warwickshire and Hereford & Worcester	5 West Midlands
19	West Midlands	5 West Midlands
20	Shropshire and Staffordshire	5 West Midlands
21	Nottinghamshire and Derbyshire	4 East Midlands
22	Cheshire	2 North West and Merseyside
23	Merseyside	2 North West and Merseyside
24	Greater Manchester	2 North West and Merseyside
25	Lancashire and Cumbria	2 North West and Merseyside
26	South Yorkshire	3 Yorkshire and Humberside
27	West Yorkshire	3 Yorkshire and Humberside
28	North Yorkshire and Humberside	3 Yorkshire and Humberside
29	Cleveland, County Durham and Northumberland	1 North East
30	Tyne & Wear	1 North East
	Wales	GOR code
31	Anglesey, Gwynedd, Conwy, Denbighshire, Flintshire, Wrexham, Powys, Ceredigion	11 Wales
32	Carmarthenshire, Neath Port Talbot, Pembrokeshire, Swansea	11 Wales
33	Blaenau Gwent, Caerphilly, Monmouthshire, Newport, Torfaen	11 Wales
34	Bridgend, Cardiff, Merthyr Tydfil, Rhondda Cynon Taff, Vale of Glamorgan	11 Wales

Figure 2-2 NTS regional stratification variable (continued)

	Scotland	GOR code
35	Grampian, Highland, Argyll & Bute	12 Scotland
36	Tayside, Fife and Central	12 Scotland
37	Edinburgh, Lothians and Borders	12 Scotland
38	Glasgow and Dunbartonshire	12 Scotland
39	Lanarkshire, Renfrewshire and Inverclyde	12 Scotland
40	Ayrshire and Dumfries & Galloway	12 Scotland

# 2.4 Oversampling of London

Each year, London PSUs were oversampled. Response rates tend to be much lower in London compared with the rest of Great Britain, with rates being lowest in Inner London. The NTS oversamples Inner and Outer London with the aim of achieving responding sample sizes in London and elsewhere which are proportional to their population. Estimates of response rates were made in order to oversample Inner and Outer London; 49% for Inner London, 58% for Outer London and 67% for the rest of Great Britain. These estimates were based on NTS response rates from 1995-2000 plus our own experience of achieving full household co-operation in these areas. Of the 684 sectors in the sample, 56 were in Outer London and 44 in Inner London.

#### 2.5 Selection of addresses

Within each selected sector, 22 addresses were sampled systematically, giving a sample of 15,048 addresses (684 postcodes x 22).

About 24.7 million delivery points were available for selection in Great Britain as a whole, with about three million delivery points in Greater London. Consequently the probability of an address in Great Britain being selected for the 2011 NTS was one in 1,718; in Inner London this was one in 1,230 and in Outer London one in 1,424.

# 2.6 The GPS pilot sample

An exercise was carried out to pilot the use of GPS devices as a replacement for travel diaries on the NTS. This involved replacing diaries with GPS devices on a sub-set of the Quarter 1 sample.

The GPS pilot was carried out at a random sub-set of PSUs<sup>7</sup> that had been selected for the 2011 NTS sample and allocated for fieldwork in February or March. A total of 684 PSUs had been selected for the 2011 NTS sample of which 114 had been randomly allocated to February or March. Forty-one of these PSUs were selected at random for the GPS pilot and the remaining 73 retained as part of the 2011 NTS sample.

Twenty two addresses had been selected from each PSU, meaning 902 address in total were allocated to the GPS pilot and 1606 addresses were retained for the February and March 2011 NTS sample. The 2011 NTS sample therefore contained 14,146 addresses in total, compared with 15,048 in previous survey years.

Moving cases from the main NTS sample to the GPS pilot will have an impact on the efficiency of NTS survey estimates, since additional weights will be required to make the remaining sample seasonally representative (see Section 5). However, this impact is generally small; it is estimated that the additional weights will inflate standard errors by 1.4%.

#### 2.7 Allocation of PSUs

As travel patterns show a seasonal variation, equal numbers of PSUs were assigned to each quota month (57 PSUs per month). Furthermore, PSUs were allocated to quota months such that a nationally representative sample would be obtained for each quarter.

# 2.8 Selection of households at sampled addresses

At some addresses, interviewers may find that there is more than one dwelling unit, such as a house (no. 15) which has been split into two flats (15a and 15b). (A dwelling unit is a living space with its own front door – this can be either a street door or a door within a house or block of flats.) They may also encounter dwelling units with multiple resident households, for example there could be two families living as two separate households in one house. (A household is defined as one person or a group of people living in a dwelling unit, who either share a meal a day or share living accommodation.)

<sup>&</sup>lt;sup>7</sup> Rather than a random sub-set of addresses selected across all February and March PSUs. Splitting the sample at address level would have reduced the effects of clustering in both the remaining NTS sample and the GPS pilot sample, however, the practicalities of purchasing and distributing GPS devices meant it was necessary to select a sub-set of PSUs instead.

In England and Wales such addresses are not reliably identified on the PAF and will not be identified until the interviewer has visited the address. As a result households residing at addresses with multiple dwelling units and/or households will have had a lower chance of selection than others. While there are relatively few such addresses (one per cent), they account for a larger proportion of households, and these households tend to be rather different to others (poorer, younger, and smaller), so consequent biases may not be entirely trivial.

In contrast to England and Wales, the 'multiple occupancy indicator' (MOI) on PAF reliably identifies the number of households there are at each address in Scotland. Consequently the sampling frame for Scotland was expanded by MOI to give these extra households the same chance of being selected as households at single occupancy addresses.

Interviewers must select one household to approach to take part at each sampled address. Interviewers are instructed to first establish the number of dwelling units at each sampled address. If there are more than one, interviewers use a selection grid on the Address Record Form to select one. They then establish the number of households residing within the selected dwelling unit. Once again, if there are more than one, interviewers use a selection grid to make a random selection.

Corrective weighting is then used to remove any bias arising from the lower chance of selection among dwelling units and/or households residing at multi-household addresses.

Prior to 2009, the selection process at multi-household addresses was to list all households at the address and randomly select up to three in England and Wales, and only one in Scotland. This limitation on the number of extra households left some residual bias that was similarly removed using corrective weighting.

# 2.9 Ineligible (deadwood) addresses

The following types of address were classified as ineligible in 2011. (See also Section 3.12 Outcome Coding):

Houses not yet built or under construction.

Demolished or derelict buildings or buildings where the address has "disappeared" when 2 addresses were combined into one.

*Vacant/empty housing unit* - housing units known not to contain any resident household on the date of the 1st contact attempt.

Non-residential address - an address occupied solely by a business, school, government office or other organisation with no resident persons

Residential accommodation not used as the main residence of any of the residents. This is likely to apply to second homes/seasonal/vacation/temporary residences. These were excluded to avoid double counting - the households occupying the address had a chance of selection at their permanent address.

Communal establishment/institution - an address at which four or more unrelated people sleep; while they may or may not eat communally, the establishment must be run or managed by the owner or a person (or persons) employed for this purpose.

Address is residential and occupied by a private household(s), but does not contain any household eligible for the survey - it is very rare for a residential household not to be eligible for NTS interview, exceptions include 'Household of foreign diplomat or foreign serviceman living on a base', addresses which are not the 'Main residence' of any of the residents and addresses where there are no residents aged 16 or over.

Address out of sample - cases where interviewers were directed not to approach a particular address. This is very rare and usually only occurs where an address should not have been listed on the original sampling frame.

#### 2.10 PSU level variables

In addition to the information provided by members of the sampled households, the NTS also collects information measured at the PSU level (P-level). The value of a P-level variable applies to all households living within that PSU. The P-level is therefore the highest level at which the data may be analysed, coming just above the H (Household) level in the analysis hierarchy.

Figure 2-3 Description of P-level variables

Variable	Description	
P1	PSU identification number	
P2	Region (Scotland, Wales and nine Government office regions in England)	
P3	Blank field, not used	
P4	Blank field, not used	
P5_2001	Type of Area (urban/rural classification) constructed from a classification of	
	urban areas derived by ONS and DfT from the 2001 Census of Population.	
	Does not include South Yorkshire in metropolitan built-up area category.	
P5_SY	Type of Area (urban/rural classification) South Yorkshire included in	
	metropolitan built-up area category	
P6	PSU Population Density derived from 2001 Census figures on the number	
	of people living in private households per hectare	
P7	LA Population Density derived from 2001 Census figures on the number	
''	of people living in private households per hectare.	
P8-14	Concessionary fares This information is obtained by DfT via a	
	questionnaire sent to all local authorities	
P8	Availability of concessionary bus fares for pensioners	
P9	Eligibility for concessionary bus fare schemes for pensioners	
P10	Type of concession bus fare schemes for pensioners	
P11	Membership fee for concessionary bus fare schemes for pensioners	
P12	Times available for concessionary bus fare schemes for pensioners	
P13	Geographical area covered by the concessionary bus fare schemes	
	for pensioners	
P14	Blank field, not used	
P15	County of residence	
P16	Regional stratification prior to 2002 No longer in use	
P17	Regional stratification (from 2002)	
P18	County/ Unitary Authority codes	

# 3 FIELDWORK PROCEDURES AND RESPONSE RATE

#### 3.1 Introduction

The NTS is a continuous survey with fieldwork taking place throughout the year. In 2011, as in previous years, respondents were interviewed face-to-face using Computer-Assisted Personal Interviewing (CAPI), and recorded their travel details in a 7 day self-completion travel record.

Interviewers began fieldwork at the start of each month. The fieldwork involved making contact with households, conducting the placement interview, placing the Travel Diaries and conducting the pick up interview at the end of the Travel Week. Travel Week start dates were allocated within quota months, which ran from midmonth to mid-month. For example, the first Travel Week that interviewers could allocate for the June quota, started in mid-June. The CAPI data and NTS documents were returned to NatCen's Operations Department for in-house data input and editing.

The 2011 CAPI questionnaires were designed and implemented using the software system Blaise. A single Blaise instrument was used for the household, individual, vehicle and administrative sections of the questionnaire. A separate Diary Entry System (DES) was written in Visual Basic. Selected CAPI variables were extracted and loaded into the NatCen field management system from where they were referenced by the DES. This process provides contextual information from the CAPI interview for those people inputting and editing travel record data.

# 3.2 Interviewer briefings

Interviewers were briefed by the lead researchers during a series of two-day briefings. The briefings covered all aspects of the survey and included the completion of a dummy interview on interviewer laptops, as well as role-play exercises to practise doorstep technique and the placing and picking up of the travel records. Interviewers were also given a pre-briefing exercise. This involved completing their own travel record using their own journey details for a week, studying the definitions manual and completing a short test on this.

# 3.3 Questionnaire and document despatch to interviewers

Before the start of each quota month, the Operations Department made the sampled addresses and the questionnaire available to the interviewers for collection via a broadband connection<sup>8</sup>. The relevant NTS materials were despatched to the interviewers by post.

<sup>&</sup>lt;sup>8</sup> IN 2011, a very small fraction of interviewers still collect and return work via a dial-up connection

Any queries about transmission or other technical matters were dealt with by a helpline run from the Operations Department during working hours, and by a team of experienced interviewers working from home outside of working hours. Laptop maintenance was handled by a separate department within NatCen. The interviewers were also able to contact staff within the Operations Department who deal with the administration of fieldwork.

# 3.4 Contacting respondents

Interviewers were given **advance letters** to send to the selected addresses in advance of their first call (see Appendix C). A Welsh translation of the advance letter was used for addresses in Wales. The advance letter gave some general background to the survey and explained its importance, some of its uses and how the household had been selected. It also stated that each respondent would receive a **£5 gift voucher** if all household members completed every section of the survey. See Section 3.13 for more details on the £5 incentive payment for respondents.

The letter included a space for interviewers to write in their name so that respondents knew who would be calling and to make the letters more personal. The letters were sent in 'On Her Majesty's Service' envelopes and, from June 2004 onwards, a book of six first-class stamps was included with the advance letter as a gesture of goodwill to encourage respondents to take part.

Interviewers were notified of any refusals made direct to the Operations Department as a result of the advance letter. Interviewers were not required to visit these addresses and they did not count against interviewers' individual response rates. However, they were counted as non-response (office refusals) in calculating the overall response to the survey.

A few days after the advance letters had been sent, interviewers made contact with respondents by personal visit. Interviewers were required to make a minimum of 6 calls, up to a maximum of 9. These calls had to be at different times of day and on different days of the week. If there was still no contact, only then could an interviewer return a case as a 'non-contact'. The average number of calls made for each type of outcome for the 2009-2011 surveys is shown in Table 3-1.

Table 3.1 Mean number of calls, by outcome				
	2009	2010	2011	
Fully co-operating	5.2	5.3	5.2	
Partially co-operating	5.8	6.1	5.9	
Non-contact	8.7	8.7	9.0	
Refusal	4.8	5.0	4.9	
Other unproductive	4.1	4.5	4.4	
Unknown eligibility	7.4	6.7	7.3	
Ineligible	3.1	3.2	3.2	
Overall average	5.1	5.2	5.2	

Interviewers were also given a non-contact letter from November 2008 onwards, to post through the door of addresses where contact had still not been made after 6 or more calls (see Appendix D).

Interviewers had a **survey leaflet** to use on the doorstep (see Appendix E). This contained information about the reasons for carrying out the survey, how households were chosen, and selected findings from previous surveys. Interviewers could leave this with respondents who were not sure if they wanted to take part, and call back at a later date. They also left it if they made an appointment to come back and do the interview. Interviewers could also use **DfT Statistical Release Summary and Personal Travel Factsheets** to demonstrate to possible respondents the type of data collected by the NTS and how it was used. For any young children, a themed **fun pack** (which included games and pens) was provided for their amusement whilst adults completed the survey.

# 3.5 Confidentiality

Respondents were informed in the advance letter that their participation was voluntary and that any information they provided would remain confidential and would not be passed on to anyone outside NatCen in a form that could be used to identify them. Respondents were provided with a telephone number for Natcen's Operations Department that they could telephone if they had any queries. Any substantive queries or complaints were subsequently passed on to researchers to deal with.

#### 3.6 Allocation of Travel Weeks

Each household had to be allocated a Travel Week during which they kept their travel record and entered details into the **fuel and mileage chart**. Travel Week start dates were allocated within quota months, which ran from mid-month to mid-month. The travel recording periods for each month are shown in the figure below.

Figure 3-1 NTS 2011 quota mor	nth dates
-------------------------------	-----------

2011		
MONTH	From	То
January	12-Jan-11	11-Feb-11
February	12-Feb-11	13-Mar-11
March	14-Mar-11	12-Apr-11
April	13-Apr-11	12-May-11
May	13-May-11	12-Jun-11
June	13-Jun-11	13-Jul-11
July	14-Jul-11	13-Aug-11
August	14-Aug-11	12-Sep-11
September	13-Sep-11	12-Oct-11
October	13-Oct-11	12-Nov-11
November	13-Nov-11	12-Dec-11
December	13-Dec-11	11-Jan-12

It was important that the choice of Travel Week was not left to the discretion of the respondent or interviewer as this could lead to bias. To prevent bias, it was necessary to ensure that the Travel Weeks were evenly spread over the days of the week as well as the weeks of the quota month. The method for doing this was to give each

interviewer a **Travel Week Allocation Card** listing 22 Travel Week start dates for the month. These 22 dates were randomly selected from all the dates from mid-month to mid-month, thus giving each interviewer a slightly different set of 22 dates.

The interviewer had to allocate a start date to every address in their assignment, whether or not it was productive. They did this by allocating the first address at which they had a definite outcome (either a placement interview, deadwood, refusal or noncontact) to the first date available on the list, the next address to the second date and so on. In exceptional circumstances where interviewers could not contact a household in time to allocate any of the original Travel Weeks (such as a household being away on holiday), interviewers were able to request additional Travel Weeks during the week after the original travel recording period (the '5<sup>th</sup> week'). The Operations Department controlled use of these additional dates.

# 3.7 The placement interview

The first stage of interviewing consisted of the placement interview. This was conducted with all household members and consisted of three sections:

- The household questionnaire was asked of the Household Reference Person (HRP), which is the householder with the highest income, or their spouse or partner. In exceptional cases the household questionnaire can be asked of another responsible adult aged 16 or over.
- The individual questionnaire was asked of each household member, including children (although proxy information was collected for children under 11). A maximum of 10 people could be included. On the extremely rare occasions when interviewers encountered a household with more than 10 members, they were instructed to select the oldest 10 to take part in the interview, and to ensure that all vehicle owners were included.
- The vehicle questionnaire was asked of the main driver for each vehicle in the household. A maximum of 10 vehicles could be recorded.

It was not always possible to interview all household members in person and so proxy interviews were allowed for adults who were difficult to contact. The percentage who were interviewed face-to-face, by proxy and not interviewed in 2011 is shown in Table 3.2, alongside comparable figures for 2009 and 2010. Interviewers were instructed to interview those under 11 by proxy, which is why most interviews with children were proxy interviews. In 2011, 72 per cent of interviews with children aged under 11 were by proxy.

Table 3.2 Method of individual interview at placement			
	Aged <16	Aged 16+	Total
2011	%	%	%
Face-to-face	30	77	68
Proxy	69	23	32
Not interviewed	-	-	-
Base (individuals)	3,751	15,382	19,133
2010	%	%	%
Face-to-face	29	77	68
Proxy	70	22	32
Not interviewed	-	-	-
Base (individuals)	4,210	16,722	20,932
2009	%	%	%
Face-to-face	32	78	69
Proxy	68	22	31
Not interviewed	-	-	-
Base (individuals)	4,436	17,513	21,949

In the majority of cases, the placement interview took place before the start of the Travel Week. Table 3-3 shows the gap between the placement interview and the start of the Travel Week in 2009-2011 (see Section 3.12 for a definition of full and partial response). In 86 per cent of households, the placement interview was started and travel records placed before the Travel Week started. A further 8 per cent in 2011 were started on the first day of the Travel Week, 4 per cent were started on the second day and 2 per cent were started on the third day. Interviewers are instructed not to allocate travel weeks more than 2 days prior to the date of the placement interview hence very few placement interviews were started after this time.

Table 3.3 Timing of the placement interview in relation to the Travel Week			
	Full Response	Partial Response	Total
2011			
Placement interview was	%	%	%
8 or more days before start of Travel Week	34	38	35
1-7 days before start of Travel Week	52	48	51
on day 1 of Travel Week	8	8	8
on day 2 of Travel Week	4	3	4
on day 3 of Travel Week	2	3	2
after day 3 of the Travel Week	-	-	-
Base (households)	7741	749	8490
2010			
Placement interview was	%	%	%
8 or more days before start of Travel Week	34	29	33
1-7 days before start of Travel Week	47	51	48
on day 1 of Travel Week	9	10	9
on day 2 of Travel Week	6	5	6
on day 3 of Travel Week	4	4	4
after day 3 of the Travel Week	-	1	-
Base (households)	8,097	705	8,803
2009			
Placement interview was	%	%	%
8 or more days before start of Travel Week	36	36	36
1-7 days before start of Travel Week	51	49	51
on day 1 of Travel Week	7	9	8
on day 2 of Travel Week	3	4	4
on day 3 of Travel Week	2	2	2
after day 3 of the Travel Week	-	1	-
Base (households)	8,384	775	9,159

# 3.7.1 The 2011 NTS questionnaire

The topics covered by each section of the placement interview are shown in Figure 3.2. The electronic version of the 2011 NTS Technical Report is available on the DfT website.

For 2011, a small number of changes were made to the questionnaire including changes to the question on ethnicity. Other changes consisted of amendments to some existing questions. All changes to the questionnaire are shown in Appendix A.

Figure 3-2 Placement interview topics, 2011

HOUSEHOLD	INDIVIDUAL	VEHICLE
Household grid	Mobility difficulties	Registration no.
Accommodation	Walk of 20 minutes or more	Vehicle details
Tenure	Transport methods used	Parking
Length of residence	Use of bicycles	Company cars
Local transport services	Children as front/rear passengers	Mileage
Distances to amenities	Driving licences	SatNav
Children's travel to school	Reasons for not driving	
Household vehicles	Economic activity	
Shopping	Transport barriers to employment	
Satisfaction with local	Income	
transport services	Place of work	
	Home working	
	Difficulties travelling to work	
	Difficulties with shopping and other	
	journeys	
	Road accidents involving adults	
	Road accidents involving children	
	Season tickets	
	Long distance journeys	

From 2002, some questions had been designated to be 'rotated' such that they would be asked every other year. However, in 2006 questions on the frequency of use of bicycles, local bus and domestic air, which had previously been 'odd year' modular questions, were introduced on a permanent basis. In addition, a small number of 'even year' modular questions were deleted (questions on pavement conditions, cycle lane provision, availability of combined bus and rail ticket, and whether vehicles had been driven in Northern Ireland in the last 12 months).

For the 2009 survey, the questionnaire was reviewed by DfT and NatCen. This resulted in further changes to the rotated questions and the introduction of sub-sample questions. The previously rotated questions on frequency of use of certain modes of transport, accessibility of services, reliability and frequency of trains and buses were introduced on a permanent basis – with some being asked of a subgroup of the sample only. From 2009, all households were randomly assigned to two sub-groups. One group were asked about attitudes to local services and the other were asked about accessibility of services. The rotated questions agreed for the 2011 survey are listed in Figure 3.3. The questions asked of each subsample in 2011 are shown in Figure 3.4.

#### Figure 3-3 Rotated questions 2011

#### Module A (2010 and even years)

#### Mobility aids and special transport

Whether have wheelchair, scooter or walking stick

How often use wheelchair, scooter or walking stick

Awareness of types of special transport Use of types of special transport

#### Transport difficulties

Types of journeys with which have transport difficulties

Transport difficulties encountered on those journeys

#### Vehicle use outside GB

Whether vehicle has been driven outside GB in last 12 months

Estimated mileage outside GB Purpose of trip outside GB

#### Module B (2011 and odd years)

#### Children's travel to school

Whether children are accompanied to school Why children are accompanied to school How children travel home from school

#### Children's travel safety

Whether children are allowed to cross roads unaccompanied

Type of roads children are allowed to cross unaccompanied

Where children sit when travelling by car

#### Travel to work

Types of roads used to travel to work Whether driver or passenger when travelling to work

Whether gives anyone a lift to work Where car is parked at work

#### Figure 3-4 Subsample questions 2011

#### Subsample A

#### Rating of buses and trains

Rating of satisfaction with local buses Rating of reliability of local buses Rating of frequency of local buses Rating of satisfaction with local trains Rating of reliability of local trains Rating of frequency of local trains

#### Subsample B

#### Accessibility of services

Time on foot or by public transport (whichever is the quickest) to nearest:

- shopping centre
- shop selling groceries
- GP surgery
- hospital
- primary school
- secondary school
- school or college providing post GCSE courses for 16 to 19 year-olds
- chemist
- post office

#### 3.7.2 Harmonised questions

A number of harmonised questions are used in the NTS to allow users of the data to compare NTS data with those from other social surveys. These questions are documented in Figure 3-5.

Figure 3-5 Harmonised questions used in the 2011 NTS

Harmonised question	NTS question name	Year introduced
Sex	Sex	1998
Age	Agelf	1998
Date of birth	Birth	2000
Marital status	MarStatN	2009
Living arrangements	LiveWith	1999
Ownership of accommodation	Hhldr	2002
Joint Ownership	HiHNum	2002
Ethnic Group	EthGroup	2001
Length of residence	HLong	1998
Relationship to head of household	RelHoH	1998
Accommodation type	Accom	2000
House type	HseType	2000
Flat type	FltTyp	2000
Other accommodation	AccOth	2000
Housing tenure	Tenl	1998
Car ownership <sup>1</sup>	UseVcl <sup>1</sup>	1998
Vehicle type <sup>1</sup>	TypeVcl <sup>1</sup>	1998
Company car	PrivVcl	1998
In employment	Wrking	1998
Training scheme	SchemeET	1998
Away from work	JbAway	1998
Own business	OwnBus	1998
Relative business	RelBus	1998
Looking for work	Looked	1998
Starting work	StartJ	1998
Inactive	YinAct	1998
Industry	IndD	1998
Job title	OccT	1998
Job description	OccD	1998
Job status	Stat	1998
Paid employment	EverWk	1998
Date of leaving last job	DtJbl	1998
Supervising employees	SVise	2001
Supervision responsibilities	SViseDesc	2001
Organisation size	EmpNo	1998
Self-employed	Solo	1998
Number of employees	SENo	1998
Full or part time work	FtPtWk	1998
Long-term unemployed	HowLong	2004
Educational qualifications	EdAttn1	2005
Professional/vocational qualifications	EdAttn2	2005
Highest qualification	EdAttn3	2005
1 A slightly amended version of the harmonised	guestion was adopted on the M	TS from 2004 to improve

<sup>1</sup> A slightly amended version of the harmonised question was adopted on the NTS from 2004 to improve the classification of vehicles.

## 3.7.3 Placing the travel record and other documents

At the end of the placement interview, the interviewer placed:

- the seven day travel record (Appendix F),
- and the fuel and mileage chart (Appendix H).

#### The seven day travel record

Each individual in a household was issued with a seven day travel record, in which they were to record details of their travel activity. There are two versions, one for adults (respondents aged 16 and over) and one for children (the Young Person's travel record).

The travel record was redesigned for 2007 following an extensive development study. Full details of this study are available on the Department for Transport's website. 9

Each trip was recorded, and the respondent provided details of origin and destination, purpose, mode, distance travelled, time, number travelling in their party, vehicles used, tickets used and cost. In addition the adult version of the travel record asked respondents to detail any parking costs, road tolls or congestion charges paid when travelling by car, as well as indicating whether they were a passenger or driver. On day 7, the child travel record asked whether the respondent spent any time in the street (e.g. playing, talking with friends etc.). Previously, respondents were also asked to record the full postal address of origins and destinations on day 7; this was dropped from 2008.

Interviewers explained to respondents in detail how to complete the travel record. They generally did this by entering the details of some typical journeys made by the respondent in the blank example pages provided, often using the respondent's previous day's journeys. Some interviewers used the **NTS definitions manual** to help describe the level and type of details required.<sup>10</sup>

Simplified pocket size diaries or **memory joggers** (see Appendix G), into which respondents could briefly note down their journeys, were placed with respondents if the interviewer felt they would be helpful. Everyone received an **NTS pen** to aid travel record and other NTS document completion.

From September to December 2008, a slightly different design of travel record was trialled with half of the sample. The revised travel record had rows for seven journeys on Days 1 to 6, rather than six, and slightly revised text to remind respondents to include short trips and short walks on Day 7. This was done to examine the impact of these changes on trip reporting, following changes being observed in the diary data between 2006 and 2007. No significant effects were detected. From 2009 the revised travel record was used.

NatCen Social Research | National Travel Survey 2011

21

<sup>&</sup>lt;sup>9</sup> For further detail see McGee A, Gray M & Collins D (2006), NTS Travel Record Review Stage 1; and (McGee A, Gray M, Andrews F, Legard R, Wood N and Collins D (2006) NTS Travel Record Review Stage 2

<sup>&</sup>lt;sup>10</sup> All survey definitions are given in the NTS definitions manual, copies of which are available on request.

Figure 3-6 Seven Day Travel Diaries

Adult Diary (respondents aged 16 and over) (blue)  Day 1-6 Purpose of journey Purpose of journey Purpose of journey Time Left Time Arrived Origin - Where the journey started (From Village/ Town/ Local Area) Destination - Where the journey ended (To Village/ Town/ Local Area) Method of Travel (Car, bus, walking etc.) (Only walks that were more than one mile, or took more than 20 minutes are included) Distance (miles) Time travelling (in minutes) Number in party Which car/ motorcycle etc. used (if journey was made not by public transport, but by car/ motorcycle etc.)  Day 1-6 Day 1-6 Purpose of journey Time Left Time Arrived Origin - Where the journey started (From Village/ Town/ Local Area) Origin - Where the journey started (From Village/ Town/ Local Area) Destination - Where the journey ended (To Village/ Town/ Local Area) Method of Travel (Car, bus, walking etc.) (Only walks that were more than one mile, or took more than 20 minutes are included) Distance (miles) Time travelling (in minutes) Number in party Which car/ motorcycle etc. used (if journey was made not by public transport, but by car/ motorcycle etc.)  Driver or Passenger? (only if journey was made not by public transport, but by car/
Purpose of journey Time Left Time Arrived Time Arrived Origin - Where the journey started (From Village/ Town/ Local Area) Destination - Where the journey ended (To Village/ Town/ Local Area)  Method of Travel (Car, bus, walking etc.) (Only walks that were more than one mile, or took more than 20 minutes are included) Distance (miles) Time travelling (in minutes) Number in party Which car/ motorcycle etc. used (if journey was made not by public transport, but by car/ motorcycle etc.)  Purpose of journey Time Left Time Left Time Arrived Origin - Where the journey started (From Village/ Town/ Local Area) Destination - Where the journey ended (To Village/ Town/ Local Area)  Method of Travel (Car, bus, walking etc.) (Only walks that were more than one mile, or took more than 20 minutes are included) Distance (miles) Time travelling (in minutes) Number in party (split into adults and children) Which car/ motorcycle etc. used (if journey was made by car/ motorcycle etc.) Driver or Passenger? (only if journey was
Time Left Time Arrived Origin - Where the journey started (From Village/ Town/ Local Area) Destination - Where the journey ended (To Village/ Town/ Local Area) Method of Travel (Car, bus, walking etc.) (Only walks that were more than one mile, or took more than 20 minutes are included) Distance (miles) Time Left Time Left Time Arrived Origin - Where the journey started (From Village/ Town/ Local Area) Destination - Where the journey ended (To Village/ Town/ Local Area) Method of Travel (Car, bus, walking etc.) (Only walks that were more than one mile, or took more than 20 minutes are included) Distance (miles) Time travelling (in minutes) Number in party Which car/ motorcycle etc. used (if journey was made not by public transport, but by car/ motorcycle etc.) Driver or Passenger? (only if journey was
Time Arrived Origin - Where the journey started (From Village/ Town/ Local Area) Origin - Where the journey ended (To Village/ Town/ Local Area) Destination - Where the journey ended (To Village/ Town/ Local Area)  Method of Travel (Car, bus, walking etc.) (Only walks that were more than one mile, or took more than 20 minutes are included)  Distance (miles) Time travelling (in minutes)  Number in party Which car/ motorcycle etc. used (if journey was made not by public transport, but by car/ motorcycle etc.)  Driver or Passenger? (only if journey was  Time travelling (in minutes)  Time Arrived Origin - Where the journey started (From Village/ Town/ Local Area)  Destination - Where the journey started (From Village/ Town/ Local Area)  Method of Travel (Car, bus, walking etc.) (Only walks that were more than one mile, or took more than 20 minutes are included)  Distance (miles)  Time travelling (in minutes)  Number in party (split into adults and children)  Which car/ motorcycle etc. used (if journey was made by car/ motorcycle etc.)  Driver or Passenger? (only if journey was
Origin - Where the journey started (From Village/ Town/ Local Area)  Destination - Where the journey ended (To Village/ Town/ Local Area)  Method of Travel (Car, bus, walking etc.) (Only walks that were more than one mile, or took more than 20 minutes are included)  Distance (miles)  Time travelling (in minutes)  Number in party  Which car/ motorcycle etc. used (if journey was made not by public transport, but by car/ motorcycle etc.)  Origin - Where the journey started (From Village/ Town/ Local Area)  Destination - Where the journey started (From Village/ Town/ Local Area)  Destination - Where the journey ended (To Village/ Town/ Local Area)  Method of Travel (Car, bus, walking etc.) (Only walks that were more than one mile, or took more than 20 minutes are included)  Distance (miles)  Time travelling (in minutes)  Number in party (split into adults and children)  Which car/ motorcycle etc. used (if journey was made by car/ motorcycle etc.)  Driver or Passenger? (only if journey was
Village/ Town/ Local Area)  Destination - Where the journey ended (To Village/ Town/ Local Area)  Method of Travel (Car, bus, walking etc.) (Only walks that were more than one mile, or took more than 20 minutes are included)  Distance (miles)  Time travelling (in minutes)  Number in party  Which car/ motorcycle etc. used (if journey was made not by public transport, but by car/ motorcycle etc.)  Village/ Town/ Local Area)  Destination - Where the journey ended (To Village/ Town/ Local Area)  Method of Travel (Car, bus, walking etc.) (Only walks that were more than one mile, or took more than 20 minutes are included)  Distance (miles)  Time travelling (in minutes)  Number in party (split into adults and children)  Which car/ motorcycle etc. used (if journey was made by car/ motorcycle etc.)  Driver or Passenger? (only if journey was
Destination - Where the journey ended (To Village/ Town/ Local Area)  Method of Travel (Car, bus, walking etc.) (Only walks that were more than one mile, or took more than 20 minutes are included)  Distance (miles)  Time travelling (in minutes)  Number in party  Which car/ motorcycle etc. used (if journey was made not by public transport, but by car/ motorcycle etc.)  Distance (To Village/ Town/ Local Area)  Method of Travel (Car, bus, walking etc.) (Only walks that were more than one mile, or took more than 20 minutes are included)  Distance (miles)  Time travelling (in minutes)  Number in party (split into adults and children)  Which car/ motorcycle etc. used (if journey was made by car/ motorcycle etc.)  Driver or Passenger? (only if journey was
Village/ Town/ Local Area)  Method of Travel (Car, bus, walking etc.) (Only walks that were more than one mile, or took more than 20 minutes are included)  Distance (miles)  Time travelling (in minutes)  Number in party  Which car/ motorcycle etc. used (if journey was made not by public transport, but by car/ motorcycle etc.)  Diver or Passenger? (only if journey was made not by public transport, but by car/ motorcycle etc.)  Village/ Town/ Local Area)  Method of Travel (Car, bus, walking etc.) (Only walks that were more than one mile, or took more than 20 minutes are included)  Distance (miles)  Time travelling (in minutes)  Number in party (split into adults and children)  Which car/ motorcycle etc. used (if journey was made by car/ motorcycle etc.)
Method of Travel (Car, bus, walking etc.) (Only walks that were more than one mile, or took more than 20 minutes are included)  Distance (miles)  Time travelling (in minutes)  Number in party  Which car/ motorcycle etc. used (if journey was made not by public transport, but by car/ motorcycle etc.)  Distance (miles)  Time travelling (in minutes)  Number in party (split into adults and children)  Which car/ motorcycle etc. used (if journey was made by car/ motorcycle etc.)  Driver or Passenger? (only if journey was
walks that were more than one mile, or took more than 20 minutes are included)  Distance (miles)  Time travelling (in minutes)  Number in party  Which car/ motorcycle etc. used (if journey was made not by public transport, but by car/ motorcycle etc.)  Driver or Passenger? (only if journey was
more than 20 minutes are included)  Distance (miles)  Time travelling (in minutes)  Number in party  Which car/ motorcycle etc. used (if journey was made not by public transport, but by car/ motorcycle etc.)  Driver or Passenger? (only if journey was
Distance (miles)  Time travelling (in minutes)  Number in party  Which car/ motorcycle etc. used (if journey was made not by public transport, but by car/ motorcycle etc.)  Driver or Passenger? (only if journey was
Time travelling (in minutes)  Number in party  Which car/ motorcycle etc. used (if journey was made not by public transport, but by car/ motorcycle etc.)  Driver or Passenger? (only if journey was
Number in party  Which car/ motorcycle etc. used (if journey was made not by public transport, but by car/ motorcycle etc.)  Driver or Passenger? (only if journey was  Number in party (split into adults and children)  Which car/ motorcycle etc. used (if journey was made by car/ motorcycle etc.)
Which car/ motorcycle etc. used (if journey was made not by public transport, but by car/ motorcycle etc.)  Driver or Passenger? (only if journey was
was made not by public transport, but by car/ was made by car/ motorcycle etc.)  motorcycle etc. )  Driver or Passenger? (only if journey was
motorcycle etc. )  Driver or Passenger? (only if journey was
Driver or Passenger? (only if journey was
made not by public transport, but by car/
motorcycle etc.)
How much paid for parking (only if journey
was made by car/ motorcycle etc.)
How much paid for road tolls/congestion
charges (only if journey was made by car/
motorcycle etc.)  Ticket Type (Single/ return/ travel card etc.)  Ticket Type (Single/ return/ travel card etc.)
(only if journey made by public transport)
Number of boardings (the number of trains/ buses etc. used to reach journey destination)  Number of boardings (the number of trains/ buses etc. used to reach journey destination)
(only if journey made by public transport)  buses etc. used to reach journey destination) (only if journey made by public transport)
How much was share of taxi (if journey made  How much was share of taxi (if journey made
by taxi) how much was share of taxi (ii journey made by taxi) by taxi)
Day 7 additional information requested  Day 7 additional information requested
All walks over 50 yards (including those less  All walks over 50 yards (including those less
than one mile, or twenty minutes in length)  than one mile, or twenty minutes in length)
Any time spent in the street not classified as a
journey (e.g. playing with friends,
skateboarding, riding bikes etc.)

#### The long distance journeys

The NTS also collects details about any long distance journeys, defined as trips of 50 miles or more made within Great Britain. In 2006, the period for which respondents were asked about long distance journeys was changed from three weeks to one week (in addition to the travel week). This change was made in order to decrease the burden on respondents and increase the reliability of the data<sup>11</sup>.

The week for which respondents were asked about long distance journeys was normally the seven days preceding the placement interview. In cases where the

<sup>&</sup>lt;sup>11</sup> In previous years, a long distance journey card was left behind to be filled in by respondents, and which was collected at the pick-up interview. Removing the need to leave this card behind means that the data can be entered straight into the CAPI, and so allowing potential queries to be resolved when respondents are actually present.

placement interview was conducted part way through the travel week, the seven days were instead taken to be the week preceding the start of the travel week.

Long Distance Journeys that took place during the Travel Week were covered in the travel record. In total, a maximum of 40 long distance journeys could be recorded during the interview.

#### The fuel and mileage chart

In addition to the diaries, a fuel and mileage chart was placed at the end of the placement interview for each household vehicle. The driver was encouraged to keep this chart in their vehicle. The chart required the driver to record the fuel gauge and milometer readings at the start and end of the Travel Week. The amount and cost of fuel put into the vehicle during the Travel Week was also recorded. See Appendix H for a copy of the **Fuel and Mileage chart.** 

#### 3.7.4 Length of the placement call

The average length of the placement call (that is, the placement interview plus the time taken to place and explain the various documents) was 50.8 minutes in 2011. The time it takes to do a placement interview varied according to household size (see Table 3-4).

Table 3.4 Mean length of placement call (mins) by household size in 2011						
Number of people	Mean length	Base	Mean length	Base	Mean length	Base
1	35.6	2,481	38.1	2,430	38.1	2,359
2	48.5	3,389	50.9	3,258	52.1	3,113
3	54.2	1,428	57.0	1,358	56.0	1,338
4	58.0	1,217	61.6	1,156	60.7	1,137
5	61.4	422	65.5	430	64.4	367
6	61.7	159	69.9	103	67.7	130
7	72.1	41	63.9	42	74.3	30
8	74.4	14	89.1	14	69.6	9
9	94.4	5	95.8	6	64.0	4
10	62.3	3	66.8	6	65.7	3
All	48.1	9,159	50.8	8,803	50.8	8,490

#### 3.8 The reminder call

Once the travel record had been placed, the next stage was to remind the household to start recording their journeys on the date allocated to them. Interviewers did this either by sending a **reminder card**, or by making a **reminder phone call** one or two days before the start of the Travel Week. See Table 3-5 for details of reminder calls and the sending of reminder cards in 2011.

Table 3.5 Proportion of productive households where a reminder was conducted

	Fully co- operating	Partially co- operating	Total
	%	%	%
2011			
Reminder phone call	55	39	54
Reminder card sent	13	12	13
No reminder card or phone call	32	48	33
Base (households)	7741	749	8,490
2010			
Reminder phone call	52	39	51
Reminder card sent	14	13	14
No reminder card or phone call	34	48	35
Base (households)	8,097	705	8,803
2009			
Reminder phone call	54	42	53
Reminder card sent	13	9	12
No reminder card or phone call	34	49	35
Base (households)	8,384	775	9,159

Reminder phone calls were generally short, lasting 3.1 minutes on average in 2011 (in line with 3.1 minutes in 2010 and 3.1 minutes in 2009). Interviewers were instructed to make the call when they were particularly concerned about the household's commitment to filling in their Travel Diaries, or when there was a gap of several days between the placement call and the Travel Week.

## 3.9 The mid-week check call

Interviewers also had the option of conducting a call half-way through the Travel Week, in order to encourage and help respondents with any difficulties they might be having filling out their Travel Diaries. This could be either a phone call or a personal visit and was at the interviewer's discretion, although they were strongly encouraged to conduct a face-to-face check for elderly participants. The proportion and type of mid-week checking calls conducted are shown in Table 3-6 below.

The proportion of households where a mid-week check was conducted was 77 per cent in 2011, compared with 80 per cent in 2010 and 74 per cent in 2009.

Table 3.6 Proportion of productive households where a mid-week check conducted Fully co-**Partially** Total operating COoperating % % % 2011 Mid week check conducted by phone 48 32 46 Mid week check conducted in person 32 21 31 No mid week check 47 20 23 Base (households) 7741 749 8.490 2010 Mid week check conducted by phone 51 36 50 Mid week check conducted in person 31 22 30 No mid week check 18 41 20 Base (households) 8,097 705 8,803 Mid week check conducted by phone 48 34 47 Mid week check conducted in person 28 19 27 No mid week check 24 47 26 Base (households) 8.384 775 9.159

As shown above, in 2011, the majority of fully productive households received a midweek check, either by phone or face-to-face. Partially co-operating households were less likely to receive one; this is likely to be because interviewers would not conduct a check for those who refused the travel record directly after the placement interview. The mid-week check call lasted 4.7 minutes on average in 2011 (compared with 4.6 minutes in 2010 and 4.6 minutes in 2009).

# 3.10 The pick-up call

At the end of the Travel Week, the interviewer called at the household (generally within a few days) to pick up and check the Travel Diaries and to carry out another much shorter interview, known as the **pick-up interview**. The topics covered by this interview are shown below:

Figure 3-7 Pick-up interview topics

HOUSEHOLD	INDIVIDUAL	VEHICLE
New vehicles acquired since placement	New driving licences acquired since placement	Fuel gauge details
Disposal of vehicles recorded at placement	New season tickets acquired since placement	Mileage details
	Time in street (if aged<16)	

At pick-up, the Fuel and Mileage chart was collected and the details transferred into the CAPI questionnaire either during the interview or later on by the interviewer at home.

If all household members had completed a travel record and the placement questionnaire was complete, the household was also issued with a **promissory note** (see Appendix I) which informed them of the number of £5 gift vouchers they would receive. These vouchers would then be sent to them by the Operations Department.

The pick-up interview could be done either on the laptop, or using a paper questionnaire which was transferred into the Blaise questionnaire by the interviewer afterwards or by the operations team when paperwork was returned to the office.<sup>12</sup>

On average, the pick-up call (including the interview and checking the travel records) lasted 16.4 minutes for fully productive households, in 2011. This call was made within six days of the end of the Travel Week.

The mean length of the pick up interview reported here is calculated using the amount of time entered by the interviewer into the CAPI program. Although the length of pick up is also calculated within the CAPI programme, this is not a reliable source as the pick-up interview is sometimes conducted on paper with the interviewer entering the information into the program at home. In previous technical reports, the pick up length has not been calculated in a consistent manner. The pick up interview lengths shown in the table below replace those in previous NTS technical reports and are based on the interviewer reported length.

Table 3.7 Mean length of pick up interview in minutes, from 2002 to 2011			
Year	Fully co-operating	Fully and Partially co- operating	
2011	16.4	16.3	
2010	16.0	15.9	
2009	16.4	16.2	
2008	16.2	16.0	
2007	16.6	16.4	
2006	16.3	16.1	
2005	18.6	18.5	
2004	19.0	18.7	
2003	18.6	16.3	
2002	18.4	18.0	

## 3.11 Gazetteer

A new placename gazetteer was introduced in 2007<sup>13</sup>. The new gazetteer holds a much more complete list of locations in Great Britain which is based on 1km grid references.

26

<sup>&</sup>lt;sup>12</sup> A paper version of the pick-up questionnaire was introduced in 2002 to enable interviewers do the pick-up interview on the doorstep where respondents were unwilling to let them into the property again.

<sup>13</sup> The gazatteer is used to code the least of the least

<sup>&</sup>lt;sup>13</sup> The gazetteer is used to code the location of where respondents work and the origin and destination of any long distance journeys during the CAPI interview. It is also used to code the location of journeys made in the travel record using the Diary Entry System.

During the interview and the data checking stage, the CAPI and Diary Entry System uses the gazetteer's grid references to calculate reasonably precise distances between each named location using checks based on Euclidean (i.e. straight line) distances. For trips of 15 miles or over, respondents' estimates of distance are flagged for checking if they are not between 0.75 and 1.75 of the crow fly miles; discrepancies in distance estimates are not flagged where respondent and crow fly miles are both below 15 miles. (Up to 2006, when the previous gazetteer was used, distance checks were based on minimum and maximum distances for a journey within a county or between any pair of counties. These checks were therefore less sensitive than the current checks).

# 3.12 Outcome coding

Interviewers were required to assign an outcome code to every address in their assignment. The range of possible fieldwork outcomes is shown in Figure 3.7.

The fully and partially co-operating codes (11-13 and 21-23) were automatically computed by the CAPI questionnaire. (These fieldwork outcome codes are different to the participation categories that are used for the purposes of the weighting.) For a household to be classed as fully co-operating, the placement interview had to be fully completed and filled in Travel Diaries had to be collected for all household members. To be classed as fully completed, the placement interview needed the household section, all individual interviews (whether in person or by proxy), and at least one vehicle section (if applicable) to be completed.

Figure 3-8 NTS outcome codes

Outcome	Code
FULLY CO-OPERATING	
Fully productive: All desired respondent(s) in person	11
Fully productive: Partly by desired respondent(s), partly by proxy	12
Fully productive: By proxy	13
PARTIALLY CO-OPERATING	
Partial productive: Desired respondent(s)	24
Partial productive: Partly by desired respondent(s), partly by proxy	25
Partial productive: By proxy	26
NON-CONTACT	
No contact with anyone at address	31
Contact made at address, but not with member of selected household / responsible adult	32
Contact made at selected household but not with any responsible member	33
REFUSAL	
Office refusal	41
Contact made but information refused about number of HHs or DUs	42
Refusal at introduction/before interview / proxy refusal	43
Refusal during interview	44
Broken appointment – no recontact	45
OTHER UNPRODUCTIVE	
Illness at home during survey period	51
Absence from home/in hospital all survey period	52
Physical or mental incapacity	53
Language difficulties	54
OFFICE APPROVAL ONLY - Lost productive	55
Interview completed but respondent requested deletion	56
OFFICE APPROVAL ONLY - Other unproductive	59
UNKOWN ELIGIBILTY	
OFFICE APPROVAL ONLY - Not attempted	61

Outcome	Code
OFFICE APPROVAL ONLY – Inaccessible	62
OFFICE APPROVAL ONLY - Unable to locate address	63
Unknown whether address contains residential housing – no contact made	64
Residential address – unknown whether occupied by eligible household – no contact	65
Other unknown eligibility	69
INELIGIBLE/DEADWOOD	
Not yet built/under construction	71
Demolished/derelict	72
Vacant/empty	73
Non-residential address e.g. business, school, office factory etc.	74
Address occupied, no resident household e.g. holiday or weekend home	75
Communal Establishment/Institution (no private dwellings)	76
Residential, but no eligible respondent (e.g. no-one aged 16 and over)	77
OFFICE USE ONLY - Address out of sample	78
Other ineligible	79
Unknown whether address contains residential housing – info refused	81
Contact made but not with someone who could confirm whether occupied/residential	82
Residential address, unknown whether occupied by eligible hholds/persons – info refused	83
Unable to confirm eligibility due to language difficulties	85
Other unknown eligibility	89

The household was coded as partially co-operating if any of the following applied:

- The household section of the placement questionnaire was not completed
- Anyone was coded as 'not available' for the individual section
- No vehicle questionnaire sections were complete (if applicable)
- Travel records were not collected for all household members at pick-up
- Any of the travel records were incomplete (e.g. missing days)

# 3.13 The £5 gift voucher incentive

In 2002 an experiment to test the effect of offering incentives to NTS sample members was conducted from the beginning of the July 2002 quota until the end of the December 2002 quota<sup>14</sup>. This experiment found that offering an incentive did significantly increase the likelihood of gaining full household co-operation. At the end of 2002, it was decided that the incentive payment would be offered as a part of the NTS survey for 2003 onwards.

Interviewers gave each household a signed **promissory note** if all household members had completed the placement interview and completed a travel record. These notes promised the delivery (by post) of £5 vouchers by the Operations Department. Interviewers then sent their copy of the promissory note to the Operations Department. On receipt of the signed promissory notes, the Travel Diaries were inspected, and high street vouchers were sent to the household if the documents met the specified criteria of completeness.

# The 2009 Incentive Experiment

Following a period of lower than usual response rates during 2008, an incentive experiment was conducted on NTS using the sample issued in May to October 2009. The purpose of this incentive experiment was to review the impact of higher value

NatCen Social Research | National Travel Survey 2011

<sup>&</sup>lt;sup>14</sup> See section 3.12 in the 2002 NTS Technical report, and Stratford et al. (2003), Incentives experiment report both on DfT's website

incentives and different incentive structures on response, potential non-response bias and data quality.

Two alternatives incentive structures were tested alongside the current incentive structure:

- An unconditional £5 voucher with advance letter plus £10 voucher per person if the household is fully productive.
- An unconditional £5 voucher with advance letter plus £5 voucher after completion of CAPI interview, plus £5 voucher per person if the household is fully productive.

Neither of the higher value incentive structures trialled in this experiment achieved a significantly higher response rate than the pre-existing incentive structure. There was also little difference between the incentive options in terms of the composition of the achieved sample or the quality of the data collected. In light of these findings, no changes to the incentives structure were recommended.

# 3.14 Response rates

The tables below show the national response rates for 2011, as well as the Inner and Outer London and National (excluding London) response rates for the same periods. The overall response rate in 2011 was 61% but this was lower in Inner London (53%) and Outer London (55%), and higher in the rest of the country (62%).

Table 3.8 NTS National response rates in 2011			
	Achieved Sa	ample Rate	Standard Response Rate
	Number	%	%
Set sample	14146		
Ineligible/deadwood	1440	10	
Unknown eligibility	120	1	
Eligible households <sup>15</sup>	12694		100
Fully co-operating	7741	55	61
Partially co-operating	749	5	6
Refusal to co-operate			
and other unproductive	3429	24	28
Non-contact	667	5	5

Table 3.9 NTS Inner London response rates in 2011			
	Achieved Sample Rate Standard Response Rate		
	Number	%	%
Set sample	902		
Ineligible/deadwood	148	16	
Unknown eligibility	21	2	
Eligible households	750		100
Fully co-operating	395	44	53
Partially co-operating	40	4	5
Refusal to co-operate			
and other unproductive	218	24	31
Non-contact	80	9	11

<sup>&</sup>lt;sup>15</sup> The number of eligible households is estimated by assuming that the proportion eligible among those of 'unknown eligibility' is the same as the proportion known to be eligible among the rest of the sample.

NatCen Social Research | National Travel Survey 2011

29

Table 3.10 NTS Outer London response rates in 2011			
	Achieved Sample Rate Standard Response Rate		
	Number	%	%
Set sample	1144		
Ineligible/deadwood	120	10	
Unknown eligibility	18	2	
Eligible households	1022		100
Fully co-operating	564	49	55
Partially co-operating	73	6	7
Refusal to co-operate			
and other unproductive	301	26	31
Non-contact	68	6	7

Table 3.11 NTS National excluding London response rates in 2011			
	Achieved 9	Sample Rate	Standard Response Rate
	Number	%	%
Set sample	12100		
Ineligible/deadwood	1172	10	
Unknown eligibility	81	1	
Eligible households	10920		100
Fully co-operating	6782	56	62
Partially co-operating	636	5	6
Refusal to co-operate			
and other unproductive	2910	24	27
Non-contact	519	4	5

As mentioned in Section 2.4, the NTS oversamples Inner and Outer London with the aim of achieving responding sample sizes that reflect the regional distribution without the need for corrective weighting. The degree of oversampling in 2011 was based on estimates of differences in response rates between Inner London, Outer London and the rest of Great Britain.

From 2006 onwards, weights were introduced in order to correct for non-response (see Section 5 for a detailed description of the weighting). Data back to 1995 have been weighted retrospectively.

# 3.15 Back-checking and quality control

Like all NatCen projects in the field, the NTS was backchecked to ensure that interviewers were working to the standards to which they were trained and in accordance with the specific project requirements on which they were briefed.

A minimum of 10% of the total productive interviews were backchecked, the majority (usually 90%) by telephone but where this was not possible (usually 10%) by letter. If the responses received indicated significant deviations from the standards set, a supervisor was asked to revisit the address/addresses concerned personally. Backchecking was carried out usually within 2 weeks, and always within 4 weeks, of the interview date.

A percentage of ineligible (out of scope) addresses were also checked by letter to check the residential status of the sampled address. Of the 11 interviewers selected per month, a maximum of 4 deadwood addresses per interviewer were checked.

All interviewers working on the NTS are also subject to twice yearly supervisions (one of which is a review supervision) to confirm that they are working to the highest standards.

# 4 DATA PROCESSING

# 4.1 Diary coding and entry

After collection and brief checking by interviewers, the seven day Travel Diaries were returned to NatCen's Operations Department where they were entered into the Diary Entry System (DES) by a team of editors. Before data was entered the editors checked each diary thoroughly to ensure that sufficient information was supplied (e.g. that place names were detailed enough and that all return trips were recorded). If data was missing or there were inconsistencies, the interviewer was contacted by phone. The coding of data items such as journey purpose, origin and destination, method of travel, ticket type etc. took place as the data were entered into the system.

The DES is a supplementary system to the National Travel Survey. It is used for the entry and validation of data entered by respondents into their Travel Diaries. The data entered are stored in a SQL server database 'NTS\_Diary'. The software was developed using Visual Basic version 5. Basic details of diaries received by the office are recorded using the Diary Receipt program, which is also used to record a batch number.

Once recorded as 'received' into the office, travel record data were entered using the DES program. This also has a number of subsidiary screens for displaying relevant information to assist data entry, and to enter further data specific to day 7 only. A screen to create journey details as a repeat or a duplicate of another journey is also provided.

An export facility, which was developed using the software Quantum, then transforms all the travel record data entered for a wave into text files. Following the export of the data, the text files were processed outside the DES. An edit checking program was run on the files to do a comprehensive set of consistency checks, with a report being produced. The DES was used to rectify any validation errors reported and the data reexported. When the data had been cleaned they were delivered to the survey's sponsors, the DfT.

# 4.2 Editing the travel record data

Two extensive sets of checks were run on the travel record data. First, certain checks were applied in the DES as the travel record data were entered. These checks were put in place in order to catch keying errors and implausible or impossible data combinations. The editor either dealt with these errors immediately or, if they could not resolve them, they referred them to an experienced supervisor.

Once the data were entered and coded, a second set of checks was run on the data. These checks looked for inconsistencies with the CAPI data (for example, a household with no car saying they used their own car for a journey). The CAPI data were checked and, if appropriate, either these or the travel record data were altered.

# 4.3 Geocoding of address data

Up to 2001, the only information recorded on Travel Diaries about the origin and destination of journeys was the name of the town, village or local area. However, in

2002 and for subsequent survey years up to and including 2007, respondents were required to provide more details. For day 7 only, respondents were asked the full address (including the postcode if they knew it) for the origin and destination of their journeys.

This assignment of a postcode to the origin and destination of journeys was to enable further analysis of the NTS data, as it allows other coding to be applied including ward, urban/rural classification and National Transport Model (NTM) code. However, the decision was made to drop the collection of this data in 2008 in the interests of reducing respondent burden.

# 4.4 Coding and editing the CAPI questionnaire data

# 4.4.1 Examining notes

If a query or problem arose during the interview, interviewers could use a function within the Blaise CAPI programme to open a 'memo' to record it. At the Operations Department, these notes were printed on paper factsheets for each household, and one of the tasks of the CAPI coders was to examine them and see whether any action needed to be taken as a result of the message.

# 4.4.2 Back-coding other answers

The next task of the CAPI coders was to examine cases where a respondent had given an 'other answer' to some of the pre-coded questions. During an interview, if none of the pre-codes was felt to apply to a particular question, the response would be recorded verbatim by the interviewer. All such answers were examined by coders and back-coded to one of the existing codes if applicable.

# 4.4.3 SOC & SIC coding

The occupation and industry of respondents aged 16 and over was coded using the Standard Occupational Classification (SOC2010) from 2011 and Standard Industrial Classifications (SIC2007) from 2010. The National Statistics Socio-economic Classification (NS-SEC) was derived from SOC2000 and employment status, and was used as a social class measure. Details of the classifications are set out in Figures 4.1-4.3.

Figure 4-1 Standard Occupational Classification 2010 (SOC 2010)

Description	Code
Corporate managers and directors	11
Other managers and proprietors	12
Science, research, engineering and technology professionals	21
Health professionals	22
Teaching and educational professionals	23
Business, media and public service professionals	24
Science, engineering and technology asociate professionals	31
Health and social care associate professionals	32
Protective service occupations	33
Culture, media and sports occupations	34
Business and public service associate professionals	35
Administrative occupations	41
Secretarial and related occupations	42

Description	Code
Skilled agricultural and related trades	51
Skilled metal, electrical and electriconic trades	52
Skilled construction and building trades	53
Textiles, printing and other skilled trades	54
Caring personal service occupations	61
Leisure, travel and other personal service occupations	62
Sales occupations	71
Customer service occupations	72
Process, plant and machine operatives	81
Transport and mobile machine drivers and operatives	82
Elementary trades and related occupations	91
Elementary administration and service occupations	92

Figure 4-2 Standard Industrial Classification 2007 (SIC2007)

Description	Code
Agriculture, forestry & Fishing	A
Mining & quarrying	В
Manufacturing	С
Electricity, gas, steam and air conditioning supply	D
Water supply; sewerage, waste management and remediation activities	E
Construction	F
Wholesale & retail trade; repair of motor vehicles & motorcycles	G
Accommodation and food service activities	Н
Transport and storage	I
Information and communication	J
Financial and insurance activities	K
Real estate activities	L
Professional, scientific and technical activities	M
Administrative and support service activities	N
Public administration & defence; compulsory social security	0
Education	Р
Human health & social work activities	Q
Arts, entertainment and recreation	R
Other service activities	S
Activities of households as employers; undifferentiated goods and services	Т
producing activities of households for own use	
Activities of extra-territorial organisations & bodies	U

Figure 4-3 National Statistics Socio-economic Classification (NS-SEC) Analytic Classes

Description	Code
Large employers and higher managerial occupations	1.1
Higher professional occupations	1.2
Lower managerial & professional occupations	2
Intermediate occupations	3
Small employer & own account workers	4
Lower supervisory & technical occupations	5
Semi-routine occupations	6
Routine occupations	7

# 4.4.4 Registration number checking

Since 2002, respondents to the NTS have been asked to give the registration number of all household vehicles. The reason for this is that the more technical information about a vehicle (for example, type of fuel used, engine size, and taxation class) can be gained through the DVLA database of vehicles, rather than having to ask respondents directly. It was felt that information gained in this way would be more accurate and would mean a shorter interview. If the respondent refused to give the registration number, then questions about engine size etc. were asked directly in the interview.

On the whole, respondents were willing to give their registration number – they were collected for 83 per cent of vehicles in 2011. However, checking by DfT showed that around 9 per cent of these were invalid numbers. Either they did not match any number on the DVLA database, or if there was a match, the vehicle make and model details on the database for that registration number were different from the details that the respondent had provided.

The reason for this was investigated by re-contacting the respondents and confirming the registration number with them. Errors by interviewers accounted for some of the inaccuracy, for example transposition of digits and confusion of similar-sounding letters. In other cases, the respondent had not remembered the registration number accurately.

In 2011, in 23 per cent of cases with an unrecognised registration number, the respondent confirmed that the registration number was actually correct. Often these were new vehicles and it seems likely that the DVLA database extract used by DfT did not yet include their details (since the DVLA database extract is updated quarterly). The registration numbers were rerun at the end of the survey year to collect details for those vehicles which were not included on the earlier DVLA data extracts. In addition, each month, members of the operations team attempted to re-contact all those respondents where the registration number appeared inaccurate. They succeeded in getting a new registration number in 58 per cent of cases in 2011.

# 4.4.5 Vehicle coding

Each year, for each vehicle, the length of the vehicle and the size of the fuel tank are coded. Unfortunately, neither of these details are available from the vehicle logbook or the information held by DVLA. Instead, within the vehicle section of the Blaise questionnaire, a database containing information obtained from car manufacturers or motoring magazines about the vehicle length and fuel tank size for different makes and models was used to code this information. This is referred to as the car-coding frame. And because car manufacturers sometimes vary the size of fuel tank fitted to a particular model depending on the year it was manufactured, the coding frame was broken down by year of manufacture.

The fuel tank size was automatically assigned for most vehicles using the car-coding frame. However, if the vehicle's make and model was not listed in this database, respondents were asked to provide this information. Where the respondent could not provide this, editors were required to look up the information if possible (using industry magazines and information available online).

# 4.4.6 Distance checks and area coding

From 2002 to 2006, inter-county distance checks were done between origins and destinations recorded in the travel diary and for long distance journeys recorded in the

Individual interview. For each place name coded the associated county was read in from a look up file. These checks which had been developed by DfT, were flagged to interviewers during the editing stage at NatCen.

From 2007 onwards a fuller gazetteer of place names was introduced. The new gazetteer has grid references associated with each place name so the crude county level distance checks were replaced by checks based on Euclidean (i.e. straight line) distances.

If a distance between two places seemed implausible, coders were instructed to check the distance by using an atlas or web-based distance estimator (such as the RAC site). If they were able to estimate a more plausible distance (and there were no notes from interviewers explaining that, for example, the respondent took a detour), then they altered the distance.

Sometimes, it was not the distance that was incorrect but the origin or destination that had been incorrectly coded, for example when two or more towns share the same name in parts of the country. In these instances, editors referred to the long distance journey record or checked with interviewers, and corrected the coding as appropriate.

Where the place visited was not listed on the gazetteer used in the CAPI questionnaire, they were instructed to code it to the nearest place listed that was within the same local authority.

# 4.4.7 Data conversion

The data were organised into levels: households, individuals (two records), vehicles, long distance journeys made in the seven days before the placement interview or the Travel Week, which ever date was the earliest (two records), days within the Travel Week, journeys made during the Travel Week, and the stages of these journeys (see Figure 4-4). Data was delivered in CSV format at 10 different levels. The following table shows the data levels and the CSV files supplied at each level

Figure 4-4 NTS CSV data files, 2011

CSV data file(s) supplied	Data	Level
PSU	PSU level variables	PSU (primary sampling unit)
HHOLD	Variables provided for productive HHs only	Household
HH	Variables provided for all identified HHs	Household
VEHICLE	Vehicles	Vehicle
PER1	Individuals	Individual
PER2	To remain within the file size limit for CSV files	
PER3	the PERSON variables are split between four	
PER4	files for data supply	
TICKET	Tickets	Ticket
LDJ	Long Distance Journeys	LDJ
DAY	Days	Day
JOURNEY	Journeys	Journey
STAGE	Stages	Stage

The missing value scheme is uniform throughout and employs two minus values:

- -10 Used as a placeholder for questions which are no longer asked in the survey
- Signifies 'not applicable', i.e. when data are expected to be absent because filter conditions that apply are not met. ('Off route' in Blaise). This is 'DNA' in the database.
- -8 signifies 'non response' for whatever reason when filter conditions are met.
   The distinct values in Blaise for 'don't know' and 'refused' are thus combined into a single missing value. This is 'NA' in the database.

SPSS data sets at each level including all variables were also supplied to DfT.

# 5 WEIGHTING

# 5.1 Introduction

Following a recommendation in the 2000 National Statistics Quality Review of the NTS, a strategy for weighting the NTS data to reduce the effect of non-response bias was developed using NTS data for 2002. The weighting methodology was published in 2005, together with a report showing comparisons between weighted and unweighted data for 2002. The methodology was subsequently revised slightly and applied to data back to 1995. The revised methodology, together with a report comparing weighted and unweighted trend data for 1995 to 2004 were published in 2006. These reports are available from DfT. As well as adjusting for non-response bias, the weighting strategy also adjusts for the drop-off in the number of trips recorded by respondents during the course of the travel week.

# 5.2 The interview sample weights

The interview sample weights were developed to be used for analyses of all participating households with completed individual interviews for all household members (either in person or by proxy), regardless of the amount of travel diary information collected. We refer to this sample as the 'interview sample'. In 2011, the number of households included in the interview sample was 8,461 and the number of individuals and vehicles covered were 19,988 and 10,169 respectively.

The approach for generating weights for the interview sample was to:

- Generate the weights (w<sub>1</sub>) for the selection of addresses for the GPS pilot and the selection of the dwelling unit and/or household at the sampled address (if sampling was required) (Section 2.8).
- Produce weights for household-level non-participation (w<sub>2</sub>) (Section 5.2.2).
- Select the participating households.
- Generate weights for the exclusion of participating household at which not every individual completed the interview (w<sub>3</sub>) (Section 5.2.3).
- Select the interview sample households.
- Compute the composite weights for selection and participation with the interview survey, w<sub>5</sub> = w<sub>1</sub> x w<sub>2</sub> x w<sub>3</sub>.
- Generate calibration weights (w<sub>6</sub>) which adjust the household/individuals in the interview sample to known household population estimates for age/sex and region, using the final composite weights (w<sub>5</sub>) as initial estimates (Section 5.2.4).
- The calibration weights (w<sub>6</sub>) were then the final weights for households, individuals and vehicles in the interview sample.
- Selection weights for multiple dwelling units and households

# 5.2.1 Selection weights for the GPS pilot, multiple dwelling units and households

For the NTS 2011, an experiment was carried out on a sub-sample of the selected addresses in February and March. These addresses were removed from the analyses, and so, unless a correction weight was applied, these two months would be under-represented in the survey estimates. Therefore, a selection weight was calculated that was equal to the number of addresses originally selected in each month, divided by the number that were **not** selected for the experiment (and hence would not be removed from the analyses).

At addresses at which more than one dwelling unit or household is identified, there is a defined procedure for selecting the dwelling units and households to be included (see Section 2.6).

Most addresses consist of a single dwelling unit and for these no selection is required. For the relatively few addresses (<1%) that contain more than one dwelling unit, interviewers list the dwelling units identified (on the ARF) and randomly sample one of them. This selection needs to be corrected by applying an appropriate selection weight, otherwise dwelling units at split address would be under-represented in the final sample. The dwelling unit weight ( $w_{DU}$ ) was calculated to be equal to the number of dwelling units identified at the address.

In Scotland, the weighting is slightly different as the Multiple Occupancy Indicator (MOI) listed in the PAF is used when sampling the addresses; the MOI being an estimate of the number of dwelling units at an address. A weight need only be applied when the number of dwelling units identified by the interview is different to the MOI, in which case the dwelling unit weight is calculated as:

$$W_{DU} = \underline{number of dwelling unit identified}$$
  
 $MOI$ 

An adjustment also needs to be made for addresses/dwelling units that contain more than one household. Again, where more than one household is identified, the interviewer lists the households and samples one at random. A household selection weight ( $w_{HH}$ ) is calculated as the number of households identified at the address/dwelling unit.

The dwelling unit and household weight are then combined ( $w_1 = w_{DU} x w_{HH}$ ) to give the composite household/dwelling unit selection weight.

# 5.2.2 Weighting for household participation

The aim of the household participation weights is to attempt to reduce bias caused by systematic differences between the households that participated (i.e. for which a household interview was obtained) in the NTS and those that did not. To generate the non-response weights, a logistic regression model was fitted with whether or not an eligible household participated as the outcome measure and terms associated with household participation as the covariates. From this model, the predicted propensity to participate was estimated for each household. The weights for household participation (w<sub>2</sub>) were calculated as the reciprocal of these propensities.

The models for household participation is shown in Appendix L – items in the model were: GOR, ACORN group, area type (urban/rural measure) and the month that the

address was issued for the NTS (this is to allow for seasonal bias). This model was developed based on analysis of the NTS 2002 (see Pickering *et al.*, 2006).

# 5.2.3 Weighting for the removal of households with missing individual interviews

The aim of these weights is to reduce the bias from the removal of households that did not have a completed individual interview for all households members. The proportion of households that did not have a complete individual interview for all households members was small. Therefore it was decided to base the weights solely on the size of household, the main predictor of complete household participation. To generate the weights, a logistic regression model was fitted which included the size of the household as the only covariate (see Appendix M). The weights (w<sub>3</sub>) were again calculated as the reciprocal of the propensities (for having complete individual interviews for all household members) estimated from this model.

# 5.2.4 Calibration weighting

The final stage of the weighting procedure for the interview sample was to adjust the weights using calibration weighting (Deville & Sarndal, 1992). Calibration weighting adjusts the weights so that characteristics of the weighted achieved sample match population estimates. This reduces (but does not completely remove) any residual non-response bias and (less so) any impact of sampling and coverage error.

One of the advantages of calibration weighting is that it generates household-level weights that are actually based on the characteristics of the household members. A second advantage of calibration weighting is that the household-level weight produced can also be applied for analyses of household members (i.e. at the individual level).

For NTS 2011, we adjusted the composite (household-level) weight from the previous stages ( $w_5$ ) so that the distribution for groups defined by age and sex and GOR matched 2011 mid-year population estimates of household residents (see Appendix N). The population estimates used were based on census data in England and Wales, and General Register Office for Scotland (GROS) data in Scotland, with an adjustment to estimate household residents only. This was done in Stata.

# 5.3 Fully responding sample weights

Weights were also produced for the analyses of the fully responding (co-operating) sample (see Section 3.12). In the NTS 2011, 8,490 households were defined as fully co-operating, with completed individual interviews and travel diaries for 18,069 household members and 9,222 vehicle questionnaires.

The approach for generating weights for the fully responding sample was to:

- Generate the weights (w<sub>1</sub>) for the selection of addresses for the GPS pilot and the selection of the dwelling unit / household at the sampled address (if sampling was required) (Section ).
- Produce weights for household-level non-participation (w<sub>2</sub>) (Section 5.2.2).
- Select the participating households.

40

<sup>&</sup>lt;sup>16</sup> Note that because interviews for the participating single-person households were completed for all household members, these were assigned a weight of 1 and excluded from the logistic regression model.

- Generate weights for the exclusion of participating household at which not every individual completed the interview (w<sub>3</sub>) (Section 5.2.3).
- Select the interview sample households.
- Generate weights for the removal of households which did not fully respond (w<sub>4</sub>). (Section 5.3.1)
- Select the fully responding sample.
- Compute the composite weights for selection and being fully productive,
  - $W_5 = W_1 X W_2 X W_3 X W_4.$
- Generate calibration weights (w<sub>6</sub>) which adjust the household/individuals in the fully responding sample to known household population estimates for age/sex and region and other characteristics from the NTS interview sample, using the final composite weights (w<sub>5</sub>) as initial estimates (Section 5.3.2).
- The calibration weights (w<sub>6</sub>) were then the final weights for households, individuals and vehicles in the fully responding sample.

# 5.3.1 Weighting for the removal of households which did not fully respond

The aim of these weights is to reduce the bias from the removal of households that did not fully respond. Of the 8,461 interview sample households in NTS 2011, 749 (8.8%) would be excluded from the analyses of the fully responding households (i.e. 7,741 were defined as fully responding).

A non-response model was fitted with whether a household in the interview sample fully responded as the response variable and pre-determined measures, identified from analysis of the NTS 2002 (see Pickering *et al.*, 2006), as covariates. Measures included in the model were: GOR, tenure, number of adults, number of children, any married couples, any cohabiting couples, frequency of buses, frequency of trains, use of a vehicle, age category of youngest household member, ethnic groups of household members and month that address was issued (to control for any seasonal effects). (See Appendix O).

The weights (w<sub>4</sub>) were calculated as the reciprocal of the propensity to fully respond estimated from this model.

# 5.3.2 Calibration weighting

The final stage of the weighting procedure was to adjust the weights using calibration weighting in Stata (see Section 5.2.4). Rather than calibrating to just GOR and age/sex, the fully responding sample was also adjusted so that the weighted fully responding sample matched the weighted interview sample for a range of characteristics: number of vehicles owned by the household; area type (urban/rural measure); holding a driving licence; and household composition. (See Appendix P.)

This technique, know as calibration weighting for two-phase sampling (Hidiroglou *et al*, 2000), not only improved the precision of estimates from the fully responding sample, but also ensured the consistency of the distributions for the key sub-groups that are used for analyses of the NTS data between the interview and fully responding samples.

# 5.4 Weighting the travel data

# 5.4.1 The travel diary

Table 5.1 shows the average number of journeys recorded for each day of the travel diary (excluding short walks which were only collected on the seventh day). This indicates that there was a gradual reduction in the (weighted) number of journeys recorded throughout the travel diary week from an average of 2.21 per person on the first day to 1.99 on the seventh – a fall of about 10%. In order to reduce any biases from the under-reporting of journeys during the course of the travel diary week, appropriate weights were produced.

Table 5.1 Average number of journeys recorded on each day of the travel diary			
	Average number of journeys:		
	Weighted	Unweighted	
Day of travel diary:	2.21	2.22	
2 <sup>nd</sup> day	2.14	2.15	
3 <sup>rd</sup> day	2.12	2.12	
4 <sup>th</sup> day	2.07	2.08	
5 <sup>th</sup> day	2.04	2.05	
6 <sup>th</sup> day	2.02	2.03	
7 <sup>th</sup> day	1.99	2.00	
Base: Individuals	18,339	18,069	

The strategy to reduce the bias from drop-off in reporting in the travel diary was to generate weights so that the weighted total number of journeys made on a particular day of the travel diary always equalled the number reported for the first day of the travel diary. This was done separately for each journey purpose, because the rate of drop-off varied by journey purpose (see Table 5.2) - for example, the number of journeys reported for shopping fell from 0.43 to 0.36 over the seven days, whereas for holidays the number of journeys remained fairly constant. This approach assumes that the reporting on the first day of the travel diary is the most accurate and that the drop-off on the following days of the travel diary is only a result of under-reporting.

There were a couple of special cases for the weighting. First, because the number of journeys reported for business and holidays remained constant through the diary week for all years of the NTS (1995 to 2011), the weights were set to 1 for the whole week for these journey purposes. Second, the weights for journeys made at the weekend for education and escort education, which are relatively rare, were also set to 1.

Table 5.2 Average number of journeys recorded on each day of the travel diary by purpose of journey Average number of journeys: Commuting **Business** Education Escort Shopping Other Social Holiday **Education** Day of travel diary: 1<sup>st</sup> day 0.08 0.09 0.43 0.38 0.12 0.45 0.51 0.16 2<sup>nd</sup> day 0.37 0.41 0.44 0.16 0.07 0.12 0.08 0.50 3<sup>rd</sup> day 0.36 80.0 0.11 80.0 0.40 0.42 0.51 0.16 4<sup>th</sup> day 0.37 0.50 0.16 0.35 0.08 0.11 0.07 0.42 5<sup>th</sup> day 0.34 0.08 0.11 0.08 0.37 0.41 0.49 0.16 6<sup>th</sup> day 0.35 0.08 0.11 0.08 0.36 0.42 0.48 0.16 7<sup>th</sup> day 0.34 0.07 0.11 80.0 0.36 0.38 0.46 0.17 Bases (individuals): Weiahted 18.339 Unweighted 18,069

# 5.4.2 Short walks

In the NTS, short walks are only recorded on the seventh day of the travel diary. Analyses of short walks are not carried out at the individual level, only aggregated information is produced; therefore, the fact that the information on short walks is collected on different days for different people should average out for the aggregated estimates produced, assuming that the information collected is distributed approximately evenly over the seven days of the week. However, in reality this is not actually the case.

Table 5.3 shows the distribution of the days on which the information on short walks was collected (weighted by the fully responding weights). To balance the analyses over the days of the week, weights were generated that adjusted the amount of information on short walks collected on each day to be equal to the weighted mean (2,620). These adjustments and the resulting weights are shown in the last two columns of Table 5.3.

Table 5.3 Weighting for short walks					
Day of the week	Information collected	Percentage	Adjustment	Weight	
Sunday	2,460	13.4	1.065	7.455	
Monday	2,558	13.9	1.024	7.170	
Tuesday	2,926	16.0	0.895	6.267	
Wednesday	2,768	15.1	0.946	6.625	
Thursday	2,624	14.3	0.999	6.990	
Friday	2,519	13.7	1.040	7.282	
Saturday	2,485	13.6	1.054	7.380	
Bases (individuals):					
Total (weighted)	18,339				
Total (unweighted)	18,069				

# 5.4.3 Long distance travel records

Information about all journeys is collected in the travel diary week. In addition, in order to obtain additional information about long distance journeys (LDJs), defined as journeys of 50 miles or more within Great Britain, the NTS collects information on long distance journeys made in the one week period prior to the travel diary week (see Section 3.7). However, the number of LDJs reported in that week (4,758) was lower than then number reported in the travel diary (6,711). As the information collected in the travel diary was likely to be more accurate, the LDJ records were weighted so that the number of LDJs reported on each day equalled the average number (for a day) reported in the travel diary (see Table 5.4). This was done separately for the following categories of journey length: 50 to 75 miles; 75 to 100 miles; and 100 miles or more. (Revised weights using this methodology have also been calculated for LDJ data from NTS 2006. Prior to this, the weighting did not take journey length into account.)

Table 5.4 Number of long distance journeys made during the travel week				
	Long distance jou	rneys reported:	Weight	
	Travel Diary	LDJs		
Journeys: 50 to 7	5 miles			
4 St Jan	410	105	2.20	
1 <sup>st</sup> day 2 <sup>nd</sup> day	419	185	2.29	
2 day	402	283	1.50	
3 <sup>rd</sup> day	423	273	1.55	
4 <sup>th</sup> day	429	340	1.25	
5 <sup>th</sup> day	417	329	1.29	
6 <sup>th</sup> day	493	243	1.74	
7 <sup>th</sup> day	384	275	1.54	
Average	424			
Journeys: 75 to 1	00 miles			
1 <sup>st</sup> day	207	73	2.61	
2 <sup>nd</sup> day	180	134	1.43	
3 <sup>rd</sup> day	161	152	1.26	
4 <sup>th</sup> day	200	126	1.53	
5 <sup>th</sup> day	214	140	1.37	
6 <sup>th</sup> day	205	141	1.36	
7 <sup>th</sup> day	176	78	2.46	
Average	192			
Journeys: 100 mi	les or more			
1 <sup>st</sup> day	355	242	1.419	
2 <sup>nd</sup> day	349	334	1.028	
3 <sup>rd</sup> day	307	299	1.147	
4 <sup>th</sup> day				
5 <sup>th</sup> day	330	292	1.175	
6 <sup>th</sup> dov	365	348	0.986	
6 <sup>th</sup> day	347	243	1.414	
7 <sup>th</sup> day	350	227	1.512	
Average	343			

# 6 Glossary

## **Boarding**

A boarding is when someone changes from one vehicle to another of the same type, using the same ticket. (If a new ticket is required this would be a new stage of the trip.)

### **Escort trip**

An escort trip is a trip made for the purpose of accompanying someone else.

## **Excluded trips: leisure pursuits**

Yachting and other water/air trips are excluded, where they are made for the pleasure of going out in a boat or plane rather than to get somewhere.

### **Excluded trips: off the public highway**

Travel off the public highway (e.g. in private gardens, across open country, on private land) is excluded. Hence if someone were to drive their car on dirt tracks, cycle offroad or walk across fields, data about the off-road parts of their journey are not collected.

### Excluded trips: some travel in the course of work

NTS focuses on personal travel. Therefore some journeys made in the course of work are excluded as they are commercial travel:

- trips made specifically to deliver/collect goods in the course of work are excluded
- trips made by professional drivers or crew in the course of their work (e.g. buses, ambulances, cranes, refuse vehicles etc) are excluded
- walking and cycling trips made in the course of work by employees who are paid to walk or cycle (e.g. postmen, policemen) are excluded
- trips made by taxi drivers are excluded if they are paid or charge a fare for making a trip
- trips made by professional driving instructors whilst teaching or driving their vehicles in the course of their work are excluded

#### Long distance journeys

A long distance journey is a trip of 50 miles or more in one direction and with a single main purpose.

#### Non-escort trip

A *non-escort* trip is a trip made by someone on their own behalf, rather than *escort* purposes (trips people make in order to accompany someone else).

## **Public highway**

The public highway is defined as roads and footpaths that are "metalled" (i.e. tarmac or paved) and have unrestricted access.

### **Purpose**

Trips are coded according to the main reason why they were made. Each trip is assigned two codes reflecting the "purpose to" (i.e. the reason the respondent went to somewhere) and the "purpose from" (i.e. the reason the respondent was at the place where they are travelling from). The overall purpose of a trip is normally taken to be the activity at the destination, unless that destination is 'home' in which case the purpose is defined by the origin of the trip. The classification of trips to 'work' is also dependent on the origin of the trip.

Trips codes used are as follows:

Code	Non-escort Purposes	
01	Home	To go home
02	Work	To go to main place of work
03	In course of work	Travel in the course of work
04	Education	To go to school/college etc
05	Food/grocery shopping	To go food or grocery shopping
06	All other types of shopping	To do non-food shopping
07	Personal business: medical	For personal medical reasons
08	Other personal business	For personal non-medical reasons
09	Eat or drink: alone or at work	To eat or drink alone or related to work
10	Eat or drink: all other occasions	To eat or drink – all other occasions
11	Visit friends/relatives at home	To visit friends or relatives at their home
12	Other social	To go out for other social reasons
13	Entertainment/public social activities	For entertainment or public/community activity
14	Sport (participate)	To take part in sport
15	Holiday base	To go to a holiday base
16	Day trip/just walk	To go out for a day trip or just for a walk
17	Other non-escort	To go out for some other non-escort reason
Code	Escort Purposes	
18	Escort home (not own)	To take someone to their home
19	Escort work	To take someone to their main place of work
20	Escort in course of work	To accompany someone travelling in the course of their work
21	Education	To take someone to school/college etc
22	Escort shopping/personal business	To take someone shopping or to carry out personal business (medical or otherwise)
23	Other escort	To escort someone for some other reason

# **Round trips**

Round trips are split into two separate journeys, one outward and one return. The destination of the outward journey is recorded as the midpoint of the round trip.

### Series of calls

In order to reduce the burden on respondents, travel involving a number of stops for the <u>same main purpose</u> and using the <u>same form of transport</u> can be treated as one continuous series of calls from the first such call to the last one unless there is a significant break at any stop. <u>Only shopping and travel in the course of work are treated in this way</u>.

### **Short walk**

A short walk is a walk of less than one mile. Very short walks (of less than 50 yards) are always excluded. On the first six days of the travel record only walks of one mile or

more are recorded. For the final travel day (Day 7), details of all walks which are 50 yards or more are recorded.

# Stage (of trip)

A trip can also consist of a number of stages. A new stage is defined when there is a change in the form of transport or when there is a change of vehicle requiring a separate ticket.

# Trip

A trip (or journey) is a one-way course of travel from one place to another with a single main purpose.

# Appendix A. Questionnaire Documentation 2011

### **Introduction to Questionnaire Documentation**

Questionnaire changes for the 2011 survey year are shown in Table A.1 below. The full text of the questionnaire is presented after this table. Interviewer instructions are given in capitals and question names are in bold. For changes that occurred in the 2002 to 2011 survey years, the user should refer to the tables at the end of the questionnaire and the Technical Reports for those years for full details of the changes.

# Introduction to Questionnaire Documentation: Block routing

The NTS questionnaire comprises several distinct sections; the household questionnaire, individual questionnaire, the vehicle questionnaire, pick-up questionnaire and the Admin block. In the Blaise programme used to create the CAPI, the whole programme is created out of blocks that tend to hold related questions on a particular topic or theme. In the questionnaire documentation below, the block name is given in a text box at the beginning of each block of questions.

Where a block of questions is asked of a subset of the full sample, the relevant routing, known as the block routing, is also shown in the text box. If any questions within the block apply to a narrower subset, additional routing instructions are given before the individual question. If no routing is noted in the text box, assume there is no overall routing which applies to the whole block.

Please note that no block routing is provided for the Admin block or the Diary Entry System. Also note that the block routing is not exhaustive as there are other blocks contained within the NTS programme that do not contain any questions (and so they are not listed).

Within each text box below, the specific question block and its module name within Blaise (the CAPI software) are displayed, separated by a forward slash. Below this sub-block names are displayed and finally the rules governing each block. For example:

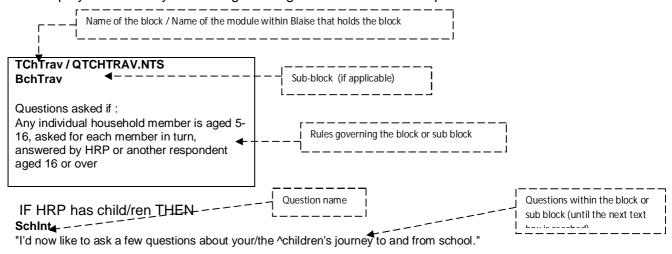


Table A.1 All changes made in 2011

Question	Summary	Details of change	Changed	Notes	
Household Qu	uestionnaire				
Demographics: BHComp/ QTHCOMP.INC					
EthGroup	Ethnic Group	Answer categories changed, textfills added for England, Scotland and Wales  EthGroup SHOW CARD {If Scotland} 1s {If Wales} 1w {If England} 1e	2011		
		To which of these ethnic groups do you consider you belong? Please choose from this card  1. {If Scotland} Scottish/English/Welsh/ Northern Irish/British {If Wales} Welsh/English/Scottish/ Northern Irish/British {If England} English/Welsh/Scottish/			
		<ul> <li>{If England} English/Welsh/Scottish/ Northern Irish/British</li> <li>2. Irish</li> <li>3. Gypsy or Irish Traveller</li> <li>4. Any Other White background (Please describe)</li> <li>5. White and Black Caribbean</li> <li>6. White and Black African</li> <li>7. White and Asian</li> <li>8. Any other Mixed / multiple ethnic background (Please describe)</li> <li>9. Indian</li> <li>10. Pakistani</li> <li>11. Bangladeshi</li> <li>12. Chinese</li> <li>13. Any other Asian background</li> <li>14. African</li> <li>15. Caribbean</li> <li>16. Any other Black / African / Caribbean background (Please describe)</li> <li>17. Arab</li> <li>18. Any other ethnic group (Please</li> </ul>			
A consideration		describe)  The order of the countries listed at category 1 will vary by country of sampled address.			
Accessibility of	Services: BAmenity/QAmenity.	IINC			
Delvisit	Whether visited shop first	Answer category added  4. Not applicable to item	2011		
Attitudes to Lo	l cal Services: BAttitud / QATTITI				
Pavement	Rating of local pavements	Routing changed to ask all	2011		

Question	Summary	Details of change	Changed	Notes
Cyclane	Rating of local cycle lanes	Routing changed to ask all	2011	
		Question wording and interviewer note changed	2011	
		How would you rate the provision of cycle lanes/ cycle paths locally?		
		INTERVIEWER: 'LOCALLY' REFERS TO WITHIN 5 MILES OF THE RESPONDENT'S HOME.		
Individual Qu	uestionnaire			
Disabilities th	at affect travel: BDisab / QTDisab	o.INC		
SpecUs	Whether use special transport	Answer category added 11. (None of these)	2011	
		Interviewer instruction deleted	2011	
XSpecUs	Other special transport used	Interviewer instruction changed	2011	
		Please specify other answer. TEXT SHOULD BE NO MORE THAN 60 CHARACTERS		
Bicycle use: E	BCycle/ QTCycle.INC			
Bicycle	How often uses a bike	Answer category 7 'Less than That or never' removed	2011	
Working at ho	ome: BWkHome / QTWkHome.IN	C		
OftHome	How often work at home	Interviewer note changed "INTERVIEWER: WE ARE INTERESTED IN WHETHER THE RESPONDENT IS WORKING AT HOME INSTEAD OF GOING TO THEIR (USUAL) PLACE OF WORK. DO NOT INCLUDE IF ADDITIONAL TO NORMAL WORKING HOURS (E.G. ADDITIONAL WORK AT HOME IN EVENINGS OR WEEKEND), DO NOT INCLUDE SELF-EMPLOYED PEOPLE (E.G. PLUMBERS) DOING ADMINISTRATIVE PAPERWORK. DO NOT INCLUDE PEOPLE WHO WORK AT HOME FOR PART OF THE DAY AND GO TO THEIR (USUAL) PLACE OF WORK FOR PART."	2011	
Ease/Difficulty	y of travelling to work: BWkDiff / 0			
CarSeas	How easy to travel to work a different way other than car	Question wording and interviewer instruction changed Suppose for some reason you could no longer use a car/van/motorbike/scooter/moped for travelling to or from work. How easy or difficult would it be to make this journey	2011	

Question	Summary	Details of change	Changed	Notes
		some other way? Please take your answer from this card.  INTERVIEWER NOTE: THE QUESTION REFERS TO ANY PRIVATE MOTOR VEHICLE. IT IS AIMING TO FIND OUT HOW EASY IT WOULD BE FOR THE RESPONDENT TO USE OTHER FORMS OF TRANSPORT. IF THE RESPONDENT SAYS THAT IT WOULD BE IMPOSSIBLE CODE 'VERY DIFFICULT'.		
Shopping: BS	ShDiff / QTShDiff.INC			
ShpEas	How easy it would be to shop without car	Question wording changed and interviewer note added	2011	
		Suppose for some reason you could no longer use a [car/van/motorbike/scooter/moped] for the main food shopping, how easy or difficult do you think it would be to make this journey some other way?  Please take your answer from this card. INTERVIEWER NOTE: IF THE RESPONDENT SAYS THAT IT WOULD BE IMPOSSIBLE CODE 'VERY DIFFICULT'.		
Transport Diff	ficulties: BDemTr / QTDemTr.INC			
OthDifN	Transport difficulties with journeys	Change to allow for up to 7 answers to be recorded	2011	
Road Accider	nts - Adults: BAccid / QAccid.INC			
Injury3	Whether injured in road accident in last 3 years	Interviewer instruction changed INTERVIEWER ONLY INCLUDE	2011	
	accident in last 5 years	INCIDENTS WHERE THE RESPONDENT WAS DIRECTLY INVOLVED - DO NOT INCLUDE INCIDENTS WHERE THE RESPONDENT WAS ONLY A WITNESS. INCIDENTS WHILE RIDING A HORSE SHOULD BE INCLUDED, EVEN IF NO OTHER PARTY WAS INVOLVED. INCIDENTS THAT DID NOT HAPPEN ON A PUBLIC ROAD (E.G. ON PRIVATE ROADS, IN PUBLIC PARKS, IN CAR PARKS, IN PETROL STATIONS) SHOULD NOT BE INCLUDED. INCIDENTS THAT OCCURRED OUTSIDE GB SHOULD NOT BE INCLUDED.		

Question	Summary	Details of change	Changed	Notes
CInjury3	Whether child injured in road accident in last 3 years	Interviewer instruction changed Interviewer only include incidents where the respondent was directly involved - do not include incidents where the respondent was only a witness. Incidents while riding a horse should be included, even if no other party was involved. Incidents that did not happen on a public road (e.g. On private roads, in public parks, in car parks, in petrol stations) should not be included. Incidents that occurred outside GB should not be included.	2011	
Vehicle Quest Registration No	ionnaire umbers: BVehInt / QVehInt.INC			
Personal	Whether registration personalised or cherished	Routing Changed to only be asked if willing to give registration number (RegIntr=1)	2011	
Admin Block BlOut/QAdmin.	INC			
BlnkWhy	Why no trips recorded in travel record	Answer category reworded "1. Abroad/offshore all week"	2011	

# **Block summary**

# Household questionnaire

**Demographics Page 57** 

Bnames, THComp, BHRP, THRels, BsPout

**Accommodation Page 59** 

BAccom, BTenure, BResLen

**Local Transport Services Page 61** 

**BLocServ** 

**Accessibility of services Page 62** 

**BAmenity** 

Attitude to local services Page 67

**BAttitud** 

Children's travel to school Page 69

**TchTrav** 

Vehicle grid (Make, model) Page 70

BVehNum TVehTab

# Individual questionnaire

Disabilities that affect travel Page 73

**TDisab** 

Methods of transport used Page 75

**TMethod** 

Cycling Page 76

**TCycle** 

Children as front/rear passengers 77

**TCarPas** 

**Driving licence Page 77** 

TDrLic, Tpickup

Education, paid work and journey

planning Page 79

TILO, Teduc

Transport-related barriers to

employment Page 81

**TTrEmp** 

Last paid job Page 82

TLastJb

Main job details Page 82

**TMainJb** 

**Income Page 84** 

**TIncme** 

**Location of work Page 85** 

**TWorkPI** 

**Travel to work Page 86** 

**TWrkMeth** 

Working at home Page 87

**TWrkHome** 

Ease/difficulty of travelling to work

Page 88

**TWkDiff** 

**Shopping Page 90** 

**TShDiff** 

Transport difficulties (diff. journeys)

Page 92

**TDemTr** 

**Road Accidents Page 94** 

TAccid

Special tickets/passes Page 97

BnoTick, TTicket, TpickUp

Long distance journeys Page 99

TWhoLDJ, BLDJINT, TLDJQs, Tpickup

Pick Up interview Page 103

Playing in the street Page 104

TPickUp (YPDQ)

Vehicle questionnaire

Registration number Page 107

RegIntr

# Vehicle details Page 109

TaxCl

# Parking Page 110

**Bpark** 

# **Company car Page 110**

BComCar,

# Mileage Page 112

**BMILEAG** 

# Vehicle pick-up interview Page 114

**TVPickU** 

# Admin block Page 119

### **Household Questionnaire**

#### BID/QID.INC

#### **Area**

AREA NUMBER. JUST PRESS <Enter>.

#### **Address**

ADDRESS NUMBER. JUST PRESS <Enter>

#### Hhold

HOUSEHOLD NUMBER. JUST PRESS <Enter>.

#### BSignIn/QSIGNIN.INC

#### RECORD ALWAYS

#### **AdrField**

PLEASE ENTER THE FIRST TEN CHARACTERS OF THE FIRST LINE OF THE ADDRESS TAKEN FROM A.R.F. ADDRESS LABEL FOR THE FIRST HOUSEHOLD AT THIS ADDRESS. MAKE SURE TO TYPE IT EXACTLY AS IT IS PRINTED.

No DK, No refusal

### RECORD ALWAYS

#### **StatusQ**

What is the status of this interview? INTERVIEWER: IF YOU ARE NOW STARTING THE PICK-UP INTERVIEW, CHANGE THE CODE TO '2' THEN PRESS <ENTER> AND <END> TO GO TO THE FIRST PICK UP QUESTION. YOU CANNOT GO BACK TO CODE '1' ONCE YOU HAVE CODED '2'

- 1. Placement interview
- 2. Pick-up interview No DK, No refusal

#### RECORD ALWAYS

## StartDat

DATE PLACEMENT INTERVIEW WITH THIS HOUSEHOLD WAS STARTED PRESS ENTER TO CONFIRM DATE : DATETYPE

### RECORD ALWAYS

INTERVIEWER: IS THIS THE FIRST TIME YOU HAVE OPENED THIS QUESTIONNAIRE? (TO UPDATE ADMIN DETAILS PRESS < CTRL +

- the first time you've opened this questionnaire
- or the second or later time?
- 5. EMERGENCY CODE IF COMPUTER'S DATE IS WRONG AT LATER CHECK

### RECORD ALWAYS

#### **TrayDate**

INTERVIEWER: ENTER START DATE OF TRAVEL WEEK FOR THIS HOUSEHOLD. DATFTYPF NO DK, No Refusal

# RECORD ALWAYS

#### Summary

INTERVIEWER: Summary of PLACEMENT interviewing (Placement Interviewing not done yet

Session 1: Name unfinished / reached end Session 2: Name unfinished / reached end Session 3: Name unfinished / reached end Session 4: Name unfinished / reached end Make a note of the session for anyone coded as unavailable. Use <CTRL+ENTER> at any point and select the appropriate session to complete individual interviews for people if they become available.

Vehicles: Name unfinished / reached end. When you press the END key you will be stopped at any place where you coded 'later' Press 1 and <Enter> to continue.

# RECORD ALWAYS

#### Whohere

I am just going to ask you some questions about the members of your household to help us understand your travel patterns. What are the first names or initials of the people who normally lives at this address?

Press <ENTER> to continue

#### HELPSCREEN:

Collecting this information allows the DfT to look at how travel differs between different households sizes and people of different ages and backgrounds.

# BBNames/ QNAMES.HAR

#### ASK ALWAYS

### Name

RECORD NAME/IDENTIFIER FOR EACH MEMBER OF THE HOUSEHOLD.

#### Helpscreen:

WHEN ALL HOUSEHOLD MEMBERS HAVE BEEN ENTERED, PRESS PgDn PRIMARY SET OF QUESTIONS ON HOUSEHOLD COMPOSITION AND RELATIONSHIPS ASKED ON ALL SURVEYS.

#### HOUSEHOLD COMPOSITION

Stage 1: Establish Residency - only/main residence 6 month rule/ Check Adult Children Stage 2: One or more households - 'Do you all share at least one main meal a day or share living accommodation?'

Stage 3: Establish Household Reference Person (HRP) - 'In whose name is the accommodation owned or rented?'

INTERVIEWER: If joint owners then enter one of the joint owners. HRP will be established later

#### **DEMOGRAPHICS**

#### BHComp / QTHCOMP.INC

#### ASK ALWAYS

#### Sex

NAME

INTERVIEWER: CODE SEX OF RESPONDENT

- 1. Male
- 2. Female

#### ASK ALWAYS

#### **Birth**

NAME

What is your date of birth?

FOR DAY NOT GIVEN....ENTER 15 FOR DAY. FOR MONTH NOT GIVEN....ENTER 6 FOR MONTH

ENTER FULL YEAR, eg. 9/11/1952 RATHER THAN 52

: DATETYPE

IF respondent does not know their date of birth or refuses to provide it (Birth = DK OR refusal)

#### Agelf

NAME

What was your age last birthday? 98 or more = CODE 97

: 00..97

No DK, No refusal

#### Helpscreen:

IF YEAR OF BIRTH NOT GIVEN

What was your age last birthday?

Interviewer note:

If respondents refuse to give their age, or cannot, then give your best estimate.

#### **DVAge**

(Compuetd variable) Age for whole sample, from Birth and Agelf

### DM510

(Computed variable) How many people in the house aged 5 to 10 at 31 August last.

#### **DM1115**

(Computed variable) How many people in the house aged 11 to 15 at 31 August last.

#### DM1619

(Computed variable) How many people in the house aged 16 to 19 at 31 August last.

#### **DM713**

(Computed variable) How many people in the house aged 7 to 13.

Asked if 16 or older (DVage=>16)

#### MarstN

ASK OR RECORD CODE FIRST THAT APPLIES Are you currently...

- 1. single, that is, never married
- 2. married and living with your husband/wife
- a civil partner in a legally recognised civil partnership
- married and separated from your husband/wife
- 5. divorced
- 6. or widowed?
- SPONTANEOUS ONLY In legally recognised civil partnership and separated from his/her civil partner
- SPONTANEOUS ONLY Formerly a civil partner, the civil partnership now legally dissolved
- 9. SPONTANEOUS ONLY A surviving partner: his/her civil partner having since died

Asked if more than 1 person in household and not married and living with husband/wife (MarstatN<> 2)

#### LiveWith

ASK OR RECORD

May I just check, are you living with someone in this household as a couple?

#### Helpscreen:

Only respondents who are living with their partner in this household should be coded as living together as a couple. You may code No without asking the question ONLY if all members of the household are too closely related for any to be living together in a de facto marital relationship.

- 1. Yes
- No
- 3. SPONTANEOUS ONLY same sex couple

#### Ask ALL

### COB

In which country were you born? CODE ALL THAT APPLY

- 1. England
- 2. Wales
- 3. Scotland
- 4. Northern Ireland
- 5. UK, Britain
- 6. Reprblic of Ireland
- 7. Other (specify)

Ask if 'other' country of birth (COB=7)

#### **XCOB**

In which country were you born?

INTERVIEWER: please type in name of country

#### ASK ALWAYS

#### **EthGroup**

SHOW CARD (If Scotland) 1s (If Wales) 1w (If England) 1e

To which of these ethnic groups do you consider you belong? Please choose from this card...

 (If Scotland) Scottish/English/Welsh/Northern Irish/British

{If Wales} Welsh/English/Scottish/Northern Irish/British

{If England} English/Welsh/Scottish/Northern Irish/British

- 20. Irish
- 21. Gypsy or Irish Traveller
- 22. Any Other White background (Please describe)
- 23. White and Black Caribbean
- 24. White and Black African
- 25. White and Asian
- 26. Any other Mixed / multiple ethnic background (Please describe)
- 27. Indian
- 28. Pakistani
- 29. Bangladeshi
- 30. Chinese
- 31. Any other Asian background
- 32. African
- 33. Caribbean
- 34. Any other Black / African / Caribbean background (Please describe)
- 35. Arab
- 36. Any other ethnic group (Please describe)

#### Helpscreen:

We need to know what ethnic group the respondent thinks he or she is in (or, if you are taking proxy information, what group the respondent thinks another household member is in). Never attempt any judgement of your own

IF ethnic group = another white background (Ethgroup = 2)

### OthWht

Please can you describe your ethnic group? ENTER DESRIPTION OF ETHNIC GROUP.

IF ethnic group = any other mixed background (Ethgroup = 6)

#### OthMxd

Please can you describe your ethnic group? ENTER DESRIPTION OF ETHNIC GROUP.

IF ethnic group = any other asian background (Ethgroup = 10)

#### **OthAsn**

Please can you describe your ethnic group? ENTER DESRIPTION OF ETHNIC GROUP.

IF ethnic group = any other black background (Ethgroup = 13)

#### **OthBlk**

Please can you describe your ethnic group? ENTER DESRIPTION OF ETHNIC GROUP. IF ethnic group = any other (Ethgroup = 15)

#### **OthETh**

Please can you describe your ethnic group? ENTER DESRIPTION OF ETHNIC GROUP.

IF more than 1 person in household and age is 16 or over (DVAge >= 16)

#### Hhldr

#### NAME

In whose name is the accommodation owned or rented?

#### ASK OR RECORD.

- 1. This person alone
- 2. This person jointly
- 3. NOT owner/renter

#### Helpscreen:

You can ask this question once, covering the whole household, the first time it comes up on screen. Then ASK or RECORD for individuals as necessary.

#### BHRP / QHRP.INC

IF the accommodation is jointly owned or rented/there is more than one householder (NumHHldr > 1)

### HiHNum

You have told me that [Names] jointly own or rent the accommodation. Of these, who has the highest income (from earnings, benefits, pensions and any other sources)?

IF THEY HAVE THE SAME INCOME, CODE 11 INTERVIEWER: THESE ARE THE JOINT HOUSEHOLDERS

- 1. Person 1
- 2. Person 2
- 3. Person 3
- 4. Person 45. Person 5
- 5. Person 5
- 6. Person 6
- 7. Person 78. Person 8
- 9. Person 9
- 10. Person 10
- 11. Joint householders

ENTER PERSON NUMBER

#### Helpscreen:

IF THE RESPONDENT ASKS, EXPLAIN THAT WE ARE ASKING THIS QUESTION AS A CONSISTENT METHOD OF DETERMINING WHO WILL ANSWER SOME OF THE QUESTIONS WHICH FOLLOW.

IF TWO OR MORE JOINT HOUSEHOLDERS HAVE THE SAME INCOME, SELECT THE ELDEST.

IF RESPONDENT ASKS FOR PERIOD TO AVERAGE OVER – LAST 12 MONTHS, AS CONVENIENT.

PROMPT AS NECESSARY IS ONE JOINT HOUSEHOLDER THE SOLE PERSON WITH:

- PAID WORK?
- OCCUPATIONAL PENSION?

IF the joint householders have the same income (HiHNum = 11)

#### **JntEldA**

ENTER PERSON NUMBER OF THE ELDEST JOINT HOUSEHOLDER FROM THOSE WITH THE SAME HIGHEST INCOME.

#### ASK OR RECORD

- 1. Person 1
- 2. Person 2
- 3. Person 3
- 4. Person 4
- 5. Person 5
- 6. Person 6
- 7. Person 7
- 8. Person 8
- 9. Person 9
- 10. Person 10

No DK, No refusal

IF the highest income of joint householders is refused or not known (HiHNum = DK OR Refusal)

#### **JntEldB**

ENTER PERSON NUMBER OF THE ELDEST JOINT HOUSEHOLDER

### ASK OR RECORD

- 1. Person 1
- 2. Person 2
- 3. Person 3
- 4. Person 4
- 5. Person 56. Person 6
- 7. Person 7
- 8. Person 8
- 9. Person 9
- 10. Person 10
- IU. PEISUII IU

No DK, No refusal

### BHRels / QTHRELS.HAR

IF more than 1 person in household

#### R

CODE RELATIONSHIP OF EACH HOUSEHOLD MEMBER TO THE OTHERS - [Name] is [Name]'s...

- 1. Spouse
- 2. Cohabitee
- Son/daughter (incl. adopted)

- 4. Step-son/daughter
- 5. Foster child
- 6. Son-in-law/daughter-in-law
- 7. Parent/guardian
- 8. Step-parent
- 9. Foster parent
- 10. Parent-in-law
- 11. Brother/sister (incl. adopted)
- 12. Step-brother/sister
- 13. Foster brother/sister
- 14. Brother/sister-in-law
- 15. Grand-child
- 16. Grand-parent
- 17. Other relative
- 18. Other non-relative
- 19. Civil partner

#### Helpscreen:

You may want to introduce this section. A possible introduction is: 'There are a lot of changes taking place in the make-up of households/families and this section is to help find out what those changes are. I'd like you to tell me the relationship of each member of the household toevery other member.' This section must be asked for all households consisting of more than one person. Please ask in every case. You should not make assumptions about any relationship.

Treat relatives of cohabiting members of the household as though the cohabiting couple were married, unless the couple are a same sex couple. Half-brothers/sisters should be coded with step-brothers/sisters.

See interviewer instructions for further details.

#### BSPout / QSPOUT.INC

IF respondent has said they are married and living with spouse but they are without a spouse in the household (MarStat = 2 AND (Spouses [Loop1] = 0))

### **SpOut**

#### INTERVIEWER:

You've recorded [Name] as 'Married & living with spouse', but without a spouse in the household. PLEASE CHECK THIS. If spouse is away for six months or more, press 1 and enter to continue. BUT IF NOT (eg if separated), ENTER 2 AND AMEND HOUSEHOLD GRID.

- Married, spouse not in household
- 2. Other AMEND HOUSEHOLD GRID No DK, No Refusal

### ACCOMMODATION

#### BAccom / QACCOM.INC

# RECORD ALWAYS

#### Accom

INTERVIEWER CODE: IS THE HOUSEHOLD'S ACCOMMODATION:

N.B. MUST BE SPACE USED BY HOUSEHOLD

- 1. a house or bungalow
- 2. a flat or maisonette
- 3. a room/rooms
- 4. ...other?

#### Helpscren:

If the household occupies a flat in a converted house, code 2

IF Household accommodation is a house or bungalow (Accom = 1)

#### **HseType**

INTERVIEWER CODE: IS THE HOUSE/BUNGALOW:

- 1. detached
- 2. semi-detached
- 3. or terraced/end of terrace?

#### Helpscreen:

A semi-detached house is one of a pair which are joined together.

A house at the end of a terrace must be coded 3 even if there are only three

houses in the terrace.

Houses which are joined only by a garage (link-detached) should be coded as detached.

IF Household accommodation is a flat or maisonette (Accom = 2)

### **FltTyp**

INTERVIEWER CODE: IS THE FLAT/MAISONETTE:

- 1. a purpose-built block
- 2. a converted house/some other kind of building?

IF Household accommodation is another type (Accom = 4)

### AccOth

INTERVIEWER CODE: IS THE ACCOMMODATION A:

- 1. caravan, mobile home or houseboat
- 2. or some other kind of accommodation?

### BTenure / QTENURE.INC

#### ASK ALWAYS

#### Ten1

SHOW CARD 2

In which of these ways do you occupy this accommodation?

MAKE SURE ANSWER APPLIES TO [NAME] - THE HRP

- 1. Own outright
- 2. Buying it with the help of a mortgage or loan

- Pay part rent and part mortgage (shared ownership)
- 4. Rent it
- Live here rent-free (including rent-free in relative's/friend's property; excluding squatting)
- 6. Squatting

#### Helpscreen:

This question is looking for formal legal tenure (e.g. a widow living in a house bought by her son (in his name) who is living elsewhere, should be coded as living rent

free though she may regard herself as an owner occupier.

OWNERS - only code person as an owner if they have a mortgage. Owners are also people who pay a service charge.

SHARED OWNERS - ie pay part rent and part mortgage, and will receive some of the proceeds from the sale of the property.

RENT-FREE - the person pays upkeep but not formal rent.

TIED ACCOMODATION - these are private renters. Code according to whether person pays rent (code 4) or lives rent free (code 5).

SCHEMES - 'Rent to mortgage' schemes are available to council tenants, where they have a right to buy a share of their home for roughly the same price as the rent. Anyone purchasing their home under this scheme should be coded 2

HOUSING ACTION TRUSTS - i.e. tenant rents from local authority

CO-OWNERSHIP - This no longer exists.

HOUSING CO-OPERATIVE - (code 4) renting from housing association

COMMONHOLD - code as owner

PRIVATE SECTOR - i.e. private property rented from the council

HOME INCOME PLANS & RETIREMENT HOME PLANS - code as owner.

SCHEMES FOR MORTGAGE DEFAULTERS - Code as renting.

### BResLen / QRESLen.INC

#### ASK ALWAYS

#### **HLong**

RECORDED FOR HOUSEHOLD REFERENCE PERSON [HRP NAME] ONLY

How long have you (has [Name]) lived at this address? ...

- 1. Less than 12 months
- 2. 12 months but less than 2 years
- 3. 2 years but less than 3 years
- 4. 3 years but less than 5 years
- 5. 5 years but less than 10 years
- 6. 10 years but less than 20 years
- 7. 20 years or longer

#### Helpscreen:

Enter the number of completed years at the

address. Note that the question relates to address rather than place. It may be possible that an individual is living at a

different address from 12 months ago but is living in the same town and county.

We are interested in knowing whether people have moved house recently because that could affect their travel behaviour, especially if they have moved out of the

immediate neigbourhood.

#### Ask ALL

#### Online

Does your household have access to the internet from home?

IF YES: Is that broadband or dial up?

- 1. Yes broadband
- 2. Yes dial up
- 3. Yes but don't know type
- 4. No

#### **LOCAL TRANSPORT SERVICES**

#### BLocServ / QLOCSERV.INC

#### ASK ALWAYS

#### ServIntr

INTERVIEWER: ANYONE IN THE HOUSEHOLD WHO KNOWS THE ANSWERS CAN BE ASKED THESE QUESTIONS.

I would like to ask you a few questions about local bus and train services. First I would like to ask about your local bus service...

1. Press <Enter> to continue.

### ASK ALWAYS

#### **NearBus**

About how long would it take (me) to walk from here to the nearest bus stop or place where I could get on a bus? I am interested in the nearest one even if it isn't the main one you use. INTERVIEWER: REMEMBER WE WANT TO KNOW HOW LONG IT WOULD TAKE AN AVERAGE PERSON (APPROX. 3 MPH /5KPH), SO IF THE RESPONDENT IS OBVIOUSLY ELDERLY OR INFIRM THEN ASK HOW LONG IT WOULD TAKE "ME" (I.E. YOU THE INTERVIEWER) TO WALK THERE. TEMPORARY BUS STOPS DO NOT COUNT RECORD TO NEAREST MINUTE IF RESPONDENT DOES NOT KNOW, ENTER <CTRL-K> AND ENCOURAGE ESTIMATE AT **NEXT QUESTION** 

IF the time it would take to walk to the nearest bus stop is not known (NearBus = DK)

#### NearBand

SHOW CARD 3

Taking your answer from this card, approximately how long would it take (me) (to walk to your nearest bus stop)?

INTERVIEWER: IF DK ENCOURAGE ESTIMATE.

- 1. 6 minutes or less
- 2. 7-13 minutes
- 3. 14-26 minutes
- 4. 27-43 minutes
- 5. 44 minutes or longer

#### ASK ALWAYS

#### **GetBus**

How frequent are the buses from that bus stop during the day? Is there ... READ OUT ... IF 'VARIES' TAKE WEEK DAY OFF-PEAK FREQUENCY

- 1. ...Less than one a day,
- 2. at least one a day,
- 3. at least one an hour,
- 4. at least one every half-hour,
- 5. or, at least one every quarter of an hour?

#### ASK ALWAYS

#### NearSta

Now thinking of your local train service, how long would it take (me) to walk to your nearest railway (that is, National Rail) station? (Again I am interested in the NEAREST one, even if it is not the main one or the one you use).

IF TOO FAR TO WALK, PROBE: If you did walk, how long would it take? DO NOT INCLUDE UNDERGROUND STATIONS.
RECORD TO NEAREST MINUTE
IF RESPONDENT DOES NOT KNOW, ENTER

IF RESPONDENT DOES NOT KNOW, ENTER <CTRL-K> AND ENCOURAGE ESTIMATE AT NEXT QUESTION

IF the time it would take to walk to the nearest train station is not known (NearSta = DK)

#### **BanRail**

SHOW CARD 3

Taking your answer from this card, approximately how long would it take (me) (to walk to your nearest railway station)?

INTERVIEWER: IF DK ENCOURAGE ESTIMATE.

- 1. 6 minutes or less
- 2. 7-13 minutes
- 3. 14-26 minutes
- 4. 27-43 minutes
- 5. 44 minutes or longer

#### ASK ALWAYS

## BusSta

How long would it take (me) to get to the railway station by bus? Please include any time spent walking but not waiting time.

RECORD TO NEAREST MINUTE

IF RESPONDENT DOES NOT KNOW, ENTER <CTRL-K> AND ENCOURAGE ESTIMATE AT NEXT QUESTION

IF QUICKER TO WALK, ENTER <CTRL K> AND CODE 6 AT NEXT QUESTION

IF NO CONVENIENT BUS SERVICE, ENTER <CTRL K> AND CODE 7 AT NEXT QUESTION.

#### Helpscreen:

A 'convenient' bus service means within 13 minutes walk of a stop with a service at least once per hour

IF the time it would take to take the bus to the nearest railway station is not known OR if it is quicker to walk or there is no convenient bus service (BusSta = DK)

#### **BanBus**

#### SHOW CARD 4

Taking your answer from this card, approximately how long would it take (me) (to get to your nearest railway station by bus)?

INTERVIEWER: IF DK ENCOURAGE ESTIMATE IF BOTH CODE 6 AND 7 APPLY, USE CODE 7.

- 1. 6 minutes or less
- 2. 7-13 minutes
- 3. 14-26 minutes
- 4. 27-43 minutes
- 5. 44 minutes or longer
- 6. Quicker to walk
- 7. No convenient bus service

#### **ASK ALWAYS**

#### DescTa

What is your nearest railway station like? Is it ... READ OUT...

- 1. ...a station with frequent services throughout the day (at least once per hour),
- a station with frequent services only during rush hours (at least once per hour),
- 3. or a station with less frequent services?

#### ASK ALWAYS

#### ClosSta

Is there a (London Underground), metro, light rail or tram stop which is closer to where you live than the railway station?

IF YES, PROBE: Which type of stop is closer?

- 1. London Underground
- 2. Metro
- 3. Light Rail
- 4. Tram
- 5. No, no other stop is closer
- No, in same place as railway station

#### Helpscreen:

Light rail includes for example, Docklands Light Railway and Nottingham Net. It does NOT include toy/miniature railways such as the Bluebell Line, Romney, Hythe and Dymchurch and the Ffestiniog.

IF there is a London Underground/metro/light rail/tram closer than the nearest railway station (ClosSta =1, 2, 3, or 4)

#### NearTube

How long would it take (me) to walk to your nearest [tube/metro/light rail/tram] stop? RECORD TO NEAREST MINUTE

#### IF RESPONDENT DOES NOT KNOW, ENTER <CTRL-K> AND ENCOURAGE ESTIMATE AT NEXT QUESTION

IF the time it would take to walk to nearest London Underground/metro/light rail/tram stop is not known (NearTube = DK)

#### **BanTube**

#### SHOW CARD 3

Taking your answer from this card, approximately how long would it take (me) (to walk to your nearest [tube/metro/light rail/tram] stop)?

INTERVIEWER: IF DK ENCOURAGE ESTIMATE

- 6 minutes or less
- 7-13 minutes
- 3. 14-26 minutes
- 4. 27-43 minutes
- 5. 44 minutes or longer

IF there is a tube London Underground/metro/light rail/tram closer than the nearest railway station (ClosSta =1, 2, 3, or 4)

#### **BusTube**

And how long would it take (me) to get to the nearest [tube/metro/light rail/tram] stop BY BUS? (including any time spent walking but not waiting time)?

RECORD TO NEAREST MINUTE
IF RESPONDENT DOES NOT KNOW, ENTER
<CTRL-K> AND ENCOURAGE ESTIMATE AT
NEXT QUESTION

IF QUICKER TO WALK, ENTER <CTRL K> AND CODE 6 AT NEXT QUESTION

IF NO CONVENIENT BUS SERVICE, ENTER <CTRL K> AND CODE 7 AT NEXT QUESTION.

#### Helpscreen:

A 'convenient' bus service means within 13 minutes walk of a stop with a service at least once per hour

IF the time it would take to get bus to nearest London Underground/metro/light rail/tram stop is not known (BusTube = DK)

#### **BanTBus**

#### SHOW CARD 4.

Taking your answer from this card, approximately how long would it take (me) (to get to your nearest ^tubetxt stop by bus)?

INTERVIEWER: IF DK, ENCOURAGE ESTIMATE IF BOTH CODE 6 AND 7 APPLY, USE CODE 7.

- 1. 6 minutes or less
- 2. 7-13 minutes
- 3. 14-26 minutes
- 4. 27-43 minutes
- 5. 44 minutes or longer
- 6. Quicker to walk
- 7. No convenient bus service

#### **ACCESSIBILITY OF SERVICES**

#### BAmenity / QAMENITY.INC

# ASK RANDOM SUBSAMPLE B ONLY

I would now like to ask you some questions about how long it would take to get to certain places from here by foot or by public transport, whichever is the quickest route.

INTERVIEWER: IF BY FOOT - REMEMBER WE WANT TO KNOW HOW LONG IT WOULD TAKE AN AVERAGE PERSON (APPROX. 3 MPH /5KPH), SO IF THE RESPONDENT IS OBVIOUSLY ELDERLY OR INFIRM THEN ASK HOW LONG IT WOULD TAKE "ME" (I.E. YOU THE INTERVIEWER) TO WALK THERE. IF BY PUBLIC TRANSPORT - DO NOT INCLUDE ONE-OFF DELAYS.

# ASK RANDOM SUBSAMPLE B ONLY AccShC

How long would it take (me) to get to the nearest main shopping centre (even if it is not the one you use) on foot or by public transport using whichever is the quickest?

INTERVIEWER: THE DEFINITION OF 'MAIN SHOPPING CENTRE' IS SUBJECTIVE. HOWEVER IF THE RESPONDENT CANNOT DECIDE THEN IT IS THE NEAREST PLACE THEY COULD BUY GENERAL GOODS SUCH AS SHOES, CLOTHES, ELECTRICAL GOODS ETC. IT COULD INCLUDE A SUPERMARKET IF THE RESPONDENT COULD BUY A RANGE OF GENERAL GOODS FROM THERE.

RECORD NORMAL JOURNEY TIME TO NEAREST MINUTE.

IF GREATER THAN 97 MINUTES CODE 97. IF RESPONDENT DOES NOT KNOW, ENTER <CTRL-K> AND ENCOURAGE ESTIMATE AT NEXT QUESTION.

:0..97

Asked if respondent doesn't know how long to get to the shopping centre (AccShc=DK)

# **AccShcDK**

SHOW CARD 10

Taking your answer from this card, approximately how long would it take (me) to get to the nearest main shopping centre (even if it is not the one you use) on foot or by public transport using whichever is the quickest?

INTERVIEWER: IF DK ENCOURAGE ESTIMATE.

- 1. 15 minutes or less
- 2. 16-20 minutes
- 3. 21-30 minutes
- 4. 31-40 minutes
- 5. 41-60 minutes
- 6. 61 minutes or longer

# ASK RANDOM SUBSAMPLE B ONLY

# **AccGro**

How long would it take (me) to get to the nearest shop selling groceries (even if it is not the one you use) on foot or by public transport using whichever is the quickest?

NOTE: We are referring to the **nearest** shop where they can buy groceries. This is not necessarily where they usually shop. By groceries we mean daily food items such as bread, milk, tea, coffee, tinned goods etc.

INTERVIEWER: RECORD NORMAL JOURNEY TIME TO NEAREST MINUTE.

IF GREATER THAN 97 MINUTES CODE 97. IF RESPONDENT DOES NOT KNOW, ENTER <CTRL-K> AND ENCOURAGE ESTIMATE AT NEXT QUESTION.

:0..97

Asked if respondent doesn't know how long to get to the grocery shop (AccGro=DK)

#### **AccGroDK**

SHOW CARD 10

Taking your answer from this card, approximately how long would it take (me) to get to the nearest shop selling groceries (even if it is not the one you use) on foot or by public transport using whichever is the quickest?

INTERVIEWER: IF DK ENCOURAGE ESTIMATE.

- 1. 15 minutes or less
- 2. 16-20 minutes
- 21-30 minutes
- 4. 31-40 minutes
- 5. 41-60 minutes
- 6. 61 minutes or longer

# ASK RANDOM SUBSAMPLE B ONLY

#### AccGP

How long would it take (me) to get to the nearest GP surgery (even if it is not the one you use) on foot or by public transport using whichever is the quickest?

INTERVIEWER: RECORD NORMAL JOURNEY TIME TO NEAREST MINUTE.

IF GREATER THAN 97 MINUTES CODE 97.
IF RESPONDENT DOES NOT KNOW, ENTER
<CTRL-K> AND ENCOURAGE ESTIMATE AT
NEXT QUESTION

0..97

Asked if respondent doesn't know how long to get to the GP (AccGP=DK)

# **AccGPDK**

SHOW CARD 10

Taking your answer from this card, approximately how long would it take (me) to get to the nearest GP surgery (even if it is not the one you use) on foot or by public transport using whichever is the quickest?

INTERVIEWER: IF DK ENCOURAGE ESTIMATE.

- 1. 15 minutes or less
- 2. 16-20 minutes
- 3. 21-30 minutes
- 4. 31-40 minutes
- 5. 41-60 minutes
- 6. 61 minutes or longer

#### ASK RANDOM SUBSAMPLE B ONLY

#### AccHosp

How long would it take (me) to get to the nearest hospital (even if it is not the one you use) on foot or by public transport using whichever is the quickest?

INTERVIEWER: RECORD NORMAL JOURNEY TIME TO NEAREST MINUTE.

IF GREATER THAN 97 MINUTES CODE 97. IF RESPONDENT DOES NOT KNOW, ENTER <CTRL-K> AND ENCOURAGE ESTIMATE AT NEXT QUESTION.

:0..97

Asked if respondent doesn't know how long to get to the hospital (AccHosp=DK)

#### **AccHosDK**

SHOW CARD 10

Taking your answer from this card, approximately how long would it take (me) to get to the nearest hospital (even if it is not the one you use) on foot or by public transport using whichever is the quickest?

INTERVIEWER: IF DK ENCOURAGE ESTIMATE.

- 1. 15 minutes or less
- 2. 16-20 minutes
- 3. 21-30 minutes
- 4. 31-40 minutes
- 41-60 minutes
- 6. 61 minutes or longer

ASK RANDOM SUBSAMPLE B ONLY Asked of household has a child aged 5-10 at 31 August last (DM510>0)

# AccPM

How long would it take (me) to get to the nearest primary school (even if it is not the one any children in the household use) on foot or by public transport using whichever is the quickest?

INTERVIEWER: RECORD NORMAL JOURNEY TIME TO NEAREST MINUTE.

IF GREATER THAN 97 MINUTES CODE 97.
IF RESPONDENT DOES NOT KNOW, ENTER
<CTRL-K> AND ENCOURAGE ESTIMATE AT
NEXT QUESTION

:0..97

Asked if respondent doesn't know how long to get to the primary school (AccPM=DK)

#### **AccPMDK**

SHOW CARD 10

Taking your answer from this card, approximately how long would it take (me) to get to the nearest primary school (even if it is not the one any children in the household use) on foot or by public transport using whichever is the quickest?

INTERVIEWER: IF DK ENCOURAGE ESTIMATE.

- 1. 15 minutes or less
- 2. 16-20 minutes
- 3. 21-30 minutes
- 4. 31-40 minutes
- 5. 41-60 minutes
- 6. 61 minutes or longer

ASK RANDOM SUBSAMPLE B ONLY Asked if household has a child aged 11-15 at 31 August last (DM1115 > 0)

#### AccSec

How long would it take (me) to get to the nearest secondary school (even if it is not the one any children in the household use) on foot or by public transport using whichever is the quickest?

INTERVIEWER: RECORD NORMAL JOURNEY TIME TO NEAREST MINUTE.

IF GREATER THAN 97 MINUTES CODE 97.

IF GREATER THAN 97 MINUTES CODE 97.
IF RESPONDENT DOES NOT KNOW, ENTER
<CTRL-K> AND ENCOURAGE ESTIMATE AT
NEXT QUESTION.

:0..97

Asked if respondent doesn't know how long to get to the secondary school (AccSec=DK)

#### AccSecDK

SHOW CARD 10

Taking your answer from this card, approximately how long would it take (me) to get to the nearest secondary school (even if it is not the one any children in the household use) on foot or by public transport using whichever is the quickest?

INTERVIEWER: IF DK ENCOURAGE ESTIMATE.

- 1. 15 minutes or less
- 2. 16-20 minutes
- 21-30 minutes
- 4. 31-40 minutes
- 5. 41-60 minutes
- 6. 61 minutes or longer

ASK RANDOM SUBSAMPLE B ONLY Asked if household has a person aged 16-19 at 31 August last (DM1619 > 0)

# AccGCSE

How long would it take (me) to get to the nearest school or college providing post-GCSE courses for 16 to 19 year olds (even if it is not the one any children in the household use) on foot or by public transport using whichever is the quickest?

INTERVIEWER: RECORD NORMAL JOURNEY TIME TO NEAREST MINUTE.

IF GREATER THAN 97 MINUTES CODE 97.
IF RESPONDENT DOES NOT KNOW, ENTER <CTRL-K> AND ENCOURAGE ESTIMATE AT NEXT QUESTION.

:0..97

Asked if respondent doesn't know how long to get to the college (AccGCSE=DK)

#### **AccGCDK**

SHOW CARD 10

Taking your answer from this card, approximately how long would it take (me) to get to the nearest school or college providing post-GCSE courses for 16 to 19 year olds

(even if it is not the one any children in the household use) on foot or by public transport using whichever is the quickest?

INTERVIEWER: IF DK ENCOURAGE ESTIMATE.

- 1. 15 minutes or less
- 2. 16-20 minutes
- 3. 21-30 minutes
- 4. 31-40 minutes
- 5. 41-60 minutes
- 6. 61 minutes or longer

# ASK RANDOM SUBSAMPLE B ONLY AccChm

How long would it take (me) to get to the nearest chemist (even if it is not the one you use) on foot or by public transport using whichever is the quickest?

INTERVIEWER: RECORD NORMAL JOURNEY TIME TO NEAREST MINUTE.

IF GREATER THAN 97 MINUTES CODE 97.
IF RESPONDENT DOES NOT KNOW, ENTER <CTRL-K> AND ENCOURAGE ESTIMATE AT NEXT QUESTION

:0..97

Asked if respondent doesn't know how long to get to the Chemist (AccChm=DK)

#### **AccChmDK**

SHOW CARD 10

Taking your answer from this card, approximately how long would it take (me) to get to the nearest chemist (even if it is not the one you use) on foot or by public transport using whichever is the quickest?

INTERVIEWER: IF DK ENCOURAGE ESTIMATE.

- 1. 15 minutes or less
- 2. 16-20 minutes
- 3. 21-30 minutes
- 4. 31-40 minutes
- 5. 41-60 minutes
- 6. 61 minutes or longer

# ASK RANDOM SUBSAMPLE B ONLY ACCPO

How long would it take (me) to get to the nearest post office (even if it is not the one you use) on foot or by public transport using whichever is the quickest?

INTERVIEWER: RECORD NORMAL JOURNEY TIME TO NEAREST MINUTE.

IF GREATER THAN 97 MINUTES CODE 97. IF RESPONDENT DOES NOT KNOW, ENTER <CTRL-K> AND ENCOURAGE ESTIMATE AT NEXT QUESTION.

:0..97

Asked if respondent doesn't know how long to get to the post office (AccPO=DK)

#### **AccPODK**

SHOW CARD 10

Taking your answer from this card, approximately how long would it take (me) to get to the nearest post office (even if it is not the one you use) on foot or by public transport using whichever is the quickest?

INTERVIEWER: IF DK ENCOURAGE ESTIMATE.

15 minutes or less

- 2. 16-20 minutes
- 3. 21-30 minutes
- 4. 31-40 minutes
- 41-60 minutes
- 6. 61 minutes or longer

#### ASK ALL

#### OrderN

SHOW CARD 11

I'd now like to ask a few questions about things which you might have had delivered. Nowadays, do you ever order any of these things over the phone, by post or on the internet?

ONLY INCLUDE THINGS FOR DOMESTIC USE EXCLUDE

LETTERS/MILK/NEWSPAPERS/MAGAZINES AND TAKE AWAY MEALS.

CODE ALL THAT APPLY

IF YOU NEED HELP ABOUT WHAT COUNTS AS SHOPPING BY PHONE, BY POST OR ON THE INTERNET PRESS F9.

#### Helpscreen:

We ask this question because we want to see to what extent shopping by phone/post/internet reduces people's need to travel.

#### INCLUDE:

Any items ordered on line (on the internet) and delivered to home or work

Any items ordered on the phone and delivered to home or work

Any items ordered by post and delivered to home or work

#### DO NOT INCLUDE:

Takeaway meals

Magazine / newspaper subscriptions (regardless of how you ordered them)

Letters, milk

Items ordered but not yet delivered Items ordered in the shop, which are to be delivered afterwards

Items where a special journey is made to collect them

- Food and drink (not including take away meals)
- 2. Clothes or footwear
- 3. Books/CDs/DVDs/software
- 4. Furniture
- Soft furnishings/bedding
- Electrical appliances or items (e.g. computer/fridge/tv/kettle)
- 7. Holiday/travel tickets
- 8. Any other tickets (not for travel)
- 9. Plants/bulbs/flowers/seeds
- 10. Health goods and toiletries
- 11. DIY/garden equipment
- 96. Anything else
- 97. (None of these)

Asked if respondent orders goods by phone, post or internet (OrderN is not 97)

Deliv

#### SHOW CARD 12.

Can you tell me how often [you have/your household has] any of these things delivered, which have been ordered by phone, by post or on the internet?

ONLY INCLUDE THINGS FOR DOMESTIC USE EXCLUDE LETTERS/ MILK/

NEWSPAPERS/MAGAZINES and TAKE AWAY MEALS

- 1. 3 or more times a week
- 2. Once or twice a week
- 3. Less than that but more than twice a month
- 4. Once or twice a month
- 5. Less than that but more than twice a year
- 6. Once or twice a year
- 7. Less than once a year

#### Helpscreen:

If a self-employed person gets things for their business delivered to home, don't count this unless the items are primarily for personal use. Exclude catalogues but include anything ordered from them. Items don't have to be ordered from or delivered to home.

Asked if has a delivery at least one or twice a year AND have had more than one type of item delivered (Deliv=1, 2, 3, 4, 5, 6 AND OrderN>1)

#### **LastDN**

SHOW CARD 13.

What was the last delivery of this sort that you received?

# CODE ALL THAT APPLY

- Food and drink (not including take away meals)
- 2. Clothes or footwear
- 3. Books/CDs/DVDs/software
- 4. Furniture
- 5. Soft furnishings/bedding
- 6. Electrical appliances or items (e.g. computer/fridge/tv/kettle)
- 7. Holiday/travel tickets
- 8. Any other tickets (not for travel)
- 9. Plants/bulbs/flowers/seeds
- 10. Health goods and toiletries
- 11. DIY/garden equipment
- 96. Anything else

Asked if last item ordered was not on the showcard (LastDN=96)

# **XLastDN**

Please specify other answer TEXT SHOULD BE NO MORE THAN 60 CHARACTERS

Asked if has a delivery at least one or twice a year, and Resp told us what they last ordered (Deliv=1, 2, 3, 4, 5, 6 AND LastDN is not DK or Refusal)

# HowOrd

And was this ordered by phone, by post or on the internet?

- 1. by phone
- 2. by post
- 3. on the internet

Asked if has a delivery at least once or twice a year, and Resp told us what they last ordered (Deliv=1, 2, 3, 4, 5, 6 AND LastDN is not DK or Refusal)

#### DelMeth

SHOW CARD 14

And on this occasion how was it delivered? INTERVIEWER: IF RESPONDENT CAN'T REMEMBER ENTER <CTRL-K> FOR DON'T KNOW.

- 1. Through the postal system
- 2. Courier (including Royal Mail courier)
- 3. By supplier's delivery van/lorry
- Not in when it was delivered/ Did not see how it was delivered
- 5. Another way

Asked if has a delivery at least one or twice a year, and Resp told us what they last ordered (Deliv=1, 2, 3, 4, 5, 6 AND LastDN is not DK or Refusal)

#### **DelVisit**

Before the order was placed, did you or anyone in your household make a specific visit to a shop or outlet to help decide which item to buy, or to view the item selected?

- 1. Yes
- 2. No
- 3. Can't remember
- 4. Not applicable to item

Asked if placed last order by phone, post or internet (Howord=1, 2, 3)

#### **HowBN**

SHOW CARD 15.

And if [you/your household] had not ordered this by [phone/post/internet], how do you think you would have bought it instead?

CODE ONE ONLY

IF MORE THAN ONE ANSWER, PROBE FOR MOST LIKELY METHOD

- 1. I would have bought it in person e.g. from a shop, travel agent, railway station etc.
- Someone else in household would have bought it in person
- Would have asked someone outside household to buy it in person
- 4. By phone
- By post
- 6. On the internet
- 7. By fax
- 8. On the doorstep
- 9. Would not have bought it
- 97. Other (Specify)

Asked if placed last order by phone, post or internet and they would have bought it via another

method than shown (Howord=1, 2, 3 AND HowBN=97)

#### **XHowBN**

Please specify other method. TEXT SHOULD BE NO MORE THAN 60 CHARACTERS

Asked if resp would have made personal trip buy item if not ordered by phone/post/internet (HowBN = 1, 2)

# **HowSpec**

If you/a member of your household had gone in person to buy the item, do you think you would have made a specific trip to do so, or would you have waited until the next time you were going to be in the area of the shop or outlet anyway?

- 1. Made a specific trip
- 2. Next time were in the area of the shop or outlet anyway

Asked if resp would have made personal trip buy item if not ordered by phone/post/internet (HowBN=1 or 2)

#### **TravSpec**

And what is the most likely way you/they would have travelled to get there?

- 1. Underground, metro, light rail, tram
- 2. Train
- 3. Bus, minibus or coach
- 4. Motorcycle, scooter or moped
- 5. Car or van
- 6. Taxi/minicab
- 7. Bicycle
- 8. On foot
- 97. Other (please specify)

Asked if resp would have made personal trip to buy item using another method of transport (TravSpec=97)

# **XTravSpec**

Please specify other reasons. TEXT SHOULD BE NO MORE THAN 60 CHARACTERS

# ASK ALWAYS

#### WhoShop

Can I check, who does the main food shopping for your household?

NOTE: IF THE MAIN FOOD SHOP IS DONE ON INTERNET/BY PHONE ETC PUT THE NAME OF PERSON WHO IS RESPONSIBLE FOR THAT.

# CODE ALL THAT APPLY

- 1. Person 1
- 2. Person 2
- 3. Person 3
- 4. Person 4
- 5. Person 5
- 6. Person 6
- Person 7
   Person 8
- 9. Person 9
- 10. Person 10

- 11. Non-household member
- 12. Household does not do food shopping

IF more than one person does the food shopping (More than 1 coded at Whoshop)

#### ShopOft

And which one person does the main food shopping most often? Is it [Name] or [Name]? INTERVIEWER: If respondent says all or equal prompt for who did main food shopping by themselves most recently. Otherwise ask respondent to nominate person to answer later questions about shopping.

#### CODE ONE ONLY

- 1. Person 1
- 2. Person 2
- 3. Person 3
- 4. Person 4
- 5. Person 5
- 6. Person 6
- 7. Person 7
- 8. Person 89. Person 9
- 10. Person 10

NO DK, NO REFUSAL

#### **DVShop**

(Computed variable) Person number of main food shopper in household.

IF the household does not do food shopping (WhoSho = 12)

# **YNoShop**

Why is this?

#### CODE ALL THAT APPLY

- 1. Delivered by shop
- Most food from meals on wheels/day centre/restaurant etc.
- 97. Other reason (specify)

IF 'other reason' why household does not do food shopping (YNoShop = 97)

#### **XYNoShop**

Please specify other reasons.

#### ATTITUDE TO LOCAL SERVICES

# BAttitud / QATTITUD.INC

# ASK RANDOM SUBSAMPLE A ONLY

#### SatServ

SHOW CARD 5

Now I would like to ask some questions about your local bus services. By local I mean services which operate near your home. How satisfied are you with your local bus services?

- 1. Very satisfied
- 2. Fairly satisfied
- 3. Neither satisfied or dissatisfied

- 4. Fairly dissatisfied
- 5. Very dissatisfied
- 6. Don't use buses

#### ASK RANDOM SUBSAMPLE A ONLY

#### ReliaBus

SHOW CARD 6

And, how would you rate the reliability of local buses?

- 1. Very reliable
- 2. Fairly reliable
- 3. Neither reliable nor unreliable
- 4. Fairly unreliable
- 5. Very unreliable
- 6. (No local service)
- 7. (Do not use)
- 8. (No opinion/Don't know)

#### ASK RANDOM SUBSAMPLE A ONLY

IF there is a local service (ReliaBus = 1,2, 3, 4, 5, OR 7)

#### **FrqBus**

SHOW CARD 7

How would you rate the frequency of local buses?

- 1. Very frequent
- 2. Fairly frequent
- 3. Neither frequent nor infrequent
- 4. Fairly infrequent
- 5. Very infrequent"
- 6. (No local service)
- 7. (Do not use)
- 8. (No opinion/Don't know)

# ASK RANDOM SUBSAMPLE A ONLY

#### **Trainsat**

SHOW CARD 5

Now I would like to ask some questions about your train/underground/metro/light rail/tram services. How satisfied are you with

train/underground/metro/light rail/tram services?

- 1. Very satisfied
- 2. Fairly satisfied
- 3. Neither satisfied or dissatisfied
- 4. Fairly dissatisfied
- Very dissatisfied
- Don't use train/underground/metro/light rail/tram

#### ASK RANDOM SUBSAMPLE A ONLY

# RelMetro

SHOW CARD 6

How would you rate the reliability of the train/underground/metro/light rail/tram?

- 1. Very reliable
- 2. Fairly reliable
- 3. Neither reliable nor unreliable
- 4. Fairly unreliable
- 5. Very unreliable
- 6. (No local service)
- 7. (Do not use)
- 8. (No opinion/Don't know)

#### ASK RANDOM SUBSAMPLE A ONLY

IF there is a local service (RelMetro = 1, 2, 3, 4, 5 OR 7)

#### **FrqMetro**

SHOW CARD 7

How would you rate the frequency of the train/underground/metro/light rail/tram?

- 1. Very frequent
- 2. Fairly frequent
- 3. Neither frequent nor infrequent
- 4. Fairly infrequent
- 5. Very infrequent
- 6. (No local service)
- 7. (Do not use)
- 8. (No opinion/Don't know)

#### ASK ALL

#### Cyclane

SHOW CARD 8

How would you rate the provision of cycle lanes/cycle paths locally?

LOCALLY' REFERS TO WITHIN 5 MILES OF

THE RESPONDENT'S HOME.

Very good

Fairly good

Neither good nor poor

Fairly poor

Very poor

(No local cycle lanes)

(Do not use)

(No opinion/Don't know)

# Helpscreen:

This question relates to provision, not enforcement of cycle lanes/paths

# ASK ALL

#### **Pavement**

SHOW CARD 9

How would you rate the condition of pavements locally where you live?

- 1. Very good
- 2. Fairly good
- 3. Neither good nor poor
- 4. Fairly poor
- 5. Very poor
- 6. (Not many pavements in the area)
- 7. (Do not use)
- 8. (No opinion/Don't know)

#### Helpscreen:

This question relates to all aspects of the condition of the pavements. eg cleanliness, unevenness etc. All pavements are included, not just those that are paved

#### CHILDREN'S TRAVEL TO SCHOOL

#### BChTrav / QTCHTRAV.INC

ASKED FOR EACH CHILD AGED 5-16 IN TURN, ANSWERED BY HRP OR ANOTHER RESPONDENT AGED 16 OR OVER

# IF Aged 5-16.

#### **SchInt**

I'd now like to ask a few questions about your/the children's journey to and from school.

1. Press 1 and <Enter> to continue.

#### IF Aged 5-16.

# **SchDly**

Does [Name] make a daily journey to and from school?

- 1. Makes daily journey
- 2. No daily journey (e.g. educated at home/boarding school)
- 3. Left school (e.g. 16 and just left school)

IF Aged 5-16 and child makes a daily journey to and from school (SchDly = 1)

#### TravSc

And how does [Name] usually travel to school? CODE ONE ONLY, FOR THE LONGEST PART, BY DISTANCE, OF THE CHILD'S USUAL JOURNEY TO SCHOOL

IF DIFFERENT METHOD USED TO AND FROM SCHOOL, CODE METHOD TO SCHOOL.

- 1. Underground, metro, light rail, tram
- 2. Train
- 3. Public bus, minibus or coach
- School or local authority bus, minibus or coach
- 5. Motorcycle, scooter or moped"
- 6. Car or van
- 7. Taxi/minicab
- 8. Bicycle
- 9. On foot
- 97. Other (specify)

#### Helpscreen

If different methods used on different days of the week, code method used on the majority of days in the week

IF Aged 5-16 and child travels to school by 'other' method (TravSc=97)

# **XTravSc**

Please specify other answer.

If usually travels by car or van to school (TravSc=6)

# TravScW

And does [Name] usually travel to school with any children from a different household?

INTERVIEWER: ONLY INCLUDE OTHER CHILDREN ALSO GOING TO SCHOOL. THEY NEED NOT BE GOING TO THE SAME SCHOOL

- Yes
- 2. No

ASK ODD YEARS ONLY (Module B).

IF Aged 5-16 and child makes a daily journey to and from school (SchDly = 1)

#### HowSch

And how does [Name] **usually** travel home **from** school?

CODE ONE ONLY, FOR THE LONGEST PART, BY DISTANCE, OF THE CHILD'S USUAL JOURNEY FROM SCHOOL

- 5. Underground, metro, light rail, tram
- 6. Train
- 7. Public bus, minibus or coach
- School or local authority bus, minibus or coach
- 5. Motorcycle, scooter or moped"
- 6. Car or van
- 7. Taxi/minicab
- 8. Bicycle
- 9. On foot
- 97. Other (specify)

IF child travels from school by 'other' method (HowSch=97)

#### XHowSch

Please specify other answer. TEXT SHOULD BE NO MORE THAN 60 CHARACTERS

ASK ODD YEARS ONLY (Module B).

IF Aged 5-13 and child makes a daily journey to and from school (SchDly = 1)

# AccAd

When [Name] travels to or from school is he/she ...READ OUT...

NOTE: BUS DRIVERS DO NOT COUNT AS AN ACCOMPANYING ADULT

- 1. ...usually accompanied by an adult,
- 2. not usually accompanied by an adult,
- or sometimes accompanied and sometimes not?
- 4. (part of way accompanied, part of way not)

IF child is accompanied to school by an adult (AccAd = 1)

#### NotAlw1

SHOW CARD 16

What are the reasons [Name] usually travels to and from school with an adult?

CODE ALL THAT APPLY.

IF TOO YOUNG, PROBE: Why do you think he/she's too young?

- 1. Traffic danger
- 2. Child might get lost/doesn't know the way
- 3. Child might not arrive (on time)
- 4. Fear of assault/molestation by an adult
- 5. Fear of bullying by other children
- School too far away

- 7. Convenient to accompany child
- 97. Other reason (specify)

IF there is another reason why child does not usually travel to and from school on their own (NotAlw1 = 97)

#### XnotAlw1

Please specify other reasons.

ASK ODD YEARS ONLY (Module B). IF Aged 5-13

#### Roads

Is [Name] ever allowed to cross roads without being accompanied by an adult?

IF YES, PROBE: Is that always or sometimes? NOTE: IF ONLY ALLOWED TO CROSS SOME ROADS, CODE 'SOMETIMES'

- 1. Yes, (almost) always
- 2. Yes, sometimes/depends
- 3. No, never

IF child is always or sometimes allowed to cross roads without being accompanied by an adult (Roads = 1 or 2)

#### MainRd

And is [Name] allowed to cross main roads or only minor roads?

- 1. Main roads
- 2. Only minor roads

# **VEHICLE GRID**

# BVehNum / QVEHNUM.INC

#### ASK ALWAYS

# **IchEmp**

INTERVIEWER: ASK OR RECORD

May I just check is anyone in this household (are you) in paid employment?

NOTE: INCLUDE SELF-EMPLOYMENT

- 1. Yes (Someone in household working)
- 2. No-one in household working

NO DK, NO REFUSAL

IF a household member is in paid employment (IchEmp = 1)

#### **CarPool**

Some companies have a car-pool from which employees take a car when they need one. Does your household use cars from a company car-pool?

NOTE: AS A DRIVER

Yes
 No

#### Helpscreen:

Company pool cars are cars which are taken from an employer run pool and not necessarily the same one is taken each day. They are not counted as household vehicles and are not routed through the rest of the questionnaire.

#### ASK ALWAYS

#### UseVcI

SHOW CARD 17

Do you, or any members of your household, at present own or have continuous use of any of the motor vehicles listed on this card?

Please choose your answer from this card.
INCLUDE COMPANY CARS (IF AVAILABLE FOR PRIVATE USE)

DO NOT INCLUDE COMPANY CAR-POOL CARS – THESE ARE CARS EMPLOYEES CAN ACCESS WHEN THEY NEED ONE BUT ARE NOT AVAILABLE FOR CONTINUOUS PRIVATE USE

PLEASE REMEMBER TO INCLUDE NOT JUST CARS BUT ALSO LIGHT VANS, MOTOR BIKES, SCOOTERS AND MOPEDS

- 1. Yes
- 2. No

#### ASK ALWAYS

#### **BrokenV**

And are there any other motor vehicles which are broken down or not in use but which your household may begin to use in the next month?

- 1. Yes
- 2. No

Helpscreen: We ask about broken down vehicles in case they come back into use during the survey period.

IF household has continuous use of motor vehicle OR there are broken vehicles which may be used in the next month (UseVcl= 1 OR BrokenV=1)

#### **NoPlveh**

How many vehicles does your household own or have continuous use of at present?

INTERVIEWER: INCLUDE ANY BROKEN DOWN VEHICLES WHICH MAY BE IN USE WITHIN THE NEXT MONTH BUT EXCLUDE COMPANY POOL CARS

: 0..10

NO DK, NO REFUSAL

IF pick up interview is being conducted (StatusQ=2)

# NewVeh

When we completed the main interview together on [Date of Placement Interview], I asked you about any vehicles that your

household had regular use of:

(May I just check), have you acquired the use of any (other) vehicles since then but before the end of the travel diary week.

i.e before [end of travel week]

INCLUDE COMPANY CARS (IF AVAILABLE FOR PRIVATE USE)

DO NOT INCLUDE COMPANY CAR-POOL CARS - THESE ARE CARS EMPLOYEES CAN ACCESS WHEN THEY NEED ONE BUT ARE NOT AVAILABLE FOR CONTINUOUS PRIVATE USE

PLEASE REMEMBER TO INCLUDE NOT JUST CARS BUT ALSO LIGHT VANS, MOTOR BIKES, SCOOTERS AND MOPEDS

ENTER RESPONSE AND <ENTER>, THEN PRESS <END> TO GO TO THE NEXT PICK-UP QUESTION. SEE HELP SCREEN <F9> FOR HOUSEHOLD VEHICLE DEFINITION...

- 1. Yes
- 2. No

#### Helpscreen:

INCLUDE HOUSEHOLD OWNED available for all or part of the Travel Week, EMPLOYER OWNED available for all or part of the Travel Week. HIRED/BORROWED if household has FULL access for the WHOLE Travel Week TEMPORARILY OUT OF ACTION. VAN/LORRY if used or private use of any kind

IF Household has acquired new vehicle since placement interview (NewVeh = 1)

#### NewNo

How many other vehicles have you acquired since [start of travel week]?

ENTER RESPONSE AND <ENTER>, THEN PRESS <END> TO GO TO NEXT PICK-UP QUESTION

:1..10

NO DK, NO REFUSAL

#### **NumVeh**

(computed variable) Number of vehicles. PRECODED. PRESS ENTER TO CONTINUE

# BVehTab/ QTVEHTAB.INC

IF pick up interview and household has acquired new vehicle since main interview (StatusQ=2 AND NewVeh = 1)

#### WhenAcq

When did you acquire the use of your [first/second etc] additional vehicle?. Was it...READ OUT... NOTE: Travel week was from [date] to [date].

- 1. ...before the start of the Travel Week,
- 2. during the Travel Week,
- 3. or, after the end of the Travel Week?

IF Household acquired new vehicle during the Travel Week or does not know when they acquired the vehicle in relation to the Travel Week (WhenAcq = 2 OR DK)

#### DateAcq

Can you tell me the date on which you acquired the vehicle?

#### FOR EACH HOUSEHOLD VEHICLE

#### Make

What is the make of vehicle number [1, 2, 3, etc]. E.G. FORD, VAUXHALL, RENAULT, PEUGEOT

# FOR EACH HOUSEHOLD VEHICLE

#### Model

And the model? [1, 2, 3, etc]. E.G FIESTA, CLIO, MICRA, 106

IF the model is known (Model = Response)

# ModSpec

Is there a model type or specification for this vehicle? If so enter it here. [Vehicle number]. E.G 1.6, XR2i, TURBO, ESTATE, CONVERTIBLE, 5 DOOR, 4x4 INTERVIEWER: If 'no' press <ENTER> to

continue.

IT IS IMPORTANT THAT YOU COLLECT FULL DETAILS ABOUT THE VEHICLE AS YOU WILL NEED THIS INFORMATION FOR CODING LATER IN THE INTERVIEW

#### FOR EACH HOUSEHOLD VEHICLE

#### VehUse

CODE WHETHER the [Vehicle Make] [Vehicle Model]

- 1. is in regular use,
- 2. may begin to be used in the next month,
- 3. ONLY ASK AT PICK UP: vehicle acquired since placement?

IF household has regular use of the motor vehicle (VehUse=1)

# TypeVcI2

SHOW CARD 17

I would now like to ask about the [Vehicle Make] [Vehicle Model] [Model Specification] vehicle. Can you tell me the type of vehicle this is from the list on this card.

- 4-wheel car (side windows behind driver) (includes Multi Purpose Vehicles and people carriers
- 4-wheel drive passenger vehicle (side windows behind driver)(eg Landrover, Jeep or similar)
- 3. 3-wheel car (side windows behind driver)
- Minibus, motor-caravan, dormobile etc (side windows behind driver)
- 5. Light van (no side windows behind driver) (includes pick ups and car based vans)
- 6. Some other type of van or lorry
- 7. Motorcycle/scooter with sidecar
- 8. Motorcycle/scooter
- 9. Moped
- 10. Some other motor vehicle (specify)

IF household owns some other vehicle (TypeVcl2 = 10)

# **XOthType**

INTERVIEWER: Record other type of motor vehicle

#### FOR EACH HOUSEHOLD VEHICLE

IF household vehicle is a car, minibus, motor-caravan, dormobile, or van (TypeVcl2=1, 2, 3, 4, or 5)

#### PrivVcI

Is the [Vehicle Make] [Vehicle Model]...

- 1. privately owned
- 2. or is it a company vehicle?

#### Helpscreen:

PRIVATELY OWNED includes vehicles:

- being bought on hire purchase
- used continuously, i.e. for private as well as business purposes, by a self-employed respondent who owns the business and uses the vehicle as if owned, although the respondent may state that it is owned by the company

A COMPANY car is any car for which someone in the household pays company vehicle tax. It includes:

- cars supplied by an employer, spouse's employer etc.

Company cars provided exclusively for company business, i.e. where no private usage is permitted, should be excluded (at the first question on vehicle ownership or continuous use). Cars purchased from an employer should be coded as privately owned.

#### FOR EACH HOUSEHOLD VEHICLE

# HmnDriv

Who drives the most mileage in the [Vehicle Make] [Vehicle Model] (taken over the year as a whole)?

- 1. Person 1
- 2. Person 2
- 3. Person 3
- 4. Person 4
- 5. Person 5
- 6. Person 6
- 7. Person 7
- 8. Person 8
- 9. Person 9
- 10. Person 10

89. IF MAIN DRIVER NOT HOUSEHOLD MEMBER, ENTER 89

# FOR EACH HOUSEHOL VEHICLE

IF pick up interview (StatusQ=2)

### **StillGot**

INTERVIEWER: CODE OR ASK:

Does the household still have the [Vehicle Make]

[Vehicle Model]?

ENTER RESPONSE THEN <ENTER>, THEN PRESS <END> TO GO TO NEXT PICK-UP QUESTION

1. Yes

2. No

IF the household no longer has their vehicle at pick up ((StatusQ= 2 AND StillGot = 2)

#### WhenDis

Was the [Vehicle Make] [Vehicle Model] sold or disposed of...READ OUT...

NOTE: Travel Week was from [Date] to [Date]

- 1. ...before the start of the Travel Week,
- 2. during the Travel Week,
- 3. or, after the end of the Travel Week?

IF the household disposed of their vehicle during the Travel Week or does not know when it was disposed of (Whendis=2 OR DK)

#### **DateDis**

On what date did you sell or dispose of the [Vehicle Make] [Vehicle Model]?

#### ASK ALL HOUSEHOLDS

# **BlueBdg**

Does anyone in this household have a blue badge that allows them to park in disabled parking spaces?

INTERVIEWER: This badge was formerly referred to as the orange badge.

- 1. Yes
- 2. No

If a household member has a blue badge (BlueBdg=1)

#### **WhoBlue**

Which household member or members hold a blue badge?

INTERVIEWER: Code the household member(s) whose disability qualifies them

for a blue badge.

# CODE ALL THAT HOLD BADGES

- 1. Person 1
- 2. Person 2
- 3. Person 3
- 4. Person 4
- 5. Person 56. Person 6
- 7. Person 7
- 8. Person 8
- 9. Person 9
- 10. Person 10

# **Individual Questionnaire**

The individual questionnaire was changed in 2009 to allow 5 people per session rather than 4.

#### BSession/Session.INC

#### Ask ALL

#### Indint

I now want to ask some questions about travel patterns, including any problems you might have travelling.

1. Continue

# BWhoInt / QTWhoInt.INC

#### RECORD ALWAYS

#### WhoInt

ENTER THE NUMBER OF THE PERSON YOU WANT TO INTERVIEW (OR RECORD AS NOT AVAILABLE) FROM THE LIST BELOW

- 1. Person 1
- 2. Person 2
- 3. Person 3
- 4. Person 4
- 5. Person 5
- 6. Person 6
- 7. Person 7
- 8. Person 8
- o. Feisonio
- 9. Person 9
- 10. Person 10

NO DK, NO REFUSAL

# RECORD ALWAYS

#### IndQn

CODE WHETHER FACE TO FACE INTERVIEW, PROXY INTERVIEW, OR PERSON NOT AVAILABLE.

INTERVIEWER: IN GENERAL, FOR CHILDREN UNDER ELEVEN, INTERVIEW AN ADULT AND CODE AS 'PROXY'

- 1. Face to face
- 2. Proxy
- 3. Not available

NO DK, NO REFUSAL

#### **DISABILITIES THAT AFFECT TRAVEL**

BDisab / QTDisab.INC

ASK OF EACH PERSON AGED 16 OR OVER IN TURN (DVAge >= 16)

ASK ALL MobDiff

NAME

(First of all I want to ask some questions about any health problem or physical disability that affects travelling).

Do you have any disability or other long standing health problem that makes it difficult for you to do any of the following... READ OUT EACH IN TURN...

INTERVIEWER: INCLUDE PROBLEMS DUE TO OLD AGE.

CODE ALL THAT APPLY.

- 1. go out on foot?
- 2. use local buses?
- 3. get in or out of a car?
- 4. no difficulty with any of these (SPONTANEOUS)

IF does not have any mobility difficulties when using transport (MobDiff=4)

#### **OthDis**

And do you have any other disability of long standing health problem that limits your activities in any other way?

By 'long standing' I mean anything that has trouled you over a period of at least 12 months or that is likely to affect you over a period of at least 12 months.

- 1. Yes
- 2. No

IF respondent has health problem that makes it difficult for them to go out on foot (MobDiff = 1)

#### **Footout**

#### NAME

Do you go out on foot at all nowadays? IF YES, PROBE: on your own or only with someone to assist you

- 1. Yes, on own
- 2. Yes, only with someone to assist
- 3. No

NO DK, NO REFUSAL

IF respondent does not go out on foot alone (Footout = 2 or 3)

# GoOut

#### NAME

Is it impossible for you to go out alone on foot or could you manage it but with difficulty?

- 1. Impossible
- 2. Difficult

#### Ask on EVEN years only

If respondent is 16 or over and has difficulty going out on foot (If DVAge=>16 AND Mobdiff=1)

# WhlAid

SHOW CARD 18

Do you use any of the things on this card to help you go out?

INTERVIEWER: A POWERED WHEELCHAIR IS SIMILAR IN DESIGN TO A MANUAL

WHEELCHAIR EXCEPT IT IS POWERED.

- 1. Powered wheelchair
- 2. Manual wheelchair
- 3. Powered mobility scooter

- 4. Walking sticks
- 95. None of these
- 96. Other walking aid

Ask on EVEN years only. IF respondent has use of a wheelchair or mobility scooter (QwhlAid = 1, 2 or 3)

#### **PowWhUse**

SHOW CARD 19

How often do you go out in your wheel chair or on your mobility scooter?

- 1. 3 or more times a week,
- 2. Once or twice a week,
- 3. Less than that but more than twice a month,
- 4. Once or twice a month,
- Less than that but more than twice a year,
- 6. Once or twice a year,
- 7. Less than that or never

IF respondent has health problem that makes it difficult for them to use local buses (MobDiff = 2)

#### **DifBusY**

NAME

How does your disability or health problem make it difficult for you to use local buses?

PROBE: How else?

**CODE ALL THAT APPLY** 

- 1. Difficulty getting to and from the bus stop
- 2. Difficulty standing waiting at the bus stop
- 3. Difficulty identifying destination of bus
- 4. Difficulty getting on or off buses
- 5. Difficulty getting to and from the seat
- 6. Difficulty communicating with the driver/conductor
- 97. Other (please specify)

IF respondent's disability makes it difficult to use buses for other reason

(DifBus Y = 97)

# **XDifBusY**

NAME

Please specify other answer.

IF respondent has health problem that makes it difficult for them to use local buses (MobDiff = 2)

#### **BusOut**

NAME

Can I check, do you use local buses at all nowadays?

- 1. Yes
- 2. No

IF respondent does not use local buses at all nowadays (BusOut = 2)

# BusPrb95

NAME

**CODE FIRST THAT APPLIES** 

Is it because of a disability or health problems or because the bus service is poor or for some other reasons?

- 1. Disability or health problem
- 2. Poor bus service

## 3. Other (specify)

IF respondent does not use local buses at all nowadays for other reasons (BusPrb95=3)

#### XBusPb95

NAME

INTERVIEWER: Record other reason

Ask on EVEN years only.IF respondent has disability/long standing health problem that makes it difficult to go out on foot, use a local bus or get in or out of a car (MobDiff = 1, 2 or 3)

# SpecTr

NAME

SHOW CARD 20

As far as you know or have heard, are there any of these special transport services in your area for people who have difficulties in getting about?

CODE ALL THAT APPLY

- Dial-a-ride service
- 2. Supermarket bus
- 3. Hospital car or service
- 4. Day centre car or service
- 5. Shared taxi scheme
- 6. Taxi voucher scheme
- 7. Postbus
- 8. Community owned minibus
- 97. Other special service (specify)
- 98. (Don't know type/name of service)
- 99. (Not aware of any of these services)

IF respondent has heard of other special transport service (SpecTr = 97)

# XSpecTr

NAME

Please specify other answer.

Asked EVEN years only.

If respondent is aware of a special service (SpecTr is not 99)

# **SpecUs**

NAME

SHOW CARD 20

Do you use any of these special transport services?

# CODE ALL THAT APPLY

- 1. Dial-a-ride service
- 2. Supermarket bus
- 3. Hospital car or service
- 4. Day centre car or service
- 5. Shared taxi scheme
- 6. Taxi voucher scheme
- 7. Postbus
- 8. Community owned minibus
- Use services but don't know type/name of services used
- 97. Other special service (please specify)
- 98. (None of these)

If uses another special service (if SpecUs=97)

# **XSpecUs**

#### NAME

Please specify other answer. TEXT SHOULD BE NO MORE THAN 60 CHARACTERS

#### **METHODS OF TRANSPORT USED**

#### BMethod / QTMethod.INC

# ASK ALL YEARS

#### IntroC

NAME

I would now like to ask you some questions about how often [you use /Name uses] various forms of transport.

1. Press 1 and <Enter> to continue.

#### ASK ALL YEARS

#### PrivCar

Name

SHOW CARD 19

How frequently [do you/ does name] travel by private car? Do not include taxi.

PLEASE COUNT EACH SINGLE TRIP AS ONE JOURNEY AND EACH RETURN TRIP AS TWO.

# NOTE: ONLY INCLUDE TRAVEL WITHIN GREAT BRITAIN, OVER THE LAST YEAR OR SO

- 1. 3 or more times a week
- 2. Once or twice a week
- 3. Less than that but more than twice a month
- 4. Once or twice a month
- 5. Less than that but more than twice a year
- 6. Once or twice a year
- 7. Less than that or never

# ASK ALL YEARS. IF ever use bus (Busout <>No) Ordbus

NAME

SHOW CARD 21

How frequently do you use local buses?
PLEASE COUNT EACH SINGLE TRIP AS ONE
JOURNEY AND EACH RETURN TRIP AS TWO.
NOTE: ONLY INCLUDE TRAVEL WITHIN
GREAT BRITAIN, OVER THE LAST YEAR OR
SO.

- 1. 3 or more times a week
- 2. Once or twice a week
- 3. Less than that but more than twice a month
- 4. Once or twice a month
- 5. Less than that but more than twice a year
- 6. Once or twice a year
- 7. Less than that or never

# ASK ALL YEARS.

Coach

NAME

#### SHOW CARD 21

(How frequently do you/does name use) an express bus or coach within Great Britain? PLEASE COUNT EACH SINGLE TRIP AS ONE JOURNEY AND EACH RETURN TRIP AS TWO. NOTE: ONLY INCLUDE TRAVEL WITHIN GREAT BRITAIN, OVER THE LAST YEAR OR SO

- 1. 3 or more times a week
- 2. Once or twice a week
- 3. Less than that but more than twice a month
- 4. Once or twice a month
- 5. Less than that but more than twice a year
- 6. Once or twice a year
- 7. Less than that or never

#### ASK ALL YEARS.

#### Train

NAME

SHOW CARD 21

(How frequently do you/does name use) a train, not including underground, tram or light rail? PLEASE COUNT EACH SINGLE TRIP AS ONE JOURNEY AND EACH RETURN TRIP AS TWO. NOTE: ONLY INCLUDE TRAVEL WITHIN GREAT BRITAIN,

OVER THE LAST YEAR OR SO.

- 1. 3 or more times a week
- Once or twice a week
- 3. Less than that but more than twice a month
- 4. Once or twice a month
- 5. Less than that but more than twice a year
- 6. Once or twice a year
- 7. Less than that or never

#### ASK ALL YEARS.

# TaxiCab

NAME

SHOW CARD 21

(How frequently do you/ does name use) a taxi/minicab?

PLEASE COUNT EACH SINGLE TRIP AS ONE JOURNEY AND EACH RETURN TRIP AS TWO NOTE: ONLY INCLUDE TRAVEL WITHIN GREAT BRITAIN, OVER THE LAST YEAR OR SO.

- 1. 3 or more times a week
- 2. Once or twice a week
- 3. Less than that but more than twice a month
- 4. Once or twice a month
- 5. Less than that but more than twice a year
- 6. Once or twice a year
- 7. Less than that or never

# ASK ALL YEARS

# **Plane**

NAME

SHOW CARD 21

(How frequently do you/does name take) an internal air flight within Great Britain? PLEASE COUNT EACH SINGLE TRIP AS ONE JOURNEY AND EACH RETURN TRIP AS TWO.

NOTE: ONLY INCLUDE TRAVEL WITHIN GREAT BRITAIN, OVER THE LAST YEAR OR SO.

- 1. 3 or more times a week
- 2. Once or twice a week
- 3. Less than that but more than twice a month
- 4. Once or twice a month
- 5. Less than that but more than twice a year
- 6. Once or twice a year
- Less than that or never

# ASK ALL YEARS (Modules A and B)

IF age is 1 or over and respondent goes out on foot (DVAge >1 AND Footout is not 3)

#### Walk

NAME

SHOW CARD 21

How frequently do you walk anywhere for 20 minutes or more without stopping. Please count each single trip as one journey and each return trip as two?

INCLUDE ALL WALKS, WHETHER FOR PLEASURE OR WITH A PURPOSE.

IF ROUND TRIP, COUNT AS ONE JOURNEY NOTE: ONLY INCLUDE TRAVEL WITHIN GREAT BRITAIN, OVER THE LAST YEAR OR SO.

- 1. 3 or more times a week
- 2. Once or twice a week
- 3. Less than that but more than twice a month
- 4. Once or twice a month
- 5. Less than that but more than twice a year
- 6. Once or twice a year
- 7. Less than that or never

# Helpscreen:

Children in pushchairs do not count as walking

#### **CYCLING**

BCycle / QTCycle.INC

ALL QUESTIONS ASKED OF EACH PERSON AGED 5 OR OVER IN TURN (DVAGE=>5)

#### ASK ALL

# GenCycle

NAME

(The next few questions are about cycling.) Excluding exercise bikes, do you... READ OUT...

- 1. ...own a bicycle yourself,
- 2. have regular use of a bicycle owned by someone else,
- 3. or have no regular use of a bicycle?

IF respondent regularly uses bicycle owned by someone else (GenCycle = 2)

# CycElse

#### NAME

Is that bicycle owned by someone in your household or someone outside the household?

- Someone in the household
- 2. Someone outside the household

#### ASK ALL

# Cycle12

NAME

(May I just check,) have you ridden a bicycle during the last 12 months, (that is since [this date last year])?

- 1. Yes
- 2. No
- 3. Don't know / Can't remember

#### Helpscreen:

This means independently riding a bicycle. Do not count riding on a child seat or bicycle attached to an adults

If has ridden bike in last year (Cycle12=1)

# **Bicycle**

NAME

SHOW CARD 21

How frequently do you / does name use a bicycle? PLEASE COUNT EACH SINGLE TRIP AS ONE JOURNEY AND EACH RETURN TRIP AS TWO NOTE: ONLY INCLUDE TRAVEL WITHIN GREAT BRITAIN, OVER THE LAST YEAR OR SO.

- 1. 3 or more times a week
- 2. Once or twice a week
- 3. Less than that but more than twice a month
- 4. Once or twice a month
- 5. Less than that but more than twice a year
- 6. Once or twice a year

#### Helpscreen:

This means independently riding a bicycle. Do not count riding on a child seat or bicycle attached to an adult's

IF respondent has ridden bike in last 12 months (Cycle12 = 1)

# CycRoute

NAME

SHOW CARD 22

When you cycled in the last 12 months, where did you usually cycle? Please choose an answer from this card.

- 1. ...mainly on the road,
- mainly on pavements, cycle paths or cycle lanes that were not part of a road,
- mainly off the road in parks, open country, or private land,
- 4. or on a variety of different surfaces?

#### CHILDREN AS FRONT/REAR PASSENGERS

BCarPas / QTCarPas.INC

Asked ODD years only. IF aged 0 – 15 (DVAge <=15)

#### **CarPass**

NAME

SHOW CARD 23

When you travel by car where do you usually sit?

- 1. Always in the front,
- 2. Usually in the front,
- 3. Always in the back,
- 4. Usually in the back,
- 5. No usual position,
- 6. Does not travel by car,
- 7. Don't know (Spontaneous Only)

NO DK

#### **DRIVING LICENCE**

BDrLic / QTDrLic.INC

ASKED OF EACH PERSON AGED 16 OR OVER IN TURN (DVage=> 16)

ASK ALL

# **DLFull**

NAME

Do you hold a full driving licence valid in Great Britain to drive either a car, or a motorcycle, scooter or moped?

INCLUDE: DISQUALIFIED DRIVERS AND INTERNATIONAL PERMITS/OTHER LICENCES VALID IN THE UK.

- 1. Yes
- 2. No

If respondent has full driving licence (DLFull = 1)

# DLTyp95

NAME

Is it for a car only, a motorcycle only or for both, or is it for a car with special adaptations?

THE CODES AFTER THE " APPLY TO LICENCES ISSUED AFTER JUNE 1990

INTERVIEWER: ASK RESPONDENT TO CHECK DRIVING LICENCE

- 1. Car (A or B) / (B)
- 2. Car (A or B) / (B) (AUTOMATIC ONLY)
- 3. Both car and motorcycle (A&D)/(A&B)
- 4. Motorcycle (D) / (A)/P
- 5. Car with special adaptations (A restricted, B)
- 6. Moped (E) / (P)

IF driving licence is for both a car and motorcycle (DLTyp95 = 3)

#### CarMot95

NAME

May I just check, have you actually passed a test to drive a motorcycle of over 125CC?

- 1. Yes
- No

IF respondent has licence for a car (DLTyp95 =1, 2, 3 OR 5)

#### Drive95

NAME

Do you drive... READ OUT ...

CODE AUTOMATIC CAR AS AN ORDINARY CAR

#### CODE ALL THAT APPLY

- ...an ordinary car (without special adaptations for people with disabilities),
- ...a car with special adaptations for people with disabilities,
- 3. ...or some other kind of vehicle?
- 4. (no longer drive)

#### Helpscreen:

Adaptations for babies / young children don't count unless they are for a specific disability.

IF respondent drives some other kind of vehicle (Drive95 = 3)

#### **XOthVeh**

NAME

INTERVIEWER: DESCRIBE THIS OTHER TYPE OF VEHICLE

IF (respondent uses cars from a company car-pool OR owns or has continuous use of a vehicle OR household may begin to use broken down vehicle in the next month) AND (respondent drives a car or other vehicle (Carpool = 1 OR UseVcl=1 OR BrokenV=1) AND (Drive95=1, 2 or 3)

# VehUsu

NAME

READ OUT IF MORE THAN ONE VEHICLE (May I check) which is the car/(vehicle) you usually drive?

INTERVIEWER: ENTER VEHICLE NUMBER OR CODE 89 IF INFORMANT USUALLY DRIVES A NON-HOUSEHOLD CAR

- 1. Vehicle 1
- 2. Vehicle 2
- 3. Vehicle 3
- 4. Vehicle 4
- 5. Vehicle 5
- 6. Vehicle 6
- 7. Vehicle 7
- 8. Vehicle 8
- 9. Vehicle 9
- 10. Vehicle 9
- 11. Vehicle 10
- 89. Usually drives non household vehicle

If respondent has a licence for a car, automatic car, car and motorcycle, or car with adaptations AND no longer drives (DLType95=1, 2, 3 or 5 OR Carmot95=Response AND Drive95=4)

#### **NoDrivN**

NAME

Why do you not drive at the moment?

CODE ALL THAT APPLY

- Family or friends can drive me when necessary
- 2. Other forms of transport available
- 3. Cost of insurance
- 4. Cost of buying a car
- 5. Other general motoring costs
- 6. Environmental reasons
- Safety concerns / Nervous about driving
- 8. Physical difficulties/disabilities/health problems
- 9. Too old
- 10. No access to a car
- 11. Banned
- 12. Not interested in driving / don't like driving
- 13. Busy/congested roads
- 96. Other

If respondent does not drive for some other reason (NoDrivN = 96)

#### **XNodriv**

NAME

INTERVIEWER: EXPLAIN WHY INFORMANT NO LONGER DRIVES.

IF respondent does not hold a full driving licence or only has a motorcyle or moped licence, and is older than 59 ((DLFull = 2 OR DLTyp95 = 4 OR DLTyp95 = 6) AND (DVAge > 59))

#### EvDLic95

NAME

Have you ever held a full driving licence valid in Great Britain to drive a car?

- 1. Yes
- 2. No

If respondent does not hold a full driving licence or only has a moped or motorcycle licence and is older than 59 and respondent did once have a licence

(DLFull=2 OrR DLTyp95=6) AND (DVage>59) AND (EvDLic95=1)

# NolicN

NAME

Why do you/does name no longer hold a licence? CODE ALL THAT APPLY

- Family or friends can drive me when necessary
- 2. Other forms of transport available
- 3. Cost of insurance
- 4. Cost of buying a car
- 5. Other general motoring costs
- 6. Safety concerns/Nervous about driving
- Physical difficulties/disabilities/health problems
- 8. Too old
- 9. No access to a car

- 10. Banned
- 11. Not interested in driving/don't like driving
- 12. Licence expired
- 13. Other (specify)

If other reason for no longer holding a licence (NoLicN = 13)

#### **XNoLicN**

NAME

INTERVIEWER: EXPLAIN WHY INFORMANT NO LONGER HOLDS A LICENCE.

IF respondent once held a full driving licence to drive a car or respondent no longer drives (EvDLic95 = 1 OR Drive95 = 4)

# LastDr95

NAME

How old were you when you last drove?

IF respondent has full driving licence for car, motorcycle, scooter, or moped (DLFull = 1)

# **DLAge**

NAME

How old were you when you FIRST obtained a full licence?

: 12..99

IF respondent does not have a full driving licence for a car, motorcycle, scooter or moped and respondent has never held a full driving licence for a car (DLFull = 2 AND EvDLic95 = 2)

#### **DLProv**

NAME

Do you hold a provisional driving licence for a car, motorcycle, scooter or moped?

- 1. Yes
- 2. No

If respondent has a provisional licence for a car, motorcycle, scooter or moped (DLProv = 1)

# ProTyp95

NAME

Is it for a car only, a car and motorcycle, a car with special adaptations or something else?

**CODE FIRST THAT APPLIES** 

- 1. Car only
- 2. Car and motorcycle
- 3. Car with special adaptations
- 5. Motorcycle, scooter or moped only
- 4. Something else (SPECIFY)

IF provisional licence is for some other vehicle (ProTyp95 = 5)

# XProTp95

NAME

INTERVIEWER: Record other answer

IF the respondent has a provisional licence for a car, automatic car or car with adaptations (ProTyp95=1,2,3)

## **PDrivSt**

Are you currently learning to drive?

- 1 Yes
- 2. No

If respondent is 17 or over and doesn't have a provisional licence OR is not currently learning to drive (DVAge>=17 AND (DLProv=2 or PDrivSt=2))

#### **ResNDN**

NAME

SHOW CARD 24

We are interested to know why some people do not drive. Please look at this card which shows reasons for not driving and tell me which apply to you/name?

# CODE ALL THAT APPLY

- Family or friends can drive me when necessary
- 2. Other forms of transport available
- 3. Cost of learning to drive
- 4. Cost of insurance
- 5. Cost of buying a car
- 6. Other general motoring costs
- 7. Environmental reasons
- 8. Safety concerns/Nervous about driving
- Physical difficulties/disabilities/health problems
- 10. Too old
- 11. Too busy to learn
- 12. Put off by theory/practical driving test
- 13. Not interested in driving
- 14. Busy/congested roads
- 15. Driving without a licence (Spontaneous only)
- 96. Other

If other reason why they do not drive (ResNDN=97)

#### **XResNDN**

Interviewer, please record other reason(s)

If more than one answer why they do not drive (ResNDN = more than one response)

# **ResNDNM**

NAME

SHOW CARD 24

And, which one of these would you say was your/his/her main reason for not holding a driving licence?

#### CODE ONE ONLY

- Family or friends can drive me when necessary
- 2. Other forms of transport available
- 3. Cost of learning to drive
- 4. Cost of insurance
- 5. Cost of buying a car
- Other general motoring costs
- 7. Environmental reasons
- 8. Safety concerns/Nervous about driving
- Physical difficulties/disabilities/health problems
- 10. Too old
- Too busy to learn
- 12. Put off by theory/practical driving test
- 13. Not interested in driving

- 14. Busy/congested roads
- 15. Driving without a licence (Spontaneous only) 96. Other

If other main reason why they do not drive (ResNDNM=96)

#### **XResNDNM**

INTERVIEWER, please record which other reason is the main reason. If there was only one other reason you can enter 'see prev' rather than typing the full reason again.

#### DrivLik

NAME

Are you likely to learn to drive?

INTERVIEWER: If Yes PROBE for time scale.

Code first that applies

- 1. within the next year
- 2. within the next five years
- 3. within the next 10 years
- 4. in more than ten years time
- never

# EDUCATION, PAID WORK AND JOURNEY PLANNING

#### BILO / QTILO.INC

ASKED OF EACH PERSON AGED 16 OR OVER IN TURN (DVage=>16)

# ASK ALL

#### EdAttn1

I would now like to ask you a few questions about your education and employment.

Do you have any educational qualifications for which you received a certificate?

- 1. Yes
- 2. No

# Helpscreen:

If the respondent is unsure, then educational qualifications are usually obtained at school, college or university. Respondent need not have the certificate in their possession NOW - just must have received one once.

IF does not have any educational qualifications (EdAttn1 = 2)

# EdAttn2

Do you have any professional, vocational or other work-related qualifications for which you received a certificate?

- 1. Yes
- 2. No

# Helpscreen:

Respondent need not have the certificate in their possession NOW - just must have received one once.

IF has a qualification (EdAttn1 = 1 OR EdAttn2 =

#### EdAttn3

NAME

Was your highest qualification....

- 1. at degree level or above
- 2. or another kind of qualification?

#### Helpscreen:

Do not attempt to give any guidance, or express any opinion of your own about any of the terms used. If respondents say they are unsure what counts as a 'certificate' or 'degree-level' (or any other term), reassure them that we would like them to make their own best judgement of how to answer

#### ASK ALL

#### Wrking

NAME

Did you do any paid work in the 7 days ending Sunday the [date of last Sunday], either as an employee or as self-employed?

- 1. Yes
- 2. No

#### Helpscreen:

Take respondent's definition, but it must be PAID work. PAID WORK means ANY work FOR PAY OR PROFIT done in the reference week, including Saturday jobs, casual work (eg baby-sitting, running a mail order club, etc.) children with a paper round etc, even though they may still be at school, work by 'retired'.

Include self-employed people if they work in their own business, professional practice, or farm for the purpose

of earning a profit.

Exclude nurses in training under Project 2000 and other student nurses.

IF respondent did not do any paid work and aged less than 63 if female or less than 65 if male (Wrking = 2 and DVAge<63/65)

# **SchemeET**

NAME

Were you on a government scheme for employment training?

- 1. Yes
- 2. No

IF respondent was not on a government training scheme OR not working and aged more than 62 if female or more than 64 if male (SchemeET = 2 or (Wrking=2 and DVAge>=63/65))

#### **JbAway**

NAME

Did you have a job or business that you were away from?

- 1. Yes
- 2. No

3. Waiting to take up a new job/business already obtained

#### Helpscreen:

Only code YES if there is definitely a job to return to.

Take the respondent's definition of whether they are in paid work or not. If they are unsure: a job exists if there is a definite arrangement between an employer and an employee for work on a regular basis, whether work is full or part time.

Long term absence from work, except career breaks: if total absence exceeds 6 months, a person has a job only if full or partial pay has been received during

absence and they expect to return to same employer.

Career breaks - as above except pay not necessary.

Seasonal workers 'between seasons' (ie not currently working) should be coded 2. (Note, the odd week of sick leave during the working season should be treated the same as in other work, and coded 1.

Casual workers - code No even if expect to work for employer again in future.

IF respondent was not away from a job or business OR was waiting to take up a new job (JbAway = 2 OR 3)

# **OwnBus**

NAME

Did you do any unpaid work in that week for any business that you own?

- 1. Yes
- 2. No

#### Helpscreen:

The people we expect to answer Yes here are those whose work contributes directly to a business, farm, or professional practise that they own, but who receive no pay or profits. EXCLUDE unpaid voluntary work done for charity etc.

IF not doing any unpaid work for own business (OwnBus = 2)

# RelBus

NAME

...or that a relative owns?....

- 1. Yes
- No

#### Helpscreen:

The people we expect to answer Yes here are those whose work contributes directly to a business, farm, or professional practise OWNED

BY A RELATIVE, but who receive no pay or profits (e.g. a wife doing her

husband's accounts or helping with family business).

EXCLUDE unpaid voluntary work done for charity etc.

IF respondent is not away from job and did not do unpaid work for own business or one that a relative owns (JbAway=2 and RelBus = 2)

#### Looked

#### NAME

Thinking of the 4 weeks ending Sunday the [Date of last Sunday], were you looking for any kind of paid work or government training scheme at any time in those 4 weeks?

- 1. Yes
- 2. No
- 3. Waiting to take up a new job or business already obtained

#### Helpscreen:

'Looked for paid work' may cover a wide range of activities and you should NOT try to interpret the phrase for the respondent.

Looking in the paper for vacancies is an active form of search.

Looking for work on government scheme requires an approach to the agency.

IF respondent was looking for a job or waiting to take up a new job or business already obtained (Looked=1 or 3, OR JbAway= 3)

#### HowLong

SHOW CARD 25

#### NAME

How long have you been looking/were you looking for paid work/a place on a govenment scheme

- 1. Not yet started
- 2. Less than 1 month
- 3. 1 month or more, less than 3 months
- 4. 3 months or more, less than 6 months
- 5. 6 months or more, less than 12 months
- 6. 12 Months or more

IF respondent was looking for a job or waiting to take up a new job already obtained (Looked=1, or 3 OR JbAway= 3)

#### **StartJ**

# NAME

If a job or a place on a government scheme had been available in the week ending Sunday the [date of last Sunday], would you have been able to start within 2 weeks?

- 1. Yes
- No

IF respondent was not looking for paid work or did not have a job that they were away from (Looked = 2 OR StartJ = 2)

#### YInAct

NAME

What was the main reason you (did not seek any work in the last 4 weeks/would not be able to start in the next 2 weeks?)

- Student
- 2. Looking after the family/home
- 3. Temporarily sick or injured
- 4. Long-term sick or disabled
- 5. Retired from paid work
- 6. Other reasons

#### Helpscreen:

There is no predetermined definition of any of the categories at this question; you should accept the respondent's answer.

Do not prompt the categories. If, exceptionally, an answer covers more than one coding category, ask which is the main reason and code that one only.

#### Computed variable

#### DVILO3a

DV for ILO in employment - 3 categories

- InEmp (employed)
- Unemp (unemployed)
- EcInAct (economically inactive)

# Computed variable

#### DVILO4a

DV for ILO in employment - 4 categories

- 1. InEmpXuf
- 2. UFW
- 3. Unemp
- 4. EcInAct

#### BEDUC / QTEduc.INC

ASKED OF EACH PERSON, IN TURN, WHO ARE AGED 16 OR OVER, AND ARE WORKING OR ON A TRAINING SCHEME OR AWAY FROM A JOB OR WAITING TO TAKE UP A JOB OR LOOKED FOR WORK IN LAST 4 WEEKS OR ARE NOT LOOKING FOR WORK BECAUSE THEY ARE A STUDENT

(DVAGE=>16 AND (WRKING=1 OR SCHEMEET=1 OR JBAWAY=1 OR 3 OR LOOKED=1 OR YINACT=1))

# **EducN**

#### NAME

Is name / are you at present attending a school or college, either full time or part time?

- 1. Yes full time
- 2. Yes part time
- 3. No

#### TRANSPORT-RELATED BARRIERS TO WORK

BTrEmp / QTTrEmp.INC

If respondent is aged 16-70 (DVAge16-70)

#### **PrbJobN**

NAME

In the past 12 months have you/has name turned down a job or decided not to apply for a job you were interested in due to problems with transport?

- 1. Yes turned down a job
- 2. Yes decided not to apply for a job
- 3. No

If turned down job or decided not to apply for a job because of transport problems (PrbJobN = 1 or 2)

# PrbTyp1

NAME

What sort of problems with transport were these? CODE ALL THAT APPLY

- 1. Too far
- 2. Car not available
- Don't have a current driving licence/can't drive
- 4. Cost of petrol
- 5. Lack of parking facilities
- 6. Cost of parking
- 7. Traffic congestion/roadworks
- 8. Inadequate public transport
- 9. Cost of using public transport
- 10. Personal physical difficulties/disability
- 11. Personal safety concerns
- 97. Other (specify)

IF respondent had other problem with transport (PrbTyp1=97)

# XPrbTyp1

NAME

Please specify other answer.

#### **LAST PAID JOB**

BLastJb / QTLastJb.INC

ASKED OF ALL IN TURN, IF THEY ARE 16 OR OVER AND UNEMPLOYED OR ECONOMICALLY INACTIVE (DVAGE =>16 AND DVIL03a = 2 OR 3)

#### ASK ALL

# **Everwk**

NAME

Have you ever had a paid job, apart from casual or holiday work?

- 1. Yes
- 2. No

IF has had a paid job (Everwk = 1)

# **DtJbL**

NAME

When did you leave your last PAID job?

FOR DAY NOT GIVEN....ENTER 15 FOR DAY FOR MONTH NOT GIVEN....ENTER 6 FOR MONTH

THIS QUESTION DOES NOT INCLUDE CASUAL OR HOLIDAY WORK

#### Helpscreen:

If day and month are not volunteered readily, only probe as follows:

day....if in last 12 months month....if in last 24 months.

#### **MAIN JOB DETAILS**

#### BMainJb / QTMainJb.INC

ASKED OF ALL IN TURN, IF THEY ARE 16 OR OVER AND EMPLOYED OR HAVE EVER HAD A PAID JOB (DVAge >= 16 AND (DVIL03a = 1 OR EVERWK=1))

#### ASK ALL

#### IndD

NAME

**CURRENT OR LAST JOB** 

What did/(does) the firm/organisation you work(ed) for mainly make or do (at the place where you work(ed))?

DESCRIBE FULLY - PROBE MANUFACTURING OF PROCESSING OF DISTRIBUTING ETC. AND MAIN GOODS PRODUCED, MATERIALS USED, WHOLESALE OF RETAIL ETC.

#### ASK ALL

# OccT

NAME

JOB TITLE CURRENT OR LAST JOB What was/(is) your (main) job (in the week ending Sunday the [date of last Sunday]?

#### Helpscreen:

REFERENCE PERIOD: MAIN job in reference week or last job if ever worked.

DEFINITION OF MAIN JOB: respondents with more than one job should decide themselves which is their main job. Only if they are unable to do so should the LFS criterion be applied: the job which was the largest number of hours.

#### ASK ALL

# OccD

NAME

CURRENT OR LAST JOB
What did/(do) you mainly do in your job?
CHECK SPECIAL QUALIFICATIONS/TRAINING
NEEDED TO DO THE JOB

ASK ALL

#### Stat

#### NAME

Were/(Are) you working as an employee or were/(are) you self-employed?

- 1. Employee
- 2. Self-employed

#### Helpscreen:

The division between employees and selfemployed is based on RESPONDENTS' OWN ASSESSMENT of their employment status in their main job.

Freelancers can be employed or self-employed. If respondent cannot decide which they are, ask if they are invoicing another company for work carried out **and** are responsible for their own tax and NI. If so, then they are self-employed.

IF respondent is/was an employee (Stat = 1)

# **SVise**

#### NAME

In your job, do/(did) you have formal responsibility for supervising the work of other employees? DO NOT INCLUDE PEOPLE WHO ONLY SUPERVISE:

- children, e.g. teachers, nannies, childminders
- animals
- security or buildings, e.g. caretakers, security guards
- Yes
- 2. No

IF respondent did supervise other employees (SVise = 1)

### **SViseDesc**

#### NAME

Please describe the type of responsibility you have/(had) for supervising the work of other employees.

INTERVIEWER: PROBE FOR WHO AND WHAT IS BEING SUPERVISED

IF respondent is/was an employee (Stat = 1)

#### **EmpNo**

# NAME

How many people work(ed) for your employer at the place where you work(ed)?

Were there...READ OUT

- 1. ...1 to 24,
- 2. 25 to 499,
- 3. or 500 or more employees?

#### Helpscreen:

We are interested in the size of the local unit of the establishment at which the respondent works but we only want the number of employees working for the **same employer** as the respondent. Thus at sites shared by several organisations we would not include all employees - just those working for the respondent's employer. The 'local unit' is considered to be the geographical location where their job is mainly carried out. Normally this will consist of a single

building, part of a building, or at the largest a selfcontained group of buildings.

It is the total number of employees at the respondent's workplace that we are interested in, not just the

number employed within the particular section or department in which he/she works.

If a respondent works from a central depot or office (e.g. a service engineer) base, then the answer is the number of people who work at or from the central location. Note that many people who work 'from home' have a base office or depot that they communicate with. It may even be true of some people who work 'at home' (e.g. telecommuter who retains a desk or some minimal presence in an office). If in doubt, accept the respondent's view of whether or not there is a wider establishment outside the home that they belong to for work purposes.

For self-employed people who are subcontracted for any significant (respondent's definition) length of time to work in a particular place (e.g. building site), that is their place of work.

IF respondent was/is self employed (Stat = 2)

# Solo

#### NAME

Were/(are) you working on your own or did/(do) you have employees?

# ASK OR RECORD

- on own/with partner(s) but no employees
- 2. with employees

#### Helpscreen:

The following should not be counted as employees. They should be excluded from the total number of employees at SENO:

- -Any relative who is a member of the informant's household.
- -Any partners in a partnership (as they would also be self employed)

For self-employed people who are subcontracted for any significant (respondent's definition) length of time to work in a particular place (e.g building site) that is their place of work.

If the informant is unable to decide whether they employ anyone or not then code 1 ('on own/with partner(s) but no employees") should take priority.

IF respondent works/has worked with employees (Solo = 2)

# SENo

#### NAME

How many people did/(do) you employ at the place where you work(ed)?

Were/(Are) there ... READ OUT ...

- l. ...1 to 24,
- 2. or, 25 or more?

#### Helpscreen:

We are interested in the size of the 'local unit of the establishment' at which the respondent works in terms of total number of employees. The 'local unit' is considered to be the geographical location where their job is mainly carried out. Normally this will consist of a single building, part of a building, or at the largest a self-contained group of buildings.

It is the total number of employees at the respondent's workplace that we are interested in, not just the number employed within the particular section or department in which he/she works.

The following should not be counted as employees. They should be excluded from the total number of employees at SENO:

- -Any relative who is a member of the informant's household.
- -Any partners in a partnership (as they would also be self employed)

For self-employed people who are subcontracted for any significant (respondent's definition) length of time to work in a particular place (e.g building site) that is their place of work.

ASK ALL

#### **FtPtWk**

NAME

In your (main) job were/(are) you working... READ OUT ...

- 1. ...full time,
- 2. or part time?

# Helpscreen:

We are interested in SELF-ASSESSMENT - let the RESPONDENT decide whether the job is fulltime or part-time.

# INCOME

BIncme / QTIncme.INC

ASKED OF ALL IN TURN, IF THEY ARE 16 OR OVER (DvAge >= 16)

ASK ALL

Incme

NAME

SHOW CARD 26

This card shows a number of possible sources of income. Can you tell me whether you personally receive income from any of these? I do not need to know which.

PRESS <F9> FOR SOURCES OF INCOME SHOWN ON CARD L

CODE 1 IF INFORMANT RECEIVES INCOME FROM ANY OF THESE SOURCES CODE 2 IF INFORMANT STATES THAT THEY HAVE NO SOURCE OF INCOME.

- 1. Income received
- 2. No source of income

#### Helpscreen:

We ask about income because it has a strong influence on people's travel patterns - e.g. how far they travel and by what methods. Knowing about the travel patterns of people on different incomes helps the Department for Transport to meet the needs of people on low incomes, for example, by ensuring that enough buses are available in the areas where they live.

This question is designed to remind the respondent of all possible sources of income which are to be included in the next questions. You do not need to enter these sources - simply code 1 if they have any of the sources of income on the card (shown below) or 2 if they have no source of income.

SHOW CARD 26.

Earned Income/ Salary

Income from self employment

Pension (state, private or from former employer)
Child Benefit

Disabled Person's Tax Credit (formerly Disability Working Allowance)

Disability Living Allowance

Other state benefits or allowances e.g.

- Working Families Tax Credit
- Jobseeker's Allowance
- Income Support
- Housing Benefit
- Council Tax Benefit
- Incapacity Benefit (formerly NI Sickness/Invalidity Benefit)
- Maternity Allowance/Statutory Maternity Pay
- Attendance Allowance
- Invalid Care Allowance
- Severe Disablement Allowance
- Widow/Widowers'/Bereavement Benefits Interest from savings, building society, investments etc.

Other regular allowances (e.g. maintenance from former partner, annuity, student grant etc)
Other sources.

If respondent received income (Incme = 1)

#### IncGrp

NAME

SHOW CARD 27 (SEE APPENDIX K)

Which of the letters on this card represents your own gross income from all sources mentioned? By gross income, I mean income from all sources before deductions for income tax, National Insurance etc. Please just tell me the letter. INTEVIEWER - PLEASE TYPE IN THE LETTER

#### Helpscreen:

Income from shares / dividends are included.

We ask about income because it has a strong influence on people's travel patterns - e.g. how far they travel and by what methods. Knowing about the travel patterns of people on different incomes helps the Department for Transport to meet the needs of people on low incomes, for example, by ensuring that enough buses are available in the areas where they live

If respondent is the Household Reference Person AND the number of adults in the household is greater than 1 (QTHComp.NumAdult > 1)

#### HIncGrp

NAME

SHOW CARD 27 (SEE APPENDIX K)
INTERVIEWER: IF YOU ALREADY KNOW THAT
THIS IS A ONE PERSON HOUSEHOLD, YOU
CAN ENTER THE SAME ANSWER GIVEN AT
THE PREVIOUS QUESTION [Letter entered at
IncGrp]

And now think of the income of the household as a whole. Which of the letters on this card represents the gross income of the WHOLE household? INTEVIEWER - PLEASE TYPE IN THE LETTER

#### Helpscreen:

Income from shares / dividends are included. We ask about income because it has a strong influence on people's travel patterns - e.g. how far they travel and by what methods. Knowing about the travel patterns of people on different incomes helps the Department for Transport to meet the needs of people on low incomes, for example, by ensuring that enough buses are available in the areas where they live.

#### **LOCATION OF WORK**

# BWorkPI / QTWorkPI.INC

ASKED OF ALL IN TURN, IF THEY ARE 16 OR OVER AND EMPLOYED (DVAge >= 16 AND DVIL03a = 1)

#### ASK ALL

#### **WkPlace**

NAME

[Thinking about your/his/her main job] When you go to work do you... READ OUT

- 1. ...go to the same place every time,
- 2. go to the same place on at least 2 days running each week,
- 3. go to different places,
- or work at home or in the same building or grounds as your home.

#### Helpscreen:

Informants can only have one usual place of work. This will be a place they visit on at least 2 consecutive days per week for at least 4 consecutive weeks.

If the respondent has two work places he/she visits regularly (2 consecutive days per week or more, etc), then the one visited **most frequently** is treated as the usual place of work. If both are visited with the same frequency the one **furthest away from home** is the usual place of work.

IF respondent goes to the same workplace each time or at least 2 days a week (WkPlace = 1 or 2)

#### WkRef

NAME

Where do you go to work?

ADD IF NECESSARY: Can you tell me the town or area?

INTERVIEWER: TYPE IN FIRST FEW LETTERS
OF PLACE NAME TO ENTER CODING
FRAME. IF THE PLACE IS NOT LISTED, TYPE
XXX AND CODE AS 9999997 (NOT
LISTED/DON'T KNOW)
ON EXITING CODING FRAME PRESS ENTER
TO MOVE TO NEXT QUESTION.

Conputed variable

#### WkUrbCd

City Centre code for urban areas

IF respondent works in a town (WkUrbCd = 1..22 OR WkUrbCd = 24..48)

#### WkTown

NAME

Is it within [X minutes walk of X]?

- 1. Within
- 2. Not within

See Appendix L for "Where do you work" lookup table.

IF respondent works in an urban area (WkUrbCd = 50, 89 AND UrbRural = 1..14, 89)

# WkOthUrb

NAME

Is it within 5 mins walk of the main shopping/business centre?

- 1. Within
- 2. Not within

IF respondent goes to the same workplace each time or at least 2 days a week (WkPlace = 1 or 2)

#### WkAdd1

NAME

What is the address of your usual place of work? INTERVIEWER: obtain as full an address as possible, including postcode if respondent Can supply this. If the respondent is unsure of exact address/ postcode, please record the Name of their employer/office and as much of the address as they can provide.

Use <ctrl + R> if respondent does not wish to provide the address.

Enter first line of the address.

INTERVIEWER: The journey to work is the most frequently travelled journey for many People. This information will allow the exact distance of this journey to be calculated.

If first line of work address entered (WkAdd1 = Response)

#### WkAdd2

NAME

Address of usual place of work.

INTERVIEWER: ENTER NEXT LINE OF THE ADDRESS

OR PRESS <ENTER> KEY IF NO MORE.

DO NOT ENTER POSTCODE HERE.

If second line of work address entered (WkAdd2 = Response)

#### WkAdd3

NAME

Address of usual place of work.

INTERVIEWER: enter next line of the address

Or press <enter> key if no more.

DO NOT ENTER POSTCODE HERE.

If third line of work address entered (WkAdd3 = Response)

# WkAdd4

NAME

Address of usual place of work.

INTERVIEWER: enter next line of the address

Or press <enter> key if no more.

DO NOT ENTER POSTCODE HERE.

If first line of work address entered (WkAdd1 =

# Response) WkPC

NAME

What is the postcode of your usual place of work? INTERVIWER: Use <CTRL + K> if does not know.

If work postcode given (WkPC = Response)

# WkKnow

INTERVIEWER: Record whether the respondent knew their work place address, including full postcode, or whether they had to look it up.

- Knew work place address including post code,
- 2. Looked it up,
- 3. Did not provide full postcode/Other

#### TRAVEL TO WORK

BWkMeth / QTWkMeth.INC

ASKED OF ALL IN TURN, IF THEY ARE 16

OR OVER AND WORK AT SAME PLACE EVERY TIME, AT LEAST 2 DAYS A WEEK OR GOES TO DIFFERENT PLACES (DVAge>=16 AND (WkPlace = 1, 2 or 3))

ASK ALL

#### WkTrav

NAME

How do you usually travel to work?
THIS QUESTION APPLIES FOR THE MAIN JOB,
THAT IS THE JOB IN WHICH RESPONDENT
USUALLY WORKS THE MOST HOURS.
CODE ONE ONLY, FOR THE LONGEST PART,
BY DISTANCE, OF THE RESPONDENT'S
USUAL JOURNEY TO WORK.

- 1. Underground, metro, light rail, tram
- 2. Train
- 3. Bus, minibus or coach
- 4. Motorcycle, scooter or moped
- 5. Car or van
- 6. Taxi/minicab
- 7. Bicycle
- 8. On foot
- 97. Other (specify)

#### Helpscreen:

Only Use 'other' code at WkTrav if none of the following apply:

Code 1 (tube) for Tyne & Wear Metro, Greater Manchester Metrolink, Glasgow Underground, Croydon Tramlink, West Midlands Metro, Sheffield Supertram, and Docklands Light Railway.

Code 3 (bus) for coaches, works bus, contract buses and minibuses.

Code 5 (car) for works vans, firms car, and transit vans.

Leave following as 'other': lorry, plane, works abroad.

If the respondent has two work places he/she visits regularly (2 consecutive days per week or more, etc), then the one visited **most frequently** is treated as the usual place of work. If both are visited with the same frequency the one **furthest away from home** is the usual place of work.

If respondent travels to work some other way (WkTrav = 97)

#### XWkTrav

NAME

INTERVIEWER: Please record how informant usually travels to work.

Remember to recode WkTrav 1 to 8 where possible.

If respondent now says they work and live in the same premises then please go back and amend WkPlace

#### Helpscreen:

Only Use 'other' code at WkTrav if none of the following apply:

Code 1 (tube) for Tyne & Wear Metro, Greater Manchester Metrolink, Glasgow Underground, Croydon Tramlink, West Midlands Metro, Sheffield Supertram, and Docklands Light Railway.

Code 3 (bus) for coaches, works bus, contract buses and minibuses.

Code 5 (car) for works vans, firms car, and transit vans.

Leave following as 'other': lorry, plane, works abroad

Ask ODD years only. If travels to work by motorcycle, scooter or moped, car or van or taxi/minicab (WkTrav = 3,4 OR 5)

#### WkRoad

NAME

SHOW CARD 28

And on your journey to work, which of these types of road do you travel on?

INTERVIEWER NOTE: We are interested in all road types used, not just the ones covering the greatest distance.

CODE ALL THAT APPLY.

- Motorway
- Dual carriageway
- 3. Other major roads (other A roads)
- Local road in a city or town (including B roads)
- Local road outside a city or town (including B roads)
- 6. Other (please specify)

Ask ODD years only. If travels to work on other type of road (WkRoad=6)

# XWkRoad

NAME

INTERVIEWER: Please record details of other type of road used"

Ask ODD years only. If respondent normally travels to work by car or van (WkTrav = 5)

#### **WkDrive**

NAME

When travelling to work are you...READ OUT

- 1. ...usually the driver,
- 2. usually the passenger
- 3. or sometimes driver and sometimes passenger

Ask ODD years only. If usually travels to work by car (WkTrav=5)

#### WkLift

NAME

SHOW CARD 29

When travelling to work, how often, if at all do you give a lift to or receive a lift from a work colleague?

INTERVIEWER NOTE: PLEASE **DO NOT**INCLUDE GIVING PEOPLE LIFTS PART OF THE
WAY (E.G. PICKING UP FROM BUS STOP).

- 1. 3 or more times a week
- 2. Once or twice a week

- 3. Less than that but more than twice a month
- 4. Once or twice a month
- 5. Less than that but more than twice a year
- 6. Once or twice a year
- 7. Less than that or never

Ask ODD years only. If respondent drives to work (WkDrive = 1 OR 3)

#### **ParkWrk**

NAME

SHOW CARD 30

Where do you usually park your [car/van] when you drive to work?

- 1. on the street
- on a driveway
- 3. in a garage
- 4. in a park-and-ride car park
- 5. in another public car park
- 6. in a firm/work car park
- 7. in another private car park
- (DOES NOT USUALLY PARK AT/NEAR WORKPLACE)

#### **WORKING AT HOME**

BWkHome / QTWkHome.INC

ASKED OF ALL IN TURN, IF THEY ARE 16 OR OVER AND IN EMPLOYMENT (DVage=>16 AND DVILO3a=1)

ASK ALL

#### **OftHome**

NAME

SHOW CARD 29

How often, if at all, do you/does name work from home instead of going to your (usual) place of work?

INTERVIEWER: WE ARE INTERESTED IN WHETHER THE RESPONDENT IS WORKING AT HOME INSTEAD OF GOING TO THEIR (USUAL) PLACE OF WORK. DO NOT INCLUDE IF ADDITIONAL TO NORMAL WORKING HOURS

(E.G. ADDITIONAL WORK AT HOME IN EVENINGS OR WEEKEND), AND DO NOT INCLUDE SELF-EMPLOYED PEOPLE (E.G. PLUMBERS) DOING ADMINISTRATIVE PAPERWORK.

DO NOT INCLUDE PEOPLE WHO WORK AT HOME FOR PART OF THE DAY AND GO TO THEIR (USUAL) PLACE OF WORK FOR PART.

- 1. 3 or more times a week
- 2. Once or twice a week
- 3. Less than that but more than twice a month
- 4. Once or twice a month
- 5. Less than that but more than twice a year
- 6. Once or twice a year
- 7. Less than that or never

If works at home once or twice a month, or more often (Ofthome=1, 2, 3, or 4)

#### **HomedayN**

NAME

On which days of the week do you usually work from home or does it vary?

CODE ALL THAT APPLY

- 1. Monday
- 2. Tuesday
- 3. Wednesday
- 4. Thursday
- 5. Friday
- 6. Saturday
- 7. Sunday

If works at home less than one or twice a year (Ofthome=7)

#### **PossHmN**

NAME

Can I check, in your (main) job, would it be possible to do any of your/his/her kind of work at home instead of travelling to work?

IF IN THEORY POSSIBLE BUT EMPLOYER DOES NOT ALLOW CODE 'YES'.

IF IN THEORY POSSIBLE IF HAD NECESSARY EQUIPMENT (E.G. LAPTOP, SEWING MACHINE), CODE YES.

IF YES: Is that all of your work, most of your work or just some of your work?

- Yes could do all of your/his/her work from home
- Yes could do most of your/his/her work from home
- Yes could do some of your/his/her work from home
- No could not do any of your/his/her work from home

If works at home at least once or twice a year (Ofthome=1-6)

#### WkMuch

How much of your/his/her kind of work could you/he/she do from home instead of travelling to work?

Could you/he/she do...READ OUT...
CONSIDER WHAT WOULD IN THEORY BE
POSSIBLE IF HAD NECESSARY EQUIPMENT
(E.G. LAPTOP, SEWING MACHINE)
AND EMPLOYER ALLOWED HOME WORKING

- 1. ...all of Your/his/her work,
- 2. ...most of Your/his/her work,
- 3. ...or some of Your/his/her work from home

IF respondent doesn't work from home but could or does work from home but not always (Ofthome =1-6 or PosshOm=1-3)

# **YNotWkHN**

NAME

Why do you not work at home (more often) in your present (main) job?

CODE ALL THAT APPLY

- Work at home as much as I can given nature of work
- Do not have a computer/modem/fax/telephone at home
- Do not have other necessary equipment at home
- 4. Employer / manager does not allow it
- 5. Employer/manager does not encourage it
- 6. Just prefer not to
- 7. No space to work at home
- 8. Children at home
- 9. Need to meet with colleagues
- 10. Like contact with colleagues at place of work
- 11. Need to meet with customers
- 97. Other reason (Please specify)

If other reason for not working at home (YNotWkHN=97)

#### **XYNotWkHN**

NAME

Please specify other reasons.

TEXT SHOULD BE NO MORE THAN 60 CHARACTERS

If works at home at least once or twice a year or works at home for part of day at least once or twice a year (OfTHome =1-6)

#### WkTech

NAME

SHOW CARD 31

When you works at home, do you/does name usually use any of these for work purposes?

IF YES, PROBE: Which do you/does name use?

- 1. Telephone or mobile phone
- PC, laptop or PDA
- Printer
- 4. Internet- broadband access
- 5. Internet dial up access
- Remote access to your employers/office network
- 7. Fax,
- 8. No none of these

# **EASE/DIFFICULTY OF TRAVELLING TO WORK**

BWkDiff / QTWkDiff.INC

ASKED OF ALL IN TURN, IF THEY ARE 16 OR OVER AND WORK AT SAME PLACE EVERY TIME, AT LEAST 2 DAYS A WEEK OR GOES TO DIFFERENT PLACES (DVAge>=16 AND (WkPlace = 1, 2 or 3))

If respondent travels to work by car or motorbike (WkTrav = 4 OR 5)

CarW

NAME

I'm now going to ask a few questions about how easy or difficult you find it to travel to work, and why.

Do you usually experience any difficulties with travelling to or from work by [car/van] / [motorcycle/scooter/moped]?

IF YES, PROBE: What difficulties?

# CODE ALL THAT APPLY

- 1. No no difficulties
- 2. Too far
- 3. Car not available
- 4. Don't have a current driving licence/can't drive
- 5. Cost of petrol
- 6. Lack of parking facilities
- Cost of parking
- 8. Traffic congestion/roadworks
- 9. Inadequate public transport
- 10. Cost of using public transport
- 11. Personal physical difficulties/disability
- 12. Personal safety concerns
- 97. Other (specify)

IF respondent experiences some other difficulty (CarW = 97)

#### **XCarW**

NAME

specify other answer.

If respondent has more than one difficulty (CarW > 1)

# CarWM

NAME

And which **one** of these things creates most difficulty?

# CODE ONE ONLY

- 1. No no difficulties
- 2. Too far
- 3. Car not available
- 4. Don't have a current driving licence/can't drive
- 5. Cost of petrol
- 6. Lack of parking facilities
- 7. Cost of parking
- 8. Traffic congestion/roadworks
- 9. Inadequate public transport
- 10. Cost of using public transport
- 11. Personal physical difficulties/disability
- 12. Personal safety concerns
- 97. Other (specify)

If respondent has some other difficulty (CarWM = 97)

# **XCarWM**

NAME

Please specify other answer.

If respondent goes to work by car, van, motorbike, scooter, or moped (WkPlace=1, 2, or 3 AND WkTrav= 4 or 5)

#### **CarsEas**

SHOW CARD 32

Suppose for some reason you could no longer use a car/van/motorbike/scooter/moped for travelling to or from work. How easy or difficult would it be to make this journey some other way? Please take your answer from this card.

INTERVIEWER NOTE: THE QUESTION REFERS TO ANY PRIVATE MOTOR VEHICLE. IT IS AIMING TO FIND OUT HOW EASY IT WOULD BE FOR THE RESPONDENT TO USE OTHER FORMS OF TRANSPORT. IF THE RESPONDENT SAYS THAT IT WOULD BE IMPOSSIBLE CODE 'VERY DIFFICULT.

- 1. Very easy
- 2. Fairly easy
- 3. Neither easy nor difficult
- 4. Quite difficult
- 5. Very difficult

If respondent goes to work by car, van, motorbike, scooter, or moped (WkPlace=1, 2, or 3 AND WkTrav= 4 or 5)

#### Worknew

How would you travel to work instead? CODE ALL THAT APPLY

- 1. Go by taxi/minicab
- 2. Go by public transport
- 3. Go on foot
- 4. Go on bicycle

97. Other

Could not do in any other way (spontaneous only)

If would travel in another way (Worknew=97)

#### **XWorkNew**

NAME

Please specify other answer.

TEXT SHOULD BE NO MORE THAN 60 CHARACTERS

IF respondent does not travel to work in a private car or motorbike (WkTrav = 1, 2, 5, 6, 7, 8, 97)

#### **OthW**

NAME

(I'm now going to ask a few questions about how easy or difficult you find it to travel to work, and why.)

Do you usually experience any difficulties with travelling to or from work

by[underground/metro/light rail/tram] / [train] / [bus/minibus/coach] / [taxi/minicab] / [bicycle] / [foot]?

IF YES, PROBE: What difficulties? CODE ALL THAT APPLY

- 1. No, no difficulties
- 2. Too far/long journey
- 3. Journey not possible by public transport
- 4. Unreliable public transport
- Cost of using public transport/taxis
- 6. Poor information about public transport services
- 7. Poor connections
- 8. Finds public transport unpleasant

- 9. Personal disability
- 10. Concerns over personal safety
- 11. Traffic congestion/roadworks
- 12. Lack of/no cycle lanes
- 13. The weather
- 97. Other (specify)

IF respondent experiences some other difficulty (OthW = Other)

#### **XOthW**

NAME

Please specify other answer.

If respondent has more than one difficulty (OthW > 1)

#### **OthWM**

NAME

And which **one** of these things creates most difficulty?

CODE ONE ONLY

- 1. No, no difficulties
- 2. Too far/long journey
- 3. Journey not possible by public transport
- 4. Unreliable public transport
- 5. Cost of using public transport/taxis
- Poor information about public transport services
- 7. Poor connections
- 8. Finds public transport unpleasant
- 9. Personal disability
- 10. Concerns over personal safety
- 11. Traffic congestion/roadworks
- 12. Lack of/no cycle lanes
- 13. The weather
- 97. Other (specify)

IF respondent has some other difficulty (CarWM = Other)

#### **XOthWM**

NAME

Please specify other answer.

# SHOPPING

BShDiff / QTShDiff.INC

ALL QUESTIONS ASKED OF MAIN FOOD SHOPPER (FROM DVSHOP)

# **FdShp**

NAME

SHOW CARD 33

Now some questions about shopping. How do you usually do your main food shopping? INTERVIEWER NOTE: IF THE RESPONDENT VISITS A SUPERMARKET TO CHOOSE AND BUY FOOD AND THEN ARRANGES FOR IT TO BE DELIVERED, CODE AS 1 (GO TO SHOPS/MARKET IN PERSON).

- 1. Go to shops/market in person
- Someone else goes to shops for me (e.g friend, relative, carer)
- 3. Order online for home delivery
- 4. Order by phone for home delivery
- 5. Order by post for home delivery
- 96. Other

# FdDel

NAME

SHOW CARD 34

And how often (if at all) do you have food or drink delivered to the home that you have ordered by phone, post or the internet?

**EXCLUDE MILK AND TAKE AWAY MEALS** 

- 3 or more times a week
- 2. Once or twice a week
- 3. Less than that but more than twice a month
- 4. Once or twice a month
- 5. Less than that but more than twice a year
- 6. Once or twice a year
- 7. Less than that or never

#### **FdFreq**

SHOW CARD 34

And how often nowadays do you / does name go to a shop to buy food or drink for the home?

Do not include going to buy lunch or a takeaway.

- 1. 3 or more times a week
- 2. Once or twice a week
- 3. Less than that but more than twice a month
- 4. Once or twice a month
- 5. Less than that but more than twice a year
- 6. Once or twice a year
- 7. Less than that or never

If does food shopping in person (Fdshp=1)

# TravSh

NAME

How do you usually travel when you do your main food shopping?

CODE ONE ONLY, FOR THE LONGEST PART, BY DISTANCE, OF THE

RESPONDENT'S USUAL JOURNEY TO THE SHOPS.

IF DIFFERENT METHOD TO GET TO SHOPS AND RETURN HOME,

CODE METHOD TO GET HOME

IF NO USUAL METHOD, ASK ABOUT THE LAST TIME

- 1. Underground, metro, light rail, tram
- 2. Train
- 3. Bus, minibus or coach
- 4. Motorcycle, scooter or moped
- 5. Car or van
- 6. Taxi/minicab
- 7. Bicycle
- 8. On foot
- 9. Does shopping online/shopping delivered
- 97. Other (please specify)

If other mode of travelling to do shopping (TravSh=97)

#### **XTravSh**

NAME

Please specify other answer

TEXT SHOULD BE NO MORE THAN 60 CHARACTERS

If usual mode is home delivery (FdShp = 3, 4, or 5)

#### **DelStrt**

SHOW CARD 35

Can I just check how long ago did you start having your main food shop delivered to your home? INTERVIEWER NOTE: THIS QUESTION REFERS TO THE VERY FIRST TIME THE RESPONDENT HAD FOOD DELIVERED, EVEN IF THERE HAS BEEN A BREAK FROM HOME DELIVERY SINCE.

- 1. Less than 3 months ago
- 2. 3 months or more but less than 6 months ago
- 3. 6 months or more but less than 1 year ago
- 4. 1 year or more but less than 2 years ago
- 5. 2 years or more but less than 3 years ago
- 6. 3 years ago or longer

IF respondent usually does the food shopping in a car or motorbike (TravSh=4 OR 5)

#### CarS

NAME

Do you usually experience any difficulties with travelling by [car/van] /

[motorcycle/scooter/moped] when you do your main food shopping?

IF Yes, PROBE: What difficulties?

CODE ALL THAT APPLY

- 1. No, no difficulties
- 2. Too far/ long journey
- 3. Cost of petrol
- 4. Lack of parking facilities
- 5. Cost of parking
- 6. Personal disability
- 7. Difficulty carrying shopping to car
- 8. Concerns over personal safety
- 9. Traffic congestion/roadworks
- 10. Rely on non-household member taking them shopping
- 11. The weather
- 97. Other (please specify)

IF respondent experiences other difficulty with travelling to or from food shopping (CarS = 97)

# **XCarS**

NAME

Please specify other answer.

IF respondent experiences more than one difficutly (CarS more than 1 response)

# **CarSM**

NAME

And which **one** of these things creates most difficulty?

#### CODE ONE ONLY

- 1. No, no difficulties
- 2. Too far/ long journey
- 3. Cost of petrol
- 4. Lack of parking facilities
- Cost of parking
- 6. Personal disability
- 7. Difficulty carrying shopping to car
- 8. Concerns over personal safety
- 9. Traffic congestion/roadworks
- Rely on non-household member taking them shopping
- 11. The weather
- 97. Other (please specify)

IF respondent experiences some other difficulty (CarSM = 97)

#### **XCarSM**

NAME

Please specify other answer.

If usual method of doing shopping is car, van, motorbike, moped or scooter (TravSh=3, or 4)

# **ShpEas**

NAME

SHOW CARD 36

Suppose for some reason you could no longer use a [car/van/motorbike/scooter/moped] for the main food shopping, how easy or difficult do you think it would be to make this journey some other way? Please take your answer from this card.

INTERVIEWER NOTE: IF THE RESPONDENT SAYS THAT IT WOULD BE IMPOSSIBLE CODE 'VERY DIFFICULT'.

- 1. Very easy
- 2. Fairly easy
- 3. Neither easy nor difficult
- 4. Quite difficult
- 5. Very difficult

If usual method of doing shopping is car, van, motorbike, moped or scooter (TravSh=4 or 5)

# **ShpTroN**

SHOWCARD 37

And how would you do the main food shopping if you could not go by

[car/van/motorbike/scooter/moped]

- 1. Ask someone else to do it for me
- 2. Use another form of transport
- 3. Get a home delivery
- Not do a main shop but use the local shops more regularly instead

If would use another form of transport (ShpTroN=2)

#### **ShpTrans**

SHOW CARD 38

And which form of transport would you use? CODE ALL THAT APPLY

- 1. Taxi/minicab
- 2. Underground, metro, light rail, tram
- 3. Bus, minibus or coach

- 4. Train
- 5. On foot
- 6. Bicycle
- 97. Other (please specify)

If other form of transport would be used (ShpTrans=97)

# XShpTran

NAME

Please specify other answer.

TEXT SHOULD BE NO MORE THAN 60 CHARACTERS

IF respondent does not usually do the food shopping in a private vehicle or online (TravSh = 1, 2, 3, 6, 7, 8 OR 97)

#### **OthS**

NAME

Do you usually experience any difficulties with travelling by [underground/metro/light rail/tram] / [train] / [bus/minibus/coach] / [taxi/minicab] / [bicycle] / [foot] when you do your main food shopping?

IF Yes, PROBE: What difficulties?

CODE ALL THAT APPLY

- 1. No, no difficulties
- 2. Too far/long journey
- 3. Journey not possible by public transport
- 4. Unreliable public transport
- 5. Cost of using public transport/taxis
- Poor information about public transport services
- 7. Poor connections
- 8. Finds public transport unpleasant
- 9. Personal disability
- 10. Concerns over personal safety
- 11. Traffic congestion/roadworks
- 12. Difficulties carrying the shopping
- 13. Difficulties managing with children
- 14. The weather
- 97. Other (specify)

IF respondent experiences some other difficulties when travelling for main food shopping (OthS = 97)

# **XOthS**

NAME

Please specify other answer.

IF there is more than one reason which creates difficulty when travelling for the main food shopping (OthS more than 1 response)

# **OthSM**

NAME

And which **one** of these things creates most difficulty?

CODE ONE ONLY

- 1. No, no difficulties
- 2. Too far/long journey
- 3. Journey not possible by public transport
- 4. Unreliable public transport
- 5. Cost of using public transport/taxis

- Poor information about public transport services
- 7. Poor connections
- 8. Finds public transport unpleasant
- 9. Personal disability
- 10. Concerns over personal safety
- 11. Traffic congestion/roadworks
- 12. Difficulties carrying the shopping
- 13. Difficulties managing with children
- 14. The weather
- 97. Other (specify)

IF there is some other reason which creates difficulty (OthSM = 97)

#### **XOthSM**

NAME

Please specify other answer.

#### TRANSPORT DIFFICULTIES

BDemTr / QTDemTr.INC

ASKED EVEN YEARS ONLY OF ALL IN TURN, IF THEY ARE 16 OR OVER (DVAge>=16)

Ask all - even years only

#### **OthdifN**

NAME

SHOW CARD 39

(Apart from anything you have already mentioned) do you / does [name] have any transport difficulties for any of these types of journey?

CODE ALL THAT APPLY

- 1. Travelling to the doctors surgery
- Travelling to hospital
- 3. Visiting friends/relatives at their home
- 4. Travelling to other social activities, including taking children
- 5. Taking the children to school
- 6. Travelling to school/college/university
- 7. Travelling for any other reason (specify)
- 8. No difficulties with any of these

Ask Even years only. IF respondent has transport difficulties for some other journey purpose (OthDif = 7)

# **XOthDif**

NAME

PLEASE SPECIFY OTHER REASON FOR TRAVELLING.

Ask Even years only. IF respondent has transport difficulties travelling to the doctors/hospital (OthDif = 1)

# YDiff1

NAME

What difficulties do you experience when travelling to the doctors surgery?

#### CODE ALL THAT APPLY

- 1. Too far/long journey
- 2. Journey not possible by public transport
- 3. Unreliable public transport
- 4. Cost of using public transport/taxis
- Poor information about public transport services
- 6. Poor connections
- 7. Finds public transport unpleasant
- 8. Don't have current driving licence/can't drive
- 9. Cost of petrol
- 10. Lack of parking facilities
- 11. Cost of parking
- 12. Personal disability
- 13. Concerns over personal safety
- 14. Traffic congestion/roadworks
- 97. Other (SPECIFY)

Ask Even years only. IF respondent has other transport difficulties with travelling to the doctors/hospital (YDiff1 = 97)

#### XYDiff1

NAME

PLEASE SPECIFY OTHER ANSWER.

Ask Even years only. If respondent has difficulties travelling to the hospital (OthDifN=2)

#### **YDiffH**

What difficulties do you have when travelling to hospital?

#### **CODE ALL THAT APPLY**

- 1. Too far/long journey
- 2. Journey not possible by public transport
- 3. Unreliable public transport
- 4. Cost of using public transport/taxis
- Poor information about public transport services
- 6. Poor connections
- 7. Finds public transport unpleasant
- 8. Don't have current driving licence/can't drive
- 9. Cost of petrol
- 10. Lack of parking facilities
- 11. Cost of parking
- 12. Personal disability
- 13. Concerns over personal safety
- 14. Traffic congestion/roadworks
- 97. Other (SPECIFY)

Ask Even years only. If respondent has difficulties travelling to the hospital for other reasons (YDiffH=97)

#### XYDiffH

NAME

PLEASE SPECIFY OTHER ANSWER

Ask Even years only. IF respondent has transport difficulties when visiting friends/relatives at their home (OthDifN =3)

#### YDiff2

NAME

What difficulties do you experience when visiting friends/relatives at their home?

#### CODE ALL THAT APPLY

- 1. Too far/long journey
- 2. Journey not possible by public transport
- 3. Unreliable public transport
- 4. Cost of using public transport/taxis
- Poor information about public transport services
- 6. Poor connections
- 7. Finds public transport unpleasant
- 8. Don't have current driving licence/can't drive
- 9. Cost of petrol
- 10. Lack of parking facilities
- 11. Cost of parking
- 12. Personal disability
- 13. Concerns over personal safety
- 14. Traffic congestion/roadworks
- 97. Other (SPECIFY)

Ask Even years only. IF respondent has other transport difficulties when visiting friends/relatives at their home (YDiff2 = 97)

#### XYDiff2

NAME

PLEASE SPECIFY OTHER ANSWER. TEXT SHOULD BE NO MORE THAN 60 CHARACTERS

Ask Even years only. IF respondent has transport difficulties when travelling to other social activities (OthDifN = 4)

# YDiff3

NAME

What difficulties do you experience when travelling to other social activities?

#### **CODE ALL THAT APPLY**

- 1. Too far/long journey
- 2. Journey not possible by public transport
- 3. Unreliable public transport
- 4. Cost of using public transport/taxis
- Poor information about public transport services
- 6. Poor connections
- 7. Finds public transport unpleasant
- 8. Don't have current driving licence/can't drive
- 9. Cost of petrol
- 10. Lack of parking facilities
- 11. Cost of parking
- 12. Personal disability
- 13. Concerns over personal safety
- 14. Traffic congestion/roadworks
- 97. Other (SPECIFY)

Ask Even years only. IF respondent has other transport difficulties when travelling to other social activities (YDiff3 = 97)

# XYDiff3

NAME

PLEASE SPECIFY OTHER ANSWER.

Ask Even years only. IF respondent has transport difficulties when when taking the children to school/social activities etc (OthDifN = 5)

#### YDiff4

#### NAME

What difficulties do you experience when taking the children to school?

#### CODE ALL THAT APPLY

- 1. Too far/long journey
- 2. Journey not possible by public transport
- 3. Unreliable public transport
- Cost of using public transport/taxis
- Poor information about public transport services
- 6. Poor connections
- 7. Finds public transport unpleasant
- 8. Don't have current driving licence/can't drive
- Cost of petrol
- 10. Lack of parking facilities
- 11. Cost of parking
- 12. Personal disability
- 13. Concerns over personal safety
- 14. Traffic congestion/roadworks
- 97. Other (SPECIFY)

Ask Even years only. IF respondent has other transport difficulties when taking the children to school (YDiff4 = 97)

#### XYDiff4

NAME

PLEASE SPECIFY OTHER ANSWER.

Ask Even years only. IF respondent has transport difficulties when travelling to school/college/university (OthDifN = 6)

# YDiff5

#### NAME

What difficulties do you experience when travelling to school/college/university?

#### **CODE ALL THAT APPLY**

- 1. Too far/long journey
- 2. Journey not possible by public transport
- 3. Unreliable public transport
- 4. Cost of using public transport/taxis
- Poor information about public transport services
- 6. Poor connections
- 7. Finds public transport unpleasant
- 8. Don't have current driving licence/can't drive
- 9. Cost of petrol
- 10. Lack of parking facilities
- 11. Cost of parking
- 12. Personal disability
- 13. Concerns over personal safety
- 14. Traffic congestion/roadworks
- 97. Other (SPECIFY)

Ask Even years only. IF respondent has other transport difficulties when travelling to school/college/university (YDiff5 = 97)

#### XYDiff5

NAME

#### PLEASE SPECIFY OTHER ANSWER.

Ask Even years only. IF respondent has transport difficulties when travelling for some other journey purpose (OthDifN = 7)

#### YDiff6

#### NAME

What difficulties do you experience when travelling: [other journey purpose]? CODE ALL THAT APPLY

- 1. Too far/long journey
- 2. Journey not possible by public transport
- 3. Unreliable public transport
- 4. Cost of using public transport/taxis
- Poor information about public transport services
- 6. Poor connections
- 7. Finds public transport unpleasant
- 8. Don't have current driving licence/can't drive
- 9. Cost of petrol
- 10. Lack of parking facilities
- 11. Cost of parking
- 12. Personal disability
- 13. Concerns over personal safety
- 14. Traffic congestion/roadworks
- 97. Other (SPECIFY)

Ask Even years only. IF respondent has other transport difficulties when travelling for some other journey purpose (YDiff6 = 97)

#### XYDiff6

NAME

PLEASE SPECIFY OTHER ANSWER.

#### ROAD ACCIDENTS INVOLVING ADULTS

BAccid / QAccid.INC

ASKED OF ALL IN TURN, IF THEY ARE 16 OR OVER (DVAge>=16)

# ASK ALL

#### AccInt

NAME

INTERVIEWER: THE NEXT QUESTIONS CONCERN ROAD ACCIDENTS. PLEASE BE AWARE THIS MAY BE A SENSITIVE TOPIC FOR SOME RESPONDENTS.

#### ASK ALL

# **Accident**

NAME

In the last 3 years, that is since [Date], have you been in any type of road accident, no matter how minor?

Please include any accidents in which you were involved as a pedestrian, driver, passenger, cyclist or motorcyclist, even if no other party were involved.

Only include incidents that happened on a public road, including pavements and cycle lanes on the public road.

- 1. Yes
- 2. No

If respondent has been in accident (Accident=1)

#### Acc3Yr

#### NAME

And how many times have you been involved in a road accident, no matter how minor, in the last 3 years?

INTERVIEWER: IF THE RESPONDENT DOESN'T KNOW HOW MANY TIMES PRESS <Ctrl K>

:1..97

If respondent has been in accident and answered question about number of accidents in past 3 years (Accident=1 AND Acc3Yr=RESPONSE, DK)

#### Acc12Mn

#### NAME

And how many times have you been involved in a road accident within the last 12 months, that is since [Date]?

INTERVIEWER: IF THE RESPONDENT DOESN'T KNOW HOW MANY TIMES PRESS <Ctrl K>

: 0..97

If respondent has been in accident (Accident=1)

#### Injury3

#### NAME

Thinking again about the last 3 years, that is since [Date], have you been in a road accident on a public road in which you were injured in some way?

Please include incidents where you were in a vehicle, on a bicycle or motorbike, or a pedestrian, even if no other party was involved.

INTERVIEWER ONLY INCLUDE INCIDENTS WHERE THE RESPONDENT WAS DIRECTLY INVOLVED - DO NOT INCLUDE INCIDENTS WHERE THE RESPONDENT WAS ONLY A WITNESS.

INCIDENTS WHILE RIDING A HORSE SHOULD BE INCLUDED, EVEN IF NO OTHER PARTY WAS INVOLVED.

INCIDENTS THAT DID NOT HAPPEN ON A PUBLIC ROAD (E.G. ON PRIVATE ROADS, IN PUBLIC PARKS, IN CAR PARKS, IN PETROL STATIONS) SHOULD NOT BE INCLUDED. INCIDENTS THAT OCCURRED OUTSIDE GB SHOULD NOT BE INCLUDED.

- 1. Yes
- 2. No

If respondent has been injured in accident in the last 3 years AND has been in an accident in last 12 months (Injury3=1 AND Acc12Mn>0)

# Acc3Inj

NAME

How many times have you been involved in a road accident in which you were injured in the last 3 years?

INTERVIEWER: IF THE RESPONDENT DOESN'T KNOW HOW MANY TIMES PRESS <Ctrl K>

:1..97

If respondent has been injured in more an accident in the last 3 years or does not know how many accidents they have been injured in in the last 3 years (Acc3lnj>0 or Acc3lnj=DK)

#### Acc12Inj

#### NAME

And how many times, if any, have you been involved in a road accident in which you were injured in the last 12 months, that is since [Date]? INTERVIEWER: IF THE RESPONDENT DOESN'T KNOW HOW MANY TIMES PRESS <Ctrl K>

:0..97

If respondent has been in accident and being interviewed in person (Accident=1 AND IndQn=1)

#### AccInt2

#### NAME

I would now like to ask you some details about the (most recent) incident in which you were injured / accident you were involved in.

If respondent has been in accident and being interviewed in person (Accident=1 AND IndQn=1)

#### Incident

#### NAME

Can I just check, at the time of the incident, were you... READ OUT...

- 1. ....a car occupant,
- a cyclist,
- a motor cyclist,
- 4. a pedestrian,
- 5. or on/in another vehicle (including van)?

If respondent has been injured in accident and being interviewed in person (Injury3=1 and IndQn=1)

#### Injury

# NAME

SHOW CARD 40

What type of injuries did you have? You can choose as many as apply.

- 1. Minor bruising or minor cuts
- 2. Severe cuts
- 3. Sprains
- 4. Whiplash
- 5. Fracture/broken bones
- 6. Concussion
- 7. Internal injuries
- 8. Burns
- 9. Crushing
- 10. Slight shock
- 11. Severe shock (required hospital treatment)
- 97. Other (Please specify)

If respondent sustained an other injury (Injury = 97)

# Xinjury

NAME

INTERVIEWER: PLEASE RECORD OTHER INJURY.

If respondent has been injured in accident and being interviewed in person (Injury3=1 and IndQn=1)

#### Medical

NAME

SHOW CARD 41

Can I just check, as a result of your injuries, did you receive any medical attention at any time following the accident? You can choose as many as apply.

- 1. No no medical attention received
- 2. Yes first aid at roadside
- 3. Yes at GP surgery
- 4. Yes at a minor injuries/accidents unit
- 5. Yes at Accident and Emergency
- Yes as an inpatient in hospital (at least one night spent on a hospital ward)
- 97. Yes other (Please specify)

If other medical treatment received (Medical = 97)

#### **XMedical**

NAME

INTERVIEWER: PLEASE RECORD OTHER TYPE OF MEDICAL ATTENTION RECEIVED.

If respondent has been in accident and being interviewed in person (Accident=1 AND IndQn = 1)

#### **OthVeh**

NAME

SHOW CARD 42

Can I just check, (apart from the vehicle you were travelling in,) were any (other) vehicles or pedestrians also involved in the incident? INTERVIEWER: IF THE ACCIDENT INVOLVED MULTIPLE CARS CODE AS 'YES, A CAR' CODE ALL THAT APPLY

- No, no other vehicles/pedestrians were involved
- 2. Yes, a car
- 3. Yes, a bicycle
- 4. Yes, a motor cycle
- 5. Yes, a pedestrian
- 97. Yes, another type of vehicle

If respondent has been in accident and being interviewed in person (Accident=1 AND IndQn = 1

#### Police

NAME

SHOW CARD 43

Did the police attend the scene of the accident?

- 1. Yes they attended because I called them
- Yes they attended as a result of someone else calling them
- Yes they were there when it happened/they drove past just after the accident occurred
- 4. No

If police did not attend accident (Police=4 OR DK)

# Report

NAME

Was the accident reported to the police at some point after the accident?

- 1. Yes I reported the accident
- 2. Yes someone else reported the accident
- 3. No

#### ROAD ACCIDENTS INVOLVING CHILDREN

BChildAcc / QChAcc.Inc

If there are household members under 16 to be asked of parent/step-partent/foster-parent.

#### ASK ALL

#### ChildAcc1

NAME

We are also interested in knowing whether any of the younger people and children in the household have been involved in any accidents.

INTERVIEWER: THIS MAY BE A SENSTIVE TOPIC FOR SOME PARENTS. IF THE RESPONDENT SEEMS DISTRESSED, PLEASE SKIP THIS SECTION.

PLEASE CONTINUE EVEN IF YOU KNOW THAT NO ONE HAD BEEN INVOLVED IN AN ACCIDENT

- 1. Continue
- 2. Respondent distressed Skip section

If don't skip section (ChildAcc1=1)

# ChildAcc2

NAME

Thinking about

[Name 1<sup>st</sup> child], {Name 2<sup>nd</sup> child etc] In the last 3 years, that is since [Date], Has He/She/Any been in any type of road accident, no matter how minor?

Please include any accidents in which they were involved as a pedestrian, driver, passenger, cyclist or motorcyclist, even if no other party was involved.

Only include incidents that happened on a public road, including pavements and cycle lanes on the public road.

- Yes
- 2. No

If a child has been involved in an accident in the last 3 years (ChildAcc2=1)

#### ChildWh1

NAME

Please can you tell me which child or children. CODE ALL THAT APPLY

- 1. Child 1 name
- 2. Child 2 name
- 3. Child 3 name
- 4. Child 4 name
- 5. Child 5 name

- 6. Child 6 name
- 7. Child 7 name
- 8. Child 8 name
- 9. Child 9 name
- 10. Child 10 name

#### BSubAcc / QChAcc.Inc

Asked for each child in an accident (ChildWh1=Response)

# CAcc3Yr

NAME

And how many times has [CHILD'S NAME] been involved in a road accident, no matter how minor, in the last 3 years?

INTERVIEWER: IF THE RESPONDENT DOESN'T KNOW HOW MANY TIMES PRESS <Ctrl K>

Asked for each child in an accident (ChildWh1=Response)

#### CAcc12Mn

NAME

And how many times has [CHILD'S NAME] been involved in a road accident within the last 12 months, that is since [DATE]?

INTERVIEWER: IF THE RESPONDENT DOESN'T KNOW HOW MANY TIMES PRESS <Ctrl K>

Asked for each child in an accident (ChildWh1=Response)

# Clnjury3

NAME

Thinking again about the last 3 years, that is since [DATE], has [CHILD'S NAME] been in a road accident on a public road in which he/she was injured in some way?

Please include incidents where they were in a vehicle, on a bicycle or motorbike, or a pedestrian, even if no other party was involved.

INTERVIEWER ONLY INCLUDE INCIDENTS WHERE THE RESPONDENT WAS DIRECTLY INVOLVED - DO NOT INCLUDE INCIDENTS WHERE THE PERSON WAS ONLY A WITNESS. INCIDENTS WHILE RIDING A HORSE SHOULD BE INCLUDED, EVEN IF NO OTHER PARTY WAS INVOLVED.

INCIDENTS THAT DID NOT HAPPEN ON A PUBLIC ROAD (E.G. ON PRIVATE ROADS, IN PUBLIC PARKS, IN CAR PARKS, IN PETROL STATIONS) SHOULD NOT BE INCLUDED. INCIDENTS THAT OCCURRED OUTSIDE GB SHOULD NOT BE INCLUDED.

- 1. Yes
- 2. No

Asked for each child in an accident (ChildWh1=Response)

CAcc3Inj

NAME

How many times has [CHILD'S NAME] been involved in a road accident in which he/she was injured in the last 3 years?

INTERVIEWER: IF THE RESPONDENT DOESN'T KNOW HOW MANY TIMES PRESS <Ctrl K>

Asked of each child in injured in an accident in the last 3 years AND involved in an accident in the last 12 months (CAcc12Mn>0 AND Clnjury3=1)

#### CAcc12Inj

NAME

And how many times, if any, has [CHILD'S NAME] been involved in a road accident in which he/she was injured in the last 12 months, that is since [DATE1?

INTERVIEWER: IF THE RESPONDENT DOESN'T KNOW HOW MANY TIMES PRESS <Ctrl K>

#### SPECIAL TICKETS/PASSES

BNoTick / QNOTICK.INC

IF age is greater than 4 (DVAge > 4)

ASK ALL

#### StckT

NAME

SHOW CARD 44

(Thank you. I would now like to ask you some questions about other issues related to travel.)
Do you have any of these special tickets or passes, valid for a week or longer?
INTERVIEWER: EXCLUDE ONE DAY
TRAVELCARDS, CARNETS AND OYSTER
CARDS (LONDON AREA) WHICH ARE SOLELY
PAY-AS-YOU GO. BLUE/ORANGE DISBALED
BADGES ARE NOT INCLUDED.

ASK TO SEE TICKET/PASS.

- 1. Yes
- 2. No

IF respondent does have special ticket (StckT = 1)

#### SeeTick

NAME

INTERVIEWER: Ask Respondent to get ticket/pass if possible.

- 1. Ticket/Pass seen
- 2. Ticket/Pass NOT seen

IF respondent does have special ticket (StckT = 1)

# **NoTckt**

NAME

How many of these do you have?

: 1..3

NO DON'T KNOW, NO REFUSAL

BTicket / QTICKET.INC

ASKED OF EACH IN TURN, IF THEY HAVE A SPECIAL TICKET (StckT=1)

ASK ALL

#### **TckT**

NAME

TO RECORD DETAILS OF FIRST/SECOND/THIRD TICKET. PRESS <ENTER> AND CONTINUE

#### ASK ALL

#### **SpecTk**

NAME

TICKET NUMBER: [Number]
TYPE OF SPECIAL TICKET\PASS
INTERVIEWER: CODE TYPE OF TICKET
NAME

- 1. NON-CONCESSIONARY Season ticket
- 2. NON-CONCESSIONARY Area travel card
- NON-CONCESSIONARY Combined season/area travel card
- 4. NON-CONCESSIONARY Railcard
- NON-CONCESSIONARY Employee's special pass
- 6. Other NON-CONCESSIONARY ticket (SPECIFY)
- 7. CONCESSIONARY Passes for older people
- 8. CONCESSIONARY Scholar's pass
- 9. CONCESSIONARY Disabled person's pass
- 10. CONCESSIONARY Subsidised travel tokens
- 11. Other CONCESSIONARY ticket (SPECIFY)

#### Helpscreen:

Codes 01-06 are for special tickets / passes produced for commercial ('non-concessionary') reasons.

Code 07-11 are for tickets / passes subsidised by local or central government (hence 'concessionary').

SEASON TICKET (01) - a ticket valid for journeys between two places (or stops) on **one specified route only**, for any number of juorneys within a set period.

AREA TRAVEL CARD (02) - special tickets valid on any route **within a specified area**, and for any number of journeys within a specified period (e.g. Travelcard, Rover, Runabout, Capitalcard etc)

COMBINED SEASON / AREA TRAVEL CARD (03) - a season ticket which includes unlimited travel within a special area at one end of the journey

RAILCARD (04) - include Senior Citizens Rail Card, Young Persons Railcard, Family Rail Card, Network Card etc

EMPLOYEE'S SPECIAL PASS (05) - special passes provided by employers (often transport operators) for employees (and sometimes their

widows and families). e.g. National Rail, LRT, British Coal, National Bus Company

OTHER NON-CONCESSIONARY (06) - all other kinds of non-concessionary tickets not covered elsewhere

Passes for older people / SCHOLAR'S / DIABLED PERSON'S PASS (07-09) - tickets or passes issued free or at a subsidised cost, which allow free or reduced rate travel. The main ones are Passes for older people, scholars passes and passes for the disabled

SUBSIDISED TRAVEL TOKENS (10) - tokens can be issued free or they can have a charge

OTHER CONCESSIONARY (11) - all other kinds of concessionary tickets not covered elsewhere

If respondent has some other non-concessionary or concessionary ticket (SpecTk = 6,11)

# **XSpecTk**

NAME

INTERVIEWER: Please describe what kind of other concessionary or non-concessionary ticket the informant has.

ASK ALL

# TkMode

NAME

TICKET NUMBER: [Number]

What forms of transport does the ticket cover?

- Trair
- LT underground/Tyne and Wear Metro/ Glasgow underground
- 3. Light Rail/Tram
- 4. Bus
- 5. Other single method
- 6. Combined (National Rail) train & underground
- Combined (National Rail) train & bus (NOT IN LONDON)
- 8. Combined underground/bus
- 9. Combined (National Rail) train & underground & hus
- Combined (National Rail) train & underground & bus & light rail/tram
- 11. Other combination of methods

IF ticket covers combined methods of transport (Tkmode = 6, 7, 8, 9, 10 OR 11)

# MoMIs

NAME

TICKET NUMBER: [Number]

When you use your combined ticket, on which method of transport do you travel the most mileage?

- 1. Train
- 2. Underground
- 3. Light Rail/Tram
- 4. Bus
- 5. DK/Other

IF ticket type is anything other than a subsidised ticket (SpecTk <> 10)

#### **TkTime**

NAME

TICKET NUMBER: [Number]

How long does the ticket\pass last for?

- 1. 1 week
- 2. 1 month
- 3. 3 months/school term
- 4. 6 months
- 5. 1 Year
- 6. more than 1 year
- 7. unlimited
- 97. Other (specify)

IF ticket lasts for a different time period (TkTime = 97)

## **XTkTime**

NAME

INTERVIEWER: Please record the length of time the ticket covers.

Remember to recode wherever possible.

IF ticket type is anything other than a subsidised ticket (SpecTk <> 10)

#### **TkCst**

NAME

TICKET NUMBER: [Number]

What was the actual (net) cost to you of the ticket?

ENTER COST TO THE HOUSEHOLD IN

POUNDS & PENCE. EXAMPLES 10 pounds and 6p. Enter 10.06 7 pounds and 63p. Enter 7.63

IF NIL ENTER 0

IF ticket type is anything other than a subsidised ticket (SpecTk <> 10)

#### NumJrn

NAME

TICKET NUMBER: [Number]

How many [light rail/tram] / [underground/metro] /

[bus] / [train] / [light rail/tram] /

[underground/metro]

journeys per week would you expect to use the ticket\pass for. Please count each single trip as one journey and return trips as two?

INTERVIEWER: IF AVERAGE IS LESS THAN

ONCE A WEEK ENTER 0

IF the respondent makes on average less than one journey a week (NumJrn = 0, Don't Know or Refusal)

# YrNum

NAME

SHOW CARD 45

TICKET NUMBER: [Number]

Could you look at this card and tell me on about how many (main method) journeys you use the ticket\pass?

PLEASE COUNT THE NUMBER OF SINGLE JOURNEYS

1. More than 12 times per year/once a month

- 2. Up to 12 times per year/once a month
- 3. Three or four times a year
- 4. Once or twice a year
- 5. Less than once a year or never

IF ticket type is anything other than a subsidised ticket (SpecTk <> 10)

#### **TkTPay**

NAME

TICKET NUMBER: [Number]

When you use the ticket\pass do you usually have to pay anything at the time of travel, or do you travel free?

- 1. Pay something
- Travel free

## LONG DISTANCE JOURNEYS

## BWhoLDJ / QTWhoLDJ.INC

#### ASK ALWAYS

#### **IntPlane**

How many times have you left the country by plane in the last 12 months?
INTERVIEWER: ONLY INCLUDE OUTWARD JOURNEYS GOING ABROAD. DO NOT INCLUDE INTERNAL FLIGHTS WITHIN GREAT BRITAIN OR FLIGHTS ORIGINATING ON OTHER COUNTRIES
ACCEPT BEST ESTIMATE IF NECESSARY. CODE 'NONE' AS 0.

# ASK ALWAYS

## AnyLDJ1

NAME

Now I'd like to ask you about any long distance journeys you have made in th last seven days / between DATE and DATE.

I mean journeys within Great Britain of 50 miles or more in one direction, say from here to [NAMES OF 2 OR 3 PLACES 45 MILES AWAY].

Have you made any long distance journeys within Great Britain of 50 miles or more since [Day / Date one week ago] / between [Day/Date one week before start of travel week] and [Day/Date of start of travel week]?

INTERVIEWER - please refer to calendar.

- 1. Yes
- 2. No

IF Respondent did not make any long distance journeys (AnyLDJ1 = 2)

# Longest

NAME

How far was the longest journey you made since [Day / Date one week ago] / between [Day/Date one week before start of travel week] and [Day/Date of start of travel week]?

INTERVIEWER: ENTER THE LENGTH OF THE JOURNEY IN MILES. IF THE JOURNEY WAS 50 MILES OR MORE, ENTER '0' THEN GO BACK TO CHANGE ANYLDJ1 TO 'YES'.

## BLDJINT /QLDJINT.INC

If Respondent made any long distance journyeys (AnyLDJ1 = 1)

#### **LDJInt**

NAME

INTERVIEWER: PRESS ENTER TO BEGIN RECORDING THE JOURNEYS MADE BY NAME

1. Continue

## BLDJQs / QTLDJQs.INC

ASKED OF ALL IN TURN, IF THEY HAVE MADE ANY LONG DISTANCE JOURNEYS (AnyLDJ1=1 or More =1)

#### ASK ALL

#### I D.J

ENTER LONG DISTANCE JOURNEY NUMBER

## ASK ALL

## **LDJDate**

NAME

On what date did you make your [1<sup>st</sup>/2<sup>nd</sup>/3<sup>rd</sup> etc.] long distance journey of 50 miles or more since [Day / Date one week ago] / between [Day/Date one week before start of travel week] and [Day/Date of start of travel week]?

IF Respondent made more than one long distance journey (LTLDJQs1 > 1)

# RepJ

NAME

IF REPEAT OF PREVIOUS JOURNEY MADE BY THIS PERSON, ENTER JOURNEY NUMBER, THEN PRESS <ENTER> THEN <END>.
OTHERWISE ENTER 0

IF Respondent made more than one long distance journey (LTLDJQs1 > 1) and journey was not a repeat (RepJ=0)

# RepJR

NAME

IF **RETURN** JOURNEY OF PREVIOUS JOURNEY MADE BY THIS PERSON, ENTER JOURNEY NUMBER, THEN PRESS <ENTER> THEN <END>.

OTHERWISE ENTER 0

IF Respondent made more than one long distance journey (LTLDJQs1 > 1) and journey was not a repeat (RepJ=0) or return journey (RepJR=0)

## **DupP**

NAME

IF **DUPLICATE** OF JOURNEY MADE BY ANOTHER HOUSEHOLD MEMBER, ENTER THEIR PERSON NUMBER OTHERWISE ENTER 0

IF journey was a duplicate of another household members journey (DupP>0)

#### DupJ

NAME

ENTER [Name's] JOURNEY NUMBER FOR THE DUPLICATE JOURNEY, THEN PRESS <ENTER> THEN <END>.

# ASK FOR ALL LONG DISTANCE JOURNEYS

# OrigRef

NAME

From where did your journey begin?
INTERVIEWER: TYPE IN FIRST FEW LETTERS
OF PLACE NAME TO ENTER
CODING FRAME. IF THE PLACE IS NOT
LISTED, TYPE XXX AND CODE AS 9999997
(NOT LISTED/DON'T KNOW).
ON EXITING THE CODING FRAME PRESS
ENTER AGAIN TO MOVE TO NEXT QUESTION.

*IF placename is not in codeframe (Orig = 9999997)* 

# **XOrig**

NAME

INTERVIEWER: TYPE IN NAME OF PLACE FROM WHICH JOURNEY BEGAN, INCLUDING COUNTY OR NEAREST LARGE TOWN

# CODE FOR ALL LONG DISTANCE JOURNEYS OrigUA

NAME

Unitary Authority code of origin PRECODED - PRESS ENTER TO CONTINUE

# CODE FOR ALL LONG DISTANCE JOURNEYS OrigUR

NAME

Urban/Rural code of origin

PRECODED - PRESS ENTER TO CONTINUE

# CODE FOR ALL LONG DISTANCE JOURNEYS OriaPI

Place of origin - from coding frame

# ASK FOR ALL LONG DISTANCE JOURNEYS PurpTo

NAME

What was the purpose of your journey? PROBE AS NECESSARY.

Was it **principally** to pick up or accompany someone else?

IF SO: What were **they** doing at the time?
INTERVIEWER NOTE: ROUND TRIPS MUST BE
SPLIT INTO AN OUTWARD AND INWARD
JOURNEY AND SHOULD ONLY BE INCLUDED
IF EACH IS 50 MILES OR MORE.
TYPE IN AS MUCH DETAIL AS POSSIBLE

ASK FOR ALL LONG DISTANCE JOURNEYS

# PurpFro1

NAME

ASK OR RECORD

(Can I check) Did your journey start from home or from somewhere else?

- 1 Home
- 2. Somewhere else

If the journey started from somewhere else (PurpFro1 = 2)

## **PurpFro**

NAME

Why were you at the place where your journey started from?

ADD IF NECESSARY: 'for example, were you at work/college, visiting friends, on holiday etc?' PROBE AS NECESSARY.

Were you there **principally** to pick up or accompany someone else?

IF SO: What were **they** doing at the time? INTERVIEWER NOTE: ROUND TRIPS MUST BE SPLIT INTO AN OUTWARD AND INWARD JOURNEY AND SHOULD ONLY BE INCLUDED IF EACH IS 50 MILES OR MORE.

TYPE IN AS MUCH DETAIL AS POSSIBLE

ASK FOR ALL LONG DISTANCE JOURNEYS

#### **DestRef**

NAME

Where did your journey end?

INTERVIEWER: TYPE IN FIRST FEW LETTERS OF PLACE NAME TO ENTER CODING FRAME. IF THE PLACE IS NOT LISTED, TYPE XXX AND CODE AS 9999997 (NOT LISTED/DON'T KNOW).

ON EXITING THE CODING FRAME, PRESS ENTER AGAIN TO MOVE TO THE NEXT QUESTION.

IF placename is not in codeframe (Dest = 9999997)

#### **XDest**

NAME

INTERVIEWER: TYPE IN NAME OF PLACE WHERE JOURNEY ENDED, INCLUDING COUNTY OR NEAREST LARGE TOWN

# CODE FOR ALL LONG DISTANCE JOURNEYS **DestUA**

Unitary Authority code of destination PRECODED - PRESS ENTER TO CONTINUE

CODE FOR ALL LONG DISTANCE JOURNEYS

# DestUR

NAME

Urban/Rural code of destination PRECODED - PRESS ENTER TO CONTINUE

CODE FOR ALL LONG DISTANCE JOURNEYS
DestPI

Place of destination - from coding frame

# ASK FOR ALL LONG DISTANCE JOURNEYS Dist

NAME

How far did you travel (in total on this journey) between [origin] and [destination]?

IF INFORMANT ANSWERS DON'T KNOW, ASK FOR AN ESTIMATE.

**ENTER DISTANCE IN MILES** 

# ASK FOR ALL LONG DISTANCE JOURNEYS

#### Meth95

NAME

What method of travel did you use for the main part of your journey? (By main part I mean the part of your journey which covered the longest distance)

- 1. Walk
- 2. Bicycle
- 3. Private (hire) bus
- 4. Car
- 5. Motorcycle
- 6. Van, lorry
- 7. Other private
- 8. Ordinary bus London
- 9. Ordinary bus elsewhere
- 10. Coach, express bus
- 11. Excursion/tour bus
- 12. LT Underground
- 13. Train
- 14. Light Rail
- 15. Aircraft (public)
- 16. Taxi
- 17. Minicab
- 18. Other public
- 19. Private (unspecified)
- 20. Public (unspecified)

#### Helpscreen:

The code are listed in your Definitions Manual.

IF aged 16 or more and LDJ was undertaken in a private vehicle (DVAge>=16 AND Meth95=4, 5, 6, 7)

## DriPas

NAME

Were you the driver of this vehicle or the passenger?

- 1. Driver
- Passenger

# Helpscreen:

If the driving was shared, then code the person who drove the longest distance as the driver. If they drove equal distances, then the driver is the one who drove for the

longest time

ASK FOR ALL LONG DISTANCE JOURNEYS More

#### NAME

Did you make any other long distance journeys since [Day / Date one week ago] / between [Day/Date one week before start of travel week] and [Day/Date of start of travel week]? Please include return journeys.

- 1. Yes
- 2. No

# **FOLLOW UP**

BFollowUp/BFollup.INC

ASK IF RESPONDENT IS AGED 16 OR MORE (DVAGE>=16) AND FACE-TO-FACE INTERVIEW (INDQN=1)

## ASK ALL

## **FollowUp**

Before we continue (to some questions about household vehicles), can I ask whether it would be alright to contact you again, if at sometime in the future there were a follow-up study to this one?

- 1. Yes
- 2. No

#### Interviewer note:

IF YOU THINK IT WOULD BE HELPFUL, SAY ONE OR MORE OF THE FOLLOWING:

You do not have to say now whether you would actually take part in the study, just whether it would be OK to contact you about it Any follow-up study would be quite short Any follow-up study would focus on transport issues and would be carried out on behalf of the Department for Transport IF THE RESPONDENT SAYS "YES" TO THE ABOVE, MAKE SURE YOU RECORD A CONTACT TELEPHONE NUMBER FOR THE HOUSEHOLD ON THE ARF

If respondent agrees to follow up (FollowUp=1)

#### TelNoH

NAME

And what would be the best telephone number to reach you on?

Include standard code.

INTERVIEWER: IF NOT OBTAINED PRESS <CTRL R>

If respondent agrees to follow up (FollowUp=1)

#### TelNoM

NAME

Is there an alternative number?
IF NOT OBTAINED PRESS ENTER TO CONTINUE

## **Individual Pick Up Interview**

# BPickUp / QTPICKUP.INC

ASKED OF ALL IN TURN, DURING PICKUP INTERVIEW (QSignIn. Status Q = 2)

#### RECORD ALWAYS

#### **WhoPU**

Which person do you want to do the individual pick up interview for? ENTER PERSON NUMBER FROM LIST BELOW.

- 1. Name [1]
- 2. Name [2]
- 3. Name [3]
- 4. Name [4]
- 5. Name [5]
- 6. Name [6]
- 7. Name [7]
- 8. Name [8]
- 9. Name [9]
- 10. Name [10]

# RECORD ALWAYS

#### **PUQn**

CODE WHETHER FACE TO FACE INTERVIEW, PROXY INTERVIEW, OR PERSON NOT AVAILABLE.

INTERVIEWER: IN GENERAL, FOR CHILDREN UNDER ELEVEN, INTERVIEW AN ADULT AND CODE AS 'PROXY'

- 1. Face to face
- 2. Proxy
- 3. Not available

#### RECORD ALWAYS

## Session

Session original interview in (computed)

# RECORD ALWAYS

#### **SessLine**

Line number in session original interview in (computed)

IF Respondent aged over 4 (DVAge > 4)

#### **StckPic**

NAME

SHOW CARD AA

Since I interviewed you on [Date], have you bought or been given any of these special tickets or passes **for your own use**, valid for a week or longer?

INTERVIEWER: EXCLUDE ONE DAY TRAVELCARDS, CARNETS AND OYSTER CARDS (LONDON AREA) WHICH ARE SOLELY PAY-AS-YOU GO.

BLUE/ORANGE DISABLED BADGES ARE NOT INCLUDED.

ASK TO SEE TICKET/PASS.

1. Yes

#### 2. No.

IF Respondent has been bought or been given a special ticket or pass (StckPic = 1)

#### NewTNo

NAME

How many special tickets or passes **for your own use** have you bought or been given since then? :1..3

IF Respondent has been bought or been given a special ticket or pass (StckPic = 1)

#### **NewTick**

NAME

And is this a replacement for the old ticket or pass, or is it a different one?

/And are these all replacements for an old ticket or pass, or are any of them different ones?

IF ANY DIFFERENT, CODE NUMBER OF **NEW** TICKETS.

IF ONLY REPLACEMENT TICKETS OBTAINED SINCE THE PLACEMENT INTERVIEW THEN CODE '0'

If anyone in the household has bought or been given any new special tickets or passes since the placement interview they are asked the questions in block BTickPU. This block includes the same questions as are asked in block BTicket in the special tickets section of the individual questionnaire. These questions are:

#### **TckT**

**SpecTk** 

**XSpecTk** 

TkMode

MoMIs

TkTime

XTkTime

TkCst

NumJrn YrNum

TkTPay

IF respondent did not have a driving licence at placement interview (DLFull=2)

# DLFNew

NAME

Since I last interviewed you on [Date], have you acquired a full driving licence valid in Great Britain to drive either a car, or a motorcycle, scooter or moped?

- 1. Yes
- 2. No

If has acquired a licence (DLFnew=1)

## DLTvp95

NAME

Is it for a car only, a motorcycle only or for both, or is it for a car with special adaptations?
THE CODES AFTER THE / APPLY TO

LICENCES ISSUED AFTER JUNE 1990

# INTERVIEWER: ASK RESPONDENT TO CHECK LICENCE

- 1. Car (A or B) / (B)
- 2. Car (A or B) / (B) (AUTOMATIC ONLY)
- 3. Both car and motorcycle (A&D)/(A&B)
- 4. Motorcycle (D) / (A)/P
- 5. Car with special adaptations (A restricted, B)
- Moped (E) / (P)

If licence is for car and motorcycle (DLTyp95=3)

## CarMot95

NAME

May I just check, have you actually passed a test to drive a motorcycle of over 125CC?

- 1. Yes
- 2. No

IF Respondent has a driving licence for a car (IF DLTyp95 = 1, 2, 3, 5)

#### Drive95

NAME

Do you drive... READ OUT ...

CODE AUTOMATIC CAR AS AN ORDINARY CAR

#### CODE ALL THAT APPLY

- ...an ordinary car (without special adaptations for people with disabilities),
- ...a car with special adaptations for people with disabilities,
- 3. ...or some other kind of vehicle?
- 4. (no longer drive)

#### Helpscreen:

Adaptations for babies / young children don't count unless they are for a specific disability.

If other kind of vehicle driven (Drive95=3)

## **XOthVeh**

NAME

INTERVIEWER: DESCRIBE THIS OTHER TYPE OF VEHICLE

IF acquired a licence, drives and household has access to a vehicle even if broken (DLFNew=1 AND Drive95=1,2,3 AND (Carpool = 1 OR UseVcl=1 OR BrokenV=1))

# VehUsu

NAME

READ OUT IF MORE THAN ONE VEHICLE (May I check) which is the car/(vehicle) you usually drive?

NTERVIEWER: ENTER VEHICLE NUMBER OR CODE 89 IF INFORMANT USUALLY DRIVES A NON-HOUSEHOLD CAR.

- 1. Vehicle 1
- 2. Vehicle 2
- 3. Vehicle 3
- 4. Vehicle 4
- 5. Vehicle 5
- 6. Vehicle 6 7. Vehicle 7
- 8. Vehicle 8

- 9. Vehicle 9
- 10. Vehicle 10
- 89. Usually drives non household vehicle

IF Respondent has acquired a full driving licence AND has not had a birthday since the placement interview or date of birth not known(DLFNew = 1AND (DOB>StartDat OR DOB=DK/Ref))

## **DLAge**

NAME

How old were you/ was name when you/she/he FIRST obtained a full licence?

:12..99

IF Respondent has not acquired a full driving licence, did not have a provisional licence at placement and has never had a licence (DLFNew = 2 AND DLProv=2 AND EvDLic95<>1)

#### **DLNPro**

NAME

Have you acquired a provisional driving licence since I last interviewed you on [Date]?

- 1. Yes
- 2. No

If has acquired provisional licence (DNLPro=1)

#### ProTyp95

NAME

Is it for a car only, a car and motorcycle, a car with special adaptations or something else? CODE FIRST THAT APPLIES

- 1. Car only
- 2. Car and motorcycle
- Car with special adaptations
- 5. Motorcycle, scooter, moped only
- 4.. Something else

If provisional licence is for something else (ProTyp95=4)

## XProTp95

INTERVIEWER: Record other answer STRING[60]

## **PLAYING IN THE STREET**

If aged 5 to 15 (DVage=5-15)

#### **YPDQ**

INTERVIEWER: CHECK DAY 7 OF [Name]'S DIARY TO SEE IF 'TIME SPENT IN THE STREET' HAS BEEN COMPLETED.

IF NOT FULLY COMPLETED, ASK FOR THIS INFORMATION AND ENTER IT NOW.

IF COMPLETED, ENTER LATER.

IF NO TIME WAS SPENT IN THE STREET, ENTER 'NOW' AND RECORD 'NO' AT THE NEXT QUESTION

- 1. Now
- 2. Later

If time spent in street ot be completed later (YPDQ=2)

#### LStop2

INTERVIEWER: Please remember to come back to the 'TIME SPENT IN THE STREET QUESTIONS'.

Each time you exit then re-enter the questionnaire and move through it by hitting the END key you will stop at this question.

Go back to the previous question and change 'later' to 'now' when you are ready to complete the missing questions.

IF Time spent on street is entered now (YPDQ = 1)

#### **InStreet**

Did Name/you spend any time playing in the street on day 7 which was not included in the journeys for that day?

ASK OR RECORD.

- 1. Yes
- 2. No

IF Respondent spent time in the street on day 7 (InStreet = 1)

#### Start1

NAME

When did you go out to play for the first time on that day?

ENTER START TIME OF 1st PERIOD IN STREET IN 24 HOUR CLOCK (E.G. 13:00 for 1pm in the afternoon, 18.30 for 6.30pm in the evening)

IF Respondent spent time in the street on day 7 (InStreet = 1)

## End1

And when did you finish playing in the street? ENTER END TIME OF 1st PERIOD IN STREET IN 24 HOUR CLOCK (E.G. 13:00 for 1pm in the afternoon, 18.30 for 6.30pm in the evening)

IF Respondent spent time in the street on day 7 (InStreet = 1)

#### Start2

NAME

When did you go out to play for the second time on that day?

ENTER START TIME OF 2nd PERIOD IN STREET IN 24 HOUR CLOCK (E.G. 13:00 for 1pm in the afternoon, 18.30 for 6.30pm in the evening)

IF Respondent spent time in the street on day 7 (InStreet = 1)

## End2

NAME

And when did you finish playing in the street? ENTER END TIME OF 2nd PERIOD IN STREET IN 24 HOUR CLOCK (E.G. 13:00 for 1pm in the afternoon, 18.30 for 6.30pm in the evening) IF Respondent spent time in the street on day 7 (InStreet = 1)

#### Start3

NAME

When did you go out to play for the third time on that day?

ENTER START TIME OF 3rd PERIOD IN STREET IN 24 HOUR CLOCK (E.G. 13:00 for 1pm in the afternoon, 18.30 for 6.30pm in the evening)

IF Respondent spent time in the street on day 7 (InStreet = 1)

#### End3

And when did you finish playing in the street? ENTER END TIME OF 3rd PERIOD IN STREET IN 24 HOUR CLOCK (E.G. 13:00 for 1pm in the afternoon, 18.30 for 6.30pm in the evening)

IF Respondent spent time in the street on day 7 (InStreet = 1)

#### Start4

NAME

When did you go out to play for the fourth time on that day?

ENTER START TIME OF 4th PERIOD IN STREET IN 24 HOUR CLOCK (E.G. 13:00 for 1pm in the afternoon, 18.30 for 6.30pm in the evening)

IF Respondent spent time in the street on day 7 (InStreet = 1)

## End4

And when did you finish playing in the street? ENTER END TIME OF 4th PERIOD IN STREET IN 24 HOUR CLOCK (E.G. 13:00 for 1pm in the afternoon, 18.30 for 6.30pm in the evening)

IF Respondent spent time in the street on day 7 (InStreet = 1)

# Start5

NAME

When did you go out to play for the fifth time on that day?

ENTER START TIME OF 5th PERIOD IN STREET IN 24 HOUR CLOCK (E.G. 13:00 for 1pm in the afternoon, 18.30 for 6.30pm in the evening)

IF Respondent spent time in the street on day 7 (InStreet = 1)

## End5

And when did you finish playing in the street? ENTER END TIME OF 5th PERIOD IN STREET IN 24 HOUR CLOCK (E.G. 13:00 for 1pm in the afternoon, 18.30 for 6.30pm in the evening)

#### **Vehicle Questionnaire**

#### BVehInt / QVehInt.INC

ASKED OF MAIN DRIVER (OR OTHER HOUSEHOLD MEMBER) FOR EACH HOUSEHOLD VEHICLE WHICH WAS ACQUIRED BEFORE OR DURING THE TRAVEL WEEK. (Numveh > 0 AND WhenAcq=1 or 2)

#### ALWAYS RECORD

#### Intro

THIS IS THE START OF THE VEHICLE QUESTIONNAIRE FOR THE [VEHICLE] INTERVIEWER: DO YOU WANT TO COMPLETE THE QUESTIONNAIRE FOR THIS VEHICLE NOW OR LATER?

INTERVIEWER: ASK THESE QUESTIONS OF THE MAIN DRIVER [Name] IF POSSIBLE.

THEN PRESS <ENTER> & <END> TO GO TO THE NEXT PICK-UP QUESTION

- 1. Now
- 2. Later

NO DK, NO REFUSAL

If vehicle questionnaire is to be conducted later (Intro=2)

# **LStop**

INTERVIEWER: Please remember to come back to the vehicle questionnaire for the [VEHICLE]. Each time you exit then re-enter the questionnaire and move through it by hitting the END key you will stop at this question.

Go back to the previous question and change 'later' to 'now' when you are ready to complete the missing questions.

Press 1 and <Enter> to continue.

1. Continue

# **REGISTRATION NUMBER**

# If Intro=1

#### RegIntr

I'd now like to ask for some details about the [Vehicle number] so that we can collect information about the types of motor vehicles that people use. First, could you give me the registration number? ADD IF NECESSARY: If you are able to give us the registration number, we will be able to get some of the information we need from DVLA rather than asking you for the information now.

1. Willing to give (British) registration

number

- 2. Not willing to give registration number
- 3. Willing to give registration number but cannot remember it correctly
- Foreign registration number

#### Helpscreen:

No information on your vehicle will be given to anyone outside the statistics section at DfT and the registration number will not be used to identify you or your household.

DVLA = Driver and Vehicle Licensing Agency

IF Respondent is willing to give registration number (RegIntr = 1)

#### RegExpl

READ OUT: We will use this to look up some details already held by DVLA.

No information on your vehicle will be given to anyone outside the statistics section at Department for Transport and the registration number will not be used to identify you or your household.

DVLA = DRIVER AND VEHICLE LICENSING AGENCY

- 1. Acceptable to respondent continue
- 2. Not acceptable change RegIntr

## IF RegIntr=1

#### **Personal**

VEHICLE

Is the registration number for this vehicle a personalised or cherished number?

- 1. Yes
- 2. No

*IF Respondent is willing to give registration number* (RegIntr = 1)

## VRegNo1

ENTER REGISTRATION NUMBER FOR THE [VEHICLE]

INTERVIEWER: PLEASE USE CAPITAL LETTERS AND DO NOT USE SPACES BETWEEN PARTS OF THE CODE.

NO DK, NO REFUSAL

IF Respondent is willing to give registration number (RegIntr = 1)

## **RFormat**

INTERVIEWER: CODE FORMAT OF REGISTRATION NUMBER.

(HOW REGISTRATION YEAR OF VEHICLE IS IDENTIFIED).

- AB 12 CDE (new format 2001 onwards, with registration year shown by 2 numbers)."
- A123CDE, A12BCD, A1BCD (old format 1983-2001 with registration year letter at the start).
- ABC123D, ABC12D, ABC1D (old pre-1983 format with registration year letter at the end).

#### 4. None of these

IF this is acceptable (RegExpl = 1)

#### RegNo

Can I ask you to repeat your registration number, so I can check it is recorded correctly.

INTERVIEWER: ENTER REGISTRATION NUMBER FOR THE [VEHICLE] AGAIN TO CONFIRM. PLEASE USE CAPITAL LETTERS AND DO NOT USE SPACES BETWEEN PARTS OF THE CODE. READ NUMBER BACK TO RESPONDENT TO VERIEY

THEN PRESS <ENTER> & <END> TO GO TO THE NEXT PICK-UP QUESTION NO DK, NO REFUSAL

IF Registration number not given (RegNo <> Response)

#### FuelTyp

**VEHICLE** 

What fuel does the [VEHICLE]'s engine use?

- Petrol (INCLUDES LEAD FREE AND TWO STROKE)
- 2. Diesel
- 3. Electric/Battery
- 4. Liquefied Petroleum Gas (LPG)
- 5. Bi-fuel (petrol/gas)
- 97. Other (SPECIFY)

IF Some other fuel type is used (FuelTyp = 97)

#### **XFuelTyp**

VEHICLE

PLEASE SPECIFY THE OTHER ANSWER.

#### BVMake / QVMake.INC

ASKED OF MAIN DRIVER (OR OTHER HOUSEHOLD MEMBER) FOR EACH HOUSEHOLD VEHICLE WHICH WAS ACQUIRED BEFORE OR DURING THE TRAVEL WEEK, IF FUEL TYPE IS NOT ELECTRIC AND REGISTRATION IS NOT PESONALISED. (Numveh > 0 AND WhenAcq=1 or 2 AND FuelTyp <> Electric AND Personal=2)

IF Registration number not given (RegNo <> Response)

# LogBook2

**VEHICLE** 

INTERVIEWER IF THE RESPONDENT STRUGGLES TO ANSWER QUESTIONS ON THEIR VEHICLE SUGGEST THAT THE RESPONDENT GETS THE LOG BOOK (OR VEHICLE REGISTRATION DOCUMENT). THIS MAY HELP THEM ANSWER SOME OF THE QUESTIONS ON THEIR VEHICLE Press 1 and <Enter> to continue.

1. Continue

IF Registration number is not personalised or cherished (Personal = 2)

#### **SimReg**

SHOW CARD 47

**VEHICLE** 

I would like to know the registration year of the [VEHICLE]. To help with this, can you tell me which of the numbers on this card looks similar to the [VEHICLE]'s registration number?

POINT TO EACH AND SAY: Is it like this with two letters, then two numbers, or like this with a letter at the start, or like this with a letter at the end?

- 1. AB**12**CDE
- 2. A123 CDE, A12 BCD, A1 BCD
- 3. ABC 123D, ABC 12D, ABC 1A
- 4. None of these

IF Registration number is not in any given pattern (SimReg =4)

## LookReg

**VEHICLE** 

Could I look at the registration number to find out which letter denotes the year in your registration number? I will not enter the whole number into the computer

INTERVIEWER: Please refer to CHECK CARD

- 1. Yes
- 2. No

IF Registration number follows format 1 above (SimReg = 1)

## WhatNum

**VEHICLE** 

SHOW CARD 47

What is the number in the middle of the registration number that denotes the year?
RECORD THE RELEVANT NUMBER

If registration number follows format 2 or 3 above or respondent showed registration number (SimReg=2,3 OR LookReg=1)

#### Letter

VEHICLE

SHOW CARD 47

Which letter denotes the year (that is what is the first/last letter of your registration number)? INTERVIEWER: IF PATTERN SELECTED AT QUESTION SimReg POINT TO THE REGISTRATION SEQUENCE SELECTED ON SHOW CARD, AND ASK WHAT REGISTRATION LETTER IS IN THE SAME POSITION AS THE LETTER IN COLOUR ON THE CARD. INTERVIEWER: Please refer to CHECK CARD 1. RECORD THE RELEVANT LETTER

If respondent has given a letter that denotes year of registration and respondent showed the registration (Letter=response AND Lookreg=1)

#### Numba

**VEHICLE** 

Does the letter come at the beginning or the end of the registration number?

ASK OR RECORD AND CHECK

- Letter before number
- Letter after number

#### ASK ALL

## RegYear

**VEHICLE** 

ASK OR RECORD AND CHECK.

Could you tell me the exact year and month in which the vehicle was first registered?

IF THE REGISTRATION LETTER/NUMBER IS [LETTER/NUMBER] THEN THE VEHICLE WILL HAVE BEEN REGISTERED BETWEEN [MONTH/YEAR] AND [MONTH/YEAR]. **ENTER YEAR HERE** 

ASK ALL

# RegMon

**VEHICLE** 

MONTH OF FIRST REGISTRATION

#### **VEHICLE DETAILS**

IF Vehicle is a 4-wheeled car or a light van (TypeVcl2 = 1, 2 or 5) AND Vehicle was manufactured since 1983 (LVMake1 IN [1983..2012])

# CarCoding

INTERVIEWER: Please code car make and model PRESS <SPACE BAR> TO START CODING Car make, model and modspec are:

[Vehicle make] [Vehicle model].Modspec If you can't find the right code type <Ctrl+K> for 'don't know'

ON EXITING THE CODING FRAME PRESS ENTER TO MOVE TO THE NEXT QUESTION

Helpscreen:

Press <SPACE BAR> to start coding

The car make and model will be automatically inserted into Input box

Move up and down the selections shown using the arrow keys

When the correct car make, model and specification is highlighted press ENTER to select and save

If you can't find a good match you can

- edit the description
- swap to alphabetic coding by pressing <Alt+A>
- swap back to trigram coding by pressing <Alt+T>

If you still have problems finding a match there may be an error in the registration year - only cars valid for the registration year are shown

If you can't assign a code then press <Ctrl+K> for don't know

## BEngFTS / QEngFts.INC

ASKED OF MAIN DRIVER (OR OTHER HOUSEHOLD MEMBER) FOR EACH HOUSEHOLD VEHICLE WHICH WAS ACQUIRED BEFORE OR DURING THE TRAVEL WEEK, IF FUEL TYPE IS NOT ELECTRIC. (Numveh > 0 AND WhenAcq=1 or 2 AND FuelTyp <> Electric)

IF Registration number not given (RegNo <> Response)

# EnSize

VFHICL F

ASK OR RECORD AND CHECK

What is the size of the [Vehicles]'s engine in cc's? (1 litre = 1000 cc)

PROBE IF ANSWER IS GIVEN TO NEAREST 100cc.....(Help <F9>)

## Helpscreen:

MOPEDS: have a maximum engine size of 50cc.

IF engine size is not known (EnSize = DK)

# **BenSize**

SHOW CARD 48

**VEHICLE** 

Taking your answer from this card, what is the engine size?

- 1. up to 50cc
- 2. 51 to 125cc
- 3. 126 to 250cc
- 4. 251 to 700cc
- 5. 701 to 1000cc (0.7 to 1 litre)
- 6. 1001 to 1300cc (1.0 to 1.3 litres)
- 7. 1301 to 1400cc (1.3 to 1.4 litres)
- 8. 1401 to 1500cc (1.4 to 1.5 litres)
- 9. 1501 to 1800cc (1.5 to 1.8 litres) 10. 1801 to 2000cc (1.8 to 2.0 litres)
- 11. 2001 to 2500cc (2.0 to 2.5 litres)
- 12. 2501 to 3000cc (2.5 to 3.0 litres)
- 13. 3001cc and over (3 litres and over)

If registration year is before 1984 or the letter or number denoting registration year is refused or not known (RegYear <1984 or Letter=DK or Refusal or WhatNum=DK or Refusal)

#### **IntQust**

**VEHICLE** 

Can you tell me the exact size of the vehicles fuel tank in litres or gallons?

INTERVIEWER: ENTER WHETHER LITRES OR GALLONS OR DK HERE AND ENTER THE AMOUNT IN THE NEXT QUESTION.

- 1. Amount given in litres
- 2. Amount given in gallons

If Fuel tank size given in Litres (IntQust=1)

#### TankLtr

VEHICLE

ENTER THE AMOUNT IN LITRES

If Fuel tank size given in gallons (IntQust=2)

#### **TankGal**

**VEHICLE** 

ENTER THE AMOUNT IN GALLONS.
GIVE ANSWER TO ONE DECIMAL PLACE

# **PARKING**

## BPark / QPark.INC

ASKED OF MAIN DRIVER (OR OTHER HOUSEHOLD MEMBER) FOR EACH HOUSEHOLD VEHICLE WHICH WAS ACQUIRED BEFORE OR DURING THE TRAVEL WEEK, IF FUEL TYPE IS NOT ELECTRIC. (Numveh > 0 AND WhenAcq=1 or 2 AND FuelTyp <> Electric)

## ASK ALWAYS

# WherePk

**VEHICLE** 

Where is the VEHICLE usually parked overnight? Is it ... READ OUT

- 1. ...in the garage (at this address),
- not garaged but still on the property of this address,
- 3. on the street or public highway,
- 4. or, elsewhere (at or near your home)? (Specify)
- 5. (DOES NOT USUALLY PARK AT/NEAR HOME)

IF Respondent parks elsewhere at or near their

home (WherePk = 4) XWherePk

Please specify other answer.

#### **COMPANY CAR**

#### BComCar / QComCar.INC

ASKED OF MAIN DRIVER (OR OTHER HOUSEHOLD MEMBER) FOR EACH HOUSEHOLD VEHICLE WHICH WAS ACQUIRED BEFORE OR DURING THE TRAVEL WEEK, IF FUEL TYPE IS NOT ELECTRIC. (Numveh > 0 AND WhenAcq=1 or 2 AND FuelTyp <> Electric)

#### Asked of all vehicles

#### **HHReq**

Is the VEHICLE registered in the name of a member of this household?

INTERVIEWER: UNREGISTERED & YET-TO-BE REGISTERED VEHICLES SHOULD BE CODED TO THE APPROPRIATE OWNER.

- 1. Yes
- 2. No

IF the vehicle is not registered in a household member's name (HHReg = 2)

# OthReg

SHOW CARD 49

**VEHICLE** 

(May I just check) In whose name is the VEHICLE registered? Please choose your answer from this card.

INTERVIEWER: UNREGISTERED & YET-TO-BE REGISTERED VEHICLES SHOULD BE CODED TO THE APPROPRIATE OWNER.

- 1. Someone outside household
- Employer/firm for whom household member works
- Own business
- 4. Other firm or organization

IF the vehicle is registered by someone outside the household, or the person to whom the vehicle is registered is unknown (OthReg = 1, DK OR HHReg = DK)

## WhoOwn

VEHICLE

Who owns the vehicle?

- 1. Household member
- 2. Someone outside household
- Employer/firm for whom household member works
- 4. Own business
- 5. Other firm or organization

IF the vehicle is owned by someone outside the household, or the person to whom owns the vehicle is unknown (WhoOwn=2 or DK)

#### WhyUse

VEHICLE

Why do you have use of the vehicle?
INTERVIEWER: INCLUDE AS 'BORROWED',
VEHICLES OWNED BY NON-HOUSEHOLD
MEMBER BUT WHICH ARE AVAILABLE FOR USE
FOR THE WHOLE OF THE TRAVEL WEEK.

- 1. Borrowed
- 2. Other (Specify)

IF Respondent has use of vehicle for a reason other than the vehicle is borrowed (WhyUse = 2)

# XWhyUse

PLEASE SPECIFY OTHER ANSWER.

IF the vehicle is registered/owned by an other firm/organisation (OthReg =4 OR WhoOwn =5)

#### **VehHire**

**VEHICLE** 

Is the vehicle on hire or lease?

IF 'NO' SPECIFY WHY NOT IN A NOTE

- 1. Yes
- 2. No

IF the vehicle is on hire or lease (VehHire = 1)

#### **WhoHire**

**VEHICLE** 

Who has hired or leased the vehicle?

- 1. Household member
- Employer/firm for whom household member works
- 3. Own business

If vehicle is privately owned AND hired by a household member or not known who hires it (Privvcl=1, DK, Ref AND WhoHire=1, DK)

#### CostHir

**VEHICLE** 

Are any of the costs of hiring or leasing paid for by the employer of a member of your household?

- Yes
- 2. No

IF vehicle is is privately owned AND registered by household member (Privvcl=1, DK, Ref AND HHReg=1 AND WhOwn = 1)

## VehCost

**VEHICLE** 

Were any of the purchase costs of the vehicle paid for by a firm or organization?

- 1. Yes
- 2. No
- 3. (Costs paid for by Disability Living Allowance)

IF the purchase costs of the vehicle were paid for by a firm or organisation (VehCost = 1)

#### ComTax95

**VEHICLE** 

For some people, having a vehicle means that they have to pay company car tax. Do you have to pay company car tax?

- 1. Yes
- 2. No

IF privately owned vehicle AND vehicle is registered/owned/leased or hired by respondent's own business OR (the purchase costs of the vehicle are not paid for by a firm or organisation AND the respondent is self-employed and does not have to pay company car tax) (Privvcl=1, DK, Ref AND ((WhoOwn=4 or OthReg=3 or WhoHire=3) OR (VehCost=2, 3 AND ComTax95=2)))

## CapAll

**VEHICLE** 

(May I check) Can you claim capital allowances for your vehicle and/or tax refunds for costs of business mileage?

- 1. Yes
- 2. No

If privately owned four wheel car or van AND ((resp is employed AND registered by household member AND doesn't pay company car tax) OR (registered to own business AND Does not claim capital allowances for vehicle)) (Privvcl=1, DK, Ref AND Typvcl2 = 1 or 5 AND ((Ichemp = 1 AND (HHReg = 1 OR WhoOwn = 1 OR WhoHire = 1) AND ComTax95 = 2) OR ((OthReg = 3 OR WhoOwn = 4 OR WhoHire = 3) AND CapAll = 2)))

#### CourWk95

VEHICLE

(May I check) Do 'you' use the vehicle in the course of your work?

- 1. Yes
- 2. No

If respondent uses vehicle in the course of work (CourWk95=1)

## Allow95

**VEHICLE** 

For the mileage that 'you' do in the course of work do 'you' receive... READ OUT

...a mileage allowance only,

a mileage allowance and some other allowance, or do you receive nothing and have to pay yourself?"

- 1. A mileage allowance only
- 2. A mileage allowance and some other allowance
- 3. Receive nothing and have to pay yourself?
- 4. Other

If respondent receives an other type of assistance or mileage done 'in course of work (Allow95=4)

#### XAllow95

**VEHICLE** 

INTERVIEWER: PLEASE DESCRIBE IN DETAIL EXACTLY WHAT KIND OF ASSISTANCE THE INFORMANT RECEIVES FOR MILEAGE DONE 'IN COURSE OF WORK'.

IF (company vehicle OR company owns/leases/has registered the vehicle OR capital allowances claimed for vehicle) AND the vehicle is a car or light van ((Privvcl=2 OR (Whoown=3 OR OthReg=4 OR WhoHire=2 OR CostHir=1) OR ComTax95=1) AND Typevcl2=1 or 5)

## PrivMi95

**VEHICLE** 

(May I check) for your private mileage, including commuting mileage, do you receive any free fuel?

- 1. Yes
- 2. No

IF Respondent receives free fuel for their private mileage (PrivMi95 = 1)

## FTax95

**VEHICLE** 

(May I check) do you pay the tax on free fuel?

- 1. Yes
- 2. No

## **MILEAGE**

# BMILEAG / QMileag.INC

ASKED OF MAIN DRIVER (OR OTHER HOUSEHOLD MEMBER) FOR EACH HOUSEHOLD VEHICLE WHICH WAS ACQUIRED BEFORE OR DURING THE TRAVEL WEEK, IF FUEL TYPE IS NOT ELECTRIC. (Numveh > 0 AND WhenAcq=1 or 2 AND FuelTyp <> Electric)

#### ASK ALWAYS

# AnMiles

**VEHICLE** 

I would like to get a figure for the approximate annual mileage of the VEHICLE. Can you please estimate for me the total miles the vehicle has been driven in the last 12 months, (that is since DATE)? INTERVIEWER: IF DK ENCOURAGE ESTIMATE. IF NECESSARY OBTAIN TO NEAREST THOUSAND.

OBTAIN EXPECTED MILEAGE IF VEHICLE ACQUIRED LESS THAN A YEAR AGO. IF NIL ENTER 0

If annual number of miles is not known (AnMiles=DK)

#### **BAnMiles**

SHOW CARD 50

**VEHICLE** 

Taking your answer from this card, approximately how many MILES has this vehicle been driven in the last 12 months, (that is since [date])?
INTERVIEWER: IF DK ENCOURAGE ESTIMATE.
OBTAIN EXPECTED MILEAGE IF VEHICLE
ACQUIRED LESS THAN A YEAR AGO.

- 1. 0 499 miles
- 2. 500 999 miles
- 3. 1,000 1,999 miles
- 4. 2,000 2,999 miles
- 5. 3,000 3,999 miles
- 6. 4,000 4,999 miles
- 7. 5,000 6,999 miles
- 8. 7,000 8,999 miles
- 9. 9,000 11,999 miles
- 10. 12,000 14,999 miles
- 11. 15,000 17,999 miles
- 12. 18,000 20,999 miles
- 13. 21,000 29,999 miles
- 14. 30.000 miles and over

IF Respondent has given the annual mileage of their vehicle (AnMiles > 0)

#### **KmOrMile**

**VEHICLE** 

INTERVIEWER ASK OR CODE:

WAS THE ANSWER TO 'AnMiles' IN MILES OR KILOMETRES?

- 1. Miles
- 2. Kilometres

If (someone in household is in work AND annual mileage has been given in miles) OR (vehicle is a 4 wheel car or light van AND annual miles not given) (Ichemp=1 AND ((KmOrMile=1) OR (Typevcl2=1,2,5 AND Anmiles <> response)))

## UsualWk

**VEHICLE** 

Can you please estimate how many of the total annual miles, if any, are driven by anyone in the household in getting to or from a usual place of work, either all of the way or part of the way? IF NIL ENTER 0

If someone in house is working AND annual mileage has been given in kilometres (Ichemp=1 AND kmOrMile=2)

#### UsualKm

**VEHICLE** 

Can you please estimate how many of the total annual kilometres, if any, are driven by anyone in the household in getting to or from a usual place of work, either all of the way or part of the way?

#### IF NIL ENTER 0

If (someone in household is in work AND annual mileage has been given in miles) OR (vehicle is a 4 wheel car or light van AND annual miles not given) (Ichemp=1 AND ((KmOrMile=1) OR (Typevcl2=1,2,5 AND Anmiles <> response)))

# CoursWk

**VEHICLE** 

Leaving aside these journeys, can you estimate how many of the total annual miles, if any, are driven by anyone in the household in the course of work?

IF NIL ENTER 0

If someone in house is working AND annual mileage has been given in kilometres (Ichemp=1 AND kmOrMile=2)

## CoursKm

**VEHICLE** 

Leaving aside these journeys, can you estimate how many of the total annual kilometres, if any, are driven by anyone in the household in the course of work?

IF NIL ENTER 0

If some of the mileage is driven in the course of work (Courswk>0)

#### GoodsWk

VEHICLE

And can you estimate how many of these [Number of miles driven in the course of work] miles are driven by anyone in the household whilst carrying goods in the course of work?

IF NIL ENTER 0

If some of the mileage is in the course of work (Courskm>0)

## GoodsKM

**VEHICLE** 

And can you estimate how many of these [Number of kilometres driven in the course of work] kilometres are driven by anyone in the household whilst carrying goods in the course of work?

IF NIL ENTER 0

If mileage in miles AND mileage has been given for all mileage, mileage to work and mileage in course of work ((KMorMiles=1) AND (AnMiles= response AND usualwk=response AND Courswk=response))

## OthMile

**VEHICLE** 

So that means that the vehicle is driven about [Number of total annual miles minus the number of miles driven to and from work and in the course of work] miles a year for all other journeys?

PRESS <ENTER> IF THE NUMBER SHOWN IS CORRECT, OR CHANGE TO THE CORRECT NUMBER.

INTERVIEWER: IF THE NUMBER IS CHANGED IT WILL BRING UP AN ERROR MESSAGE - YOU WILL NEED TO MODIFY PREVIOUS ANSWERS

If mileage in km AND mileage has been given for all mileage, mileage to work and mileage in course of work ((KMorMiles=2) AND (AnMiles= response AND usualkm=response AND Courskm=response))

#### Othkm

**VEHICLE** 

So that means that the vehicle is driven about [Number of total annual kilometres minus the number of kilometres driven to and from work and in the course of work] kilometres a year for all other journeys.

PRESS ENTER IF THE NUMBER SHOWN IS CORRECT OR CHANGE TO THE CORRECT NUMBER

INTERVIEWER: IF THE ANSWER IS CHANGED IT WILL BRING UP AN ERROR MESSAGE - YOU WILL NEED TO MODIFY PREVIOUS ANSWERS.

MODULE A ONLY (Even years only)

#### **OutGB**

**VEHICLE** 

Has the vehicle been driven OUTSIDE of Great Britain in the last year, (that is since DATE), by anyone in the household?

INCLUDE TRAVEL IN NORTHERN IRELAND, THE ISLE OF MAN & CHANNEL ISLANDS

- 1. Yes
- 2. No

## Helpscreen:

Outside GB means outside of England, Wales and Scotland. Include travel in the Isle of Man, Channel islands and Northern Ireland

MODULE A ONLY (Even years only)

If some miles have been driven outside Great Britain (OutGB=1)

# MileGB

**VEHICLE** 

What was the vehicle's total mileage OUTSIDE GB on the last trip that was made?

INCLUDE MILEAGE REGARDLESS OF WHO WAS DRIVING, INCLUDE MILEAGE IN NORTHERN IRELAND, THE ISLE OF MAN & CHANNEL ISLANDS

MODULE A ONLY (Even years only)

If some miles have been driven outside Great Britain (OutGB=1)

# PurpGB

**VEHICLE** 

What was the main purpose of the trip?

- 1. A holiday
- 2. A business trip

- 3. A shopping trip
- 4. Visiting friends or relations
- 5. Another reason

MODULE A ONLY (Even years only)

If trip outside Great Britain made for some other purpose (PurpGB=5)

#### **OthPurp**

**VEHICLE** 

What was the reason for the trip?

#### ASK ALL

#### SecCyc

**VEHICLE** 

(May I just check) Is the milometer on its second cycle, in other words has it reached its maximum figure and been through zero again?

- 1. Yes
- 2. No

#### ASK ALL

#### MiloRep

**VEHICLE** 

Has the milometer been replaced since the vehicle was new?

THEN PRESS <ENTER> & <END> TO GO TO THE NEXT PICK-UP QUESTION

- 1. Yes
- 2. No

#### BVehicle / Vehicle.INC

ASKED OF MAIN DRIVER (OR OTHER HOUSEHOLD MEMBER) FOR EACH HOUSEHOLD VEHICLE WHICH WAS ACQUIRED BEFORE OR DURING THE TRAVEL WEEK. (Numveh > 0 AND WhenAcq=1 or 2)

#### **SatNavN**

Does [this vehicle] have satellite navigation/SatNav technology? This can be integral to the car or a separate portable device that can be placed in the car.

INTERVIEWER: Makes of satellite navigation technology include TomTom, Garmin and Navman. Separate devices include hand-held plug and go systems or telephone/PDA systems with GPS features.

- 1. Yes an integrated system
- 2. Yes a hand-held/plug and go system
- 3. No
- 4. Don't know

#### **Vehicle Pick Up Interview**

#### BVPickU / QTVPickU.INC

ASKED OF ALL VEHICLES IN THE PICK UP INTERVIEW IF NOT ACQURED AFTER THE PLACEMENT INTERVIEW AND (NOT DISPOSED OF BEFORE THE START OF THE TRAVEL WEEK OR STILL HAVE AFTER THE TRAVEL WEEK (WhenAcq=1,2 AND (WhenDis=2,3 OR StillGot = 1))

#### ASK ALWAYS

#### **FuelNow**

**VEHICLE** 

INTERVIEWER: DO YOU WANT TO COMPLETE THE FUEL GAUGE DETAILS NOW OR LATER? IF THE FIRST OR LAST GAUGE READING WAS 'FULL' OR 'EMPTY', YOU MUST CODE 'NOW' AS YOU WILL NEED TO ASK SOME EXTRA QUESTIONS.

NOTE. IF VEHICLE ACQUIRED SINCE PLACEMENT, ASK RESPONDENT TO **ESTIMATE** FUEL AND MILEAGE DETAIL

- 1. Now
- 2. Later

NO DK, NO REFUSAL

If fuel gauge details are to be completed later (FuelNow=2)

#### **LStop**

VEHICLE

INTERVIEWER: Please remember to come back to these fuel gauge questions. Each time you exit then re-enter The questionnaire and move through it by hitting the END key you will stop at this question. Go back to the previous question and change 'later' to 'now' when you are ready to complete the missing questions.

Press 1 and <Enter> to continue.

1. Continue

IF Respondent would like to complete the fuel gauge details now (FuelNow = 1)

# AnyFuel

**VEHICLE** 

INTERVIEWER: CHECK FUEL GRID IN FUEL AND MILEAGE CHART, AND CODE WHETHER ANY FUEL WAS PUT IN TANK IN TRAVEL WEEK

- 1. Fuel put in
- 2. No fuel put in

IF any fuel was put in the tank during the Travel Week (AnyFuel = 1)

# IntQust1

VEHICLE

INTERVIEWER: IN THE NEXT QUESTIONS CODE THE TOTAL QUANTITY PUT IN AND CHECK TOTAL WITH RESPONDENT.

FIRST CODE IF AMOUNT IN LITRES OR GALLONS

- 1. Litres
- 2. Gallons

IF Fuel quantity is entered in litres (IntQust1 = 1)

#### **FuelLtr**

**VEHICLE** 

QUANTITY OF FUEL PUT IN, IN LITRES (TO NEAREST WHOLE LITRE)

IF Fuel quantity is entered in gallons (InQust1 = 2)

#### **FuelGal**

**VEHICLE** 

QUANTITY OF FUEL PUT IN, IN GALLONS (TO ONE DECIMAL POINT)

IF any fuel was put in the tank during the Travel Week (AnyFuel = 1)

#### **FuelPds**

**VEHICLE** 

ENTER TOTAL AMOUNT HOUSEHOLD PAID IN POUNDS AND PENCE FOR THIS FUEL AND CHECK SUM WITH RESPONDENT

If fuel gauge details are to be completed now (FuelNow=1)

# **FGauge**

**VEHICLE** 

CHECK FIRST FUEL GAUGE READING ON FUEL AND MILEAGE CHART.

'FIRST' FUEL READING WAS:

- 1. Recorded from fuel gauge
- Estimated (including when fuel gauge faulty or absent)
- 3. Not Available

NO DK, NO REFUSAL

IF First fuel reading was recorded from fuel gauge or estimated (FGauge = 1 OR 2)

# **FFGRead**

**VEHICLE** 

ENTER 'FIRST' FUEL GAUGE READING (enter box no.)

NO DK, NO REFUSAL

If fuel gauge details are to be completed now (FuelNow=1)

## **LGauge**

**VEHICLE** 

CHECK LAST FUEL GAUGE READING ON FUEL AND MILEAGE CHART. 'LAST' FUEL READING WAS:

Recorded from fuel gauge

- Estimated (including when fuel gauge faulty or absent)
- 3. Not Available

NO DK, NO REFUSAL

Last fuel reading was recorded from fuel gauge or estimated (LGauge = 1 OR 2):

#### **LFGRead**

**VEHICLE** 

ENTER LAST FUEL GAUGE READING (enter box no.)

NO DK, NO REFUSAL

If first fuel gauge reading is '9' (full) (FFGRead=9)

#### StikFul

**VEHICLE** 

(This may not apply to your vehicle but in some vehicles the fuel gauge indicator tends to stick for a while at 'full').

I notice that your fuel gauge reading shows that your fuel tank was 'full' or 'nearly full' at the start of your Travel Week.

Do you remember - had you driven for 20 miles or more without the needle changing position?

- 1. Yes
- 2. No
- 3. DK/Can't remember NO DK, NO REFUSAL

If first fuel gauge reading is '1' (empty) (FFGRead=1)

## Stikem1

**VEHICLE** 

(In some vehicles the fuel gauge indicator shows 'empty' when there is still quite a lot of fuel in the tank.)

I notice that your tank was 'empty' or 'nearly empty' at the start of your Travel Week. So far as you can remember, was there enough fuel left to do at least another 20 miles?"

- 1. Yes
- 2. No
- DK/Can't remember

NO DK, NO REFUSAL

If last fuel gauge reading is '9' (full) (LFGRead=9)

## StikFu2

**VEHICLE** 

(This may not apply to your vehicle but in some vehicles the fuel gauge indicator tends to stick for a while at 'full').

I notice that your fuel gauge reading shows that your fuel tank was 'full' or 'nearly full' at the end of your Travel Week. Do you remember - had you driven for 20 miles or more without the needle changing position?"

- 1. Yes
- 2. No

# 3. DK/Can't remember NO DK, NO REFUSAL

If last fuel gauge reading is '1' (empty) (LFGRead=1) StikFm2

**VEHICLE** 

(In some vehicles the fuel gauge indicator shows 'empty' when there is still quite a lot of fuel in the tank.)

I notice that your tank was 'empty' or 'nearly empty' at the end of your Travel Week. So far as you can remember, was there enough fuel left to do at least another 20 miles?

- 1. Yes
- 2. No
- DK/Can't remember NO DK. NO REFUSAL

#### **ASK ALWAYS**

#### IntQust2

**VEHICLE** 

INTERVIEWER: FOR THE NEXT QUESTIONS YOU NEED TO CODE THE MILOMETER READING FROM THE FUEL AND MILEAGE CHART.

ENTER WHETHER THE READING IS IN MILES OR KILOMETRES

- 1. Miles
- 2. kilometres

# **ASK ALWAYS**

## **FMilo**

**VEHICLE** 

CHECK MILOMETER READING IN FUEL AND MILEAGE CHART. 'FIRST' MILOMETER READING WAS:

- 1. Recorded from milometer
- 2. Estimated
- 3. Not available

NO DK, NO REFUSAL

IF first milometer reading is estimated or recorded and first reading is in miles (FMilo = 1 or 2 AND IntQust2=1)

## MilesF

**VEHICLE** 

ENTER THE 'FIRST' MILEAGE (TO THE NEAREST WHOLE MILE)

IF First milometer reading is estimated or recorded and reading is in kilometres (FMilo = 1 or 2 AND IntQust2=2)

#### KmF

**VEHICLE** 

ENTER THE 'FIRST' READING IN KILOMETRES (TO THE NEAREST WHOLE KILOMETRE)

# ASK ALWAYS

#### **LMilo**

**VEHICLE** 

LAST MILOMETER READING WAS:

- 1. Recorded from milometer
- 2. Estimated
- 3. Not available

NO DK, NO REFUSAL

IF last milometer reading is estimated or recorded and reading in miles (LMilo = 1 or 2 AND IntQust2=1)

#### MilesL

**VEHICLE** 

ENTER THE 'LAST' MILEAGE (TO THE NEAREST WHOLE MILE)

IF last milometer reading is estimated or recorded and reading is in kilometres (LMilo = 1 or 2 AND IntQust2=2)

#### Kml

**VEHICLE** 

ENTER THE 'LAST' READING IN KILOMETRES (TO THE NEAREST WHOLE KILOMETRE)

If vehicle was not driven during the travel week (MilesF=MilesL or KmF=KmL)

# WhyNUse

**VEHICLE** 

Why was the vehicle not used during the Travel Week?

CODE FIRST THAT APPLIES.

ENTER THE RESPONSE AND PRESS <END> TO GO TO THE NEXT PICK-UP QUESTION (OR THE END OF THE QUESTIONNIARE IF THERE ARE NO MORE VEHICLES)

- 1. Vehicle not insured/not taxed
- 2. Vehicle being repaired/serviced
- 3. Driver sick/on holiday
- 4. Driver disqualified
- 5. Vehicle not in everyday use
- 97. Other (Specify)

IF 'other' reason is given for vehicle not being used during the Travel Week (WhyNUse = 97)

# XWhyNUse

**VEHICLE** 

PLEASE SPECIFY OTHER ANSWER.

If the vehicle was driven during the travel week (MilesF<MilesL or KmF<KmL)

# ÌnElm1

**VEHICLE** 

May I just check:

Were any of the [Total number of miles/kilometres] driven by someone outside the household?

- 1. Yes
- 2. No

IF the vehicle was driven by someone outside the household (InElm1 = 1)

#### InElmA1

**VEHICLE** 

How many miles/kilometres were driven by someone outside the household?

If the vehicle was driven during the travel week (MilesF<MilesL or KmF<KmL)

#### InElm2

**VEHICLE** 

(Were any of the [Total number of miles/ kilometres] driven in order) to carry goods in the course of work?

- 1. Yes
- 2. No

IF the vehicle was driven to carry goods in the course of work (InElm2 = 1)

#### InElmA2

**VEHICLE** 

How many miles/kilometres were driven in order to carry goods in the course of work?

If the vehicle was driven during the travel week (MilesF<MilesL or KmF<KmL)

#### InElm3

**VEHICLE** 

(Were any of the [Total number of miles/ kilometres] driven) off the public road?

- 1. Yes
- 2. No

IF the vehicle was driven off the public road (InElm3 = 1)

# InElmA3

**VEHICLE** 

How many miles/kilometres were driven off the public road?

If the vehicle was driven during the travel week (MilesF<MilesL or KmF<KmL)

## InElm4

**VEHICLE** 

(Were any of the [Total number of miles/ kilometres] driven) outside Great Britain?

- 1. Yes
- 2. No

IF the vehicle was driven outside Great Britain (InElm4 = 1)

## InElmA4

**VEHICLE** 

How many miles/kilomtres were driven outside Great Britain?

If the vehicle was driven during the travel week (MilesF<MilesL or KmF<KmL)

#### InElm5

**VEHICLE** 

(Were any of the [Total number of miles/ kilometres] driven) using the vehicle as a taxi or hire car?

- 1. Yes
- 2. No

IF the vehicle was used as a taxi or hire car (InElm5 = 1)

#### InElmA5

**VEHICLE** 

How many miles/kilomtres were driven using the vehicle as a taxi or hire car?

INTERVIEWER: PRESS <END> TO GO TO NEXT PICK-UP QUESTION OR THE END OF THE QUESTIONNAIRE IF THERE ARE NO MORE VEHICLES

If any mileage driven travel week AND any or no miles driven for ineligible purposes ((MilesF<MilesL or KmF<KmL)AND ((InelmA1= response OR InelmA2 = response OR InelmA3 = response OR InelmA3 = response OR InelmA4 = response OR InelmA5 = response) OR (Inelm1 = 2 AND Inelm2 = 2 AND inelm3= 2 AND inelm4= 2 AND inelm5= 2))

## Totlnel

VEHICLE

TOTAL INELIGIBLE MILEAGE: [total numer of miles/kilometres driven by non-household mebers plus any miles/kilometres driven in the course of work, off the public road or outside Great Britain] INTERVIEWER: PRESS ENTER TO CONFIRM OR GO BACK AND CHECK INEIm QUESTIONS

Derived variable from TotInel

## **TotElig**

**VEHICLE** 

TOTAL ELIGIBLE MILES

#### **Admin Block**

#### BPenult/QPenult.INC

IF Placement Interview completed (StatusQ=1)

#### Thank

THIS IS THE END OF THE PLACEMENT INTERVIEW.

Press 1 and <Enter> to continue.

IF Placement Interview completed (StatusQ=1)

INTERVIEWER: YOU NOW NEED TO ENTER THE FULL NAMES OF ALL THE RESPONDENTS THAT AGREED

TO TAKE PART IN A FOLLOW UP STUDY. YOU MAY ALREADY HAVE THIS INFORMATION.

Press 1 and <Enter> to continue.

## Bconname/ QPenult.INC

If respondent agreed to be followed up (Followup=1)

INTERVIEWER ASK OR CODE: And if we were to contact you to take part in a follow-up study, what name should we ask for. First what title should we use

IF THE TITLE IS NOT KNOWN PRESS < CTRL K>.

- 1. Mr
- 2. Mrs
- 3. Ms
- 4. Miss
- 5. Other title

IF respondent had other title (Ttl=5)

#### TtIX

INTERVIEWER: CODE OR ASK

Enter the title

If respondent agreed to be followed up (Followup=1)
ForNam

INTERVIEWER ASK OR CODE: And the first name?

IF THE FIRST NAME IS NOT KNOWN PRESS <CTRL K>

If respondent agreed to be followed up (Followup=1)

INTERVIEWER ASK OR CODE: And the surname? IF THE SURNAME IS NOT KNOWN PRESS <CTRL K>

IF Placement Interview completed (StatusQ = 1)
Penult

INTERVIEWER: NOW INTRODUCE AND EXPLAIN THE DIARY

PREPARE ADULT (BLUE) DIARIES FOR: [Names] PREPARE YOUNG PERSONS (GREEN) DIARIES FOR: (To use GREEN even if will turn 16 soon) [Names]

Diary start day is [DAY, DATE], and end day is [DAY, DATE]

CIRCLE THE DAYS OF THE WEEK AND WRITE YOUR OWN NAME AND THE DATE YOU WILL BE CALLING BACK AT THE BOTTOM OF THE DIARIES

Press 1 and <Enter> to continue.

IF Placement Interview completed (StatusQ = 1)

#### **AnyCom**

INTERVIEWER: THE FOLLOWING OPEN QUESTION IS OPTIONAL AND IS FOR USE AT YOUR OWN DISCRETION. IT ASKS ABOUT GENERAL TRAVEL ISSUES.

Would you like to ask the respondent a general open question?

- 1. Yes
- 2. No

IF Interviewer asks general open question (Anycom= 1)

# **AnyComX**

What aspects of transport would you most like the government to improve?

IF Placment Interview completed and household has a vehicle (StatusQ =1 AND DMNOVEH > 0)

#### Penult3

NOW PLACE A FUEL AND MILEAGE CHART FOR EACH VEHICLE. DON'T FORGET TO FILL IN READING DATES AND VEHICLE NUMBERS: Reading dates are before first use on [Travel week start date] and after last use on [Travel week end date]

SN: [Serial number] : [Name]

REMIND RESPONDENT ABOUT INSTRUCTIONS ON BACK OF MILAGE CHART.

Press 1 and <Enter> to continue.

IF Placement Interview completed (StatusQ = 1)

## Penult4

INTERVIEWER: HOW LONG DID IT TAKE TO PLACE AND EXPLAIN THE DIARY AND OTHER DOCUMENTS?

INCLUDE ANY TIME SPENT PREPARING THE DIARIES BEFOREHAND (E.G. FILLING IN THE FRONT).

RECORD TO NEAREST MINUTE

IF Pickup Interview completed (StatusQ = 2)

#### Penult5

INTERVIEWER: HOW LONG DID IT TAKE TO PICK UP AND CHECK THE DIARY(IES)? RECORD TO NEAREST MINUTE

## BSOC2000/QTSOC.INC

All questions asked of editors if job details collected

#### SOC2010

Standard Occupational Classification (SOC2010)

Person: [Name]
Job Title: [Job Title]

Job Description: [Job Description] Responsibility: [Responsibility for staff]

Industry: [Industry]
Summary: [Summary]

EDITOR: press space bar to start coding

## **SOCDisp**

JobTitle has been coded into: SOC2010 :[SOC code]

EDITOR: PRESS '1' AND <ENTER> TO ACCEPT

Press 1 and <Enter> to continue.

#### XSOC2010

Standard Occupational Classification - SOC2010 - WITHOUT DOTS.

#### SEG

Socio-economic Group (old scheme)

#### SC

Social Class (old scheme)

#### SIC2007

EDITOR: Review industry details and assign 2-digit SIC2007 code for: [Industry]

#### **SICConf**

EDITOR: Industry is now coded into SIC2007 group:[SIC group]

Is that what you intended?

Yes
 No

## IndexNo

Index number of SOC2010 entry selected in coding index

## ES2010

Full employment status - derived from Job block questions and SOC2010

- Self-employed : large establishment (25+ employees)
- 2. Self-employed : small establishment (1-24 employees)
- 3. Self-employed: no employees

- Manager : large establishment (25+ employees)
- Manager: small establishment (1-24 employees)
- 6. Foreman or supervisor
- 7. Employee (not elsewhere classified)
- 8. No employment status info given for use in this program only

#### **NSSEC**

NS-SEC Socio-economic Class (full classification)derived variable

#### **SECFlag**

Indicator for status of SEC

0 - valid combination of SEC and ES2010 1 - invalid combination 2 - no employment status info -

simplified SEC used

## BADMIN/QADMIN.INC

#### ALWAYS RECORD

#### **Status**

**Current Interview Status** 

UPDATE THIS BEFORE EACH TRANSMISSION TO HEAD OFFICE.

- 0. No work done yet
- 1. Calls made but no contact
- 2. Contact made
- 3. Interview started/Any interviewing done.
- Other no interviewing required (eg. ineligible, refusal)

# ALWAYS RECORD

#### MENUNOTE

REMINDER/NOTE FOR THE OPENING MENU (OPTIONAL)

IF NOTHING TO SAY, JUST PRESS <Enter>.
ENTER IN HERE ANY USEFUL DETAILS YOU WISH TO APPEAR ON THE ADDRESS MENU

#### ALWAYS RECORD

# Choice

INTERVIEWER: DO YOU NOW WANT TO... INTERVIEWER: DON'T SELECT CODE 5 UNTIL ALL OTHER WORK ON THIS HOUSEHOLD IS COMPLETED.

- LEAVE THIS QUESTIONNAIRE without filling in the admin details?
- FILL IN THE ADMIN DETAILS and prepare this household for transmission to Head Office?

NO DON'T KNOW, NO REFUSAL

IF Interviewer has selected to enter admin details and has not conducted a pickup interview (Choice = 5) AND (Penult = RESPONSE) AND (StatusQ = 1) NoPU

Please explain why you did not conduct the pick up interview.

#### ALWAYS RECORD

#### CallTot

INTERVIEWER: Enter the total number of personal visits made.

IF Household number equals 1 (HHold = 1)

#### FindDU

How many dwelling units did you find at this address?

INTERVIEWER: TAKE THE ANSWER AS RECORDED AT A2 ON THE A.R.F. FOR THIS ADDRESS.

IF ADDRESS IS INELIGIBLE, OR NUMBER OF DWELLING UNITS NOT ESTABLISHED, ENTER '0'

IF Household number equals 1 (HHold = 1)

#### **DUCode**

Please enter code of selected DUs from A5 on the ARF

IF Household number equals 1 (HHold = 1)

#### FindHH

How many households did you find in the selected DU?

INTERVIEWER: TAKE THE ANSWER AS RECORDED AT C1 ON THE A.R.F. FOR THIS ADDRESS.

IF ADDRESS IS INELIGIBLE, OR NUMBER OF HOUSEHOLDS NOT ESTABLISHED, ENTER '0'

IF More than one household at address (FindHH > 1)

## **HHCode**

Please enter code of selected HH from **C2 ON THE** 

## BIOut/QADMIN.INC

#### RECORDED FOR ALL

#### **PIOut**

Placement interview outcome (computed)

- 1. Full
- 2. Started
- 3. NoInt

# ALWAYS RECORD FOR EACH PERSON IN TURN Diary

Did you collect a completed diary for [Name]?

Full/started/No PLACEMENT INTERVIEW FULLY COMPLETED = FILLED IN FOR ALL 7 DAYS (DAYS WHEN NO JOURNEYS MADE COUNT AS FILLED IN).

PARTIALLY COMPLETED = AT LEAST ONE JOURNEY RECORDED BUT ONE OR MORE DAYS NOT FILLED IN.

NO DIARY = NO JOURNEYS COMPLETED AT ALL.

- 1. Yes fully completed diary
- 2. Yes partially completed diary
- 3. No no diary completed for this person

IF fully/partially completed diary for respondent (Diary=1 ro 2)

#### WhoFill

Who filled in the diary for [Name]?

- 1. Respondent filled it in themselves
- Respondent filled it in with help from another household member
- 3. Another household member filled it in on respondent's behalf
- 4. Respondent filled it in with help from the interviewer
- 5. Interviewer filled it in on respondent's behalf

IF Respondent filled in diary with help from the interviewer OR Interviewer filled it in on respondent's behalf (WhoFill= 4 or 5)

#### DaysInt

Which day(s) did you (ie INTERVIEWER) fill in. CODE ALL THAT APPLY

- 1. Day 1
- 2. Day 2
- 3. Day 3
- 4. Day 4
- 5. Day 5
- 6. Day 6
- 7. Day 7

If diary fully completed (Diary=1)

#### **BlnkDry**

INTERVIEWER: IS [Name]'S TRAVEL RECORD BLANK ON ALL DAYS (I.E. NO TRIPS ARE RECORDED ON ANY DAY)?

- 1. Yes
- 2. No

IF respondent's diary is blank (BlnkDry = 1)

## BlnkWhy

INTERVIEWER: PLEASE RECORD THE REASON FOR NO TRIPS DURING THE TRAVEL WEEK.

- 1. Abroad/offshore all week
- Housebound due to longstanding illness/disability
- 3. (Temporarily) unwell all week
- 4. Only did short walks on Days 1-6

- Did not go out at all (but not due to illness/disability)
- Other

NO DON'T KNOW, NO REFUSAL

#### ALWAYS RECORD

#### **NFDiary**

Number of full Diaries collected (derived variable)

#### ALWAYS RECORD

#### **NDiary**

Number of full/part Diaries collected (derived variable)

## ALWAYS RECORD

## **NFull**

Number of full productive interviews (derived variable)

#### ALWAYS RECORD

#### **NProxy**

Number of full proxy interviews (derived variable)

IF each household member has fully completed a diary

#### **Promise**

Did you complete and leave behind the promissory note for the incentive vouchers? Q13a on ARF

- Yes
- 2. No

IF Promissory note not left (Promise = 2)

#### NoProm

Please explain why you did not leave the promissory note? Q13b on ARF.

## ALWAYS RECORD

#### **VStart**

Saved start date

#### ALWAYS RECORD

#### Outcome

FINAL OUTCOME FOR HOUSEHOLD INTERVIEW = Computed OR UnOut

IF outcome is not productive (Outcome <> 110,120,130,210,211,220,221,230,231)

#### **UnOut**

ENTER OUTCOME CODE FROM ARF.

## UnOutChk

You have entered:

[outcome code] Is this correct?

- 1. Yes
- 2. No

NO DON'T KNOW, NO REFUSAL

If unproductive due to language difficulties (Outcome code=540)

#### WhichL

INTERVIEWER: You said there were language difficulties with this address. Which language(s) did the respondent(s) speak?

By this we mean the language(s) that they could do the interview in, if a bilingual interviewer were available.

#### CODE ALL THAT APPLY

- 1. Arabic
- 2. Bengali
- 3. Cantonese
- 4. Gujarati
- 5. Polish
- 6. Punjabi (Gurmukhi)
- 7. Punjabi (Urdu)
- 8. Somali
- 9. Urdu
- 97. Other (please specify)
- 98. Not known

NO DON'T KNOW, NO REFUSAL

If other language spoken (WhichL=97)

#### **XWhichL**

Please specify the language(s)

If language spoken is codable (WhichL = 1, 2, 3, 4, 5, 6, 7, 8 or 9)

## Willing

INTERVIEWER: Did they provide a contact telephone number?

- 1. Yes
- 2. No

NO DON'T KNOW, NO REFUSAL

If respondent is willing to provide a contact number (Willing=1)

## LanguageN

Please enter the telephone number of the respondent so that the office can arrange for a bilingual interviewer to contact them, if possible.

If productive interview (Outcome code = 110, 120, 130, 241, 242, 251, 252, 261, or 262)

# Translate

INTERVIEWER: Please code which best applies

- 1. The Placement interview was conducted in English.
- 2. The Placement interview was translated by another household member.
- The Placement interview was translated by you, as an accredited bilingual NatCen interviewer.

NO DON'T KNOW, NO REFUSAL

If other ineligible (outcome code = 690 or 790) Whylnel RECORD REASON FOR USING Code 690 or Code 790

#### ALWAYS RECORD

IF productive outcome (Outcome= 110,120,130,210,211,220,221,230,231)

#### PractDia

Did you complete the practice page of the travel record at the placement interview?

- 1 Yes
- 2 No

IF interviewer did not use practice page (PractDia=2)

#### PracNo

Please explain why you didn't use the practice page of the travel record

IF productive outcome (Outcome= 110,120,130,210,211,220,221,230,231)

#### **CallPlac**

THE OUTCOME CODE IS [Outcome code] INTERVIEWER: Enter the *total number of calls*I up to (but NOT including) Diary placement.

IF outcome code is productive, non contact, refusal or other unproductive and first household from ARF (Outcome = 110,120,130,210,211,220,221,230,231,310,320,330,410,420,431,432,440,450,510,520,530,540,550,560,641,642,651,652,670 AND HHold = 1)

#### **ObsDone**

Have you filled in the Observation form details the ARF?

- 1. Yes
- 2. No

# Bobs/QObsNR.INC

If Observation details completed on ARF (ObsDone=1)

## **A2**

A2 ON ARF

Are there any physical barriers to entry to the house/flat/building?

CODE ALL THAT APPLY

USE <CTRL K> IF UNABLE TO OBTAIN INFORMATION

- 1. Locked common entrance
- 2. Locked gates
- 3. Security staff or other gatekeeper
- 4. Entry phone access
- 5. None of these

If Observation details completed on ARF (ObsDone=1)

À3

#### A3 ON ARF

Which of these best describes the selected flat or house?

USE <CTRL K> IF UNABLE TO OBTAIN INFORMATION

- 1. Detached house/bungalow
- 2. Semi-detached house/bungalow
- 3. Terraced house/end of terrace
- 4. Flat or maisonette purpose built
- Flat or maisonette part of converted house/other
- 6. Room or rooms
- 7. Other caravan or mobile home
- 8. Other, houseboat
- 9. Some other kind of accommodation

If respondent lives in a house or bungalow (A3=1, 2, or 3)

## Α4

A4 ON ARF

Did you, at any visit, observe a car in the drive? USE <CTRL K> IF UNABLE TO OBTAIN INFORMATION

- 1. Yes, car in driveway
- 2. No car in driveway
- 3. No driveway

If respondent lives in a house or bungalow (A3=1, 2, or 3)

## Α5

A5 ON ARF

Does the house/bungalow have a garage or car port?

USE <CTRL K> IF UNABLE TO OBTAIN INFORMATION

- 1. Yes
- 2. No
- 3. Not sure

If type of accommodation recorded (A3=Response) **A6** 

#### A6 ON ARE

Which of these best describes the condition of residential properties in the area?"

- 1. Mainly good
- 2. Mainly fair
- 3. Mainly bad
- 4. Mainly very bad
- 8. Unable to obtain information

NO DON'T KNOW, NO REFUSAL

If type of accommodation recorded (A3=Response) A7

#### A7 ON ARF

How is the external condition of the selected flat or house relative to other residential properties in the area?

- 1. Better
- 2. About the same
- Worse
- 4. Does not apply
- 8. Unable to obtain information NO DON'T KNOW, NO REFUSAL

## BADMIN/QADMIN.INC

IF productive outcome (Outcome =110, 120, 130, 210, 211, 220, 221, 230, 231)

#### RemCall

Did you make a reminder call or send a reminder card between placing the diaries and the start of the Travel Week?

SEE FRONT PAGE OF ARF - Purpose\* COLUMN OF CALLS RECORD

- 1. Yes, reminder call
- 2. Yes, reminder card
- 3. No reminder call or card

IF a reminder call was made between placing the diaries and the start of the Travel Week (RemCall = 1)

#### RemTime

How long did this reminder call take? RECORD TO NEAREST MINUTE

IF productive outcome (Outcome =110,120,130,210,211,220,221,230,231)

#### MidWeek

Did you make a mid-week check-call during the Travel Week?

SEE FRONT PAGE OF ARF - - \*\*Call Status Column

- 1. Yes by phone
- 2. Yes in person
- 3. No

IF a Mid-week call has been made either by phone or in person (MidWeek = 1 OR 2)

#### MidTime

How long did this mid-week check-call take? RECORD TO NEAREST MINUTE

RECORD ALWAYS

## **Feetype**

Pay fee items

IF an outcome code has been entered (Outcome = RESPONSE)

**IntDone** 

OUTCOME CODE: [CODE]

HAVE YOU COMPLETED ALL PICK UP INTERVIEWING, CHECKING AND NOTES?

CODE 1 (Yes) SIGNALS THAT THIS INTERVIEW IS READY FOR RETURN OF WORK TO HEAD OFFICE

- 1. Yes, completed all coding etc.
- 2. Not yet

IF edit version of the program

#### **EdDone**

HAVE YOU FINISHED EDITING THIS HOUSEHOLD?

1. Yes

2. No

NO DON'T KNOW, NO REFUSAL

IF edit completed

#### **INFOED**

THAT COMPLETES THE EDIT. USE THE F7
FUNCTION KEY TO EDIT THE NEXT SERIAL
NUMBER. USE THE Ctrl KEY AND F7 FUNCTION
KEY TOGETHER TO BRING UP THE BROWSER
MENU.USE Alt X TO FINISH EDITING

IF edit completed

#### **INFO**

PRESS < Enter> TO LEAVE THE QUESTIONNAIRE

# BPeople / BSAdmin.INC

# ALWAYS RECORD

#### Intro

INTERVIEWER: You should now enter details for the people. Details already recorded for people who agreed to be followed up will be copied automatically. These can only be changed by going back to the original

Questions (ForNam, SurNam) at the end of the main NTS block of questions.

Press <Enter> to continue.

If age 16 or over.

Ask or compute from household block

## **SARNTtl**

INTERVIEWER:Code the title of the [1<sup>st</sup>. 2<sup>nd</sup>, 3<sup>rd</sup> etc] person interviewed or selected for interview but not interviewed.

if the title is not known or no contact made, press <Ctrl K>.

- 1. Mr
- 2. Mrs
- 3. Ms
- 4. Miss
- 5. Other title

If age 16 or over.

Ask or compute from household block

SARNTxt

INTERVIEWER: Enter the title of the [1st, 2nd, 2rd etcl person interviewed or selected for interview but not interviewed.

If age 16 or over.

Ask or compute from household block

INTERVIEWER: Enter the first name of the [1st, 2nd, 3<sup>rd</sup> etc] person interviewed or selected for interview but not interviewed.

If the first name is not known or no contact made, press <Ctrl K>.

If age 16 or over.

Ask or compute from household block

#### **SARNSur**

INTERVIEWER: Enter the surname of the [1st, 2ns, 3<sup>rd</sup> etc] person interviewed or selected for interview but not interviewed.

If the surname is not known or no contact made, press <Ctrl K>.

Derived variable

#### **SARInt**

Whether [name] was interviewed?

- 1. Yes
- 2. No

#### **SACNWho**

INTERVIEWER: Who is the main contact person for this serial number? Select from the list below.

If the details for the main contact have already been recorded at the end of the individual interview they will be copied over. These can only be changed by going back to original questions (ForNam, SurNam, TelNoH, TelNoM) near the end of the individual sessions. Else code 5 for "Someone else" and enter the details at the following questions.

- 1. Person 1
- 2. Person 2
- 3. Person 3
- 4. Person 4
- 5. Someone else

NO DON'T KNOW, NO REFUSAL

Ask or compute from household block

# **SACNTtI**

INTERVIEWER: Code the title of the main contact person. If the title is not known or no contact made, press <Ctrl K>.

- Mr 1
- 2. Mrs
- 3. Ms
- 4 Miss
- Other title

If other title (SACNTtl=5)

**SACNTxt** 

INTERVIEWER: Enter the title of the main contact person.

Ask or compute from household block

#### **SACNFor**

INTERVIEWER: Enter the first name of the main contact person. If the first name is not known or no contact made, press <Ctrl K>.

#### ALWAYS RECORD

## **SACNSur**

INTERVIEWER: Enter the surname of the main contact person. If the surname is not known or no contact made, press <Ctrl K>.

#### ALWAYS RECORD

#### SA1Tel

INTERVIEWER: Enter the main telephone number. Include standard code.

If not obtained, press <Ctrl K>.

#### ALWAYS RECORD

#### SA2Tel

INTERVIEWER: Enter the alternative telephone number. Include standard code. If not obtained, press <Ctrl K>.

#### ALWAYS RECORD

#### SASRF

INTERVIEWER: Has a Special Report Form (SRF) been filed for this address / serial number case or are you intending to do so?

A Special Report Form should be filed without delay if you think there is a risk to interviewer safety at this address.

This question must only be answered Yes if an SRF has been sent or will be sent promptly.

- Special report form
- 2. Yes, report already filed
- Yes, not yet filed but intending to 3.
- No, not intending to file report

NO DON'T KNOW, NO REFUSAL

#### ALWAYS RECORD

# SAAdInf

INTERVIEWER: Please enter any information which may be useful at recontact or reissue.

This may be at quality control (recall), reissue or follow-up interview.

Ensure that any important points you have noted on the ARF are entered here.

(Enter the information here - not in a memo (remark).) If no info, press <Enter> to leave empty.

If Special Report Form required (SASRF=1 or 2)

**ConfSRF** 

INTERVIEWER: Please confirm by typing 'C' that a Special Report Form has already been sent or will be sent to the office promptly.

#### ALWAYS RECORD

#### SAS1Act

INTERVIEWER: Is any special action required on receipt in the office for this address / serial number / case, e.g. to make a correction to the information collected that you are unable to make yourself for some reason?

1. Yes

2. No

NO DON'T KNOW, NO REFUSAL

IF Special Action required (SAS1Act =1)

## SAS2Act

INTERVIEWER: Please enter details of the special action required. Enter the information here - not in a memo (remark).

If Special action required (SAS1Act=1)

#### **ConfSAS**

INTERVIEWER: You have answered Yes at SAS1Act, indicating that special action is required in the office for this case but you have not entered any details of such action at SAS2Act. Please type 'C' if you now wish to enter such details.

# RECORD ALWAYS

#### **SAAdCon**

INTERVIEWER: Was the address on the ARF label correct and complete for the

house/flat/building/dwelling unit to which this serial number relates? Answer No if you have noted any address amendment on the ARF or

if you have identified multiple dwelling units within the issued address. Enter the required changes at the next question.

1. Yes

No

NO DON'T KNOW, NO REFUSAL

If address on ARF not correct Saadcom=2)

## SAAdCor1

INTERVIEWER: Please enter the correct address First line...

If address on ARF not correct Saadcom=2)

## SAAdCor2

(Please enter the correct address.) Second line...

If address on ARF not correct Saadcom=2)

#### SAAdCor3

Please enter the correct address. Third line... (Just press <Enter> if no more to add.)

If address on ARF not correct Saadcom=2)

#### SAAdCor4

(Please enter the correct address.) Fourth line... (Just press <Enter> if no more to add.)

If address on ARF not correct Saadcom=2)

#### SAAdCor5

(Please enter the correct address.) Fifth line... (Just press <Enter> if no more to add.)

If address on ARF not correct Saadcom=2)

#### **SAPCCor**

(Please enter the correct address.)|Postcode...

If address on ARF not correct Saadcom=2)

#### **SAConfm**

INTERVIEWER: Please check the details you have entered

1. Continue

IF productive outcome (Outcome =110,120,130,210,211,220,221,230,231)

#### SASupFlg

INTERVIEWER: Was a supervisor present for all or part of this interview?

Yes - present for all or part

2. No - not present

NO DON'T KNOW, NO REFUSAL

NO DON'T KNOW, NO REFUSAL

## ALWAYS RECORD

#### ConfAll

INTERVIEWER: Please confirm that you have entered all relevant information from the ARF that is requested at preceding questions.

1. Yes, done

Will do so later

#### Diary data

#### Record always

#### SerNo

Household Serial Number

# Record always

#### **JpersNo**

Person number

1..10

Ask for every journey

## TravDay

Travel day

1..7

Ask for every journey

#### **Journum**

Journey number

1..30

Ask for every journey

## **PurFrom**

Purpose from (i.e. purpose of previous journey)

- 1. Home
- 2. Work
- 3. In course of work
- 4. Education
- 5. Food/grocery shopping
- 6. All other types of shopping
- 7. Personal business medical
- 8. Personal business other
- 9. Eat/drink alone or at work
- 10. Eat/drink other occasions
- 11. Visit friends/relatives at home
- 12. Other social
- 13. Entertainment/public social activities
- 14. Sport participate
- 15. Holiday base
- 16. (Day) journey/just walk
- 17. Other non-escort
- 18. Escort home (not own)
- 19. Escort work
- 20. Escort in course of work
- 21. Escort education
- 22. Escort shopping/personal business

#### Ask for every journey

#### PurTo

# Purpose to

- 1. Home
- 2. Work
- 3. In course of work

- 4. Education
- 5. Food/grocery shopping
- 6. All other types of shopping
- 7. Personal business medical
- Personal business other
- Eat/drink alone or at work
- 10. Eat/drink other occasions
- 11. Visit friends/relatives at home
- 12. Other social
- 13. Entertainment/public social activities
- 14. Sport participate
- Holiday base
- 16. (Day) journey/just walk
- 17. Other non-escort
- 18. Escort home (not own)
- 19. Escort work
- 20. Escort in course of work
- 21. Escort education
- 22. Escort shopping/personal business
- 23. Escort other

Ask for every journey

#### Timeleft

Time left (12 hour clock)

0..12

Ask for every journey

# LeftMin

Time left (minutes)

00..59

Ask for every journey

## TimeArr

Time arrived (12 hour clock)

0..12

Ask for every journey

# Arrmin

Time arrived (minutes)

00..59

Ask for every journey

## OrigCnty

County code for journey origin

Ask for every journey

## OriginUa

Unitary authority code for journey origin

Ask for every journey

# OriginUr

Urban rural code for journey origin

Ask for every journey

## **DestCnty**

County code for journey destination

Ask for every journey

#### DestinUa

Unitary authority code for journey destination

Ask for every journey

#### **DestinUR**

Urban rural code for journey destination

Ask for every journey

#### **Series**

Was the journey a series of calls?

- 0 Not a series of calls (default setting)
- 1 Journey was a series of calls

Ask for every journey

## **NextDay**

Was the arrival time after midnight on the next day?

- O Arrival time before midnight (default setting)
- 1 Arrival time past midnight

Ask for every journey

#### **NumStag**

Number of stages in journey

1..10

Ask for every journey

#### Idiscov

Interviewer discovered journey

Interviewer did not discover journey (default setting)

Interviewer discovered journey

Ask for every journey

## Inelig

Is the journey ineligible?

Eligible journey (default setting)

Ineligible journey (but journey is included for information, e.g. to link two eligible journeys)

Ask if diary day is blank

# Blank

Why is day blank?

- 1 No journeys made
- 2 Day not filled in

# Rjday

Repeat journey (same person, same/different day)

Enter travel day of original journey 1..7

## Rjjnum

Repeat journey number (same person,

same/different journey number)

Enter journey number of original journey

1..29

# Djpnum

Duplicate journey (another person)
Enter journey number of original journey

1..29

#### Djjnum

Duplicate journey (another person, same/different

journey number)

Enter person number of original journey

1..9

IF travday = 7

## Origpnam

Origin placename

IF travday = 7

#### Destpnam

Destination placename

IF travday = 7

#### Origad1

First line of origin address

IF travday = 7

## Origad2

Second line of origin address

IF travday = 7

## Origad3

Third line of origin address

IF travday = 7

## Origpc

Post code of origin

IF travday = 7

## Destad1

First line of destination address

IF travday = 7

# Destad2

Second line of destination address

IF travday = 7

## Destad3

Third line of destination address

IF travday = 7

# **Destpc**

Post code of destination

# Stages

Ask for each stage

# Stagenum

Number of journey stage

#### 1.. 10

Ask for each stage

#### Method

Method of travel

- 1. Walk
- 2. Bicycle
- 3. Private (hire) Bus
- 4. Cai
- 5. Motorcycle combination
- 6. Van or lorry
- 7. Other private transport
- 8. Ordinary Bus (London)
- 9. Ordinary Bus (Elsewhere)
- 10. Coach/Express Bus
- 11. Excursion/Tour Bus
- 12. LT underground
- 13. Train (formerly BR)
- 14. Light rail
- 15. Aircraft (public)
- 16. Taxi
- 17. Minicab/private hire vehicle
- 18. Other public transport
- 19. Unspecified (private)
- 20. Unspecified (public)

Ask for each stage

#### **Dunits**

Distance in miles

0.25..500

Ask for each stage

#### **Dtenths**

Distance in tenths of miles

Ask for each stage in young person's diary

## **PartyNoa**

Number of adults in party

1..30

Ask for each stage in young person's diary

## **PartyNoc**

Number of children in party

1..30

Ask for each stage in adult diary

## **Partynum**

Number of people in party

1..30

Ask for each stage

## **Travmins**

Time travelling in minutes

1..600

Ask for each stage involving ordinary bus London OR ordinary bus elsewhere OR coach/express bus, OR excursion/tour bus, OR LT underground OR train OR light rail OR aircraft public OR other public OR unspecified public

## Ticktype

Type of ticket (Season ticket information gathered during the CAPI placement and pick up interviewers are coded 1-6).

- 7 Ordinary ticket adult
   8 Ordinary ticket child
   9 Reduced (Off-peak) adult
- 10 Reduced (Off-peak) child
- 11 Special category reduced
- 12 Other

## **Ticktype**

TickType 1 = TickTyp2 1

TickType 2 = TickTyp2 2

TickType 3 = TickTyp2 3

TickType 4 = TickTyp2 4 TickType 5 = TickTyp2 5

TickType 6 = TickTyp2 6

TickType 7 = TickTyp2 7 + 13

TickType 8 = TickTyp2 8 + 14

TickType 9 = TickTyp2 9

TickType 10 = TickTyp2 10

TickType 11 = TickTyp2 11

TickType 12 = TickTyp2 12

Ask for each stage involving ordinary bus London OR ordinary bus elsewhere OR coach/express bus, OR excursion/tour bus, OR LT underground OR train OR light rail OR aircraft public OR other public OR unspecified public

# TickTyp2

- 1. Special ticket 1
- 2. Special ticket 2
- 3. Special ticket 3
- 4. Special ticket 4
- 5. Special ticket 5
- Special Ticket 6
- 7. Ordinary adult excl 1 day TCard
- 8. Ordinary child excl 1 day Tcard
- 9. Reduced off peak adult
- 10. Reduced off peak child
- 11. Reduced special category
- 12. Other special category
- 13. Adult one day travelcard
- 14. Child one day travelcard

Ask for each stage involving public transport (Method = ordinary bus London OR ordinary bus elsewhere OR coach/express bus, OR excursion/tour bus, OR LT underground OR train OR light rail OR aircraft public OR Taxi OR minicab OR other public OR unspecified public)

#### CostPds

Stage cost in pounds

0.. 300

Ask for each stage involving public transport (Method = ordinary bus London OR ordinary bus elsewhere OR coach/express bus, OR excursion/tour bus, OR LT underground OR train OR light rail OR aircraft public OR Taxi OR minicab OR other public OR unspecified public)

#### CostPen

Stage cost in pence

0.. 99

Ask for each stage involving public transport (Method = ordinary bus London OR ordinary bus elsewhere OR coach/express bus, OR excursion/tour bus, OR LT underground OR train OR light rail OR aircraft public OR Taxi OR minicab OR other public OR unspecified public)

#### Numboard

Number of boardings

1..10

Ask for each stage involving car OR motorcycle combination OR van/lorry

#### WhichVeh

Household vehicle number

1..10

Ask for each stage involving car OR motorcycle combination OR van/lorry

# Dripas

Whether driver or passenger

- 1 Driver (only if adult diary)
- 2 Front passenger
- 3 Rear passenger
- 4 Passenger position unknown

Ask for each stage involving car OR motorcycle combination OR van/lorry

# **Parkpds**

Parking cost in pounds

0..50

Ask for each stage involving car OR motorcycle combination OR van/lorry

# Parkpen

Parking cost in pence

0.. 99

Ask for each stage involving car OR motorcycle combination OR van/lorry

# Cong

Congestion charge cost in pounds:

00.00 (appears by default if outside of zone or in zone by method other than car)

00.50 (London resident)

02.00 (Durham charge)

02.50

05.00

07.00 10.00

12.00

95.00 (queries)

96.00 (exempt)

98.00 (don't know)

99.00 (missing)

# All changes since 2002

NB: Unless otherwise stated, questions have been included since 2002

NB: Unless otherwise stated, questions are asked all years.

# **Household Questionnaire**

# **Introductory Questions**

# BSignin/QSIGNIN.INC

Question	Summary	Details of change	Changed	Notes
Summary	Summary of interview sections	Added	2003	
		Additional interviewer instruction	May-Oct 2009	
InSample1	Reminder of structure of incentive option 1	Added	May-Oct 2009	
InSample2	Reminder of structure of incentive option 2	Added	May-Oct 2009	
InSample3	Reminder of structure of incentive option 3	Added	May-Oct 2009	
Whohere	Intro to demographics	Helpscreen text about added	2009	
FirstQ	Whether first time opened questionnaire	Additional interviewer instruction	May-Oct 2009	

# **Demographics**

# BHComp / QTHCOMP.INC

Question	Summary	Details of change	Changed	Notes
Birth	Date of birth	Interviewer instruction added	2003	
Marstat	Marital Status	Interviewer note added	2007	
		Deleted	2009	Replaced with MarstatN
MarstatN	Marital Status	Added	2009	
Livewith	Whether live with someone in house as couple	Routing change: also asked if MarstatN is "Civil Partnership"	2009	
Nation	Nationality	Added	2009	
		Deleted	2010	
xNation	Other Nationality	Added	2009	
		Deleted	2010	
COB	Country of birth	Added	2010	
ХСОВ	Other country of birth	Added	2010	
Hhldr	In whose name is accommodation owned or rented	Answer categories changed	2003	
		Moved to after ethnicity questions	2009	
EthGroup	Ethnicity	Change in location: now after LiveWith	2009	
		Answer categories changed, textfills added for England, Scotland and Wales	2011	
OthWht	Other white ethnicity	Change in location: now after LiveWith	2009	
OthMxd	Other mixed ethnicity	Change in location: now after LiveWith	2009	
OthAsn	Other Asian ethnicity	Change in location: now after LiveWith	2009	
OthBlk	Other Black ethnicity	Change in location: now after LiveWith	2009	
OthEthn	Other ethnicity	Change in location: now after LiveWith	2009	

# BHRels/ QTHrels.INC

Question	Summary	Details of change	Changed	Notes
R	Summary of relationships between each household member	Answer category added: "Civil partnership"	2009	

## Accommodation

## BResLen/ QReslen.INC

Question	Summary	Details of change	Changed	Notes
YMove	Why moved from last address	Deleted	2005	
OthYMove	Other reasons for move	Deleted	2005	
YMoveM	Main reason why moved	Helpnote added	2003	
		Deleted	2005	
OthYMovM	Other main reason for move	Deleted	2005	
PTimp	How important was public transport when moved to this address	Deleted	2005	
OldAdd	How far away old address is	Deleted	2009	
Online	Whether has internet	Added	2009	

# **Local Transport Services**

# BLocServ / QLOCSERV.INC

Question	Summary	Details of change	Changed	Notes
NearBus	Walking time to nearest bus stop.	Extra Interviewer instruction added	2005	
NearSta	Walking time to railway station	Question wording changed	2003	
		Question wording changed	2005	
BanBus	Banded time taken to get to railway station by bus	Extra Interviewer instruction added	2003	
ClosSta	Tube, metro, light rail or tram closer than railway station	Helpnote added	2003	
		Helpnote altered	2005	
		Question wording changed	2009	
		Answer category added	2009	
BanTBus	Banded bus journey time to tube, metro, light rail or tram	Extra Interviewer instruction added	2003	

# **Accessibility of Services**

Since 2009 all households have been randomly assigned to two sub-groups. Subsample A are asked attitudes to local services questions and subsample B are asked accessibility of services questions.

# BAmenity/QAmenity.INC

Question	Summary	Details of change	Changed	Notes
DocWalk	How long to Doctors on foot Asked of Module A only	Helpnote added	2003	
		Deleted	2005	Replaced with AccGP
BanDoc	Approximately how long to doctors on foot	Helpnote added	2003	
		Deleted	2005	Replaced with AccGPK
POWalk	How long to post office on foot Asked of Module B only	Helpnote added	2003	

Question	Summary	Details of change	Changed	Notes
		Deleted	2005	Replaced with AccPO
BanPO	Approximately how long to post office on foot	Helpnote added	2003	
		Deleted	2005	Replaced with AccPODK
ChemWalk	How long to chemists on foot Asked of Module A only	Helpnote added	2003	
		Deleted	2005	Replaced with AccChm
BanChem	Approximately how long to chemists on foot	Helpnote added	2003	
		Deleted	2005	Replaced with AccChmK
GrocWalk	How long to Grocery shop on foot	Helpnote added	2003	
		Deleted	2005	Replaced with AccGro
BanGroc	Approximately how long to Grocery shop on foot	Deleted	2005	Replaced with AccGroK
SCenWalk	How long to Shopping centre on foot Asked of Module B only	Deleted	2005	Replaced with AccShC
BanSCen	Approximately how long to Shopping centre on foot	Deleted	2005	Replaced with AccShCDK
HospWalk	How long to hospital on foot Asked of Module A only	Helpnote added	2003	
		Deleted	2005	Replaced with Acchosp
BanHosp	Approximately how long to hospital on foot	Deleted	2005	Replaced with AcchosK
IntroB	Intro to distance to amenities by bus questions	Deleted	2005	
DocBus	How long to doctors by bus Asked of Module A only	Deleted	2005	Replaced with AccGP
BanDocB	Approximately how long to doctors by bus	Interviewer instruction about codes 6 and 7 added	2003	
		Deleted	2005	Replaced with AccGPK
POBus	How long to PO by bus Asked of Module B only	Deleted	2005	Replaced with AccPO
BanPOB	Approximately how long to PO by bus	Interviewer instruction about codes 6 and 7 added	2003	
		Deleted	2005	Replaced with AccPODK
ChemBus	How long to chemist by bus Asked of Module A only	Deleted	2005	Replaced with AccChm
BanChemB	Approximately how long to chemist by bus	Interviewer instruction about codes 6 and 7 added	2003	
		Deleted	2005	Replaced with AccChmK
GrocBus	How long to grocery shop by bus	Deleted	2005	Replaced

Question	Summary	Details of change	Changed	Notes
				with AccGroc
BanGrocB	Approximately how long to grocery shop by bus	Interviewer instruction about codes 6 and 7 added	2003	
		Deleted	2005	Replaced with AccGroK
ScenBus	How long to shopping centre by bus Asked of Module B only	Deleted	2005	Replaced with AccShC
BanSCenB	Approximately how long to shopping centre by bus	Interviewer instruction about codes 6 and 7 added	2003	
		Deleted	2005	Replaced with AccShCDK
HospBus	How long to hospital by bus Asked of Module A only	Deleted	2005	Replaced with Acchosp
BanHospB	Approximately how long to hospital by bus	Interviewer instruction about codes 6 and 7 added	2003	
		Deleted	2005	Replaced with AcchosK
IntroA	Intro to accessibility questions	Question text changed from reference to walking to reference to quickest route.	2005	
		Question text changed to refer to walking or public transport, whichever is the quickest.	2009	
		Asked of Random Subsample B only	2009	
AccSch to AccPODK	How long to get to various local amenities	Change in order of questions: Previously: GP, Chemist, Hospital, Shopping Centre, Grocery shop, PO, Primary School, Secondary school, FE college. New: Shopping centre, Grocery shop, GP, Hospital, Primary school, Secondary school, FE college, Chemist, PO	2009	
AccShC	How long to get to Shopping Centre	Added: Module A & B	2005	
		Definition of Shopping Centre added.	2006	
		Routing changed to module B only	2008	
		Asked of Random Subsample B only	2009	
AccShcDK	Approximate time to get to	Added definition of Shopping Centre Added: Module A&B	2009	
	Shopping centre	Routing changed to module B only	2008	
		Asked of Random Subsample B only	2009	
AccGro	How long to get to Grocery Shop	Added: Module A&B	2005	
		Interviewer Instruction added: 'By groceries we mean daily food items such as bread, milk, tea, coffee, tinned goods etc'	2009	
		Asked of Random Subsample B only	2009	
AccGroDK	Approximate time to get to Grocery Shop	Added: Module A&B	2005	
		Asked of Random Subsample B only	2009	
AccGP	How long to get to GP	Added: Module A & B Asked of Random Subsample B only	2005 2009	

Question	Summary	Details of change	Changed	Notes
		Asked of Random Subsample B only	2009	
AccHosp	How long to get to Hospital	Added: Module A & B	2005	
		Routing changed to module B only	2008	
		Asked of Random Subsample B only	2009	
AccHosDK	Approximate time to get to Hospital	Added: Module A & B	2005	
		Routing changed to module B only	2008	
		Asked of Random Subsample B only	2009	
AccPM	How long to get to primary school	Added: Module A & B.	2005	
		Routing changed to Module B only.	2008	
		Routing changed to if there is a child	2009	
		aged 5-10 at 31 August	2009	
A DMDI/	ll la l	Asked of Random Subsample B only		
AccPMDK	How long to get Primary School	Added: Modules A & B.	2005	
		Routing changed to Module B only.  Routing changed to if there is a child	2008	
		aged 5-10 at 31 August	2009	
		Asked of Random Subsample B only	2009	
Accsec	How long to secondary school	Added: Modules A & B	2005	
7.00000	Trow long to decordary correct	Routing changed to Module B only	2008	
		Routing changed to Moddle B only  Routing changed to if there is a child	2009	
		aged 11-15 at 31 August		
		Asked of Random Subsample B only	2009	
AccsecDK	Approximate time to get to Secondary school	Added: Modules A & B	2005	
		Routing changed to Module B only	2008	
		Routing changed to if there is a child	2009	
		aged 11-15 at 31 August		
		Asked of Random Subsample B only	2009	
AccGCSE	How long to get to post-GCSE college	Added: Modules A & B	2005	
		Routing changed from to Module B only	2008	
		Routing changed to if there is a child	2009	
		aged 16-19 at 31 August	0000	
A == 0.0D1/	A	Asked of Random Subsample B only	2009	
AccGCDK	Approximate time to get to post GCSE college	Added: Module A & B	2005	
		Routing changed to Module B only	2008	
		Routing changed to if there is a child	2009	
		aged 16-19 at 31 August Asked of Random Subsample B only	2009	-
AccChm	How long to get to chemist	Added: Module A only	2009	+
Acconin	I low long to get to ciletilist	Asked of Random Subsample B only	2005	+
AccChmDK	Approximate time to get to	Added: Module A only	2005	
	Chemist	, adda. Moddio / Only	2000	
		Asked of Random Subsample B only	2009	
AccPO	How long to get to post office	Added: Module A only	2005	
		Asked of Random Subsample B only	2009	
AccPODK	Approximate time to get to post office	Added: Module A only	2005	
		Asked of Random Subsample B only	2009	
Order	Type of goods delivered to home	Helpscreen added	2003	
		Additional answer codes added	2003	
		Deleted	2005	
		Reintroduced for Module A only.	2008	
		Deleted	2009	Replaced
				with OrderN

Question	Summary	Details of change	Changed	Notes
OrderN	Type of goods delivered to home	Added	2009	
		Additional interviewer instruction.		
		Additional and altered answer		
<b>.</b>		categories. Asked all years.	2005	
Deliv	Frequency of home deliveries	Deleted	2005	
		Reintroduced for Module A only	2008	
		Question wording changed	2009	
		Changed to ask all	2009	
LastD	Last thing ordered by post, phone, or internet.	Additional answer codes added.	2003	
		Deleted	2005	
		Reintroduced for Module A only.	2008	<u> </u>
		Deleted	2009	Replaced with LastDN
xLastD	Other verbatim of LastD	Deleted	2003	
		Reintroduced for Module A only	2008	
		Deleted	2009	Replaced with XLastDN
LastDN	What was the last delivery to	Added	2009	
	home	Additional and altered answer categories. Asked all years.		
		Routing changed: if more than one item recorded at OrderN	2010	
XLastDN	Other verbatim of LastDN	Added	2009	
HowOrd	How was last delivery ordered?	Deleted	2005	
		Reintroduced for Module A only	2008	
		Asked all years	2009	
DelMeth	How was last order delivered	Added	2009	
		Answer category added	2010	
		Interviewer note added	2010	
Delvisit	Whether visited shop first	Added	2009	
		Question wording changed	2010	
		Answer category added	2011	
HowB	How would have bought the last delivery, if not delivered to house	Answer categories changed	2003	
		Deleted	2005	
		Reintroduced for Module A only	2008	
		Deleted	2009	Replaced with HowBN
XHowB	Verbatim other answer for HowB	Deleted	2005	
		Reintroduced for Module A only	2008	
		Deleted	2009	Replaced with XHowBN
HowBN	How would have bought the last delivery, if not delivered to house	Added	2009	
xHowBN	Verbatim other answer for HowBN	Added. Additional and altered answer categories.	2009	
HowSpec	Whether would have made a specific trip to get item if it was not delivered	Added	2009	
		Question wording changed	2010	
		Answer category changed	2010	
TravSpec	How would have travelled to get it	Added	2009	
XTravSpec	Verbatim other answer for TravSpec	Added	2009	

Question	Summary	Details of change	Changed	Notes
WhoSHop	Who does main food shopping	Changed question wording	2009	

#### **Attitudes to Local Services**

#### BAttitud / QATTITUD.INC

Question	Summary	Details of change	Changed	Notes
SatServ to FrqMetro	Satisfaction with local transport s	Block of questions moved to after BanTBus. Previously situated at end of the Household block (after WhoBlue)	2009	
Attintro	Intro to attitude questions Asked of Module A only	Deleted	2004	
SatServ	Satisfaction with local buses	Added: Module A	2004	
		Asked every year of Random Subsample A only	2009	
Reliabus	Reliability of local buses Asked of Module A only	Question wording changed	2004	
		Asked every year of Random Subsample A only	2009	
FrqBus	Frequency of local buses	Asked every year of Random Subsample A only	2009	
TrainSat	Satisfaction with train/underground/metro/light rail/tram	Added Asked every year of Random Subsample A only	2009	
RelMetro	Reliability of train/underground/metro/light rail/tram	Asked every year of Random Subsample A only	2009	
FrqMetro	Frequency of train/underground/metro/light rail/tram	Asked every year of Random Subsample A only	2009	
Integr	Availability of combined rail and bus tickets Asked of Module A only	Deleted	2006	
Cyclane	Provision of cycle lanes/paths locally	Deleted	2006	
		Added Asked of Module A	2010	
		Question wording changed	2011	
		Routing changed to ask all	2011	
Pavement	Condition of pavements locally	Deleted	2006	
		Added Asked of Module A	2010	
		Routing changed to ask all	2011	

#### **Children's Travel to School**

#### BChTrav / QTCHTRAV.INC

Question	Summary	Details of change	Changed	Notes
All questons in block		Asked about children aged 5-16 (previously asked about children aged 7-13)	2009	
Schint	Intro to school travel	Asked about children aged 5-16 (previously asked about children aged 7-13)	2009	
Schdly	Does the child make a daily journey to school?	Asked about children aged 5-16 (previously asked about children aged 7-13)	2009	
		Additional answer category	2009	

Question	Summary	Details of change	Changed	Notes
Schfar	How far is child's school (unit of measurement)	Answer categories changed	2004	
		Deleted	2007	
SChMins	How far is school in minutes	Deleted	2004	
SchMil	How far is school in miles	Deleted	2007	
SchKm	How far is school in KM	Deleted	2007	
SchYard	How far is school in Yards	Deleted	2007	
SchM	How far is school in metres	Deleted	2007	
TravSc	How child usually travels to school	Asked about children aged 5-16 (previously asked about children aged 7-13)	2009	
		Interviewer instruction added	2003	
XTravSc	Verbatim other method of travel from TravSc	Asked about children aged 5-16 (previously asked about children aged 7-13)	2009	
TravScW	Does child share lift to school with another child	Added	2008	
		Asked about children aged 5-16 (previously asked about children aged 7-13)	2009	
		Addition to interviewer note	2009	
Accad	Usually accompanied to school?	Asked about children aged 5-13 (previously asked about children aged 7-13)	2009	
		Asked odd years only	2009	
NotAlw1	Why is child not allowed to travel without adult	Answer categories changed	2005	
		Question wording changed	2009	
		Asked about children aged 5-13 (previously asked about children aged 7-13)	2009	
		Asked odd years only	2009	
xNotAlw1	Other verbatim reason from NotAlw1	Asked about children aged 5-13 (previously asked about children aged 7-13)	2009	
		Asked odd years only	2009	
AgeAlw	What age first allowed to travel unaccompanied	Deleted	2009	
NotAlw2	Why was child not allowed to travel without adult	Answer categories changed	2005	
		Deleted	2009	
XnotAlW2	Other verbatim reason from NotAlw2	Deleted 2009	2009	
Roads	Whether child allowed to cross roads alone	Asked about children aged 5-13 (previously asked about children aged 7-13)	2009	
		Asked odd years only	2009	
MainRd	What kind of roads child is allowed to cross	Asked about children aged 5-13 (previously asked about children aged 7-13)	2009	
		Asked odd years only	2009	
Howsch	How travels home from school	Added (odd years only)	2009	
xHowsch	Other way of travelling home from school	Added (odd years only)	2009	

#### **Vehicle Grid**

# BVehNum.QVehNum.INC

Question	Summary	Details of change	Changed	Notes
CarPool	House use carpool car?	Helpnote added	2003	
UseVcI	Continous use of vehicles	Question text changed	2004	
		Interviewer note added	2006	
		Interviewer instruction changed	2009	
BrokenV	Any broken down vehicles that will be used	Helpnote added	2003	

Question	Summary	Details of change	Changed	Notes
NoPlveh	Number of vehicles	Question text changed	2003	
NewVeh	Any new vehicles since end of travel week	Interviewer instruction changed	2009	

#### BVehTab/ QTVEHTAB.INC

Question	Summary	Details of change	Changed	Notes
Make	Make of vehicle	Question text changed	2003	
Model	Model of vehicle	Question text changed	2003	
ModSpec	Specification of model	Question text changed	2003	
TypeVcI	Whether car, lightvan, motorcycle or other	Deleted	2004	Imputed from TypeVcl2
CarType	Whether 4 wheel, 3 wheel or other	Question text changed	2003	
		Deleted	2004	Imputed from TypeVcl2
BikeType	Whether motorcycle, motorcycle with sidecar or other	Deleted	2004	Imputed from TypeVcl2
OthType	Whether 4 wheel drive, light van, some other can, minibus or other	Question text changed	2003	
		Deleted	2004	Imputed from TypeVcl2
TypeVcI2	Type of vehicle	Added	2004	
CompCar	Which business mileage band for car	Deleted	Mid 2002	
Xcompcar	Why business mileage band does not apply	Deleted	Mid 2002	
Privvcl	Whether privately owned or not	Routing changed	2004	
		Question text changed	2009	
HmnDriv	Who is the main driver of vehicle	Question text changed	2003	
BlueBdg	Whether anyone in house as a blue badge	Added	2008	
WhoBlue	Who has a blue badge	Added	2008	

#### **Individual Questionnaire**

The individual questionnaire was changed in 2009 to allow 5 people per session rather than 4.

# **Introductory Questions**

#### Session.NTS

Question	Summary	Details of change	Changed	Notes
Indint	Intro to individual questions	Added	2009	

#### Disabilities that affect travel

#### BDisab / QTDisab.NTS

Question	Summary	Details of change	Changed	Notes
Diffoot	Any disability that makes difficult to go out on foot?	Deleted	2007	
Mobdiff	Any disability that makes it	Added	2007	

Question	Summary	Details of change	Changed	Notes
	difficult to go by foot, car, or bus			
		Question text changed	2008	
OthDis	Any other disability	Added	2007	
Footout	Whether go out on foot at all	Changed question wording	2009	
PowWhI	Whether have wheelchair	Added	2005	
		Deleted	2009	Replaced with WhlAid
WhlAid	Whether have wheelchair, scooter or walking stick	Added Even years only	2009	
		Answer category added	2010	
PowWhuse	How often use wheelchair etc	Added	2005	
		Question wording changed	2009	
		Asked Even years only	2009	
PwWhopen	Why not use wheelchair much	Added	2005	
	The second secon	Deleted	2009	
MobSct	Whether have scooter	Added	2005	
- Mober	Whether have eccess	Deleted	2009	Replaced with WhlAid
MobScuse	How often use scooter	Added	2005	
		Deleted	2009	
MobOpen	Why not use scooter much	Added	2005	
<u> </u>		Deleted	2009	
DifBus	Whether have disability that makes difficult to use bus	Interviewer instruction added	2003	
		Deleted	2007	
DifBusY	How is it a problem to use buses	Answer codes changed	2003	
		Changed question wording	2009	
DifCar	Whether have disability that makes it difficult to use car	Deleted	2007	
SpecTr	Special transport aware of	Even years only	2009	
XSpecTr	Other special transport aware of	Even years only	2009	
SpecUs	Whether use special transport	Added Even years only	2009	
		Interviewer instruction added	2010	
		Answer category added	2011	
		Interviewer instruction deleted	2011	
XSpecUs	Other special transport used	Added	2009	
		Even years only		
		Even years only Interviewer instruction added	2010	
		Interviewer instruction added	2010	
Leahous	Did you leave house vesterday?	-	2010 2011 2005	
Leahous	Did you leave house yesterday?	Interviewer instruction added Interviewer instruction deleted Added	2011 2005	
	yesterday?	Interviewer instruction added Interviewer instruction deleted Added Deleted	2011 2005 2009	
Leahous QLeahous		Interviewer instruction added Interviewer instruction deleted Added  Deleted Added	2011 2005 2009 2005	
	yesterday?	Interviewer instruction added Interviewer instruction deleted Added Deleted	2011 2005 2009	

# **Methods of Transports Used**

#### Bmethod/ QTMethod.INC

Question	Summary	Details of change	Changed	Notes

Question	Summary	Details of change	Changed	Notes
IntroC	Intro to method of transport section	Question wording changed – only walking	2004	
		Asked odd years only.	2004	
		Routing changed		
		Question wording changed – all methods of transport	2005	
		Question wording changed	2009	
PrivCar	How often by car	Added	2009	
OrdBus	How often by bus	Asked all years	2005	
		Changed question wording	2009	
		Change in routing	2009	
Coach	How often by coach	Asked all years	2009	
Train	How often by train	Asked all years	2009	
TaxiCab	How often by taxi or minicab	Asked all years	2009	
Plane	How often internal flight	Asked all years	2005	
		Changed question wording	2009	
Bicycle	How often by bike	Asked all years	2005	
		Moved to after Cycle12	2009	
Walk	How often 20 mins or more	Interviewer instruction added	2003	
WhWalk	Where you walked on last walk	Changed from Read Out to Showcard	2003	
		Deleted	2009	
xWhWalk	Other place walked on last walk	Deleted	2009	
FarWalk	How long last walk took	Deleted	2009	
DistWalk	How far last walk was	Deleted	2009	
TrWalk	Whether had to travel to get to start of walk	Deleted	2009	
HtrWalk	How travelled to start of walk	Deleted	2009	
XHtrWalk	Other method of travel to start	Deleted	2009	

# Cycling

# BCycle/ QTCycle.INC

Question	Summary	Details of change	Changed	Notes
Bicycle	How often ride a bike	Moved from Tmethod block	2009	
		Asked if aged 5 or older and cycled in the last 12 months	2009	
		Answer category removed	2011	
CycRoute	Where cycle	Changed from Read Out to Showcard	2003	

# Children as front/rear passengers

#### BCarPas / QTCarPas.INC

Question	Summary	Details of change	Changed	Notes
CarPass	Where child sits in the car	Added	2007	
		Odd years only	2009	

# **Driving Licences**

#### BDrLic / QTDrLic.INC

Question	Summary	Details of change	Changed	Notes
LicChk	Code whether Intr checked licence	Deleted	2007	

Question	Summary	Details of change	Changed	Notes
VehUsu	Which car in household usually driven by respondent	Additional answer category	2003	
NoDriv95	Why respondent no longer drives	Deleted	2009	Replaced with NoDrivN
NoDrivN	Why respondent no longer drives	Added	2009	
NoLic95	Why no longer holds licence	Deleted	2009	Replaced with NoLlcN
XNoLic95	Other reason why no longer holds licence	Deleted	2009	Replaced with xNoLicN
NoLicN	Why no longer holds licence	Added	2009	
XNoLicN	Other reason why no longer holds licence	Added	2009	
ProTyp95	Type of vehicles provisional licence is for	Additional answer category	2008	
PDrivSt	Whether learning to drive	Added	2006	
DrivLik	Whether likely to learn to drive in the future	Added	2006	
ResNdr	Why respondent does not drive	Added	2006	
		Deleted	2009	Replaced with ResNDN
XResNdr	Other reason from ResNdr	Added	2006	
		Deleted	2009	Replaced with xResNDN
ResNDN	Why respondent does not drive	Added	2009	
XResNDN	Other reason from ResNdr	Added	2009	
ResNdrM	Main reason why not driving	Added	2006	
		Deleted	2009	Replaced with ResNDNM
XResNdrM	Other reason for not driving	Added	2006	
		Deleted	2009	
ResNDNM	Main reason why not driving	Added	2009	
XResNDNM	Other reason from ResNDNM	Added	2009	

# Education, Paid work and Journey Planning

# BILO / QTILO.INC

Question	Summary	Details of change	Changed	Notes
TDirPriv	What used to plan journey by private transport	Added	2004	
		Changed answer categories	2005	
		Deleted	2006	
XTDirPr	Other answer from TDirPriv	Added	2004	
		Deleted	2006	
TDirPub	What used to plan journey by public transport	Added	2004	
		Changed answer categories	2005	
		Deleted	2006	
XTDirP	Other answer from TDirPub	Added	2004	
		Deleted	2006	

#### BEDUC / QTEduc.INC

Question	Summary	Details of change	Changed	Notes
EdAttn1	Whether has educational quals	Added	2005	
EdAttn2	Whether has vocational or work-related quals	Added	2005	
EdAttn3	Degree level or another	Added	2005	
HowLong	How long looking for work or training scheme	Added	2004	
		Deleted	2009	Replaced with EducN
EducFT	Whether in FT education	Deleted	2009	
EducN	Whether in education either FT or PT	Added	2009	

#### Transport related barriers to work

#### BTrEmp / QTTrEmp.INC

Question	Summary	Details of change	Changed	Notes
PrbJob	Whether turned down job due to transport	Deleted	2009	Replaced with PrbJobN
PrbJobN	Whether turned down job due to transport	Added (Asked of all aged 16 to 70).	2009	
Prbtyp1	What problems with transport	Routing changed (Asked of all aged 16 to 70)	2009	
PrbNow	Whether has transport barriers to work now	Deleted	2009	
PrbSame	Whether problems same	Deleted	2009	
PrbTyp2	What problems with transport	Deleted	2009	
XPrbTyp2	Other answer from PrbTyp2	Deleted	2009	

#### **Last Paid Job**

#### BLastJb / QTLastJb.INC

Question	Summary	Details of change	Changed	Notes
DtJbL	Date left last job	Interviewer instruction added	2003	

#### **Main Job Details**

#### TMainJb / QTMainJb.INC

BMainJb

Question	Summary	Details of change	Changed	Notes
SENo	Number of employees as self employed	Answer categories changed	2003	

# TTrBen / QTTrBen.INC

BTrBen

Question	Summary	Details of change	Changed	Notes
TrBen	Whether employees get travel benefits	Change to answer categories	2003	
		Deleted	2004	
XTrBEn	Other answers from TrBen	Deleted	2004	
TrBenU	Whether respondent gets travel benefits from employer	Change to answer categories	2003	
		Deleted	2005	

Question	Summary	Details of change	Changed	Notes
XTrBENU	Other answer from TrBenU	Deleted	2005	
UseBusT	Whether uses cut price bus tickets	Deleted	2005	
UseTrnT	Whether uses cut price train tickets	Deleted	2005	
UseLoan	Whether uses season ticket loan	Deleted	2005	
UsePL	Whether uses parking loan	Deleted	2005	
UseFP	Whether use cut price or free parking	Deleted	2005	
UseWrkB	Whether uses special bus	Deleted	2005	
CarAlt	Whether alternative to company car offered	Deleted	2005	
CarCh	Whether chose alternative	Deleted	2005	
CarAltA	Check whether accepted company car offer	Added	2004	
		Deleted	2005	

#### Income

TIncme / QTIncme.INC BIncme

Question	Summary	Details of change	Changed	Notes
Incme	Whether receive income from any source	Question changed to Yes or No answer	2004	

#### Location of work

TWorkPI / QTWorkPI.INC BWorkPI

Question	Summary	Details of change	Changed	Notes
Wkplace	Usual place of work	Change to question text	2009	
WkCode	Place of work from look up file	Deleted	2007	
XWkCode	Other place of work if not listed in lookup file	Deleted	2007	
WkRef	Place of work (from gazetteer)	Added	2007	
WkLon	Whether work is near central London	Deleted	2007	
WkAdd1	Work address line 1	Added	2008	
WkAdd2	Work address line 2	Added	2008	
WkAdd3	Work address line 3	Added	2008	
WkAdd4	Work address line 4	Added	2008	
WkPC	Work postcode	Added	2008	
WkKnow	Whether knew work address or looked it up	Added	2008	

### Travel to work

TWkMeth / QTWkMeth.INC

BWkMeth

Question	Summary	Details of change	Changed	Notes
WkRoad	Usual roads to work	Added	2008	
		Odd years only	2009	
XWkRoad	Other roads used	Added	2008	

Question	Summary	Details of change	Changed	Notes
		Odd years only	2009	
WkDrive	Whether driver or not	Odd years only	2009	
WkLift	Whether give lifts or not	Added Odd years only.	2009	
		Interviewer note added	2010	
ParkWrk	Where park at work	Added	2007	
		Odd years only	2009	
WkVEH	Whether house regularly uses the car used to travel to work	Deleted	2004	

# Working at home

TWkHome / QTWkHome.INC BWkHome

Question	Summary	Details of change	Changed	Notes
WkHome	Did you work at home at all in last week?	Deleted	2009	
Homeday	Which day usually work at home	Deleted	2009	Replaced with HomeDayN
HomedayN	Which day usually work at home	Added Now asked if works at home once a month or more often Additional and altered answer categories	2009	
Posshom	Is it possible to work from home	Deleted	2009	Replaced with PossHmN
PosshmN	Check whether any work can be done at home	Added Now asked if works at home less than once or twice a year Question wording changed	2009	
WkMuch	How much of work could do at home	Added	2009	
OftHome	How often work at home	Moved to start of block. Asked before HomeDayN	2009	
		Question wording changed	2009	
		Interviewer note changed	2010	
		Interviewer note changed	2011	
YnotWkH	Why do not work from home	Deleted	2009	Replaced with YNotWkHN
XYNotWkH	Other answer from YNotWkH	Deleted	2009	Replaced with XYNotWkHN
YnotWkHN	Why do not work from home	Added Now asked if works at home once or twice a year or more or could work from home Additional answer categories	2009	
XYNotWkHN	Other answer from YNotWkHN	Added	2009	
TelComp	Use telephone when working at home	Deleted	2009	Replaced with WkTech
PossTel	Possible to work from home without telephone	Deleted	2009	Replaced with WkTech
PossComp	Possible to work from home without computer	Deleted	2009	Replaced with WkTech
WkTech	What equipment needed	Added	2009	

Question	Summary	Details of change	Changed	Notes
	to work from home			

# Ease/Difficulty of travelling to work

TWkDiff / QTWkDiff.INC BWkDiff

Question	Summary	Details of change	Changed	Notes
CarW	What problems travelling to work by car – intro question	Answer categories changed	2004	
	•	Change to question wording	2009	
CarWM	Main problem travelling to work by car	Answer categories changed	2004	
CarSeas	How easy to travel to work a different way other than car	Added	2009	
		Interviewer note added	2010	
		Question wording and interviewer instruction changed	2011	
WorkNew	How would go to work instead of usual method	Added	2009	
XWorkNew	Other mode of travel to work if could not use normal method	Added	2010	
CarWeas	How easy to travel to work a different way other than car	Answer categories changed	2003	
		Deleted	2004	
CarWy	Why would be difficult to use different method of transport to work other than car	Answer Categories changed	2003	
		Deleted	2004	
xCarWy	Other Answer from CarWY	Deleted	2004	
CarWyM	Main reason why would be difficult to travel to work by a different method other than car	Answer categories changed	2003	
		Deleted	2004	
XCarWyM	Other reasons from CarWyM	Deleted	2004	
OthW	Any difficulties travelling to work by other methods	Answer categories changed	2003	
		Change to question wording	2009	
OthWM	Main difficulty travelling to work by other methods	Answer categories changed	2003	
CarWN	Any cars stay at home while at work	Deleted	2004	
CarWNY	Why do not use car to go to work	Deleted	2004	
XCarWNY	Other reason from CarWNY	Deleted	2004	
CarWNYM	Main reason do not use car to go to work	Deleted	2004	
XCarWNYM	Other reason from CarWNYM	Deleted	2004	

# Shopping

# TShDiff

Question	Summary	Details of change	Changed	Notes
FdShp	How does food shopping	Added	2009	
		Interviewer note added	2010	
FdDel	How often food delivered to home	Added	2009	
FdFreq	How often go to food shop	Added	2009	
Travsh	Method of travel to shops	Answer categories changed	2008	
		Change to routing	2009	
Delstrt	When started having shopping delivered	Added	2009	
		Interviewer note added	2010	
Cars	What difficulties doing shopping by car	Answer categories changed	2003	
CarsM	Main difficulty doing shopping by car	Answer categories changed	2003	
ShpEas	How easy to do shopping by another method other than car	Added	2009	
	triair car	Question wording changed	2011	
		Interviewer Instruction added	2011	
ShpTro	How would do shopping if not by car	Added	2009	
	·	Deleted	2010	Replaced with ShpTroN and ShpTrans
ShpTroN	How would do shopping if not by car	Added	2010	·
ShpTrans	Mode of transport for shopping if not by car	Added	2010	
XshpTran	Other mode of transport for shopping	Added	2010	
CarSeas	How easy to do shopping by another method other than car	Interviewer instruction added	2003	
		Deleted	2004	Replaced with ShpEas in 2009
CarsY	Why would be difficult to do shopping without car	Answer categories changed	2003	
		Deleted	2004	
xCarsY	Other answer from CarsY	Deleted	2004	
CarsYM	Main reason would be difficult to do shopping without car	Answer categories changed	2003	
		Deleted	2004	
xCarsYM	Other reason from CarsYM	Deleted	2004	
OthS	What difficulties doing shopping by other mode of transport	Routing changed	2008	
CarsN	Whether a car is not used to go shopping	Deleted	2004	
CarsNY	Why car is not used	Deleted	2004	

Question	Summary	Details of change	Changed	Notes
xCarsNY	other answer from CarsNY	Answer categories changed	2003	
		Deleted	2004	
CarsNYM	Main reason why car is not used to go shopping	Answer categories changed	2003	
		Deleted	2004	
xCarsNYM	Other answer from CarsNYM	Deleted	2004	

# **Transport Difficulties**

#### $\mathsf{TDemTr}$

Question	Summary	Details of change	Changed	Notes
Whole block		Asked even years only	2009	
OthDif	Types of journeys have transport difficulties with	Deleted	2009	Replaced with OthDifN
xOthDif	Other journeys have transport difficulties with	Even years only	2009	
OthDifN	Types of journeys have transport difficulties with	Added Even years only Additional answer category	2009	
		Change to allow for up to 7 answers to be recorded	2011	
YDiff1	Difficulties getting to doctors	Question wording changed	2009	
		Even years only	2009	
XYDiff1	Other difficulties travelling to doctors	Even years only	2009	
YDiffH	Difficulties with getting to hospital	Added Even years only	2009	
XYDiffH	Other difficulties with getting to hospital	Added Even years only	2009	
YDiff2	Difficulties visiting friends/relatives	Even years only	2009	
XYDiff2	Other difficulties visiting friends/relatives	Even years only	2009	
YDiff3	Difficulties travelling to social activities	Even years only	2009	
XYDiff3	Other difficulties travelling to social activities	Even years only	2009	
YDiff4	Difficulties getting children to school	Question wording changed	2009	
		Even years only	2009	
XYDiff4	Other difficulties getting children to school	Even years only	2009	
YDiff5	Difficulties travelling to school/college/university	Even years only	2009	
XYDiff5	Other difficulties travelling to school/college/university	Even years only	2009	
YDiff6	Difficulties travelling for other purposes	Even years only	2009	
XYDiff6	Other difficulties travelling for other purposes	Even years only	2009	

#### **Road Accidents - Adults**

# BAccid / QAccid.INC

Question	Summary	Details of change	Changed	Notes
AccInt	Road accidents introduction	Added	2007	
		Question wording changed	2008	
Accident	Any accidents in last 3 years	Added	2007	
		Question wording changed	2008	
Acc3Yr	How many accidents in last 3 years	Added	2007	
Acc12Mn	How many accidents in last 12 months	Added	2007	
Injury3	Any injuries in accidents in last 3 years	Added	2007	
		Question wording changed	2010	
		Interviewer instruction changed	2011	
Acc3lnj	How many injuries in accidents in last 3 years	Added	2007	
Acc12lnj	How many injuries in accidents in last 12 months	Added	2007	
		Routing changed to ask if injured in last 3 yrs and in accident in last 12 months (Injury3=Yes and Acc12Mn>0)	2011	
AccInt2	Introduction to questions on details of accidents	Added	2007	
Incident	Transport at time of accident	Added	2007	
Injury	Injuries sustained in accident	Added	2007	
XInjury	Other injuries sustained in accident	Added	2007	
Medical	Medical treatment received for injuries	Added	2007	
XMedical	Other medical treatment received for injuries	Added	2007	
OthVeh	Other vehicles/pedestrians involved in accident	Added	2007	
		Interviewer instruction to code all that apply added.	2009	
Police	Whether the police attended accident	Added	2007	
Report	Whether accident was reported to the police	Added	2007	

#### **Road Accidents - Children**

# BChildAcc / QChAcc.INC

Question	Summary	Details of change	Changed	Notes
ChildAcc1	Introduction to child accident questions	Added	2010	
ChildAcc2	Whether child in road accident in last 3 years	Added	2010	
ChildWh1	Which children in accident	Added	2010	

#### BSubAcc / QChAcc.INC

Question	Summary	Details of change	Changed	Notes
CAcc3Yr	Number of accidents involved in last 3 years	Added	2010	
CAcc12Mn	Number of accidents involved in last 12 months	Added	2010	
CInjury3	Whether injured in accident in last 3 years	Added	2010	

Question	Summary	Details of change	Changed	Notes
		Interviewer instruction changed	2011	
CAcc3Inj	Number of accidents injured in last 3 years	Added	2010	
CAcc12Inj	Number of accidents injured in last 12 months	Added	2010	

# **Special Tickets**

#### **BNoTick**

Question	Summary	Details of change	Changed	Notes
StckT	Whether has special ticket or pass	Extra interviewer note added	2003	
		Extra interviewer note added	2005	
		Question wording changed	2009	

#### **BTicket**

Question	Summary	Details of change	Changed	Notes
SpecTk	Type of ticket	Answer categories changed	2005	
TkMode	Transport modes covered by ticket	Answer categories changed	2005	
MoMIs	Transport modes covered by combined tickets	Question wording changed	2003	

#### **Long Distance Journeys**

# ${\sf TWhoLDJ/QTWhoLDJ.INC}$

#### BWhoLDJ

Question	Summary	Details of change	Changed	Notes
IntPlane	How many times left country by plane	Added	2006	
		Interviewer instruction added	2008	
AnyLDJ1	Whether made any long distance journeys in last week	Question wording changed	2006	
AnyLDJ2	LDJs at pick-up	Deleted	2006	

#### QLDJINT.INC BLDJIN**T**

Question	Summary	Details of change	Changed	Notes
LStop	Reminder to complete long distance journey details later	Added	2003	
		Deleted	2006	
LDJInt	Long distance journey introduction	Question wording changed (not recorded in technical reports): From: Do you want to record NAME's journeys now or later? To: Press enter to begin recording journeys made by NAME.	2006	
		Routing change: Previously: routed from AnyLDJ2 In 2006: asked if AnyLDJ1=1.	2006	

#### TLDJQs / QTLDJQs.INC BLDJQs

Question	Summary	Details of change	Changed	Notes

Question	Summary	Details of change	Changed	Notes
All Long Distance Journeys		Program can now only manage a maximum of 30 long distance journeys	2009	
LDJ	Long distance journey number	Routing changed (not recorded in technical report): Previously: routed from AnyLDJ2 In 2006: asked if AnyLDJ1=1.	2006	
LDJDate	Long distance journey date	Routing changed (not recorded in technical report): Previously: routed from AnyLDJ2 In 2006: asked if AnyLDJ1=1.	2006	
RepJR	Journey number of return journey of other person	Added	2003	
Orig	Place journey began	Reference to showcard deleted	2007	
		Deleted	2007	Replaced with OrigRef
OrigRef	Place journey began	Added	2007	
Purpto	Purpose of journey	Interviewer note added	2010	
PurpFro	Where journey started from	Interviewer note added	2010	
Dest	Place journey ended	Interviewer instruction added	2003	
		Reference to showcard deleted	2007	
		Deleted	2007	Replaced with DestRef
DestRef	Place journey ended	Added	2007	

#### **End on Individual Interview**

TEndInd/ QTEndInd.INC

BEndInd

Question	Summary	Details of change	Changed	Notes
EndInd	End of individual interview	Deleted	2003	

#### Follow-up

BFollup.INC BFollowUp

Question	Summary	Details of change	Changed	Notes
FollowUp	Agrees to be contacted for follow-up studies	Added	2006	
		Question wording changed	2007	
		Interviewer note added	2007	
		Question wording changed	2009	
Ttl	Title	Added	2007	
		Question moved to Admin Block	2008	
ForNam	First name	Added	2007	
		Question moved to Admin Block	2008	
SurNam	Surname	Added	2007	
		Question moved to Admin Block	2008	
TelNoH	Telephone number	Added	2007	
TelNoM	Alternative telephone number	Added	2007	

# Individual Pick Up

TPickUp / QTPICKUP.INC

BPickUp

Question	Summary	Details of change	Changed	Notes
LStop1	Reminder to complete details of long distance journeys later	Added	2003	
		Deleted	2006	
StckPic	Any new special tickets	Interviewer instructions added	2003	
		Interviewer instructions added	2005	
		Question wording changed	2006	
LicChk	Whether driving licence seen/consulted	Deleted	2007	
DLAge	Age obtained full licence if got between placemen and pick-up interview	Routing changed to be asked only if respondent has had a birthday since the placement interview	2010	
AnyLDJP	Whether any long distance journeys made	Deleted	2006	
Long2	Longest journey under 50 miles	Deleted	2006	
LDJDisp	Interviewer instruction to select session	Added	2003	
		Deleted	2006	
YPDQ	Whether coding playing in street now or later	Interviewer instruction deleted	2003	
LStop2	Reminder to complete details of time spent playing in the street later	Added	2003	
Instreet	Whether spent time in street	Question wording changed	2003	
Start1	Start of first period in street	Question wording changed	2003	
		Question wording changed	2004	
End1	End of first period in street	Question wording changed	2003	
		Question wording changed	2004	
Start2	Start of second period in street	Question wording changed	2003	
		Question wording changed	2004	
End2	End of second period in street	Question wording changed	2003	
		Question wording changed	2004	
Start3	Start of third period in street	Question wording changed	2003	
		Question wording changed	2004	
End3	End of third period in street	Question wording changed	2003	
		Question wording changed	2004	
Start4	Start of fourth period in street	Question wording changed	2003	
		Question wording changed	2004	
End4	End of fourth period in street	Question wording changed	2003	
		Question wording changed	2004	
Start5	Start of fifth period in street	Question wording changed	2003	
		Question wording changed	2004	
End5	End of fifth period in street	Question wording changed	2003	
		Question wording changed	2004	

# **Vehicle Questionnaire**

# **Registration Number**

#### **BVehInt**

Question	Summary	Details of change	Changed	Notes
LStop	Reminder to complete vehicle questionnaire later	Added	2003	
RegIntr	Whether willing to give registration number	Answer categories chnaged	2003	
		Helpnote added	2005	
Personal	Whether registration personalised or cherished	Question moved to before VRegNo1	2010	
		Routing Changed to only be asked if willing to give registration number (RegIntr=1)	2011	
		Routing changed: asked of all who give registration details (RegIntr = 1)	2010	
VRegNo1	Registration number	Answer field changed to allow personalised number plates	2010	
RegExpl	Whether registration number can be passed to DVLA	Question wording changed	2004	
		Question wording changed	2010	
Leaded	Whether engine uses unleaded petrol	Deleted	2004	

#### **BVMake**

Question	Summary	Details of change	Changed	Notes
LogBook	Whether logbook seen /consulted	Deleted	2007	
LogBook2	Interviewer note to suggest respondent gets log book	Added	2007	
SimReg	Format of registration number	Question wording changed	2003	
WhatNum	Number denoting year of registration	Question wording changed	2003	

#### **Vehicle Details**

#### **BVMake**

Question	Summary	Details of change	Changed	Notes
TaxCl	Taxation class of vehicle	Question wording changed	2003	
		Deleted	2007	
XTaxCl	Other taxation class	Deleted	2007	
CarCoding	Coding of car make, model and specification	Routing changed	2003	

# BEngFTS

Question	Summary	Details of change	Changed	Notes
EnSize	Engine size	Routing changed	2004	
		Routing changed	2007	
BEnSize	Banded engine size	Routing changed	2004	
		Routing changed	2007	

# Parking

# BPark

Question	Summary	Details of change	Changed	Notes
WherePk	Where is car usually parked overnight	Deleted	2004	
		Added	2007	
XWherePk	Other place car is usually parked	Deleted	2004	
		Added	2007	
HowFar	How far away from propertye is car parked	Deleted	2004	
HowFar2	How many metres/yards is car parked away from property	Deleted	2004	
HowFrMin	Time taken to walk from property to vehicle	Deleted	2004	
IfPay	Any parking costs where vehicle is parked overnight	Deleted	2004	
TypePay	Type of payment made for parking	Deleted	2004	
XTypePay	Other type of payment made for parking	Deleted	2004	
AnnFee	Cost of annual parking fee	Deleted	2004	

# **Company Car**

# $\mathsf{BComCar}$

Question	Summary	Details of change	Changed	Notes
HHReg	Vehicle registered to household member	Question wording changed	2004	

# **Mileage** BMILEAG

Question	Summary	Details of change	Changed	Notes	
Deliver	Vehicle used to deliver goods in the course of work	Deleted	2007		
HowOft	How often vehicle used to deliver goods	Deleted	2007		
NumTrips	Number of delivery stops on most recent day vehicle used for deliveries.	2007			
OutNI	Whether vehicle has been driven in Northern Ireland in last year	Deleted	2006		
MileNI	Number of miles driven in Northern Ireland on last trip	Deleted	2006		
PurpNI	Purpose of trip to Northern Ireland	Deleted	2006		
NIOther	Other purpose of trip to Northern Ireland	Deleted	2006		
SatNav	Satellite navigation technology	Added	2008		
		Deleted	2009	Replaced by SatNavN	
SatNavN	Satellite navigation technology	Added	2009		

# **Vehicle Pick Up Interview**

TVPickU

Question	Summary	Details of change	Changed	Notes
LStop	Whether fuel gauge details are to be completed now or later	Added	2003	
FuelPds	Amount paid for fuel	Question wording changed	2010	

#### **Admin Block**

Thank End of placement interview Additional interviewer instruction 2009  IncGiv Incentive given? Added 2009  IncGivS Reminder to give vouchers Added 2009  PUResp Intro to further contact questions Added 2005  DaryTyp How to make diary easier Added 2006  DiaryTyp How to make diary easier Added 2006  PurthCon Whether ok to contact again Added 2006  FurthCon Whether ok to contact again Added 2006  ChiCntc Whether ok for another company Added 2006  ChiCntc Whether ok for another company Added 2006  ConTel Telephone number Added 2006  ConTel Telephone number Added 2006  ConEmail Email Address Added 2006  ConIntro Intro to further contact questions Moved from BFollup 2007  Titl Title Moved from BFollup 2007  Titlx Other title Moved from BFollup 2007  ForNam Surname Moved from BFollup 2007  ForNam Surname Moved from BFollup 2007  Penult Introduction to diaries Additional interviewer instruction May-Oct 2009  AnyCom Whether want to ask open question Added 2006  AnyComx Open Question Added 2006  Penult2 Placing LDJ cards Deleted 2006  FindDU Number of Disa the How Added 2009  Penult3 Time Contact question Added 2009  FindDU Number of Disa the How Added 2	Question	Summary	Details of change	Changed	Notes	
Nay-Oct   Nay-	Thank	End of placement interview	Additional interviewer instruction	2009		
PUResp	IncGiv	Incentive given?	Added			
Deleted	IncGivS	Reminder to give vouchers	Added			
DiaryTyp	PUResp	Intro to further contact questions	Added	2005		
Deleted			Deleted	2006		
FurthCon Whether ok to contact again Added 2006  OthCntc Whether ok for another company to contact again Deleted 2006  OthCntc Whether ok for another company to contact again Deleted 2006  ConTel Telephone number Added 2005  ConTel Telephone number Added 2005  Email Address Deleted 2006  ConEmail Email Address Added 2006  ConIntro Intro to further contact questions Deleted 2006  ConIntro Intro to further contact questions Moved from BFollup 2007  Titl Title Moved from BFollup 2007  ForNam Forname Moved from BFollup 2007  ForNam Forname Moved from BFollup 2007  Surnam Surname Moved from BFollup 2007  Additional interviewer instruction May-Oct 2009  AnyCom Whether want to ask open question Added 2004  AnyComx Open Question Added 2004  AnyComx Open Question Added 2004  Penult3 Placing LDJ cards Deleted 2006  Penult3 Reminder to place fuel and mileage chart Deleted 2006  Penult4 Time to explain diaries Question text changed 2003  NoPU Why did not do pick up interview Added 2003  FindDU Number of DUs at HH Added 2008  FindHH Number of HHs at DU Question wording changed 2008  FindHH Number of HHs at DU Question wording changed 2008  FindHH Number of HHs at DU Question wording changed 2009  HHSel How many HHs selected for interviewer instruction changed 2009  HHCode Household selected Added 2003  Whether collected diaries Interviewer instruction added 2003  Whofill Who filled in the diaries Routing changed 2003  Pays interviewer helped with in diary Whether teleped with in diary Whether they were abroad for travel week Whether caproad for travel week Book and added 2007  Whether they were abroad for travel week Whether caproad for travel week Whether caproad for travel week were abroad for travel week week Book 2007	DiaryTyp	How to make diary easier	Added	2005		
Deleted   2006			Deleted	2006		
OthCntc         Whether ok for another company to contact again         Added         2006           ConTel         Telephone number         Added         2006           ConEmail         Email Address         Added         2005           ConEmail         Email Address         Added         2005           ConIntro         Intro to further contact questions         Moved from BFollup         2007           Ttl         Title         Moved from BFollup         2007           Ttlx         Other title         Moved from BFollup         2007           Fornam         Moved from BFollup         2007           Surnam         Moved from BFollup         2007           Penult         Introduction to diaries         Additional interviewer instruction         May-Oct 2009           Penult         Introduction to diaries         Additional interviewer instruction         May-Oct 2009           AnyComx         Whether want to ask open question         Added         2004           AnyComx         Whether want to ask open question wording changed         2009           Penult2         Placing LDJ cards         Deleted         2006           Penult3         Reminder to place fuel and mileage char         Interviewer note added         2010           Ponul	FurthCon	Whether ok to contact again	I .			
Deleted			Deleted	2006		
ConTel         Telephone number         Added         2005           ConEmail         Email Address         Added         2006           ConIntro         Intro to further contact questions         Moved from BFollup         2007           Titl         Title         Moved from BFollup         2007           Titx         Other title         Moved from BFollup         2007           ForNam         Forname         Moved from BFollup         2007           Surnam         Surname         Moved from BFollup         2007           Penult         Introduction to diaries         Additional interviewer instruction         May-Oct 2009           AnyCom         Whether want to ask open question         Added         2004           AnyComx         Open Question         Added         2004           AnyComx         Open Question         Added         2009           Penult2         Placing LDJ cards         Deleted         2006           Penult3         Reminder to place fuel and mileage chart         Interviewer note added         2010           Penult4         Time to explain diaries         Question text changed         2003           NoPU         Why did not do pick up interview         Added         2003           FindDU	OthCntc		Added	2005		
Deleted			Deleted			
ConEmail         Email Address         Added         2005           ConIntro         Intro to further contact questions         Moved from BFollup         2007           Ttl         Title         Moved from BFollup         2007           Ttlx         Other title         Moved from BFollup         2007           ForNam         Forname         Moved from BFollup         2007           Surnam         Surname         Moved from BFollup         2007           Penult         Introduction to diaries         Additional interviewer instruction         May-Oct 2009           AnyCom         Whether want to ask open question         Added         2004           AnyComx         Open Question         Added         2004           AnyComx         Open Question         Added         2004           Penult2         Placing LDJ cards         Deleted         2006           Penult3         Reminder to place fuel and mileage chart         Interviewer note added         2010           Penult4         Time to explain diaries         Question text changed         2003           NoPU         Why did not do pick up interview         Added         2003           PindBU         Number of DUs at HH         Added         2008           DUCo	ConTel	Telephone number				
Deleted   2006   ConIntro   Intro to further contact questions   Moved from BFollup   2007   Titl   Title   Moved from BFollup   2007   Titlx   Other title   Moved from BFollup   2007   2007   Titlx   Other title   Moved from BFollup   2007   2009   20						
ConIntro         Intro to further contact questions         Moved from BFollup         2007           Ttl         Title         Moved from BFollup         2007           Tttx         Other title         Moved from BFollup         2007           ForNam         Forname         Moved from BFollup         2007           Surnam         Surname         Moved from BFollup         2007           Penult         Introduction to diaries         Additional interviewer instruction         May-Oct 2009           AnyCom         Whether want to ask open question         Added         2004           AnyComx         Open Question         Added         2004           AnyComx         Open Question         Added         2004           Penult2         Placing LDJ cards         Deleted         2009           Penult3         Reminder to place fuel and mileage chart         Interviewer note added         2010           Penult4         Time to explain diaries         Question text changed         2003           NoPU         Why did not do pick up interview         Added         2003           FindDU         Number of DUs at HH         Added         2008           FindHH         Number of HHs at DU         Question wording changed         2008	ConEmail	Email Address	ļ.			
Titl         Title         Moved from BFollup         2007           Titx         Other title         Moved from BFollup         2007           ForNam         Forname         Moved from BFollup         2007           Surnam         Surname         Moved from BFollup         2007           Penult         Introduction to diaries         Additional interviewer instruction         May-Oct 2009           AnyCom         Whether want to ask open question         Added         2004           AnyComx         Open Question         Added         2004           Penult2         Placing LDJ cards         Deleted         2006           Penult3         Reminder to place fuel and mileage chart         Interviewer note added         2010           Penult4         Time to explain diaries         Question text changed         2003           NoPU         Why did not do pick up interview         Added         2003           FindDU         Number of DUs at HH         Added         2008           DUCode         Selected DU         Added         2008           FindHH         Number of HHs at DU         Question wording changed         2008           HHSel         How many HHs selected for interviewer instruction changed         2009 <th< td=""><td></td><td></td><td></td><td></td><td></td></th<>						
Titx         Other title         Moved from BFollup         2007           ForNam         Forname         Moved from BFollup         2007           Surnam         Surname         Moved from BFollup         2007           Penult         Introduction to diaries         Additional interviewer instruction         May-Oct 2009           AnyCom         Whether want to ask open question         Added         2004           AnyComx         Open Question         Added         2004           AnyComx         Open Question         Added         2009           Penult2         Placing LDJ cards         Deleted         2006           Penult3         Reminder to place fuel and mileage chart         Interviewer note added mileage chart         2010           Penult4         Time to explain diaries         Question text changed         2003           NoPU         Why did not do pick up interview         Added         2003           FindDU         Number of DUs at HH         Added         2008           DUCode         Selected DU         Added         2008           FindHH         Number of HHs at DU         Question wording changed         2008           Interviewer instruction changed         2008         Interviewer instruction changed         2009 </td <td>ConIntro</td> <td>Intro to further contact questions</td> <td>Moved from BFollup</td> <td>2007</td> <td></td>	ConIntro	Intro to further contact questions	Moved from BFollup	2007		
ForNam Forname Moved from BFollup 2007  Surnam Surname Moved from BFollup 2007  Penult Introduction to diaries Additional interviewer instruction May-Oct 2009  AnyCom Whether want to ask open question Added 2004  AnyComx Open Question Added 2009  Penult2 Placing LDJ cards Deleted 2006  Penult3 Reminder to place fuel and mileage chart Time to explain diaries Question text changed 2003  NoPU Why did not do pick up interview Added 2008  FindDU Number of DUs at HH Added 2008  FindHH Number of HHs at DU Question wording changed 2008  HHSel How many HHs selected for interview Method 2008  HHCode Household selected Added 2009  Diary Whether collected diaries Routing changed 2009  DaysInt Days interviewer helped with in diary Whether they were abroad for travel week Added 2003  Added 2003  Added 2009  Added 2009  DaysInt Days interviewer helped with in diary Whether they were abroad for travel week	Ttl	Title	Moved from BFollup	2007		
SurnamSurnameMoved from BFollup2007PenultIntroduction to diariesAdditional interviewer instructionMay-Oct 2009AnyComWhether want to ask open questionAdded2004AnyComxOpen QuestionAdded2004Penult2Placing LDJ cardsDeleted2006Penult3Reminder to place fuel and mileage chartInterviewer note added2010Penult4Time to explain diariesQuestion text changed2003NoPUWhy did not do pick up interviewAdded2003FindDUNumber of DUs at HHAdded2008DUCodeSelected DUAdded2008FindHHNumber of HHs at DUQuestion wording changed Interviewer instruction changed2008HHSelHow many HHs selected for interviewQuestion wording changed Interviewer instruction changed2009HHCodeHousehold selectedAdded2009DiaryWhether collected diariesInterviewer instruction added2003WhofillWho filled in the diariesRouting changed2003Answer categories changed2003Days interviewer helped with in diaryAdded2003HolidayWhether they were abroad for travel weekAdded2007	Ttlx	Other title	Moved from BFollup	2007		
Penult	ForNam	Forname	Moved from BFollup	2007		
AnyCom Whether want to ask open question Added 2004  AnyComx Open Question Added 2009  Penult2 Placing LDJ cards Deleted 2006  Penult3 Reminder to place fuel and mileage chart Question text changed 2003  NoPU Why did not do pick up interview Added 2008  FindDU Number of DUs at HH Added 2008  DUCode Selected DU Added 2008  FindHH Number of HHs at DU Question wording changed 2008  Interviewer instruction changed 2008  HHSel How many HHs selected for interview Added 2009  HHCode Household selected Added 2009  Diary Whether collected diaries Interviewer instruction added 2003  Whofill Who filled in the diaries Routing changed 2003  Answer categories changed 2003  Answer categories changed 2003  Holiday Whether they were abroad for travel week	Surnam	Surname	Moved from BFollup	2007		
AnyComx       Open Question       Added       2004         Penult2       Placing LDJ cards       Deleted       2006         Penult3       Reminder to place fuel and mileage chart       Interviewer note added       2010         Penult4       Time to explain diaries       Question text changed       2003         NoPU       Why did not do pick up interview       Added       2003         FindDU       Number of DUs at HH       Added       2008         DUCode       Selected DU       Added       2008         FindHH       Number of HHs at DU       Question wording changed Interviewer instruction changed       2008         HHSel       How many HHs selected for interview       Question wording changed       2008         HHCode       Household selected       Added       2009         HHCode       Household selected       Added       2009         Whofill       Whether collected diaries       Interviewer instruction added       2003         Whofill       Who filled in the diaries       Routing changed       2003         Answer categories changed       2003         Answer categories changed       2003         Holiday       Whether they were abroad for travel week       Added       2007	Penult	Introduction to diaries	Additional interviewer instruction			
Penult2 Placing LDJ cards Deleted 2006 Penult3 Reminder to place fuel and mileage chart Interviewer note added 2010 Penult4 Time to explain diaries Question text changed 2003 NoPU Why did not do pick up interview Added 2003 FindDU Number of DUs at HH Added 2008 DUCode Selected DU Added 2008 FindHH Number of HHs at DU Question wording changed Interviewer instruction changed Interviewer instruction changed 2008 HHSel How many HHs selected for interview Added 2009 HHCode Household selected Added 2009 Diary Whether collected diaries Interviewer instruction added 2003 Whofill Who filled in the diaries Routing changed 2003 DaysInt Days interviewer helped with in diary Whether they were abroad for travel week	AnyCom		Added	2004		
Penult2Placing LDJ cardsDeleted2006Penult3Reminder to place fuel and mileage chartInterviewer note added2010Penult4Time to explain diariesQuestion text changed2003NoPUWhy did not do pick up interviewAdded2003FindDUNumber of DUs at HHAdded2008DUCodeSelected DUAdded2008FindHHNumber of HHs at DUQuestion wording changed Interviewer instruction changed2008HHSelHow many HHs selected for interviewQuestion wording changed2008HHCodeHousehold selectedAdded2009DiaryWhether collected diariesInterviewer instruction added2003WhofillWho filled in the diariesRouting changed2003DaysIntDays interviewer helped with in diaryAdded2003HolidayWhether they were abroad for travel weekAdded2007	AnyComx	Open Question	Added	2004		
Penult3Reminder to place fuel and mileage chartInterviewer note added2010Penult4Time to explain diariesQuestion text changed2003NoPUWhy did not do pick up interviewAdded2003FindDUNumber of DUs at HHAdded2008DUCodeSelected DUAdded2008FindHHNumber of HHs at DUQuestion wording changed Interviewer instruction changed2008HHSelHow many HHs selected for interviewQuestion wording changed2008Deleted2009HHCodeHousehold selectedAdded2009DiaryWhether collected diariesInterviewer instruction added2003WhofillWho filled in the diariesRouting changed2003Days interviewer helped with in diaryAdded2003HolidayWhether they were abroad for travel weekAdded2007			Question wording changed	2009		
mileage chart  Penult4 Time to explain diaries Question text changed 2003  NoPU Why did not do pick up interview Added 2003  FindDU Number of DUs at HH Added 2008  DUCode Selected DU Added 2008  FindHH Number of HHs at DU Question wording changed Interviewer instruction changed 2008  HHSel How many HHs selected for interview Deleted 2009  HHCode Household selected Added 2009  Diary Whether collected diaries Interviewer instruction added 2003  Whofill Who filled in the diaries Routing changed 2003  DaysInt Days interviewer helped with in diary Added 2007  Holiday Whether they were abroad for travel week Added 2007	Penult2	Placing LDJ cards	Deleted	2006		
NoPUWhy did not do pick up interviewAdded2003FindDUNumber of DUs at HHAdded2008DUCodeSelected DUAdded2008FindHHNumber of HHs at DUQuestion wording changed Interviewer instruction changed2008HHSelHow many HHs selected for interviewQuestion wording changed2008Beleted2009HHCodeHousehold selectedAdded2009DiaryWhether collected diariesInterviewer instruction added2003WhofillWho filled in the diariesRouting changed2003Answer categories changed2003Days Interviewer helped with in diaryAdded2003HolidayWhether they were abroad for travel weekAdded2007	Penult3		Interviewer note added	2010		
FindDUNumber of DUs at HHAdded2008DUCodeSelected DUAdded2008FindHHNumber of HHs at DUQuestion wording changed Interviewer instruction changed2008HHSelHow many HHs selected for interviewQuestion wording changed2008Deleted2009HHCodeHousehold selectedAdded2009DiaryWhether collected diariesInterviewer instruction added2003WhofillWho filled in the diariesRouting changed2003Answer categories changed2003Days Interviewer helped with in diaryAdded2003HolidayWhether they were abroad for travel weekAdded2007	Penult4	Time to explain diaries	Question text changed	2003		
DUCodeSelected DUAdded2008FindHHNumber of HHs at DUQuestion wording changed Interviewer instruction changed2008HHSelHow many HHs selected for interviewQuestion wording changed2008Deleted2009HHCodeHousehold selectedAdded2009DiaryWhether collected diariesInterviewer instruction added2003WhofillWho filled in the diariesRouting changed2003Answer categories changed2003Days Interviewer helped with in diaryAdded2003HolidayWhether they were abroad for travel weekAdded2007	NoPU	Why did not do pick up interview	Added	2003		
DUCodeSelected DUAdded2008FindHHNumber of HHs at DUQuestion wording changed Interviewer instruction changed2008HHSelHow many HHs selected for interviewQuestion wording changed2008Deleted2009HHCodeHousehold selectedAdded2009DiaryWhether collected diariesInterviewer instruction added2003WhofillWho filled in the diariesRouting changed2003Answer categories changed2003Days Interviewer helped with in diaryAdded2003HolidayWhether they were abroad for travel weekAdded2007	FindDU	Number of DUs at HH	Added	2008		
HHSel How many HHs selected for interview  Deleted 2009  HHCode Household selected Added 2009  Diary Whether collected diaries Interviewer instruction added 2003  Whofill Who filled in the diaries Routing changed 2003  Answer categories changed 2003  DaysInt Days interviewer helped with in diary Added 2003  Holiday Whether they were abroad for travel week Added 2007	DUCode	Selected DU	Added	2008		
interview  Deleted  Deleted  2009  HHCode  Household selected  Added  Diary  Whether collected diaries  Interviewer instruction added  Who filled in the diaries  Routing changed  Answer categories changed  Days interviewer helped with in diary  Holiday  Whether they were abroad for travel week  Medded  Deleted  2009  Interviewer instruction added  2003  Answer categories changed  2003  Added  2003  Added  2003  2007	FindHH	Number of HHs at DU		2008		
HHCode       Household selected       Added       2009         Diary       Whether collected diaries       Interviewer instruction added       2003         Whofill       Who filled in the diaries       Routing changed       2003         Answer categories changed       2003         Days Interviewer helped with in diary       Added       2003         Holiday       Whether they were abroad for travel week       Added       2007	HHSel		Question wording changed	2008		
Diary     Whether collected diaries     Interviewer instruction added     2003       Whofill     Who filled in the diaries     Routing changed     2003       Answer categories changed     2003       DaysInt     Days interviewer helped with in diary     Added     2003       Holiday     Whether they were abroad for travel week     Added     2007			Deleted	2009		
Diary     Whether collected diaries     Interviewer instruction added     2003       Whofill     Who filled in the diaries     Routing changed     2003       Answer categories changed     2003       DaysInt     Days interviewer helped with in diary     Added     2003       Holiday     Whether they were abroad for travel week     Added     2007	HHCode	Household selected	Added	2009		
Whofill     Who filled in the diaries     Routing changed     2003       Answer categories changed     2003       DaysInt     Days interviewer helped with in diary     Added     2003       Holiday     Whether they were abroad for travel week     Added     2007	Diary	Whether collected diaries	Interviewer instruction added	2003		
DaysInt     Days interviewer helped with in diary     Added     2003       Holiday     Whether they were abroad for travel week     Added     2007	-	Who filled in the diaries	Routing changed			
Holiday Whether they were abroad for travel week Added 2007						
travel week	DaysInt	1 .	Added	2003		
Deleted Mid 2008	Holiday		Added			
			Deleted	Mid 2008		

Question	Summary	Details of change	Changed	Notes	
BlnkDry	Whether respondent had a completely blank travel record	Added	Mid 2008		
		Routing changed to be asked if diary coded as fully completed	2010		
		Question wording changed	2010		
BlnkWhy	Why travel record was completely blank	Added	Mid 2008		
		Answer category added  "5. Did not go out at all (but not due to illness/disability)"	2010		
		Answer category reworded	2011		
VoucGive	Whether Voucher given	Added	May-Oct 2009		
VoucRec	Voucher receipt signed and given	Added	May-Oct 2009		
Promise	Whether promissory note left	Additional interviewer instruction	May-Oct 2009		
PromOp	Comments on incentives	Added	May-Oct 2009		
NoProm	Why not left promissory note	Deleted	May-Oct 2009		
Unoutcheck	Check that outcome entered is correct	Added	2005		
WhichL	Language spoken	Added	2009		
XWhichL	Other language spoken	Added	2009		
Willing	Willingness to give telephone number	Added	2009		
LanguageN	Telephone number for bilingual interview	Added	2009		
Translate	Whether translator used	Added	2009		
ARFB3	Reason for using outcome code 690 or 790	Added	2008		
		Deleted	2009		
Whylnel	Reason for using outcome code 690 or 790	Added	2009		
ARFQ3	Was information refused	Deleted	2005		
ARFQ11	Was refusal in proxy	Deleted	2005		
NoDiary	Why diaries not completed	Added	May-Oct 2009		
XNoDiary	Other reasons why diaries not completed	Added	May-Oct 2009		
CallPlac	Number of calls up to Diary Placement	Question wording changed	2003		
PractDia	Whether completed practice page	Added	2008		
PracNo	Why did not completed practice page	Added	2008		
ConName	Contact name from ARF	Added	2004		
NRdone	Whether non-response details done	Deleted	2007		
Obs1	What kind of accommodation	Question wording changed. Routing changed	2004		
		Routing changed	2005		
		Deleted	2009		
Obs2	Car in drive	Question wording changed. Routing changed	2004		
		Routing changed	2005		

Question	Summary	Details of change	Changed	Notes	
		Deleted	2009		
Obs3	Garage or carport	Routing changed	2004		
		Routing changed	2005		
		Deleted	2009		
Obs4	Condition of area	Added	2005		
		Deleted	2009		
Obs5	Condition of house	Added	2005		
		Deleted	2009		
Obs6	Physical barriers	Added	2005		
		Deleted	2009		
A2	Physical barriers	Added	2009		
A3	What kind of accommodation	Added	2009		
A4	Car in drive	Added	2009		
A5	Garage or carport	Added	2009		
A6	Condition of area	Added	2009		
A7	Condition of house	Added	2009		
NR1	How many cars owned by house	Deleted	2007		
NR2	Whether HRP did work in last week	Deleted	2007		
NR3	How HRP travels to work	Deleted	2007		
NR4	Whether left house yesterday	Deleted	2007		
NR5	How many times left house yesterday	Deleted	2007		
NR6	Day of week yesterday	Deleted	2007		
NR7	Number of people in house	Deleted	2007		
NR8	Number of people 17 or over in house	Deleted	2007		
NR9m	Number of men aged 17 or over	Deleted	2007		
NR9w	Number of women aged 17 or over	Deleted	2007		
NR10	Gender of respondent	Deleted	2007		
NR11	Relationship to main householder	Deleted	2007		
NR12	HRP's gender	Deleted	2007		
Remcall	Whether made reminder call	Answer category added	2003		
Remtime	Length of reminder call	Question wording changed	2003		
SA1RNC	Any reason why address should not be recontacted	Deleted	2005		
SA2RNC	Why address should not be recontacted	Deleted	2005		
SACNwho	Who is main contact	Added	2005		
SARInt	Title of main contact	Added	2005		
SACNtxt	Other title	Added	2005		
SACNfor	Forname of main contact	Added	2005		
SACNSur	Surname of main contact	Added	2005		

# Appendix B. 2011 ALLOCATION OF PSUs TO QUOTA MONTHS

Major Stratum	Jan	Feb	Mar	Apr	May	Jun	Jul	Aug	Sep	Oct	Nov	Dec	Total
1	3	2	3	1	3	2	2	2	3	4	1	2	28
2	1	2	1	2	2		2	2	1		3		16
3	2	2 2	1	1	1	3	2	2	1	2		3	20
4	1	2	1	1	1	1	2	1	1		3	1	15
5	2		2	4	2	1	1	1	2	2	1	3	21
6	1	3	1		1	3	1	4	1	2	3		20
7	1	2	2	3	1	1	2	1	2	1	1	1	18
8	2	1	2	2	2	2	1	1	2	3	2	2	22
9	3	1	2		3	2	3	2	2	1	1	2	22
10	1	2	2	3	2	1	2	1	1	2	2	2	21
11	1	2	1	1	2	2	1	2	2	2	1	2	19
12	3	1	2	2		1	1	1	1	2	2	1	17
13	1	1			2	2	1	1	2			2	12
14	1	1	3	2	1	2 2	1	1	2	2	2	1	19
15	2	2	3	2 2	2	2	2	3	2		3	3	26
16	2	2 2		1	1	1	1	2	2	3	1	2	18
17	2	2	3	2	2	3	2	3	1	1	3	2	26
18		1	2	1	1	2	1	1	2	2		1	14
19	3	1	3	3	2	1	3	2	2	3	2	3	28
20	2	2	1	1	1	2	2	1	2		2	1	17
21	1	2	1	2	3	2	1	3	2	2	2	2	23
22	1	2	1	1	1		1		1	3	1		12
23	3	1	1	3		2	2	1		1	1	1	16
24	1	3	3	1	3	3	3	1	3	2	2	3	28
25	3	1		2	3	1	2	3	2	1	3	1	22
26	1	1	2	2 2	1	1	1	1	1	2		2	15
27	2	1	3		3	1	3	2	1	1	2	3	24
28	1	2	2	2		2	1	3	2	1	2	1	19
29	1	1	2	1	2	2	1	1	1	2	2	2	18
30	2	2 2		1		1		1	3	1		1	12
31	1	2			1	2	2		1		2		11
32		1		1	1					2		2	7
33			1	1	1		1	2				1	7
34	1	1		1	1	1		1	1	1	1		9
35	1		2	1	1		1	1	1	1	2		11
36	2	1	1	1		1	1	1	2	1		1	12
37		2		1	2	1		1		1	2	1	11
38		1	2		1	1	1		2		2		10
39	2	1		1	1	1	3	1		2			12
40			1	1		1				1	1	1	6
Total	57	57	57	57	57	57	57	57	57	57	58	56	684

# Appendix C. Advance letter



**Operations Department** 

Kings House

101-135 Kings Road

**Brentwood** 

Essex CM14 4LX



Your interviewer on this study will be

Dear Sir/Madam,

#### National Travel Survey

Your address has been selected for this study and we are writing to ask for your help. It is about your daily experience of travelling and is used by the Department for Transport to shape travel policy.

Most people who take part find it interesting and are pleased to have their views and experience taken into account by the Government. We rely on the voluntary cooperation of everyone we approach. To show our appreciation, if everyone in your household completes the study, each person will receive a £5 gift voucher exchangeable at many High Street stores.

The research is being carried out by an independent research organisation, the National Centre for Social Research. One of our interviewers will visit you in the next few days to arrange a convenient time for an interview. They will show you their official identification card which includes their photograph and the NatCen logo shown at the top of this letter.

Your answers will be treated in strict confidence in accordance with the Data Protection Act, and the information will only be used for statistical purposes.

In the meantime, and as a gesture of good will, we are enclosing a book of first class stamps for you to keep.

You can find more information on the back of this letter but if you have any questions please call NatCen on 01277 200600. We thank you in advance for your help.

Yours faithfully,

Alun Humphrey Research Director, NatCen Tim Stamp

Survey Manager, Department for Transport



#### How was I chosen?

We have selected a sample of addresses from a list kept by the Post Office of all addresses in Great Britain. This ensures that the people invited to take part in the survey are representative of the whole country.

The findings will not identify you or your family because your name and address will not be passed to anyone outside NatCen.



#### I do not travel very often - do you want to interview me?

We are interested in everybody's day-to-day experience of travel, however much or little they do. The results are used to look at how travelling changes over time, and to make decisions about the future.

We need information from a wide range of people including those in or out of work, children and the elderly. Otherwise we will not get a true picture of travel in Great Britain.

The study provides up-to-date information about travel which cannot be collected in any other way.



#### What kinds of travel are covered by the survey?

We are interested in all the different kinds of journeys that people make in Great Britain, as well as how often they make them. This includes journeys to school or work, shopping trips and journeys for leisure or social purposes. Both local and long distance travel are covered, as are all forms of transport (such as cars, public transport, cycling and walking).



#### What is the survey used for?

The National Travel Survey is used to build up a picture of how and why different kinds of people travel. The information is used by policy-makers in Government, as well as by consultants, academics, pressure groups and charities amongst others.

Some of the specific uses of the survey include studying school children's travel, monitoring road accidents, predicting future traffic levels and finding out the transport needs of minority groups.

# Appendix D. non contact letter



**NatCen Operations Department** 

Kings House 101-135 Kings Road Brentwood Essex CM14 4LX Telephone 0800 652 4568 (9.30am – 5.30pm, Mon – Fri)



www.natcen.ac.uk

NTS V3

### Sorry I missed you!

My name is	
,	

I am an interviewer working on the **National Travel Survey.** Recently a letter was sent to your address inviting you to take part in this study, which is funded by the Department for Transport. I have called on a number of occasions but unfortunately have missed you each time.

Every year we ask around 22,000 adults and children about their travel experiences in order to get an accurate picture of people's travel and to help plan future transport provision. Your participation on this study is of course voluntary but this study is very important and I do hope that you will be able take part. If everyone in your household completes the survey you will **each receive a £5 high street voucher** to say thank you.

All the information you give will be treated in strict confidence in accordance with the Data Protection Act.

If you would like to let me know the best time to call, please call NatCen on on 01277 200600. When I call back I will be carrying my identity card with a photograph so you will know who I am.

I look forward to speaking to you soon and will be glad to answer any questions you may have.

Thank you for your time.



#### How was I chosen?

We have selected a sample of addresses from a list kept by the Post Office of all addresses in Great Britain. This ensures that the people invited to take part in the survey are representative of the whole country.

The findings will not identify you or your family because your name and address will not be passed to anyone outside NatCen.



#### I do not travel very often - do you want to interview me?

We are interested in everybody's day-to-day experience of travel, however much or little they do. The results are used to look at how travelling changes over time, and to make decisions about the future.

We need information from a wide range of people including those in or out of work, children and the elderly. Otherwise we will not get a true picture of travel in Great Britain.

The study provides up to date information about travel which cannot be collected in any other way.



#### What kinds of travel are covered by the survey?

We are interested in all the different kinds of journeys that people make in Great Britain, as well as how often they make them. This includes journeys to school or work, shopping trips and journeys for leisure or social purposes. Both local and long distance travel are covered, as are all forms of transport (such as cars, public transport, cycling and walking).



#### What is the survey used for?

The National Travel Survey is used to build up a picture of how and why different kinds of people travel. The information is used by policy-makers in Government, as well as by consultants, academics, pressure groups and charities amongst others.

Some of the specific uses of the survey include studying school children's travel, monitoring road accidents, predicting future traffic levels and finding out the transport needs of minority groups.

# Appendix E. survey leaflet (january to july) and redesigned leaflet (august to december)

#### What the NTS can tell us about travel in Britain

# What do we know about the travel of school children?

- Nearly half of all children walk to school, and nearly one third travel by car.
- Primary school children take around 13 minutes to get to school, and secondary school children take around 24 minutes.

#### Does travel vary across Britain?

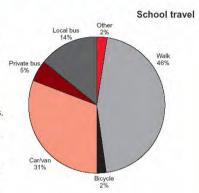
- People in rural Britain travel an average of around 10,000 miles each year, much further than people in urban areas.
- People in London travel around 5,500 miles per year but spend longer travelling than people in other areas.

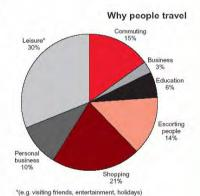
# What is the main purpose of most journeys?

 One third of all trips are for leisure, such as visiting friends and entertainment, and one in five of all journeys that people make are to go shopping.

# Are people walking and cycling more?

- The number of journeys made by bicycle and on foot has fallen by around 15% since the mid-1990s, but this trend has levelled off in recent years.
- Men tend to make more cycling trips than women but women make more walking trips.





NatCen. A Company Limited by Guarantee Registered in England No. 4392418 A Charity In England and Wales (1091768) and Scotland (SC038454) Transport



# **National Travel Survey**



# Did you know....?

- The average person in Britain travels around 7,000 miles each year. This is over 2,000 miles further than in the 1970s.
- People walk an average of 200 miles each year.
- There are now more households with two or more cars than with no car.



A survey carried out by NatCen on behalf of the Department for Transport

#### What is the National Travel Survey?

As you go about your daily life, the chances are that you have to travel somewhere. Some journeys we make can be routine, such as a journey to work. Some are more occasional, like a trip to see friends or relatives in another part of the country. Others are more spontaneous, like a short walk to the local shop to buy a newspaper.

The government makes decisions about transport services that affect how you travel. It needs up-to-date and reliable information on how people actually travel to ensure its policies are well developed and its transport plans appropriate.

The best way to get this information is to ask people, like you, about the different journeys they make and the National Travel Survey does just that. Where, why, how and how far people travel are all questions the survey tries to answer.

#### How does the survey work?

Each year a representative sample of addresses in Great Britain is chosen at random. The National Centre for Social Research (NatCen), an independent organisation, then asks the people who live at these addresses to take part in the survey.

The information gathered is then used to help create a national picture of how people travel.

#### How can you help?

People, just like you, have previously told us about their travel experiences. From this we have learnt a lot about people's travel in Britain but behaviour and needs change so it is important that we continue to collect information every year.

Now is your chance for your travel needs to be recognised. It doesn't matter how much or little you travel. To get a good representative picture, we need to include:



- people who make a lot of journeys
- people who make few journeys
- people of all ages
- people from all backgrounds

Taking part is voluntary. However, if you decide not to take part, this means fewer people are included in the survey, and your views are less likely to be taken into account in transport planning.

#### What do you have to do?

Taking part is easy. A NatCen interviewer will visit your home to ask you to take part. They will ask you, and any other people who live with you, questions about travel such as:

- How you get to work, to school and to the shops
- How long it takes you to travel to local services such as your post office, local shops, doctor's etc
- How near you live to a train station or a bus stop

#### How is the information used?

The government uses the data for transport planning and policy development. Two important uses are to study the travel of school children and predict future traffic levels. Results from the survey are also used by academics, businesses, the general public and by campaigning organisations representing a wide range of groups, including motorists, cyclists, motorcyclists, the elderly, rural communities and children.

#### Is the survey confidential?

Yes. NatCen and the DfT, who use the data, are bound by the same code of confidentiality. Your answers will be treated in strict confidence in accordance with the Data Protection Act. They are used for statistical research purposes only. Names and addresses are never included with the results.

#### Where can I get more information?

You can find more information for people taking part in the survey at NatCen's NTS website: www.natcen.ac.uk/nts

You can find more details about the National Travel Survey, including findings, on the DfT website:

#### www.dft.gov.uk/transtat/personaltravel

or telephone 020 7944 3097 (DfT NTS enquiry number)

If you wish to contact NatCen about this survey please write to:

#### **National Travel Survey**

NatCen Kings House 101-135 Kings Road Brentwood Essex CM14 4LX

or telephone: 01277 200 600 or 0800 652 4568

A large print version of this leaflet is available on request.

# What can the National Travel Survey tell us about travel in Britain?

#### What do we know about the travel of school children?

- Approximately four out of 10 children walk to school, and nearly one third travel by car.
- On average, primary school children take around 13 minutes to get to school, and secondary school children take around 25 minutes.

#### Does travel vary across Britain?

- People in rural Britain travel an average of around 10,000 miles each year, much further than people in urban areas.
- People in London travel around 5000 miles per year, but spend longer travelling than people in other areas.

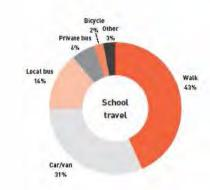
#### What is the main purpose of most journeys?

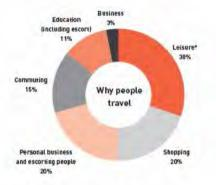
 One third of all trips are for leisure, such as visiting friends and entertainment, and one fifth of all journeys that people make are to po shopping.

#### Are people walking and cycling more?


- The number of journeys made by bicycle and on foot has fallen by around 20% since the mid-1990s, but has stabilised in recent years.
- Men tend to make more cycling and walking trips than women, but women make more trips by bus.







Visiting triands, entertainment, sport, holiday, day trips and other.
 Percentage figures may not add up to 100 decause of rounding. Source: National Travel Survey.







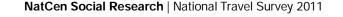


# National Travel Survey

#### Did you know?

- The average person in Britain travels around 7000 miles each year. This is over 2000 miles further than in the 1970s.
- · People walk an average of 200 miles each year.
- There are more households with two or more cars than with no car at all.

A survey carried out by NatCen on behalf of the Department for Transport.





#### What is the National Travel Survey?

As you go about your daily life, the chances are that you have to travel. somewhere. Some journeys we make can be routine, such as a journey to work. Some are more occasional, like a trip to see friends or relatives in another part of the country. Others are more spontaneous, like a short walk to the local shop to buy a newspaper.

The government makes decisions about transport services that affect how you travel. It needs up-to-date and reliable information on how people actually travel to ensure its policies are well developed and its transport plans appropriate. The best way to get this information is to ask people, like you, about the different journeys they make, and the National Travel Survey does just that. Where, why, how and how far people travel are all guestions the survey tries to answer.

#### How does the survey work?

Each year, a representative sample of addresses in Great Britain is chosen at random. NatCen, an independent social research organisation, then invites the people who live at these addresses to take part in the survey.

The information gathered in this way is used to help create a national picture of how we travel.











People just like you have previously told us about their travel experiences. and we have learned a lot from this. But people's behaviour and needs

Now is your chance for your travel needs to be recognised. It doesn't matter how much or how little you travel and to get a good, representative picture,

Taking part in the survey is voluntary. However, if you decide not to join in, this means that your experience - and the experience of people like you - is less likely to be taken into account in transport planning.

#### What do you have to do?

Taking part is easy. A NatCen interviewer will visit your home to ask you. and any other people who live with you, questions about travel. These cover subjects including; how you get to work, to school and to the shops; how long it takes you to travel to local services such as your post office, local shops and doctor; and how near you live to a train station or a bus stop.

#### How is the information used?

The government uses the data for transport planning and policy development. For example, the survey results allow public authorities to study the travel of school children and to predict future traffic levels. The findings are also used by academics, businesses and the general public, as well as by campaigning organisations representing a wide range of groups, including motorists, cyclists, motorcyclists, the elderly, rural communities and children.

Yes. NatCen and the Department for Transport, which are responsible for are used for statistical research purposes only. Names and addresses are never included with the results.













Where can I get more information?

Telephone: 01277 200 800 or 0800 652 4568

Email: national.travelsurvev@dft.gov.uk

You can find out more about the National Travel Survey,

A large print version of this leaflet is available on request.

Telephone: 020 7944 3097 (DfT NTS enquiry number)

including its findings, on the Department for Transport website:

National Travel Survey

101-135 Kings Road

Email: infoldnatcen.ac.uk

www.dft.gov.uk/statistics

Essex CM14 4LX

NatCen Kings House

Brentwood

You can find more information for people taking part in the survey at

NatCen's National Travel Survey website: www.natcen.ac.uk/nts

If you wish to contact NatCen about this survey please write to:





#### How can you help?

change so it is important that we continue to collect information every year.

we need to include people of all ages and backgrounds.

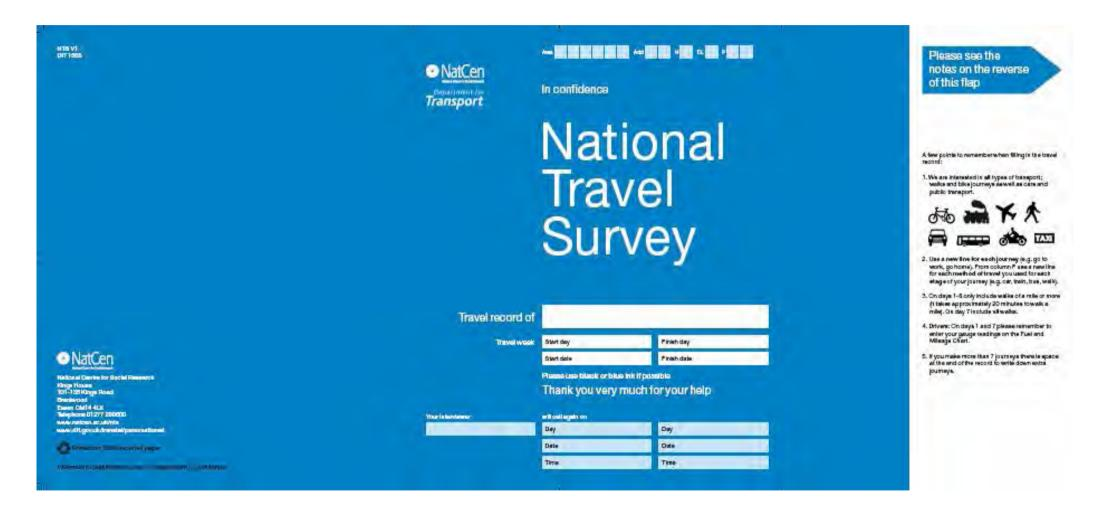
#### is the survey confidential?

the data, are bound by the same code of confidentiality. Your answers will be treated in strict confidence in accordance with the Data Protection Act. They





# Appendix F. adult and young persons travel records



#### NOTES

#### A

What was the purpose of your journey? Please give a simple description such as 'go to work', ' take children to school' or 'go home'. If you went shopping please note whether it was 'food shopping' or 'other shopping'.

#### B/C

What time did you leave/arrive? Write in hours and minutes (e.g. 9.15). Please tick am or pm to show the time of day.

#### D/E

Where did you start/go to? (Tick 'Home' or give the name of the village, town or area)
Please write down the name of the place where your journey started and finished. If this was a large town or city give the name of the area. If you went to a shopping centre or visitor attraction please tell us its name. Please be as precise as possible. If your journey started or finished at home, you only need to tick 'Home'.

#### F

What method of travel did you use for each stage of your journey?

Use a different line for the **method of travel** you used at each **stage** of your journey (e.g. car, train, bus, bike). On days 1-6 only include walks of a mile or more (it takes approximately 20 minutes to walk a mile). On day 7 please include **all** walks.

#### G

How far did you travel? (Miles)
Please give us the distance you travelled in miles or metres (e.g. 3 miles, 0.5 miles, 300 metres).

#### Н

How long did you spend travelling? (Minutes) Please note the amount of time you spent travelling and do not include any time you spent waiting for public transport.

#### 1

How many people travelled including you? Please write in the number of people, including yourself, who set out together. Only include people who were with you for at least half the distance of your journey.

#### J

Which car or other motor vehicle did you use? Please tell us which vehicle was used if it belongs to your household (e.g. Toyota). If you travelled in someone else's vehicle, please tell us that (e.g. friend's car).

#### K

Were you the driver (D) or a passenger (P)? Please tick 'D' if you were the driver or 'P' if you were the passenger of the vehicle.

#### L

How much did you pay for parking? Enter how much you paid for parking. Please tick the box marked 'Nii' if you did not pay anything.

#### M

How much did you pay for road tolls/congestion charges?
Please tell us the amount you paid for road tolls or congestion charges. Tick the box marked 'Nil' if you did not pay any charges. If you are exempt from charges please write in 'Exempt'.

#### N

What type of ticket did you use?
Write here the type of ticket you used. Tell us if it was a single, a return, a season ticket or a one day travelcard. If you were able to buy a ticket at a cheap rate please write this in too. If you receive reduced or free tickets please tell us. If you used an Oyster card please tell us whether it was a pre-pay or a season ticket.

#### 0

How much did your ticket cost? Please tell us the amount you actually paid. If your journey was covered by a season ticket tick 'Nii'. If you bought a return ticket or travel card write the total amount next to the first journey you used it for.

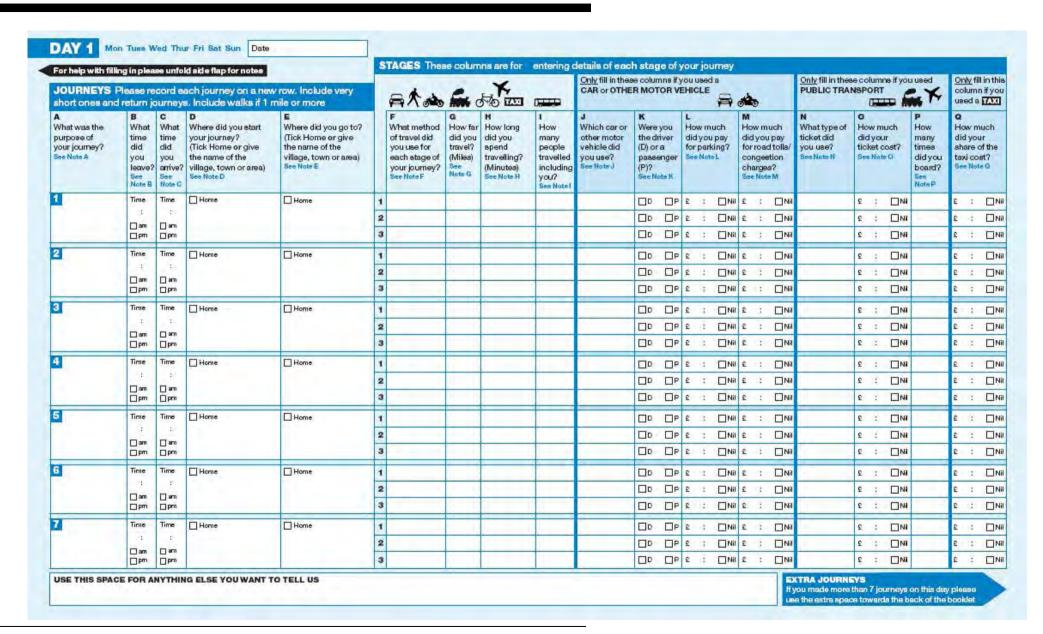
#### P

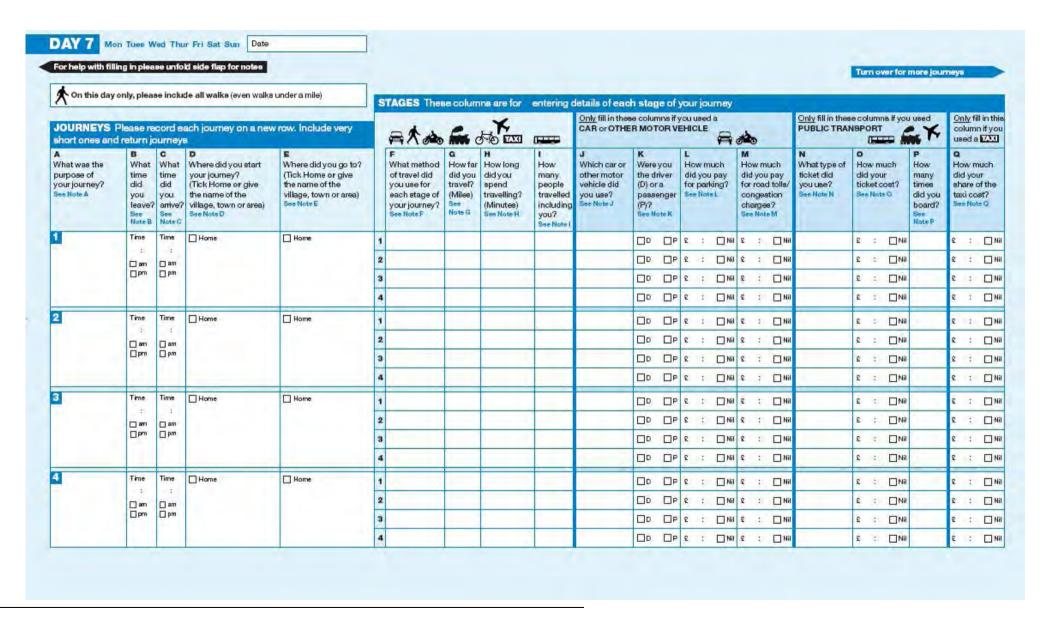
How many times did you board? Write here the number of different trains or buses you used at each stage of your journey (e.g. if you used two separate buses enter '2').

#### Q

How much did your share of the taxi cost? Enter the amount you paid for your share of the taxi fare. Tick 'Nii' if you paid nothing.

For help with filling in please unfold eide flag for name.  JOURNEYS Please record each journey on a new row, include very short ones and return journeys, include walks if 1 mile or more.					S											Only fill in the	
					В	三人名 一			CAR OF OTREE MOTOR VEHICLE				The second second			used a TTT	
A What was the purpose of your journey? See Holo A	time did you leave?		Where did you start your journey? (Fick Home or give the name of the village, town or area) see finte D	E Where did you go to? (Tick Home or give the name of the village, town or area) too tode E		What method of travel did you use for each stage of your journey? Seattleter	G How far did you travel? (Allee) Ser Note G	H How long did you spend travelling? (Minutes) Scattere H	I How many people travelled including you? San Hotal	Which car or other motor vehicle did you use? See Note 1	Were you the driver (D) or a presenger (P/2)	L How much did you pay for parking? Sen Motes.	How much did you pay for road tolle/ congestion charges?	What type of ticket did you use? See from it	How much did your ticket cost?	P How many times did you board?	How much did your share of the taxi cost? See Mate.g.
work	Time 8 15	mi 9.00	⊠Home .	Aerdieton, Solford	1	car	18	45	1	Fresta	DO DP	£2 .00 □NI	E : ON		£ : □M		£ : 🔲N
	E m	5m			2							£ : □M	E : DN		E : 🗆 🕬		E : □W
	Dpn.				3					_	00 DP	2 : □M	E : □N	_	E : □M	0	£ : □N
Go Food 5	Пет	Time 6:05 □=n @7=n	Pendleton, Salford	Hoydock town centre	1	Car	16	35	1	Fiesta	100 DP	E : DNI	E : MN		£ : □N	120	£ : 🔲N
					2	1-9					□ 0 □ P	£ : □M	E : □N		E 1 []W	7	£ : 🗆 N
					3	99					00 DP	E : □M	E : DN		E : 010		E : 🗆 N
go home 6	Time C 30	Time 6:30	Home	12 Home	1	Car	4	10	1	Frestra	ED DA	s : Mi	t : MNI	100	£ : □M	-	È : □N
	Dim	D=0	Haydock	- X	2		11.1	1	1 5		□0 □P	\$ : □M	E : □N	A.	E' : □M		E : □N
	Min	₩\$m	town centre	112	3						□P □P	€ : □MI	E :     N	-	E : 🗆 Ni		£ : 🗆 N
for meal	Time	Time Strong	EPHome .	☐ Home	1	walk	1	20	2			9 ; □NI	E : UNI		C : □N		£ : □N
	Des	6:05 D#1 D#4	.0	Centre Control	-	Train	8	30	2	-	00 DP	₽ : □М	E : N		E 2:90□M	1	E : [N
					3	Bus	15	8	2		□P □P	¢ ; □NI	£ : □NI	Single	E 1:00□M	1	£ : □N
go home	Time	Time	The book cray	(3-Home	1	Taxi	10	25	2		DO DP	€ 8 □NI	€ ; □NI		2 : □N		£ 8:00□N
	10:30	(Ø59 □==			2	-					00 OP	100	£ : □NI		E : □M		E : □N
		Depth	<i>lientre</i>		3						09 08	: : □NI	8 :   N		£ : □M		£ : □N
6	Time	Time	Home .	☐ Home	1						□0 □P	£ : □M	2 :   N		£ ; □Ni		E : □N
		() m			2					1	□0 □P	£ : □MI	2 : □M		£ : □M		E : 🗆 N
		□ pm			3					-	□0 □P	\$ : DM	£ : □N		£ : □Ni		£ : 🗆 N
	Time	Time	Home.	Home	1			bi i			□0 □P	¢ ; □MI	£ ; □N		£ : □Ni		£ : □N
	□ en				2							2 : DM	2 : DM		£ : □NI		£ : □N
	□pm	□ pm			3						□P □P	E : DM	8 : DM		£ : □NI		£ : □N







Please see the notes on the reverse of this flap

A few points to remember when filling in the travel

1. We are interested in all types of transport; walks and blike journeys served as care and public transport.









- 2. Use a new line for each journey ja.g. go to work, go horsely. From column F use a new line for each method of travel you used for each elege of your journey je.g. car, train, bue, walk).
- 3. On days 1-5 only isolude walks of a mile or more (it takes approximately 20 minutes to walk a mile). On day 7 include all walks.
- Pyou make more than 7 journeys there is epace at the end of the record to write down extra journeys.

#### NOTES

#### A

What was the purpose of your journey? Please give a simple description such as 'go to school', 'go home', 'go to cinema', 'go to friend's house' 'go to dentists' etc. If you are unsure, make a note and the interviewer will sort it out.

#### B/C

What time did you leave/arrive? Write in hours and minutes (e.g. 9.15). Please tick am or pm to show the time of day.

#### D/E

the name of the village, town or area)
Please write down the name of the place where your journey started and finished. If this was a large town or city give the name of the area. If you went to a shopping centre or visitor attraction please tell us its name. Please be as precise as possible. If your journey started or finished at home, you only need to tick 'Home'.

Where did you start/go to? (Tick 'Home' or give

#### F

What method of travel did you use for each stage of your journey?

Use a different line for the method of travel you used at each stage of your journey (e.g. car, train, bus, bike). On days 1-6 only include walks of a mile or more (it takes approximately 20 minutes to walk a mile). On day 7 please include all walks.

#### G

How far did you travel? (Miles)
Please give us the distance you travelled in miles or metres (e.g. 3 miles, 0.5 miles, 300 metres).

#### H

How long did you spend travelling? (Minutes) Please note the amount of time you spent travelling and do not include any time you spent waiting for public transport.

#### 1

How many people travelled including you? Please write in the number of adults and children, including yourself, who set out together. Only include people who were with you for at least half the distance of your journey.

#### J

Which car or other motor vehicle did you use? Please tell us which vehicle was used if it belongs to your household (e.g. Toyota). If you travelled in someone else's vehicle, please tell us that (e.g. friend's car)'.

#### K

What type of ticket did you use?
Write here the type of ticket you used. Tell us if it was a single, a return, a season ticket or a one day travelcard. If you were able to buy a ticket at a cheap rate please write this in too. If you receive reduced or free tickets please tell us. If you used an Oyster card please tell us whether it was a pre-pay or a season ticket.

#### L

How much did your ticket cost?
Please tell us the amount you actually paid. If your journey was covered by a season ticket tick 'Nii'. If you bought a return ticket or travel card write the total amount next to the first journey you used it for.

#### M

How many times did you board? Write here the number of different trains or buses you used at each stage of your journey (e.g. if you used two separate buses enter '2').

#### N

How much did your share of the taxi cost? Enter the amount you paid for your share of the taxi fare. Tick 'Nii' if you paid nothing.

For the lowith filling h	aple	mi old a	de fileo for notes		8	TAGES Thes	e columns	are for ent	ering det	tails of ea	ch stage of your journey				
JOURNEYS Plea	ase reco	d each	-	. Include very short ones	1	<b>三大</b>	EX.	四季			Only fill in these columns if you used a CAR or OTHER MOTOR VEHICLE	Only fill in these c PUBLIC TRANSI		ad K	Only fill in this column if you used a 727
A What was the purpose of your journey? See Mote A	What time did you leave?	What time did you arrive?	D Where did you start your journey? (Tick Home or give the name of the village, town or area) Face Note D	Where did you go to? (Tick Home or give the name of the village, town or area) See Note E		What method of travel did you use for each stage of your journey? See Hute F	G How far did you travel? (Miles) See Note G	How long did you spend travelling? (Minutes)	I How ma people to including	ravelled you?	U Which car or other motor vehicle did you use?	K What type of ticket did you use? >>> Note H	How much did your ticket cost?	M How many times did you board?	N How much did your share of the taxi cost? hee time N
	See Note B	Hote C							Adults	Children				How M	
i i	8.15	Time: 8.30	Home	Home	1	Bus	1.5	10		1		Bus Pass	£ : ₹N		£ : 🗆
To School	e on	am 🗹		Keynsham	2								£ : □Ni		€ : □
	□ pm	☐ pm			3	50			1				£ : □Ni	100	£ : 🗆
2	3.30	Time: 3.50	Home	Home	1	Bus	1.5	10		t-		Bus Pass	2 : MN	-	£ : 🗆
Home am lam Keynsham	Keynsham	0.0	2								E : □NI		£ : 🗆		
1,03.72	E bu	<b>≥</b> bw	3	A 12	3							- 49	2 : □Ni		£ 1 🗆
3	Friends on on	Home	1	Car	1.2	5	10-	1	Mum's	. X	£ : □Ni		£ : 🗆		
To Friends		V100.00		Kingswood	2							F 19	£ : □Ni	1	£ : 🗆
	Ø pm	₩ pm			3							10	E : [N		€ : □
4	Time: 6.00	Time:	Home	Home	1	Car	0.5	5	1	2	Friend's	gb.**	£ : □Ni		£ : 🗆
To	□ am	6.40	Kingswood	Bristol City	2	Train	5	18		2		Return	£ 2:80□N		E : 🗆
Cinema		<b>☑</b> pm		Centre	3		1				484		iN∏ : 2		£ : -
3	Time: 9.00	Time: 9.45	Home	Home	1	Train	5	18		2	100	Return	£ : 🖂 🛱 1		£ : 🗆
Go Home	□ am	am	Bristol City		2	Car	1.5	10	1	1	Mumis		£ : □M		£ : 🗆
1		☑ pm	Centre		3								€ : □N		ř : 🗇
5	Time	Time	Home	Home	1					P. 1	7		2 : □N		£ : 🗆
9	1	: Dam			2				- 8	1			£ : [N		£ : 🗀
	pm	□ pm			3			-					£ : □N		£ : 🗆
7	Time	Time	Home	Home	1								£ : [Ni		£ : 🗀
	(C)	□am			2								£ : □N		£ : 🗆
	□ pm	□ pm			3								£ : [Ni		£ : 🗆

For help with filling	in please	unfold s	ide flap for notes		STAG	STAGES These columns are for entering details of each stage of your jour						Only fill in the	columns if you us	od	Only fill in this
			n journey on a new row ks if 1 mile or more	v. Include very short ones	A	三大多点 下 图 卷 —				you used a CAR or OTHER MOTOR VEHICLE	PUBLIC TRANSPORT			column if you used a A	
A What was the purpose of your journey? See Note A	What time did you leave?	C What time did you anive? See Note C	Where did you start your journey? (Tick Home or give the name of the village, town or area) See Note D	Where did you go to? (Tick Horne or give the name of the village, town or area) See Note E	of tr you each you	at method avel did use for histage of r journey? Note F	did you travel? (Miles)	H How long did you spend travelling? (Minutes) See Note H	people to including	avelled you?	J Which car or other motor vehicle did your use? See Note J	K What type of ticket did you use? See Note K	L How much did your ticket cost? See Note L	M How many times did you board? See Note M	N How much did your share of th taxi cost? See Note N
1	Time	Time	Home	Home	1		1		ridate	Stington			£ : □Nii	100000	£ : 🗆
T	7	- 2			2								£ : □Nii	-	2 : 🗆
	□am □am □pm □pm		3								£ : 🗆 Nil		£ : [		
2	Time	Time	Home	☐ Home	1			-					£ : □Nil		2 : 🗆
	: : □am □am		2								£ : □Nii		2 : [		
	□ pm	□ pm			3								£ : □Nil		5 : E
3	Time Time Home	Home	1								£ : □Nil		٤ : 🗆		
	; □am	: Dam			2								£ : □Nii		£ ::: □
	□ pm	□pm			3								£ : □Nil		ž : 🗆
4	Time	Time	Home	☐ Home	1								£ : [Nil		2 : 🗆
	; ⊟am	: ⊟am			2								£ ; _Nii		£ : : D
	□pm	□pm			3								£ : □Nil		£ : □
5	Time	Time	Home	☐ Home	1								£ : □Nil		2 : 🗆
	: □am	: Dam			2								£ : 🗆 Nii		£ : 🗆
	□ pm	□pm			3			,					£ : □Nil		£ : 🗆
6	Time	Time	Home	Home	1						1		£ : □Nil		£ : 🗆
	: ⊟am	: ⊟am			2								£ : □Nii		2 : 🗆
	□pm	□pm	5		3								£ : □Nii		€ : □
7	Time	Time	Home	☐ Home	1								£ : □Nil		É : 🗀
	: □am	: Dam			2								£ : □Nil		£ : □
-	□pm	□pm			3								£ : □Nil		2 : 2
USE THIS SPACE	FOR ANY	THING I	ELSE YOU WANT TO TH	ELL US									NEVS re than 7 journeys acce towards the I		

DAY 7 Mon Forhelp with filling			Fri Sat Sun Date							- T. T GROS D. GROS D. D. L.	THE STREET			Turn over for	mare jud	
									which	is not inclu	e spent in the street today ded in the journeys below?	From	(f)	am pm To	4-	am pm
On this day on	ly, please i	include :	all walks (even walks und	era mile)							street, talking to friends, boarding, etc.	From	(8)	am pm To		□ am □ pm
									Yes	_		From	1)	am pm To	:	ampm
					5	TAGES Thes	e columns	are for ent	ering det	tails of ear	ch stage of your journey					
JOURNEYS Pla short ones and r			h journey on a new row	v. Include very	f	二大 🗻	40000				Only fill in these columns if you used a CAR or OTHER MOTOR VEHICLE	PHE	fill in thes	e columns if you us ISPORT	ed % X	Only fill in this column if you used a TAT
A What was the purpose of your journey? See Note A	B What time did you leave?		Where did you start your journey? (Tick Home or give the name of the village, town or area)	Where did you go to? (Tick Home or give the name of the village, town or area) See Note E		F What method of travel did you use for each stage of your journey?	G How far did you travel? (Miles) See Note G	H How long did you spend travelling? (Minutes)	people to	ravelled gyou7	J Which car or other motor vehicle did you use? See Note J	tick:	at type of et did you ? Note K	L How much did your ticket cost? See Note L	M How many times did you board?	N How much did your share of the taxi cost? See Note N
	See Note B	See Note C	See Note D			See Note F		See Note H	Adulta	Children					See Note M	
1	Time	Time :	Home	Home	1									£ : □Nil		£ : □Nil
	□ am	am			2									£ : □Nil		£ : □Nil
	□ pm	□pm			3									£ : □Nil		£ : □Nil
de,					4							1		£ : □Nil		£ : □Nil
2	Time	Time	Home	☐ Home	1							1		£ : □Ni		£ : □Nil
	∷ Dam	: □am			2									£ : □Nii		£ : □Nil
	□pm	□pm			3	-								£ : 🗆 Nil		£ : □Nil
					4							+		£ : □Nil		£ : □Nil
3	Time	Time	Home	☐ Home	1									£ : [Ni		£ : □Nil
	⊟am	: □am			2									£ : □Nil		£ : □Nil
	□ pm	□pm			3									£ : □Nil		£ : □Nil
					4									£ : □Nil		£ : □Nil
4	Time	Time	Home	Home	1					1				£ : □Nil		£ : □Nil
	: Dam	: Dam			2									£ : □Nil	_	£ :   Nii
	□ pm	□pm			3									£ : [Ni	_	£ : □Nil
					4									£ : 🗆 Nii		£ : □Nil

# Appendix G. memory joggers



Include all journeys by transport (bus, train, car, bike etc). Include walks of 1 mile or more.

Where did you go and purpose of your When did When did

Where did you go and purpose of your journey?	When did you leave?	When did you arrive?
	am pm	am
	am pm	am pm
	am	am
	pm	pm
	am	an
	pm	pn
	am	an
	pm	pn
	am	an
	pm	pn
	am	an
	pm	pn
	am	an
	pm	pn
	am	an
	pm	pn
	am pm	an pn
	am pm	an pn
	am	an
	pm	pn

How far?	Any other information? e.g. details of tickets and costs (excluding petrol)

On this last day include ALL WALKS (even if they are less than 1 mile) as well as other journeys you do.

Where did you go and purpose of your journey?	When did you leave?	When did you arrive?
	am pm	am pm

How far?	Any other information? e.g. details of tickets and costs (excluding petrol)

# Appendix H. Fuel and mileage chart



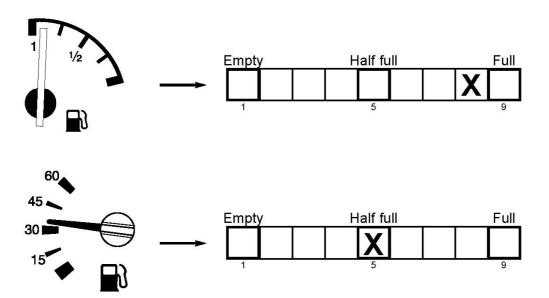
Area			Add		Hhld	Veh	

## **National Travel Survey – Fuel and Mileage Chart**

Please record your milometer and fuel gauge reading at the start and end of your travel record week. Please also record any fuel put in the vehicle during that same week.

<b>,</b>	<u> </u>							
Vehicle make and I	model							
Start date	MILOMETER _		Mil	es/Kilom	etres (c	lelete one)	)	
Day								
	FUEL GAUGE (Mark with a crossee overleaf)	ss position of indi	cator –	Empty		Half full		Full 9
e.g Wed 01/06/2011	,							
End date	MILOMETER _		Mil	es/Kilom	etres (c	lelete one)	)	
Day								
	FUEL GAUGE (Mark with a crossee overleaf)	ss position of indi	cator –	Empty 1		Half full		Full 9
e.g .Tues 07/ 06/ 2011								
Fuel put in during week	Day of Week	Number of litres/gallons (delete one)	s li	Price per tre/gallor delete on	n		Cost	
					£			
					£			
					£			
					£			
Total					£			
Please complete the fat the time of the inte		possible, if you	were unal	ole to pro	ovide t	his inform	ation	
Reg Year			Reg Mon	th				
Vehicle Engine Size	(1 litre = 1000 cc)		Size of fu	iel tank	(in gallor	ns or litres)		

To help you in recording, here are examples of fuel gauges in two popular models of cars:



Please record the actual level shown. Since some gauges stick on 'full', if your gauge shows 'full' you will be asked if you think the vehicle had done at least 20 miles since fuel was last put in the tank.

And since some gauges show 'empty' when there is still quite a lot of fuel in the tank, if your gauge shows 'empty' you will be asked if you think the vehicle could have done at least another 20 miles before the tank ran dry.

# Appendix I. promissory note

	Reference:	
National Centre for Social Research		Transport
	National Travel Surve	у
As a way of saying thank you t Travel Survey, NatCen promises	3	sehold for completing the National touchers.
3	receive them within four	ouchers. They will be sent to you weeks. If you do not receive the
3	to produce statistics on	al Travel Survey. The information travelling in Great Britain and will
	(Interviewer)	/(Date)
NTS V3	Information classifica	ation Level 3 – Respondent – Confidential

# Appendix J. SHOWCARDS

QTHComp.EthGroup Show Card 1e

#### White

- ENGLISH/ WELSH/ SCOTTISH/ NORTHERN IRISH/ BRITISH
- 2. Irish
- 3. Gypsy or Irish Traveller
- 4. Another White background (Please describe)

#### **Mixed**

- 5. White and Black Caribbean
- 6. White and Black African
- 7. White and Asian
- 8. Any other Mixed / multiple ethnic background (Please describe)

#### Asian or Asian British

- 9. Indian
- 10. Pakistani
- 11. Bangladeshi
- 12. Chinese
- 13. Any other Asian background (Please describe)

#### **Black or Black British**

- 14. African
- 15. Caribbean
- 16. Any other Black/ African/ Caribbean background (Please describe)

### Other ethnic groups

- 17. Arab
- 18. Any other ethnic group (Please describe)

## QTHComp.EthGroup Show Card 1s

#### White

- 1. SCOTTISH/ ENGLISH/ WELSH/ NORTHERN IRISH/ BRITISH
- 2 Irish
- 3. Gypsy or Irish Traveller
- 4. Another White background (Please describe)

#### Mixed

- 5. White and Black Caribbean
- 6. White and Black African
- 7. White and Asian
- 8. Any other Mixed / multiple ethnic background (Please describe)

#### **Asian or Asian British**

- 9. Indian
- 10. Pakistani
- 11. Bangladeshi
- 12. Chinese
- 13. Any other Asian background (Please describe)

#### **Black or Black British**

- 14. African
- 15. Caribbean
- 16. Any other Black/ African/ Caribbean background (Please describe)

### Other ethnic groups

- 17. Arab
- 18. Any other ethnic group (Please describe)

#### QTHComp.EthGroup

#### Show Card 1w

#### White

- 1. WELSH/ ENGLISH/ SCOTTISH/ NORTHERN IRISH/ BRITISH
- 2. Irish
- 3. Gypsy or Irish Traveller
- 4. Another White background (Please describe)

#### **Mixed**

- 5. White and Black Caribbean
- 6. White and Black African
- 7. White and Asian
- 8. Any other Mixed / multiple ethnic background (Please describe)

#### **Asian or Asian British**

- 9. Indian
- 10. Pakistani
- 11. Bangladeshi
- 12. Chinese
- 13. Any other Asian background (Please describe)

#### **Black or Black British**

- 14. African
- 15. Caribbean
- 16. Any other Black/ African/ Caribbean background (Please describe)

#### Other ethnic groups

- 17. Arab
- 18. Any other ethnic group (Please describe)

#### QTenure.Ten1

- 1. Own outright
- 2. Buying it with the help of a mortgage or loan
- 3. Pay part rent and part mortgage (shared ownership)
- 4. Rent it
- 5. Live here rent-free (including rent-free in relative's/friend's property, excluding squatting)
- 6. Squatting

# QLocServ.NearBand,BanRail,BanTube Show Card 3

- 1. 6 minutes or less
- 2. 7 to 13 minutes
- 3. 14 to 26 minutes
- 4. 27 to 43 minutes
- 5. 44 minutes or longer

## QLocServe.BanBus, BanTBus Show Card 4

- 1. 6 minutes or less
- 2. 7 to 13 minutes
- 3. 14 to 26 minutes
- 4. 27 to 43 minutes
- 5. 44 minutes or longer
- 6. Quicker to walk
- 7. No convenient bus service

## QAttitud.SatServ, TrainSat Show Card 5

- 1. Very satisfied
- 2. Fairly satisfied
- 3. Neither satisfied nor dissatisfied
- 4. Fairly dissatisfied
- 5. Very dissatisfied
- 6. Do not use

### ${\sf QAttitud.ReliaBus,\,RelMetro}$

### Show Card 6

- 1. Very reliable
- 2. Fairly reliable
- 3. Neither reliable nor unreliable
- 4. Fairly unreliable
- 5. Very unreliable
- 6. No local service
- 7. Do not use
- 8. No opinion / Don't know

### ${\sf QAttitud.FrqBus,\,FrqMetro}$

- 1. Very frequent
- 2. Fairly frequent
- 3. Neither frequent nor infrequent
- 4. Fairly infrequent
- 5. Very infrequent
- 6. No local service
- 7. Do not use
- 8. No opinion / Don't know

### QAttitud.Cyclane Show Card 8

- 1. Very good
- 2. Fairly good
- 3. Neither good nor poor
- 4. Fairly poor
- 5. Very poor
- 6. No local cycle lanes
- 7. Do not use
- 8. No opinion/Don't know

### QAttitud.Pavement Show Card 9

- 1. Very good
- 2. Fairly good
- 3. Neither good nor poor
- 4. Fairly poor
- 5. Very poor
- 6. Not many pavements in the area
- 7. Do not use
- 8. No opinion/Don't know

## QAMENITY. AccShCDK, AccGroDK, AccGPDK, AccChmDK, AccPDK, AccChmDK, AccChmDK

- 1. 15 minutes or less
- 2. 16-20 minutes
- 3. 21-30 minutes
- 4. 31-40 minutes
- 5. 41-60 minutes
- 6. 61 minutes or longer

#### QAmenity.OrderN

- 1. Food and drink (not including take away meals)
- 2. Clothes or footwear
- 3. Books / CDs / DVDs / software
- 4. Furniture
- 5. Soft furnishings/bedding
- 6. Electrical appliances or items (e.g. computer / fridge / tv / kettle)
- 7. Holiday/travel tickets
- 8. Any other tickets (not for travel)
- 9. Plants / bulbs / flowers / seeds
- 10. Health goods and toiletries
- 11. DIY / garden equipment
- 12. Anything else
- 13. None of these

#### QAmenity.Deliv

#### Show Card 12

- 1. 3 or more times a week
- 2. Once or twice a week
- 3. Less than that but more than twice a month
- 4. Once or twice a month
- 5. Less than that but more than twice a year
- 6. Once or twice a year
- 7. Less than once a year

#### QAmenity.LastDN

- 1. Food and drink (not including take away meals)
- 2. Clothes or footwear
- 3. Books / CDs / DVDs / software
- 4. Furniture
- 5. Soft furnishings / bedding
- 6. Electrical appliances or items (e.g. computer / fridge / tv / kettle)
- 7. Holiday / travel tickets
- 8. Any other tickets (not for travel)
- 9. Plants / bulbs / flowers / seeds
- 10. Health goods and toiletries
- 11. DIY / garden equipment
- 96. Anything else

## QAmenity.DelMeth

### Show Card 14

- 1. Through the postal system
- 2. Courier (including Royal Mail courier)
- 3. By supplier's delivery van/lorry
- 4. Another way
- 5. Not in when it was delivered/did not see how it was delivered

## QAmenity.HowBN Show Card 15

- 1. I would have bought it in person (e.g. from a shop, travel agent, railway station etc)
- 2. Someone else in household would have bought it in person
- 3. Would have asked someone outside household to buy it in person
- 4. By phone
- 5. By post
- 6. On the internet
- 7. By fax
- 8. On the doorstep
- 9. Would not have bought it
- 10. Other (please say how)

#### QTChTrav.NotAlw1

### Show Card 16

- 1. Traffic danger
- 2. Child might get lost / doesn't know the way
- 3. Child might not arrive (on time)
- 4. Fear of assault / molestation by an adult
- 5. Fear of bullying by other children
- 6. School too far away
- 7. Convenient to accompany child
- 97. Other reason (please say what)

#### QVehNum.UseVcl, QHVehTab.TypeVcl2

- 1. Four-wheel car (side windows behind driver) (includes Multi-Purpose Vehicles and people
- 2. carriers)
- 3. Four-wheel drive passenger vehicle (side windows behind driver) (e.g. Landrover, Jeep or similar)
- 4. Three-wheel car (side windows behind driver)
- 5. Minibus, motor caravan, dormobile etc. (side windows behind driver)
- 6. Light van (no side windows behind driver) (includes pick ups and car based vans)
- 7. Some other type of van or lorry
- 8. Motorcycle with sidecar / scooter with sidecar
- 9. Motorcycle / scooter
- 10. Moped
- 11. Some other motor vehicle (SPECIFY)

#### QTDisab.Whlaid

#### **SHOW CARD 18**

- 1. Powered wheelchair
- 2. Manual wheelchair
- 3. Powered mobility scooter
- 4. Walking sticks
- 96. Other walking aid

#### QTDisab.PowWhuse

#### Show Card 19

- 1. 3 or more times a week
- 2. Once or twice a week
- 3. Less than that but more than twice a month
- 4. Once or twice a month
- 5. Less than that but more than twice a year
- 6. Once or twice a year
- 7. Less than that or never

#### QTDisab.SpecTr, SpecUs

- 1. Dial-a-ride service
- 2. Supermarket bus
- 3. Hospital car or service
- 4. Day centre car or service
- 5. Shared taxi scheme
- 6. Taxi voucher scheme
- 7. Post bus
- 8. Community owned minibus
- 97. Other special service (please say what)

QTMethod.Privcar, OrdBus, Coach, Train, TaxiCab, Plane, Walk, QTCycle.Bicycle

#### Show Card 21

- 1. 3 or more times a week
- 2. Once or twice a week
- 3. Less than that but more than twice a month
- 4. Once or twice a month
- 5. Less than that but more than twice a year
- 6. Once or twice a year
- 7. Less than that or never

#### QTCycle.CycRoute

#### Show Card 22

- 1. Mainly on the road
- 2. Mainly on pavements, cycle paths or cycle lanes that were not part of a road
- 3. Mainly off the road in parks, open country or private land
- 4. On a variety of different surfaces

#### QTCarPas.CarPass

- 1. Always in the front
- 2. Usually in the front
- 3. Always in the back
- 4. Usually in the back
- 5. No usual position
- 6. Does not travel by car

## QTDrLic.ResNdN, ResNDNM Show Card 24

- 1. Family or friends can drive me when necessary
- 2. Other forms of transport available
- 3. Cost of learning to drive
- 4. Cost of insurance
- 5. Cost of buying a car
- 6. Other general motoring costs
- 7. Environmental reasons
- 8. Safety concerns/Nervous about driving
- 9. Physical difficulties/disabilities/health problems
- 10. Too old
- 11. Too busy to learn
- 12. Put off by theory/practical driving test
- 13. Not interested in driving
- 14. Busy/congested roads
- 96. Other

#### QTILO.HowLong

- 1. Not yet started
- 2. Less than 1 month
- 3. 1 month or more but less than 3 months
- 4. 3 months or more but less than 6 months
- 5. 6 months or more but less than 12 months
- 6. 12 months or more

## QTIncme.Incme Show Card 26

- Earned income / Salary
- · Income from self employment
- Pension (state, private or from former employer)
- Pension Credit (formerly Minimum Income Guarantee)
- Child Benefit
- Working Tax Credit (formerly Disabled Persons or Working Families Tax Credit)
- Child Tax Credit
- Disability Living Allowance
- · Other state benefits e.g.
  - Jobseeker's Allowance
  - Income Support
  - Housing Benefit
  - Council Tax Benefit
  - Incapacity Benefit (formerly NI Sickness / Invalidity Benefit)
  - Maternity Allowance/Statutory Maternity Pay
  - Attendance Allowance
  - Carers Allowance (formerly Invalid Care Allowance)
  - Widow/Widowers'/Bereavement Benefits
- Interest from savings, building society, investments etc.
- Other regular allowances (e.g. maintenance from former partner, annuity, student grant, bursaries, scholarships etc)
- Other sources

### QTIncme.IncGrp, HincGrp Show Card 27

	Per Week	Per Month	Per Year
J.	Less than £19	Less than £83	Less than £1,000
Q.	£19 to £38	£84 to £167	£1,000 to £1,999
U.	£39 to £57	£168 to £250	£2,000 to £2,999
A.	£58 to £76	£251 to £333	£3,000 to £3,999
H.	£77 to £95	£334 to £417	£4,000 to £4,999
N.	£96 to £115	£418 to £500	£5,000 to £5,999
L.	£116 to £134	£501 to £583	£6,000 to £6,999
V.	£135 to £153	£584 to £667	£7,000 to £7,999
C.	£154 to £172	£668 to £750	£8,000 to £8,999
S.	£173 to £191	£751 to £833	£9,000 to £9,999
W.	£192 to £239	£834 to £1,042	£10,000 to £12,499
D.	£240 to £287	£1,043 to £1,250	£12,500 to £14,999
R	£288 to £335	£1,251 to £1,458	£15,000 to £17,499
E.	£336 to £383	£1,459 to £1,667	£17,500 to £19,999
T.	£384 to £479	£1,668 to £2,083	£20,000 to £24,999
B.	£480 to £575	£2,084 to £2,500	£25,000 to £29,999
F.	£576 to £671	£2,501 to £2,917	£30,000 to £34,999
G.	£672 to £767	£2,918 to £3,333	£35,000 to £39,999
I.	£768 to £959	£3,334 to £4,167	£40,000 to £49,999
P.	£960 to £1,150	£4,168 to £5,000	£50,000 to £59,999
Ο.	£1,151 to £1,342	£ 5,001 to £5,833	£60,000 to £69, 999
M.	£1,343 to £1,439	£5,834 to £6,250	£70,000 to £74, 999
K.	£1,440 or more	£6,251 or more	£75,000 or more

### QTWrkMeth.WkRoad

#### Show Card 28

- 1. Motorway
- 2. Dual carriageway
- 3. Other major roads (other A roads)
- 4. Local road in a city or town (including B roads)
- 5. Local road outside a city or town (including B roads)
- 6. Other

#### ${\tt QTWrkMeth.Wklift,\,QTWrkHome.Ofthome}$

#### Show Card 29

- 1. 3 or more times a week
- 2. Once or twice a week
- 3. Less than that but more than twice a month
- 4. Once or twice a month
- 5. Less than that but more than twice a year
- 6. Once or twice a year
- 7. Less than that or never

#### QTWrkMeth.ParkWrK

- 1. On the street
- 2. On a driveway
- 3. In a garage
- 4. In a park-and-ride car park
- 5. In another public car park
- 6. In a firm/work's car park
- 7. In another private car park

#### QTWrkhome.WkTech

#### Show Card 31

- 1. Telephone or mobile phone
- 2. PC, laptop or PDA
- 3. Printer
- 4. Internet broadband access
- 5. Internet dial-up access
- 6. Remote access to your employers / office network
- 7. Fax
- 8. None of these

#### QTWrkDiff.Carseas

### Show Card 32

- 1. Very easy
- 2. Fairly easy
- 3. Neither easy nor difficult
- 4. Quite difficult
- 5. Very difficult

#### QTShDiff.Fdshp

- 1. Go to shops / market in person
- 2. Someone else goes to shops for me (e.g. friend, relative, carer)
- 3. Order online for home delivery
- 4. Order by phone for home delivery
- 5. Order by post for home delivery
- 96. Other

## QTShDiff.Fddel, FdFreq Show Card 34

- 1. 3 or more times a week
- 2. Once or twice a week
- 3. Less than that but more than twice a month
- 4. Once or twice a month
- 5. Less than that but more than twice a year
- 6. Once or twice a year
- 7. Less than that or never

#### QTShDiff.Delstrt

#### Show Card 35

- 1. Less than 3 months ago
- 2. 3 months or more but less than 6 months ago
- 3. 6 months or more but less than 1 year ago
- 4. 1 year or more but less than 2 years ago
- 5. 2 years or more but less than 3 years ago
- 6. 3 years ago or longer

#### QTShDiff.Shpease

- 1. Very easy
- 2. Fairly easy
- 3. Neither easy nor difficult
- 4. Quite difficult
- 5. Very difficult

#### QTShDiff.ShpTroN

#### **Show Card 37**

- 1. Ask someone else to do it for me
- 2. Use another form of transport
- 3. Get a home delivery
- 4. Not do a main shop but use the local shops more regularly instead

#### QTShDiff.ShpTrans

### **Show Card 38**

- 1. Taxi/minicab
- 2. Underground, metro, light rail, tram
- 3. Bus, minibus or coach
- 4. Train
- 5. On foot
- 6. Bicycle
- 97. Other (please specify)

#### QTDemTr.OthDiffN

- 1. Travelling to the doctors surgery
- 2. Travelling to the hospital
- 3. Visiting friends / relatives at their home
- 4. Travelling to other social activities, including taking children
- 5. Taking the children to school
- 6. Travelling to school / college /university
- 7. Travelling for any other reason (please say what)
- 8. No difficulties with any of these

#### QTAccid.Injury

### Show Card 40

- 1. Minor bruising or minor cuts
- 2. Severe cuts
- 3. Sprains
- 4. Whiplash
- 5. Fracture / broken bones
- 6. Concussion
- 7. Internal injuries
- 8. Burns
- 9. Crushing
- 10. Slight shock
- 11. Severe shock (required hospital treatment)
- 97. Other (Please specify)

#### QTAccid.Medical

- 1. No no medical attention received
- 2. Yes first aid at roadside
- 3. Yes at GP surgery
- 4. Yes at a minor injuries / accidents unit
- 5. Yes at Accident and Emergency
- 6. Yes as an inpatient in hospital (at least one night spent on a hospital ward)
- 97. Yes other (Please specify)

#### QTAccid.OthVeh

### Show Card 42

- 1. No, no other vehicles / pedestrians were involved
- 2. Yes, a car
- 3. Yes, a bicycle
- 4. Yes, a motor cycle
- 5. Yes, a pedestrian
- 97. Yes, another type of vehicle

#### QTAccid.Police

- 1. Yes they attended because I called them
- 2. Yes they attended as a result of someone else calling them
- 3. Yes they were there when it happened / they drove past just after the accident occurred
- 4. No

## QTicFix.QNOTIC.StckT Show Card 44

- 1. Season ticket
- 2. Area travel card
- 3. Combined season ticket / area travel card
- 4. Railcard (e.g. family, young person's, senior citizen's, Network Card)
- 5. Employee's special pass
- 6. Other Non-Concessionary Ticket
- 7. Passes for older people
- 8. Scholar's pass
- 9. Disabled person's pass
- 10. Subsidised travel tokens
- 97. Any other special ticket or pass

#### QTicFix.QTicket.YrNum

- 1. More than 12 times per year / once a month
- 2. Up to 12 times per year / once a month
- 3. Three or four times a year
- 4. Once or twice a year
- 5. Less than once a year or never

Show Card 46
Vehicle Registration Letter denoting Year
Use at LOOKREG/RegYear/RegMon in Vehicle Section
Letter after number

Letter after number					
	Jan to July	Aug to Dec		Jan to July	Aug to Dec
1963	Α	Α	1973	L	М
1964	В	В	1974	M	N
1965	С	С	1975	N	Р
1966	D	D	1976	Р	R
1967	E	F	1977	R	S
1968	F	G	1978	S	T
1969	G	Н	1979	Т	V
1970	Н	J	1980	V	W
1971	J	K	1981	W	Χ
1972	K	L	1982	Χ	Υ
			1983	Υ	
Letter before number					
	Jan to July	Aug to Dec		Jan to July	Aug to Dec
1983	<b>.</b>	Α	1991	H	J
1984	Α	В	1992	J	K
1985	В	С	1993	K	L
1986	С	D	1994	L	М
1987	D	Е	1995	M	N
1988	E	F	1996	N	Р
1989	F	G	1997	Р	R
1990	G	Н	1998	R	
Biannual change (letter	before numb	er) (* Aug t	o Dec)		
	Jan to Feb	)	March to Aug	Sep to D	ec
1998				S *	
1999	S		T	V	
2000	V		W	Χ	
2001	Χ		Υ		
Biannual change (age id			Marah ta Ava	Com to D	
2001	Jan to Feb	)	March to Aug	Sep to De	<del>J</del> U
2002	51		02	52	
2003	52		03	53	
2004	53		04	54	
2005	54		05	55	
2006	55		06	56	
2007	56		07	57	
2008	57		08	58	
2009	58		09	59	
2010	59		10	60	
2011	60		11	61	

## QTVMake.SimReg, WhatNum, Letter Show Card 47

- AB<u>12</u> CDE
- 2. <u>A</u>123 CDE, <u>A</u>12 BCD, <u>A</u>1 BCD
- 3. ABC 123D, ABC 12D, ABC 1A
- 4. None of these

### QTEngFTS.BenSize Show Card 48

- 1. Up to 50cc
- 2. 51 to 125cc
- 3. 126 to 250cc
- 4. 251 to 700cc
- 5. 701 to 1000cc (0.7 to 1 litre)
- 6. 1001 to 1300cc (1.0 to 1.3 litres)
- 7. 1301 to 1400cc (1.3 to 1.4 litres)
- 8. 1401 to 1500cc (1.4 to 1.5 litres)
- 9. 1501 to 1800cc (1.5 to 1.8 litres)
- 10. 1801 to 2000cc (1.8 to 2.0 litres)
- 11. 2001 to 2500cc (2.0 to 2.5 litres)
- 12. 2501 to 3000cc (2.5 to 3.0 litres)
- 13. 3001cc and over (3 litres and over)

## QTComCar.OthReg Show Card 49

## Someone outside the household

- 2. Employer / firm for whom household member works
- 3. Own business
- 4. Other firm or organisation

#### QTMileag.BanMiles

### Show Card 50

- 1. 0 499 miles
- 2. 500 999 miles
- 3. 1,000 1,999 miles
- 4. 2,000 2,999 miles
- 5. 3,000 3,999 miles
- 6. 4,000 4,999 miles
- 7. 5,000 6,999 miles
- 8. 7,000 8,999 miles
- 9. 9,000 11,999 miles
- 10. 12,000 14,999 miles
- 11. 15,000 17,999 miles
- 12. 18,000 20,999 miles
- 13. 21,000 29,999 miles
- 14. 30,000 miles and over

### **Show Card AA**

- 1. Season ticket
- 2. Area travel card
- 3. Combined season ticket / travel card
- 4. Railcard (e.g. family, young person's, senior citizen's, Network Card)
- 5. Employee's special pass
- 6. Passes for older people
- 7. Scholar's pass
- 8. Disabled person's pass
- 9. Subsidised travel tokens
- 97. Any other special ticket or pass

# Appendix K. "where do you work" lookup table

WRUPSCA WorkPII Aberdeen Birmingham 1 5 minutes walk of New Street Birmingham 2 15 minutes walk of New Street Blackpool 3 5 minutes walk of The Tower Bournemouth 5 5 5 minutes walk of The Square Bradford 6 6 5 minutes walk of The Square Brighton 7 5 minutes walk of Broadmead Cardiff 9 5 minutes walk of Broadmead Cardiff 9 5 minutes walk of Broadmead Coventry 10 5 minutes walk of Broadgate Derby 11 5 minutes walk of Broadgate Doncaster 12 5 minutes walk of Churcill Precinct Dundee 14 5 minutes walk of Market Place Huldersfield 17 5 minutes walk of Market Place Huld 18 5 minutes walk of Mortoria Square Ipswich 19 5 minutes walk of The Cornhill Leeds 20 10 minutes walk of Olcok Tower Liverpool 21 10 minutes walk of Clock Tower Liverpool 22 10 minutes walk of Olcok Tower Manchester 23 10 minutes walk of Olcok Tower Manchester 24 5 minutes walk of Olcok Tower Manchester 25 15 minutes walk of Olcok Tower Manchester 26 16 minutes walk of Olcok Tower Manchester 27 10 minutes walk of Olcok Tower Manchester 28 5 minutes walk of The Cornhill 29 6 minutes walk of Olcok Tower Manchester 30 10 minutes walk of Olcok Tower Manchester 30 10 minutes walk of Olcok Tower Manchester 31 5 minutes walk of Olcok Tower Manchester 32 10 minutes walk of Olcok Tower Manchester 33 6 minutes walk of Olcok Tower Manchester 34 5 minutes walk of Olcok Tower Manchester 35 6 minutes walk of Olcok Tower Manchester 36 10 minutes walk of Olcok Tower Manchester 37 6 minutes walk of Olcok Tower Manchester 38 6 minutes walk of Olcok Tower Manchester 39 6 minutes walk of Olcok Tower Manchester 30 10 minutes walk of Olc		WkUrbCd	WorkPI1
Birmingham 2 15 minutes walk of New Street Blackpool 3 5 minutes walk of the Tower Bournemouth 5 5 minutes walk of The Square Brighton 7 5 minutes walk of The Square Brighton 7 5 minutes walk of Elock Tower Bristol 8 15 minutes walk of Broadmead Cardiff 9 5 minutes walk of St Davids Centre Coventry 10 5 minutes walk of St Davids Centre Coventry 10 5 minutes walk of Broadgate Derby 11 5 minutes walk of Broadgate Derby 11 5 minutes walk of Market Place Doncaster 12 5 minutes walk of Churcill Precinct Dundee 14 5 minutes walk of Churcill Precinct Dundee 14 5 minutes walk of Churcill Precinct Bristol 10 minutes walk of Churcill Precinct Dundee 14 5 minutes walk of George Street Huddersfield 17 5 minutes walk of George Street Huddersfield 17 5 minutes walk of Market Place Huddersfield 17 5 minutes walk of George Street Huddersfield 17 5 minutes walk of The Cormhill Leeds 20 10 minutes walk of The Cormhill Leeds 20 10 minutes walk of The Cormhill Leeds 21 10 minutes walk of The Town Hall (London) Area bounded by the M25 23 Within the area shown on this map? Luton 24 5 minutes walk of Andale Shopping Centre Manchester 25 15 minutes walk of Andale Shopping Centre Manchester 26 10 minutes walk of Andale Shopping Centre Manchester 27 5 minutes walk of Andale Shopping Centre Manchester 28 5 minutes walk of Andale Shopping Centre Manchester 30 10 minutes walk of The Castle Norwich 30 5 minutes walk of The Gastle Norwich 31 5 minutes walk of The Gastle Norwich 32 6 minutes walk of The Gastle Norwich 33 10 minutes walk of The Market Square Norwich 34 5 minutes walk of The Gastle Nortingham 30 10 minutes walk of The Gastle Nortingham 30 10 minutes walk of The Gastle Nortingham 30 10 minutes walk of The Market Square Nortingham 30 10 minutes walk of The Market Square Nortingham 30 10 minutes walk of The Market Square Nortingham 31 5 minutes walk of The Market Square Nortingham 32 5 minutes walk of The Market Square Nortingham 34 5 minutes walk of The Market Square Nortingham 35 6 minutes walk of The Market Square Nortingham 36	Abordoon		
Blackpool 3 5 minutes walk of the Tower Bournemouth 4 5 minutes walk of Town Hall (Victoria Square) Bournemouth 5 5 minutes walk of Town Hall (Victoria Square) Bradford 6 5 minutes walk of City Hall Brighton 7 5 minutes walk of The Square Bristol 8 15 minutes walk of St Davids Centre Coventry 10 5 minutes walk of St Davids Centre Coventry 10 5 minutes walk of St Davids Centre Coventry 10 5 minutes walk of St Davids Centre Coventry 10 5 minutes walk of Market Place Derby 11 5 minutes walk of Market Place Doncaster 12 5 minutes walk of Market Place Doncaster 12 5 minutes walk of City Square Edinburgh 15 10 minutes walk of City Square Edinburgh 15 10 minutes walk of Princess Street Glasgow 16 10 minutes walk of Princess Street Huddersfield 17 5 minutes walk of Victoria Square Hull I 18 5 minutes walk of Victoria Square Devision 19 5 minutes walk of City Station 10 minutes walk of The Combill 10 minutes walk of The Castle 10			
Botton Botton Bournemouth Sometiments Bradford Bradford Brighton Sometiments Bristol Brighton Sometiments Bradford Sometiments Bristol Brighton Sometiments Bristol Sometiments Bristol Sometiments Sometiments Bristol Sometiments Someti			
Bournemouth 5 5 5 minutes walk of The Square Bradford 6 5 minutes walk of City Hall 7 5 minutes walk of The Clock Tower 8 Pristol 8 15 minutes walk of Broadmead 6 Cardiff 9 5 minutes walk of Broadgate 7 5 minutes walk of Broadgate 7 5 minutes walk of Broadgate 8 5 minutes walk of Broadgate 8 5 minutes walk of Broadgate 8 5 minutes walk of Broadgate 9 5 minutes walk of Broadgate 9 5 minutes walk of Broadgate 9 5 minutes walk of Churcill Precinct 9 1 5 minutes walk of Churcill Precinct 9 1 0 minutes walk of Marker Place 9 1 1 0 minutes walk of Warker Place 9 1 1 0 minutes walk of Warker Place 9 1 1 0 minutes walk of Warker Place 9 1 1 0 minutes walk of Churcill Precinct 9 1 1 0 minutes walk of Churcill Precinct 9 1 1 0 minutes walk of Churcill 9 1 0 1 0 minutes walk of Churcill 9 1 0 1 0 1 0 1 0 1 0 1 0 1 0 1 0 1 0 1		_	
Bradford 6 5 minutes walk of City Hall Brighton 7 5 minutes walk of The Clock Tower Bristol 8 15 minutes walk of Broadmead 9 5 minutes walk of St Davids Centre Coventry 10 5 minutes walk of St Davids Centre 10 5 minutes walk of St Davids Centre 10 5 minutes walk of Market Place 10 Doncaster 12 5 minutes walk of Market Place 10 Doncaster 12 5 minutes walk of Churcill Precinct 10 Dundee 14 5 minutes walk of Churcill Precinct 10 Dundee 14 5 minutes walk of Churcill Precinct 10 Dundee 14 5 minutes walk of Churcill Precinct 10 Dundee 14 5 minutes walk of Princess Street 10 minutes walk of Princess Street 10 minutes walk of Princess Street 10 minutes walk of Wictoria Square 10 minutes walk of Wictoria Square 10 minutes walk of Victoria Square 10 minutes walk of Victoria Square 10 minutes walk of Victoria Square 10 minutes walk of Clock Tower 10 minutes walk of The Comhill 10 minutes walk of Clock Tower 10 minutes walk of The Counter 10 minutes walk of The Counter 10 minutes walk of The Counter 10 minutes walk of The Castle 10 minutes walk of Amdale Shopping Centre 10 minutes walk of Clock Tower 10 minutes walk of Clock Tower 10 minutes walk of The Guide 10 minutes walk of Tower 10 minutes walk of Tower 10 minu			. ,
Brighton Bristol Brist			·
Bristol 8 15 minutes walk of Broadmead Cardiff 9 5 minutes walk of St Davids Centre Coventry 10 5 minutes walk of St Davids Centre Coventry 11 5 minutes walk of Broadgate 12 5 minutes walk of Broadgate 13 5 minutes walk of Market Place 14 5 minutes walk of the Law Courts 15 Dundey 13 5 minutes walk of Churcill Precinct 16 Dundee 14 5 minutes walk of Churcill Precinct 17 5 minutes walk of Churcill Precinct 18 18 19 10 minutes walk of City Square 19 10 minutes walk of Princess Street 19 10 minutes walk of Princess Street 19 10 minutes walk of Market Place 19 10 minutes walk of Mortoria Square 19 10 minutes walk of Victoria Square 19 10 minutes walk of Victoria Square 19 10 minutes walk of Clock Tower 10 minutes walk of Clock Tower 10 minutes walk of Clock Tower 10 minutes walk of The Town Hall (London) Area bounded by the M25 12 Within the area shown on this map? 11 Un minutes walk of Amdale Shopping Centre 19 10 minutes walk of Amdale Shopping Centre 19 10 minutes walk of Victoria Square 19 10 minutes walk of Market Square 10 minutes walk of Victoria Square 10 minutes walk of Amdale Shopping Centre 10 minutes walk of Amdale Shopping Centre 10 minutes walk of Amdale Shopping Centre 10 minutes walk of Victoria Square 10 minutes walk of Market Square 10 minutes walk of The Castle 10 minutes walk of The Gastle 10 minute			· · · · · · · · · · · · · · · · · · ·
Cardiff 9 5 minutes walk of St Davids Centre Coventry 10 5 minutes walk of Broadgate Derby 11 5 minutes walk of Broadgate Doncaster 12 5 minutes walk of the Law Courts Dudley 13 5 minutes walk of Churcill Precinct Dundee 14 5 minutes walk of Churcill Precinct Dundee 14 5 minutes walk of Churcill Precinct Dundee 14 5 minutes walk of Princess Street Glasgow 16 10 minutes walk of Princess Street Huddersfield 17 5 minutes walk of Market Place Hull 18 5 minutes walk of Market Place Hull 18 5 minutes walk of Market Place Hull 19 5 minutes walk of The Comhill Leeds 20 10 minutes walk of The Comhill Leeds 20 10 minutes walk of The Comhill Leeds 20 10 minutes walk of The Town Hall (London) Area bounded by the M25 23 Within the area shown on this map? Luton 24 5 minutes walk of Arndale Shopping Centre Manchester 25 15 minutes walk of Victoria Square Middlesborough 26 10 minutes walk of Victoria Square Morthampton 28 5 minutes walk of The Market Square Norwich 29 5 minutes walk of The Market Square Norwich 29 5 minutes walk of The Market Square Norwich 29 5 minutes walk of The Market Square Norwich 29 5 minutes walk of The Market Square Norwich 30 10 minutes walk of The Gastle Nottingham 30 10 minutes walk of The Market Square Peterborough 31 5 minutes walk of The Market Square Portsmouth 32 10 minutes walk of The Market Square Portsmouth 33 10 minutes walk of The Market Square Portsmouth 34 5 minutes walk of The Market Square Sheffield 36 10 minutes walk of The Market Square Portsmouth 37 5 minutes walk of The Market Square Sheffield 36 10 minutes walk of The Market Square Sheffield 36 10 minutes walk of The Market Square Portsmouth 37 5 minutes walk of The Market Square Portsmouth 38 10 minutes walk of The Market Square Portsmouth 39 5 minutes walk of The Market Square Portsmouth 30 10 minutes walk of The Market Square Portsmouth 31 10 minutes walk of The Market Square Portsmouth 32 10 minutes walk of The Market Square Portsmouth 33 10 minutes walk of The Market Square Portsmouth 34 5 minutes walk of Bar Gate Portsmouth			
Derby 11 5 minutes walk of Broadgate Derby 11 5 minutes walk of Market Place Doncaster 12 5 minutes walk of Market Place Dudley 13 5 minutes walk of Churcill Precinct Dudlee 14 5 minutes walk of Chyroll Precinct Dundee 14 5 minutes walk of City Square Edinburgh 15 10 minutes walk of Princess Street Glasgow 16 10 minutes walk of George Street Huddersfield 17 5 minutes walk of Market Place Hull 18 5 minutes walk of Victoria Square Ipswich 19 5 minutes walk of The Comhill Leeds 20 10 minutes walk of City Station Leicester 21 10 minutes walk of Clock Tower Liverpool 22 10 minutes walk of Clock Tower Liverpool 23 Within the area shown on this map? Luton 24 5 minutes walk of Amdale Shopping Centre Middlesborough 26 10 minutes walk of Victoria Square Middlesborough 27 5 minutes walk of Place Square Norwich 28 5 minutes walk of Fledon Square Shopping Centre Northampton 28 5 minutes walk of Fledon Square Shopping Centre Northampton 29 5 minutes walk of Old Market Square Norwich 29 5 minutes walk of Old Market Square Norwich 29 5 minutes walk of Old Market Square Norwich 29 5 minutes walk of The Market Square Norwich 31 0 minutes walk of Old Market Square Peterborough 31 5 minutes walk of The Gastle Nottingham 30 10 minutes walk of The Market Square Peterborough 31 5 minutes walk of The Market Square Peterborough 31 5 minutes walk of The Market Square Peterborough 31 5 minutes walk of The Market Square Peterborough 31 5 minutes walk of The Market Square Portsmouth 32 10 minutes walk of The Market Square Peterborough 31 5 minutes walk of The Market Square Portsmouth 32 10 minutes walk of The Market Square Peterborough 31 5 minutes walk of The Market Square Peterborough 31 5 minutes walk of The Market Square Portsmouth 32 10 minutes walk of The Barket Square Portsmouth 35 10 minutes walk of The Buser Square Portsmouth 36 5 minutes walk of The Buser Square Portsmouth 37 5 minutes walk of The Darade Portsmouth 38 10 minutes walk of The Darade Portsmouth 40 5 minutes walk of Hanley Town Hall Portsmouth 40 5 minutes walk of Ha		_	
Derby 11 5 minutes walk of Market Place Doncaster 12 5 minutes walk of Churcill Precinct Dundee 14 5 minutes walk of Churcill Precinct Dundee 14 5 minutes walk of Churcill Precinct Dundee 14 5 minutes walk of City Square Edinburgh 15 10 minutes walk of George Street Huddersfield 17 5 minutes walk of Market Place Hull 18 5 minutes walk of The Cornhill Leeds 20 10 minutes walk of City Station Leicester 21 10 minutes walk of Clock Tower Liverpool 22 10 minutes walk of The Town Hall (London) Area bounded by the M25 23 Within the area shown on this map? Luton 24 5 minutes walk of Amdale Shopping Centre Manchester 25 15 minutes walk of Albert Square Middlesborough 26 10 minutes walk of Flod Square Shopping Centre Northampton 28 5 minutes walk of The Market Square Norwich 29 5 minutes walk of The Castle Nottingham 30 10 minutes walk of The Castle Nottingham 30 10 minutes walk of Royal Parade Portsmouth 32 10 minutes walk of The Gald Hall Preston 34 5 minutes walk of The Gald Hall Preston 35 10 minutes walk of The Market Square Sheffield 36 10 minutes walk of The Market Square Sheffield 36 10 minutes walk of The Gald Hall Southampton 37 5 minutes walk of The Gald Hall Preston 39 5 minutes walk of The Gald Hall Southampton 30 10 minutes walk of The Gald Hall Preston 30 10 minutes walk of The Gald Hall Preston 31 10 minutes walk of The Gald Hall Preston 32 10 minutes walk of The Gald Hall Preston 33 10 minutes walk of The Gald Hall Preston 34 5 minutes walk of Broad Street Sheffield 36 10 minutes walk of The Market Square StokeOort-Tent 41 5 minutes walk of The Dragon Hotel Southend 42 5 minutes walk of The Dragon Hotel Southean 43 5 minutes walk of The Dragon Hotel Sounderland 42 5 minutes walk of Sandwell Shopping Centre West Bromwich 46 5 minutes walk of Sandwell Shopping Centre		-	
Doncaster 12 5 minutes walk of the Law Courts Dudley 13 5 minutes walk of City Square Edinburgh 15 10 minutes walk of City Square Edinburgh 15 10 minutes walk of Princess Street Glasgow 16 10 minutes walk of Princess Street Huddersfield 17 5 minutes walk of Market Place Hull 18 5 minutes walk of Victoria Square Ipswich 19 5 minutes walk of The Cornhill Leeds 20 10 minutes walk of City Station Leicester 21 10 minutes walk of Clock Tower Liverpool (22 10 minutes walk of The Town Hall (Luton 24 5 minutes walk of Arhadle Shopping Centre Manchester 25 15 minutes walk of Albert Square Middlesborough 26 10 minutes walk of Floton Square Shopping Centre Morthampton 28 5 minutes walk of The Castle Northampton 29 5 minutes walk of The Castle Northampton 29 5 minutes walk of The Castle Northampton 29 5 minutes walk of The Castle Northampton 20 10 minutes walk of The Market Square Peterborough 31 5 minutes walk of The Market Square Peterborough 31 5 minutes walk of The Market Square Peterborough 31 5 minutes walk of The Market Square Peterborough 31 5 minutes walk of Old Market Square Peterborough 31 5 minutes walk of The Gaild Hall Preston 34 5 minutes walk of The Market Square Peterborough 35 10 minutes walk of The Market Square Peterborough 36 10 minutes walk of The Market Square Peterborough 37 5 minutes walk of The Market Square Peterborough 38 10 minutes walk of The Market Square Peterborough 39 10 minutes walk of The Market Square Peterborough 39 5 minutes walk of The Market Square Peterborough 39 10 minutes walk of The Market Square Peterborough 39 5 minutes walk of The Market Square Peterborough 39 5 minutes walk of The Market Square Peterborough 39 5 minutes walk of The Market Square Peterborough 39 5 minutes walk of The Market Square Peterborough 39 5 minutes walk of The Market Square Peterborough 39 5 minutes walk of The Market Square Peterborough 39 5 minutes walk of The Market Square Peterborough 39 5 minutes walk of The Market Square Peterborough 39 5 minutes walk of The Market Square Peterborough 39 5 minute		_	3
Dudley 13 5 minutes walk of Churcill Precinct Dundee 14 5 minutes walk of City Square Edinburgh 15 10 minutes walk of Princess Street Glasgow 16 10 minutes walk of Princess Street Huddersfield 17 5 minutes walk of Market Place Hull 18 5 minutes walk of Market Place Hull 18 5 minutes walk of Victoria Square Ipswich 19 5 minutes walk of Clock Tower Liverpool 22 10 minutes walk of Clock Tower Liverpool 22 10 minutes walk of The Town Hall (London) Area bounded by the M25 23 Within the area shown on this map? Luton 24 5 minutes walk of Albert Square Middlesborough 26 10 minutes walk of Victoria Square Newcastle-Upon-Tyne 27 5 minutes walk of Fledon Square Shopping Centre Northampton 28 5 minutes walk of The Castle Norwich 29 5 minutes walk of The Castle Nottingham 30 10 minutes walk of Old Market Square Peterborough 31 5 minutes walk of Queensgate Shopping Centre Portsmouth 32 10 minutes walk of Royal Parade Portsmouth 33 10 minutes walk of The Market Square Reading 35 10 minutes walk of Broad Street Sheffield 36 10 minutes walk of The Market Square Reading 35 10 minutes walk of The Market Square Sheffield 36 10 minutes walk of The Market Square Sheffield 36 10 minutes walk of The Market Square Reading 35 10 minutes walk of The Market Square Southend 38 10 minutes walk of The Market Square Southend 38 10 minutes walk of The Market Square Stockport 40 5 minutes walk of The Market Square Stoke-On-Trent 41 5 minutes walk of The Dargon Hotel Sunderland 42 5 minutes walk of The Dragon Hotel Swindon 44 5 minutes walk of The Dragon Hotel West Bromwich 46 5 minutes walk of Spandwell Shopping Centre			
Dundée 14 5 minutes walk of City Square Edinburgh 15 10 minutes walk of Princess Street Glasgow 16 10 minutes walk of Princess Street Huddersfield 17 5 minutes walk of George Street Hull 18 5 minutes walk of Market Place Hull 18 5 minutes walk of The Cornhill Leeds 20 10 minutes walk of City Station Leicester 21 10 minutes walk of City Station Leicester 21 10 minutes walk of The Town Hall (London) Area bounded by the M25 23 Within the area shown on this map? Luton 24 5 minutes walk of Arndale Shopping Centre Manchester 25 15 minutes walk of Victoria Square Middlesborough 26 10 minutes walk of Victoria Square Norwich 29 5 minutes walk of Fled Square Norwich 29 5 minutes walk of The Castle Nottingham 30 10 minutes walk of Old Market Square Plymouth 32 10 minutes walk of Old Market Square Portsmouth 33 10 minutes walk of The Guild Hall Preston 34 5 minutes walk of The Market Square Sheffield 36 10 minutes walk of The Market Square Sheffield 36 10 minutes walk of The Market Square Sheffield 36 10 minutes walk of The Market Square Sheffield 36 10 minutes walk of The Market Square Sheffield 36 10 minutes walk of The Guild Hall Sundarnpton 37 5 minutes walk of The Market Square Sheffield 36 10 minutes walk of The Market Square Sheffield 36 10 minutes walk of The Guild Hall Stutes of The Market Square Sheffield 36 10 minutes walk of The Guild Hall Stutes of The Market Square Sheffield 36 10 minutes walk of The Guild Hall Stutes of The Market Square Sheffield 36 10 minutes walk of The Guild Hall Stutes of The Market Square Stockport 40 5 minutes walk of The Dragon Hotel Stoke-On-Trent 41 5 minutes walk of The Dragon Hotel Swansea 43 5 minutes walk of The Dragon Hotel West Bromwich 46 5 minutes walk of Sandwell Shopping Centre			
Edinburgh 15 10 minutes walk of Princess Street Glasgow 16 10 minutes walk of George Street Huddersfield 17 5 minutes walk of Market Place Hull 18 5 minutes walk of Market Place Hull 18 5 minutes walk of Victoria Square Ipswich 19 5 minutes walk of City Station Lededs 20 10 minutes walk of City Station Leicester 21 10 minutes walk of City Station Leicester 21 10 minutes walk of Clock Tower Liverpool 22 10 minutes walk of The Town Hall (London) Area bounded by the M25 23 Within the area shown on this map? Luton 24 5 minutes walk of Arndale Shopping Centre Manchester 25 15 minutes walk of Arndale Shopping Centre Middlesborough 26 10 minutes walk of Albert Square Mewcastle-Upon-Tyne 27 5 minutes walk of Eldon Square Shopping Centre Northampton 28 5 minutes walk of The Market Square Norwich 29 5 minutes walk of The Market Square Norwich 29 5 minutes walk of Old Market Square Peterborough 31 5 minutes walk of Old Market Square Portsmouth 33 10 minutes walk of The Gaild Hall Preston 34 5 minutes walk of The Market Square Reading 35 10 minutes walk of The Market Square Reading 35 10 minutes walk of The Market Square Sheffield 36 10 minutes walk of The Market Square Sheffield 36 10 minutes walk of The Market Square Sheffield 36 10 minutes walk of The Market Square Sheffield 36 10 minutes walk of The Market Square Sheffield 36 10 minutes walk of The Market Square Sheffield 36 10 minutes walk of The Market Square Sheffield 36 10 minutes walk of The Market Square Stockport 40 5 minutes walk of The Market Square Stockport 40 5 minutes walk of The Dargon Hall Sunderland 42 5 minutes walk of The Dragon Hotel Stoke-On-Trent 41 5 minutes walk of The Dragon Hotel Swindon 44 5 minutes walk of Sandwell Shopping Centre Walsall West Bromwich 46 5 minutes walk of Sandwell Shopping Centre		_	
Glasgow 16 10 minutes walk of George Street Huddersfield 17 5 minutes walk of Market Place Hull 18 5 minutes walk of Victoria Square Ipswich 19 5 minutes walk of The Cornhill Leeds 20 10 minutes walk of Clock Tower Liverpool 21 10 minutes walk of The Town Hall (London) Area bounded by the M25 23 Within the area shown on this map? Luton 24 5 minutes walk of Andale Shopping Centre Manchester 25 15 minutes walk of Albert Square Middlesborough 26 10 minutes walk of Victoria Square Middlesborough 27 5 minutes walk of Saquare Northampton 28 5 minutes walk of Floa Square Shopping Centre Northampton 29 5 minutes walk of The Market Square Norwich 29 5 minutes walk of The Castle Nottingham 30 10 minutes walk of Old Market Square Peterborough 31 5 minutes walk of Queensgate Shopping Centre Plymouth 32 10 minutes walk of The Guild Hall Preston 34 5 minutes walk of The Market Square Portsmouth 33 10 minutes walk of The Market Square Portsmouth 34 5 minutes walk of The Market Square Portsmouth 35 10 minutes walk of The Market Square Portsmouth 36 10 minutes walk of The Market Square Portsmouth 37 5 minutes walk of The Market Square Portsmouth 38 10 minutes walk of Broad Street Power			
Huddersfield Hull 18 5 minutes walk of Market Place Hull 18 5 minutes walk of Victoria Square Ipswich 19 5 minutes walk of The Comhill Leeds 20 10 minutes walk of City Station Leicester 21 10 minutes walk of City Station Leicester Liverpool (London) Area bounded by the M25 23 Within the area shown on this map? Luton 24 5 minutes walk of Arndale Shopping Centre Manchester Manchester 25 15 minutes walk of Albert Square Middlesborough 26 10 minutes walk of Eldon Square Shopping Centre Newcastle-Upon-Tyne 27 5 minutes walk of The Market Square Norwich 28 5 minutes walk of The Market Square Nottingham 30 10 minutes walk of Old Market Square Peterborough 31 5 minutes walk of Queensgate Shopping Centre Plymouth 32 10 minutes walk of Royal Parade Portsmouth 33 10 minutes walk of The Guild Hall Preston 34 5 minutes walk of The Guild Hall Preston 35 10 minutes walk of The Guild Hall Southampton 36 10 minutes walk of Town Hall Southampton 37 5 minutes walk of Bar Gate Southend 38 10 minutes walk of Borad Street Sthelens 39 5 minutes walk of Wictoria Square Stockport 40 5 minutes walk of Hanley Town Hall Sunderland 42 5 minutes walk of Hanley Town Hall Sunderland 42 5 minutes walk of The Bur Gentre Stoke-On-Trent 41 5 minutes walk of Hanley Town Hall Sunderland 42 5 minutes walk of The Dragon Hotel Swindon 44 5 minutes walk of Brunel Shopping Centre Walsall 45 10 minutes walk of Brunel Shopping Centre		_	
Hull 18 5 minutes walk of Victoria Square   Ipswirch 19 5 minutes walk of The Cornhill   Leeds 20 10 minutes walk of City Station   Leicester 21 10 minutes walk of City Station   Leicester 21 10 minutes walk of City Station   Leicester 21 10 minutes walk of The Town Hall   (London) Area bounded by the M25 23 Within the area shown on this map?   Luton 24 5 minutes walk of Arndale Shopping Centre   Manchester 25 15 minutes walk of Victoria Square   Middlesborough 26 10 minutes walk of Victoria Square   Newcastle-Upon- Tyne 27 5 minutes walk of Ibdon Square Shopping Centre   Northampton 28 5 minutes walk of The Market Square   Norwich 29 5 minutes walk of The Castle   Nottingham 30 10 minutes walk of Queensgate Shopping Centre   Plymouth 32 10 minutes walk of Queensgate Shopping Centre   Plymouth 32 10 minutes walk of The Guild Hall   Preston 34 5 minutes walk of The Guild Hall   Preston 34 5 minutes walk of The Guild Hall   Preston 35 10 minutes walk of Broad Street   Sheffield 36 10 minutes walk of Borad Street   Sheffield 36 10 minutes walk of Town Hall   Southampton 37 5 minutes walk of Town Hall   Southampton 38 10 minutes walk of Hanley Town Hall   Southampton 39 5 minutes walk of Hanley Town Hall   Southampton 40 5 minutes walk of Hanley Town Hall   Southend 38 10 minutes walk of Hanley Town Hall   Southerd 40 5 minutes walk of Hanley Town Hall   Southerd 41 5 minutes walk of Hanley Town Hall   Sunderland 42 5 minutes walk of The Dragon Hotel   Sticke-On-Trent 41 5 minutes walk of The Dragon Hotel   Swindon 44 5 minutes walk of Sandwell Shopping Centre   West Bromwich 46 5 minutes walk of Sandwell Shopping Centre	_	_	9
Ipswich195 minutes walk of The CornhillLeeds2010 minutes walk of City StationLeicester2110 minutes walk of Clock TowerLiverpool2210 minutes walk of The Town Hall(London) Area bounded by the M2523Within the area shown on this map?Luton245 minutes walk of Ardale Shopping CentreManchester2515 minutes walk of Albert SquareMiddlesborough2610 minutes walk of Eldon Square Shopping CentreNorwacastle-Upon- Tyne275 minutes walk of Eldon Square Shopping CentreNorwich285 minutes walk of The CastleNorwich295 minutes walk of The CastleNottingham3010 minutes walk of Queensgate Shopping CentrePeterborough315 minutes walk of Royal ParadePortsmouth3210 minutes walk of Royal ParadePortsmouth3310 minutes walk of The Guild HallPreston345 minutes walk of The Market SquareReading3510 minutes walk of The Market SquareSheffield3610 minutes walk of Broad StreetSheffield3610 minutes walk of Town HallSouthend375 minutes walk of Wictoria SquareStockport405 minutes walk of Victoria SquareStockport405 minutes walk of Hanley Town HallSunderland425 minutes walk of The Dragon HotelSwansea435 minutes walk of Brunel Shopping CentreWest Bromwich465 minutes walk of Sa			
Leeds 20 10 minutes walk of City Station Leicester 21 10 minutes walk of Clock Tower Liverpool 22 10 minutes walk of The Town Hall (London) Area bounded by the M25 23 Within the area shown on this map? Luton 24 5 minutes walk of Albert Square Manchester 25 15 minutes walk of Albert Square Middlesborough 26 10 minutes walk of Victoria Square Newcastle-Upon-Tyne 27 5 minutes walk of Eldon Square Shopping Centre Northampton 28 5 minutes walk of The Market Square Nottingham 30 10 minutes walk of Old Market Square Peterborough 31 5 minutes walk of Old Market Square Peterborough 31 5 minutes walk of Royal Parade Portsmouth 32 10 minutes walk of The Guild Hall Preston 34 5 minutes walk of The Market Square Reading 35 10 minutes walk of Broad Street Sheffield 36 10 minutes walk of Broad Street Sheffield 36 10 minutes walk of Bar Gate Southend 38 10 minutes walk of Victoria Square Stockport 40 5 minutes walk of Horle Darket Stoke-On-Trent 41 5 minutes walk of The Dargon Hotel West Bromwich 46 5 minutes walk of Spong Centre West Bromwich 46 5 minutes walk of Spong Centre		_	
Leicester Liverpool Liverp	1 -		
Liverpool (London) Area bounded by the M25 23 Within the area shown on this map? Luton 24 5 minutes walk of Arndale Shopping Centre Manchester 25 15 minutes walk of Albert Square Middlesborough 26 10 minutes walk of Eldon Square Shopping Centre Newcastle-Upon-Tyne 27 5 minutes walk of Eldon Square Shopping Centre Northampton 28 5 minutes walk of The Market Square Norwich 29 5 minutes walk of The Castle Nottingham 30 10 minutes walk of Old Market Square Peterborough 31 5 minutes walk of Queensgate Shopping Centre Plymouth 32 10 minutes walk of Royal Parade Portsmouth 33 10 minutes walk of The Guild Hall Preston 34 5 minutes walk of The Market Square Reading 35 10 minutes walk of The Market Square Sheffield 36 10 minutes walk of Broad Street Sheffield 36 10 minutes walk of Town Hall Southampton 37 5 minutes walk of Fora Gate Southend 38 10 minutes walk of Fora Gate St. Helens 39 5 minutes walk of Victoria Square Stockport 40 5 minutes walk of Hanley Town Hall Sunderland 42 5 minutes walk of Hanley Town Hall Sunderland 42 5 minutes walk of The Dragon Hotel Swansea 43 5 minutes walk of Brunel Shopping Centre Walsall 45 minutes walk of Sandwell Shopping Centre			•
(London) Area bounded by the M2523Within the area shown on this map?Luton245 minutes walk of Arndale Shopping CentreManchester2515 minutes walk of Albert SquareMiddlesborough2610 minutes walk of Victoria Square Shopping CentreNewcastle-Upon- Tyne275 minutes walk of Eldon Square Shopping CentreNorthampton285 minutes walk of The Market SquareNorwich295 minutes walk of Old Market SquareNottingham3010 minutes walk of Queensgate Shopping CentrePlymouth3210 minutes walk of Royal ParadePortsmouth3310 minutes walk of The Guild HallPreston345 minutes walk of The Market SquareReading3510 minutes walk of Broad StreetSheffield3610 minutes walk of Bar GateSouthampton375 minutes walk of Bar GateSouthend3810 minutes walk of Victoria SquareSt.Helens395 minutes walk of Victoria SquareStockport405 minutes walk of Hanley Town HallSunderland425 minutes walk of Entral StationSwansea435 minutes walk of Bronel Stopping CentreWalsall455 minutes walk of Sandwell Shopping CentreWest Bromwich465 minutes walk of Sandwell Shopping Centre			
Luton 24 5 minutes walk of Arndale Shopping Centre  Manchester 25 15 minutes walk of Albert Square  Middlesborough 26 10 minutes walk of Victoria Square  Newcastle-Upon- Tyne 27 5 minutes walk of Eldon Square Shopping Centre  Northampton 28 5 minutes walk of The Market Square  Norwich 29 5 minutes walk of Old Market Square  Nottingham 30 10 minutes walk of Old Market Square  Peterborough 31 5 minutes walk of Queensgate Shopping Centre  Plymouth 32 10 minutes walk of Royal Parade  Portsmouth 33 10 minutes walk of The Guild Hall  Preston 34 5 minutes walk of The Market Square  Reading 35 10 minutes walk of Broad Street  Sheffield 36 10 minutes walk of Broad Street  Sheffield 36 10 minutes walk of Bar Gate  Southampton 37 5 minutes walk of Oivic Centre  St. Helens 39 5 minutes walk of Victoria Square  Stockport 40 5 minutes walk of the Bus Centre  Stoke-On-Trent 41 5 minutes walk of Hanley Town Hall  Sunderland 42 5 minutes walk of Brunel Station  Swansea 43 5 minutes walk of Brunel Shopping Centre  West Bromwich 46 5 minutes walk of Civic Centre	-		
Manchester2515 minutes walk of Albert SquareMiddlesborough2610 minutes walk of Victoria SquareNewcastle-Upon- Tyne275 minutes walk of Eldon Square Shopping CentreNorthampton285 minutes walk of The Market SquareNorwich295 minutes walk of The CastleNottingham3010 minutes walk of Old Market SquarePeterborough315 minutes walk of Queensgate Shopping CentrePlymouth3210 minutes walk of Royal ParadePortsmouth3310 minutes walk of The Guild HallPreston345 minutes walk of The Market SquareReading3510 minutes walk of Broad StreetSheffield3610 minutes walk of Bar GateSouthampton375 minutes walk of Eldon SquareSt. Helens395 minutes walk of Victoria SquareSt. Helens395 minutes walk of the Bus CentreStoke-On-Trent415 minutes walk of Hanley Town HallSunderland425 minutes walk of Central StationSwansea435 minutes walk of Brunel Shopping CentreWalsall4510 minutes walk of Brunel Shopping CentreWest Bromwich465 minutes walk of Sandwell Shopping Centre	T	23	· · · · · · · · · · · · · · · · · · ·
Middlesborough Newcastle-Upon- Tyne Northampton 28 5 minutes walk of Fledon Square Shopping Centre Norwich Norwich 29 5 minutes walk of The Market Square Nottingham 30 10 minutes walk of Old Market Square Peterborough Peterborough 31 5 minutes walk of Queensgate Shopping Centre Plymouth 32 10 minutes walk of Royal Parade Portsmouth 33 10 minutes walk of The Guild Hall Preston 34 5 minutes walk of The Market Square Reading 35 10 minutes walk of Broad Street Sheffield 36 10 minutes walk of Town Hall Southampton 37 5 minutes walk of Bar Gate Southend 38 10 minutes walk of Victoria Square Stockport 40 5 minutes walk of Wictoria Square Stoke-On-Trent 41 5 minutes walk of Hanley Town Hall Sunderland 42 5 minutes walk of Central Station Swansea 43 5 minutes walk of Brunel Shopping Centre Walsall 45 10 minutes walk of Civic Centre	Luton	24	5 minutes walk of Arndale Shopping Centre
Newcastle-Upon- Tyne275 minutes walk of Eldon Square Shopping CentreNorthampton285 minutes walk of The Market SquareNorwich295 minutes walk of The CastleNottingham3010 minutes walk of Old Market SquarePeterborough315 minutes walk of Queensgate Shopping CentrePlymouth3210 minutes walk of Royal ParadePortsmouth3310 minutes walk of The Guild HallPreston345 minutes walk of Broad StreetSheffield3610 minutes walk of Broad StreetSheffield3610 minutes walk of Town HallSouthampton375 minutes walk of Bar GateSouthend3810 minutes walk of Civic CentreSt. Helens395 minutes walk of Victoria SquareStockport405 minutes walk of the Bus CentreStoke-On-Trent415 minutes walk of Hanley Town HallSunderland425 minutes walk of Central StationSwansea435 minutes walk of Brunel Shopping CentreWalsall4510 minutes walk of Brunel Shopping CentreWest Bromwich465 minutes walk of Sandwell Shopping Centre	Manchester	25	15 minutes walk of Albert Square
Northampton 28 5 minutes walk of The Market Square Norwich 29 5 minutes walk of Old Market Square Peterborough 31 5 minutes walk of Queensgate Shopping Centre Plymouth 32 10 minutes walk of Royal Parade Portsmouth 33 10 minutes walk of The Guild Hall Preston 34 5 minutes walk of The Market Square Reading 35 10 minutes walk of Broad Street Sheffield 36 10 minutes walk of Town Hall Southampton 37 5 minutes walk of Sar Gate Southend 38 10 minutes walk of Civic Centre St. Helens 39 5 minutes walk of Victoria Square Stockport 40 5 minutes walk of Hanley Town Hall Sunderland 42 5 minutes walk of Central Station Swansea 43 5 minutes walk of Brunel Shopping Centre Walsall 45 10 minutes walk of Civic Centre		26	·
Norwich 29 5 minutes walk of The Castle Nottingham 30 10 minutes walk of Old Market Square Peterborough 31 5 minutes walk of Queensgate Shopping Centre Plymouth 32 10 minutes walk of Royal Parade Portsmouth 33 10 minutes walk of The Guild Hall Preston 34 5 minutes walk of The Market Square Reading 35 10 minutes walk of Broad Street Sheffield 36 10 minutes walk of Town Hall Southampton 37 5 minutes walk of Bar Gate Southend 38 10 minutes walk of Civic Centre St.Helens 39 5 minutes walk of Victoria Square Stockport 40 5 minutes walk of the Bus Centre Stoke-On-Trent 41 5 minutes walk of Central Station Swansea 43 5 minutes walk of The Dragon Hotel Swindon 44 5 minutes walk of Brunel Shopping Centre Walsall 45 10 minutes walk of Civic Centre	Newcastle-Upon- Tyne	27	5 minutes walk of Eldon Square Shopping Centre
Nottingham  Peterborough  Peterborough  Potterborough  Portsmouth  Portsmouth  Preston  Reading  Southampton  Southend  St. Helens  St. Helens  Stockport  Stocke-On-Trent  Stoke-On-Trent  Stoke-On-Trent  Swansea  Swansea  Swansea  Swansea  West Bromwich  30  10 minutes walk of Old Market Square  Fominutes walk of Royal Parade  10 minutes walk of The Guild Hall  Preston  34  5 minutes walk of The Market Square  10 minutes walk of Broad Street  10 minutes walk of Town Hall  10 minutes walk of Town Hall  5 minutes walk of Civic Centre  10 minutes walk of Civic Centre  10 minutes walk of Victoria Square  10 minutes walk of Victoria Square  10 minutes walk of the Bus Centre  10 minutes walk of Hanley Town Hall  5 minutes walk of Central Station  5 minutes walk of The Dragon Hotel  5 minutes walk of Brunel Shopping Centre  West Bromwich  46  5 minutes walk of Sandwell Shopping Centre	Northampton	28	·
Peterborough 31 5 minutes walk of Queensgate Shopping Centre Plymouth 32 10 minutes walk of Royal Parade Portsmouth 33 10 minutes walk of The Guild Hall Preston 34 5 minutes walk of The Market Square Reading 35 10 minutes walk of Broad Street Sheffield 36 10 minutes walk of Town Hall Southampton 37 5 minutes walk of Bar Gate Southend 38 10 minutes walk of Civic Centre St. Helens 39 5 minutes walk of Victoria Square Stockport 40 5 minutes walk of the Bus Centre Stoke-On-Trent 41 5 minutes walk of Hanley Town Hall Sunderland 42 5 minutes walk of Central Station Swansea 43 5 minutes walk of The Dragon Hotel Swindon 44 5 minutes walk of Brunel Shopping Centre Walsall 45 10 minutes walk of Civic Centre West Bromwich 5 minutes walk of Sandwell Shopping Centre	Norwich	29	5 minutes walk of The Castle
Plymouth 32 10 minutes walk of Royal Parade Portsmouth 33 10 minutes walk of The Guild Hall Preston 34 5 minutes walk of The Market Square Reading 35 10 minutes walk of Broad Street Sheffield 36 10 minutes walk of Town Hall Southampton 37 5 minutes walk of Bar Gate Southend 38 10 minutes walk of Civic Centre St. Helens 39 5 minutes walk of Victoria Square Stockport 40 5 minutes walk of the Bus Centre Stoke-On-Trent 41 5 minutes walk of Hanley Town Hall Sunderland 42 5 minutes walk of Central Station Swansea 43 5 minutes walk of The Dragon Hotel Swindon 44 5 minutes walk of Brunel Shopping Centre Walsall 45 10 minutes walk of Sandwell Shopping Centre	Nottingham	30	10 minutes walk of Old Market Square
Portsmouth Preston 34 5 minutes walk of The Guild Hall Preston Reading 35 10 minutes walk of Broad Street Sheffield 36 10 minutes walk of Town Hall Southampton 37 5 minutes walk of Bar Gate Southend 38 10 minutes walk of Civic Centre St. Helens 39 5 minutes walk of Victoria Square Stockport 40 5 minutes walk of the Bus Centre Stoke-On-Trent 41 5 minutes walk of Hanley Town Hall Sunderland 42 5 minutes walk of Central Station Swansea 43 5 minutes walk of The Dragon Hotel Swindon 44 5 minutes walk of Brunel Shopping Centre Walsall 45 10 minutes walk of Civic Centre West Bromwich 46 5 minutes walk of Sandwell Shopping Centre	Peterborough	31	5 minutes walk of Queensgate Shopping Centre
Preston 34 5 minutes walk of The Market Square Reading 35 10 minutes walk of Broad Street Sheffield 36 10 minutes walk of Town Hall Southampton 37 5 minutes walk of Bar Gate Southend 38 10 minutes walk of Civic Centre St. Helens 39 5 minutes walk of Victoria Square Stockport 40 5 minutes walk of the Bus Centre Stoke-On-Trent 41 5 minutes walk of Hanley Town Hall Sunderland 42 5 minutes walk of Central Station Swansea 43 5 minutes walk of The Dragon Hotel Swindon 44 5 minutes walk of Brunel Shopping Centre Walsall 45 10 minutes walk of Sandwell Shopping Centre West Bromwich 5 minutes walk of Sandwell Shopping Centre	Plymouth	32	10 minutes walk of Royal Parade
Reading 35 10 minutes walk of Broad Street Sheffield 36 10 minutes walk of Town Hall Southampton 37 5 minutes walk of Bar Gate Southend 38 10 minutes walk of Civic Centre St.Helens 39 5 minutes walk of Victoria Square Stockport 40 5 minutes walk of the Bus Centre Stoke-On-Trent 41 5 minutes walk of Hanley Town Hall Sunderland 42 5 minutes walk of Central Station Swansea 43 5 minutes walk of The Dragon Hotel Swindon 44 5 minutes walk of Brunel Shopping Centre Walsall 45 10 minutes walk of Sandwell Shopping Centre	Portsmouth	33	10 minutes walk of The Guild Hall
Sheffield 36 10 minutes walk of Town Hall Southampton 37 5 minutes walk of Bar Gate Southend 38 10 minutes walk of Civic Centre St.Helens 39 5 minutes walk of Victoria Square Stockport 40 5 minutes walk of the Bus Centre Stoke-On-Trent 41 5 minutes walk of Hanley Town Hall Sunderland 42 5 minutes walk of Central Station Swansea 43 5 minutes walk of The Dragon Hotel Swindon 44 5 minutes walk of Brunel Shopping Centre Walsall 45 10 minutes walk of Sandwell Shopping Centre West Bromwich 5 minutes walk of Sandwell Shopping Centre	Preston	34	5 minutes walk of The Market Square
Southampton 37 5 minutes walk of Bar Gate Southend 38 10 minutes walk of Civic Centre St. Helens 39 5 minutes walk of Victoria Square Stockport 40 5 minutes walk of the Bus Centre Stoke-On-Trent 41 5 minutes walk of Hanley Town Hall Sunderland 42 5 minutes walk of Central Station Swansea 43 5 minutes walk of The Dragon Hotel Swindon 44 5 minutes walk of Brunel Shopping Centre Walsall 45 10 minutes walk of Centre West Bromwich 46 5 minutes walk of Sandwell Shopping Centre	Reading	35	10 minutes walk of Broad Street
Southend  38	Sheffield	36	10 minutes walk of Town Hall
St. Helens 39 5 minutes walk of Victoria Square Stockport 40 5 minutes walk of the Bus Centre Stoke-On-Trent 41 5 minutes walk of Hanley Town Hall Sunderland 42 5 minutes walk of Central Station Swansea 43 5 minutes walk of The Dragon Hotel Swindon 44 5 minutes walk of Brunel Shopping Centre Walsall 45 10 minutes walk of Civic Centre West Bromwich 46 5 minutes walk of Sandwell Shopping Centre	Southampton	37	5 minutes walk of Bar Gate
Stockport 40 5 minutes walk of the Bus Centre Stoke-On-Trent 41 5 minutes walk of Hanley Town Hall Sunderland 42 5 minutes walk of Central Station Swansea 43 5 minutes walk of The Dragon Hotel Swindon 44 5 minutes walk of Brunel Shopping Centre Walsall 45 10 minutes walk of Civic Centre West Bromwich 46 5 minutes walk of Sandwell Shopping Centre	Southend	38	10 minutes walk of Civic Centre
Stoke-On-Trent 41 5 minutes walk of Hanley Town Hall Sunderland 42 5 minutes walk of Central Station Swansea 43 5 minutes walk of The Dragon Hotel Swindon 44 5 minutes walk of Brunel Shopping Centre Walsall 45 10 minutes walk of Civic Centre West Bromwich 46 5 minutes walk of Sandwell Shopping Centre	St.Helens	39	5 minutes walk of Victoria Square
Sunderland 42 5 minutes walk of Central Station Swansea 43 5 minutes walk of The Dragon Hotel Swindon 44 5 minutes walk of Brunel Shopping Centre Walsall 45 10 minutes walk of Civic Centre West Bromwich 46 5 minutes walk of Sandwell Shopping Centre	Stockport	40	5 minutes walk of the Bus Centre
Sunderland 42 5 minutes walk of Central Station Swansea 43 5 minutes walk of The Dragon Hotel Swindon 44 5 minutes walk of Brunel Shopping Centre Walsall 45 10 minutes walk of Civic Centre West Bromwich 46 5 minutes walk of Sandwell Shopping Centre	Stoke-On-Trent	41	5 minutes walk of Hanley Town Hall
Swindon 44 5 minutes walk of Brunel Shopping Centre Walsall 45 10 minutes walk of Civic Centre West Bromwich 46 5 minutes walk of Sandwell Shopping Centre	Sunderland	42	
Swindon 44 5 minutes walk of Brunel Shopping Centre Walsall 45 10 minutes walk of Civic Centre West Bromwich 46 5 minutes walk of Sandwell Shopping Centre	Swansea	43	5 minutes walk of The Dragon Hotel
Walsall 45 10 minutes walk of Civic Centre West Bromwich 46 5 minutes walk of Sandwell Shopping Centre	Swindon	44	· ·
West Bromwich 46 5 minutes walk of Sandwell Shopping Centre	Walsall	45	•
	West Bromwich	46	5 minutes walk of Sandwell Shopping Centre
	Wigan	47	· · · ·

	WkUrbCd	WorkPI1
Wolverhampton	48	5 minutes walk of Princess Square
	WkUrbCd	WorkPl1
Other urban area (not listed)	49	
Not in an urban area	50	Is it within 5 minutes walk of the main shopping/business centre?

Appendix L. Logistic regression model for household participation

	В	S.E.	Wald	df	Sig.	Exp(B)
GOR:			34.5	11	<0.001	
North East	0	(b/l)	34.5	11	<0.001	
North West	0.245	0.108	5.1	1	0.024	1.277
Yorkshire & Humberside	-0.142	0.100	1.6	1	0.024	0.867
East Midlands	-0.172	0.112	0.4	1	0.548	0.932
West Midlands	0.027	0.112	0.4	1	0.807	1.028
Eastern	0.027	0.112	0.0	1	0.837	1.023
Inner London	-0.161	0.112	1.6	1	0.206	0.851
Outer London	-0.067	0.119	0.3	1	0.575	0.935
South East	-0.068	0.105	0.4	1	0.520	0.935
South West	-0.065	0.114	0.3	1	0.570	0.937
Wales	-0.003	0.130	0.0	1	0.983	0.997
Scotland	-0.171	0.110	2.4	1	0.119	0.843
Area type (p5):			00.0	_	0.004	
Metropolitan areas	0	(1- /1)	20.8	5	<0.001	
Urban (> 250k people)	0	(b/l)	2.7	4	0.000	1 121
Urban (25-250k people)	0.123	0.075	2.7	1 1	0.099	1.131
Urban (10-25k people)	0.049	0.064	0.6		0.444	1.050
Urban (3-10k people)	0.159	0.087	3.3	1	0.068	1.172
Rural (< 3k people)	0.173	0.093	3.5	1	0.062	1.189
rtarar (* okt poopro)	0.320	0.078	16.7	1	<0.001	1.377
ACORN group:			22.3	4	<0.001	
Wealthy Achievers	0	(b/l)				
Urban Prosperity	-0.351	0.076	21.2	1	< 0.001	0.704
Comfortably Off	-0.155	0.056	7.5	1	0.006	0.856
Moderate Means	-0.159	0.069	5.3	1	0.022	0.853
Hard-Pressed	-0.199	0.062	10.1	1	0.001	0.820
Month:			35.4	11	<0.001	
January	0	(b/l)				
February	0.141	0.102	1.9	1	0.164	1.152
March	0.054	0.102	0.3	1	0.592	1.056
April	0.200	0.091	4.9	1	0.027	1.222
May	0.213	0.090	5.6	1	0.018	1.237
June	0.481	0.093	26.6	1	< 0.001	1.617
July	0.148	0.089	2.8	1	0.097	1.159
August	0.253	0.090	7.9	1	0.005	1.287
September	0.157	0.089	3.1	1	0.078	1.170
October	0.300	0.091	10.9	1	<0.001	1.350
November	0.230	0.090	6.6	1	0.010	1.258
December	0.153	0.090	2.9	1	0.089	1.165
Intercept	0.618	0.121	25.9	1.000	<0.001	1.855

Appendix M. Calibration weighting control totals: interview sample

	Unwei respor		Sel & NR weights (Pre- calibration)		Post-cal	bration	Population estimates		
	n	%	n	%	n	%	n	%	
					,		u.		
Sex									
Male	9,631	48.2%	9,602	48.2%	9,855	49.1%	29,645,391	49.2%	
Female	10,357	51.8%	10,310	51.8%	10,203	50.9%	30,628,857	50.8%	
GOR									
North East	910	4.6%	897	4.5%	851	4.2%	2,548,048	4.2%	
North West	2,507	12.5%	2,311	11.6%	2,309	11.5%	6,928,903	11.5%	
Yorks And Humber	1,598	8.0%	1,637	8.2%	1,730	8.6%	5,194,346	8.6%	
East Midlands	1,461	7.3%	1,386	7.0%	1,479	7.4%	4,448,450	7.4%	
West Midlands	1,818	9.1%	1,781	8.9%	1,832	9.1%	5,517,615	9.2%	
East Of England	1,994	10.0%	1,932	9.7%	1,918	9.6%	5,756,874	9.6%	
London	2,649	13.3%	2,903	14.6%	2,686	13.4%	8,097,987	13.4%	
South East	2,757	13.8%	2,753	13.8%	2,811	14.0%	8,440,602	14.0%	
South West	1,672	8.4%	1,649	8.3%	1,722	8.6%	5,171,356	8.6%	
Wales	972	4.9%	912	4.6%	1,004	5.0%	3,014,418	5.0%	
Scotland	1,650	8.3%	1,751	8.8%	1,716	8.6%	5,155,650	8.6%	
Age by sex									
Males 0-4	651	3.3%	651	3.3%	648	3.2%	1,941,322	3.2%	
Males 5-10	704	3.5%	693	3.5%	698	3.5%	2,092,358	3.5%	
Males 11-16	757	3.8%	754	3.8%	733	3.7%	2,195,585	3.6%	
Males 17-20	501	2.5%	508	2.5%	499	2.5%	1,496,913	2.5%	
Males 21-29	966	4.8%	994	5.0%	1,198	6.0%	3,659,159	6.1%	
Males 30-39	1,137	5.7%	1,162	5.8%	1,319	6.6%	3,969,325	6.6%	
Males 40-49	1,345	6.7%	1,328	6.7%	1,466	7.3%	4,404,056	7.3%	
Males 50-59	1,263	6.3%	1,255	6.3%	1,230	6.1%	3,690,737	6.1%	
Males 60-64	659	3.3%	637	3.2%	600	3.0%	1,802,164	3.0%	
Males 65-69	529	2.6%	509	2.6%	479	2.4%	1,437,776	2.4%	
Males 70+	1,119	5.6%	1,112	5.6%	985	4.9%	2,955,997	4.9%	
Females 0-4	627	3.1%	633	3.2%	618	3.1%	1,851,342	3.1%	
Females 5-10	669	3.3%	663	3.3%	666	3.3%	1,997,496	3.3%	
Females 11-16	732	3.7%	722	3.6%	699	3.5%	2,096,564	3.5%	
Females 17-20	472	2.4%	468	2.4%	481	2.4%	1,445,754	2.4%	
Females 21-29	1,062	5.3%	1,081	5.4%	1,222	6.1%	3,680,374	6.1%	
Females 30-39	1,273	6.4%	1,286	6.5%	1,338	6.7%	4,016,929	6.7%	
Females 40-49	1,517	7.6%	1,507	7.6%	1,513	7.5%	4,540,181	7.5%	
Females 50-59	1,342	6.7%	1,328	6.7%	1,262	6.3%	3,786,573	6.3%	
Females 60-64	716	3.6%	696	3.5%	625	3.1%	1,875,514	3.1%	
Females 65-69	589	2.9%	575	2.9%	509	2.5%	1,527,476	2.5%	
Females 70+	1,358	6.8%	1,350	6.8%	1,269	6.3%	3,810,654	6.3%	
Total	19,988		19,912		20,057		60,274,249		

Appendix N. Logistic regression model for removing household that did not fully respond

Yorkshire & Humberside       -0.787       0.251       9.8       1       0.002         East Midlands       -0.448       0.265       2.8       1       0.092         West Midlands       -0.175       0.266       0.4       1       0.511         Eastern       -0.171       0.263       0.4       1       0.516         Inner London       -0.342       0.290       1.4       1       0.239         Outer London       -0.663       0.262       6.4       1       0.011         South East       -0.508       0.246       4.3       1       0.039         South West       -0.606       0.253       5.7       1       0.017         Wales       -0.386       0.287       1.8       1       0.178	0.716 0.455 0.639 0.840 0.843 0.711 0.515 0.602 0.546 0.680 0.595
North East	0.455 0.639 0.840 0.843 0.711 0.515 0.602 0.546 0.680
North West Yorkshire & Humberside Fast Midlands West Midlands Voust Midlands Vous	0.455 0.639 0.840 0.843 0.711 0.515 0.602 0.546 0.680
Yorkshire & Humberside  -0.787	0.455 0.639 0.840 0.843 0.711 0.515 0.602 0.546 0.680
East Midlands	0.639 0.840 0.843 0.711 0.515 0.602 0.546 0.680
West Midlands -0.175	0.840 0.843 0.711 0.515 0.602 0.546 0.680
Eastern	0.843 0.711 0.515 0.602 0.546 0.680
Inner London	0.711 0.515 0.602 0.546 0.680
Outer London	0.515 0.602 0.546 0.680
South East	0.602 0.546 0.680
South West	0.546 0.680
Wales -0.386 0.287 1.8 1 0.178 Scotland -0.519 0.257 4.1 1 0.043  Tenure: 4.2 1 0.039 Not owner occupier 0 (b/l)	0.680
Scotland -0.519 0.257 4.1 1 0.043  Tenure: 4.2 1 0.039  Not owner occupier 0 (b/l)	
Tenure: 4.2 1 0.039 Not owner occupier 0 (b/l)	0.595
Not owner occupier 0 (b/l)	
(5/1)	
Owner occupier 0.197 0.096 4.2 1 0.039	
	1.218
Number of adults: 28.7 3 <0.001	
One 0 (b/l)	
	0.547
<del>-</del>	0.360
I=	0.293
Number of children: 0.8 3 0.839	
None 0 (b/l)	
0.5	0.939
<del>-</del>	0.955
<del>-</del>	0.839
Any married couples: 25.8 1 <0.001	
No 0 (b/l)	
Yes 0.688 0.135 25.8 1 <0.001	1.989
Any cohabiting couples: 7.8 1 0.005	
No 0 (b/l)	
Yes 0.434 0.156 7.8 1 0.005	1.543
How frequent buses from nearest stop: 14.2 2 <0.001	
Infrequent 0 (b/l)	
One per hour 0.399 0.141 8.0 1 0.005	
Frequent 0.412 0.112 13.5 1 <0.001	1.490

	В	S.E.	Wald	df	Sig.	Exp(B)
How frequent trains from nearest station:			0.7	4	0.440	
Not frequent services all day	0	(b/l)	0.7	1	0.410	
Frequent services all day	0.098	0.120	0.7	1	0.410	1.104
. Toquotik oo: Tiooo alii aay	0.096	0.120	0.7	1	0.410	1.104
Regular use of vehicle:			0.1	1	0.714	
No	0	(b/l)				
Yes	0.041	0.112	0.1	1	0.714	1.042
Month:			19.8	11	0.049	
January	0	(b/l)		• •	0.0.0	
February	-0.036	0.241	0.0	1	0.881	0.964
March	-0.567	0.219	6.7	1	0.010	0.567
April	-0.335	0.204	2.7	1	0.100	0.715
May	-0.174	0.207	0.7	1	0.402	0.840
June	-0.325	0.201	2.6	1	0.106	0.722
July	-0.358	0.202	3.1	1	0.076	0.699
August	-0.415	0.200	4.3	1	0.038	0.660
September	0.045	0.218	0.0	1	0.838	1.046
October	-0.120	0.208	0.3	1	0.564	0.887
November	-0.444	0.199	5.0	1	0.026	0.641
December	-0.430	0.200	4.6	1	0.032	0.651
Age of youngest household member:			9.3	8	0.314	
16 to 18	0	(b/l)				
19 to 25	-0.024	0.154	0.0	1	0.878	0.977
26 to 30	0.054	0.190	0.1	1	0.777	1.055
31 to 40	0.161	0.183	0.8	1	0.379	1.175
41 to 50	0.282	0.200	2.0	1	0.159	1.325
51 to 60	0.438	0.223	3.9	1	0.050	1.550
61 to 70	0.363	0.221	2.7	1	0.100	1.437
71 to 80	0.225	0.233	0.9	1	0.335	1.252
Older than 80	0.548	0.291	3.5	1	0.060	1.730
Ethnic groups of household members:			2.6	1	0.110	
All white	0	(b/l)				
One or more not white	-0.184	0.115	2.6	1	0.110	0.832
Intercept	2.529	0.347	53.0	1	<0.001	12.545

Appendix O. Calibration weighting control totals: fully responding sample

ſ	Unweighted respondents		weight	Sel & NR weights (Pre- calibration)		Post-calibration		Population estimates	
	n	%	n	%	n	%	n	%	
Sex									
Male	8,718	48.2%	8,802	48.3%	9,009	49.1%	29,645,391	49.2%	
Female	9,351	51.8%	9,410	51.7%	9,331	50.9%	30,628,857	50.8%	
	-,		-, -		.,		,,		
GOR									
North east	841	4.7%	812	4.5%	777	4.2%	2,548,048	4.2%	
North west	2,291	12.7%	2,120	11.6%	2,112	11.5%	6,928,903	11.5%	
Yorks and humber	1,390	7.7%	1,513	8.3%	1,582	8.6%	5,194,346	8.6%	
East midlands	1,325	7.3%	1,266	7.0%	1,353	7.4%	4,448,450	7.4%	
West midlands	1,679	9.3%	1,630	9.0%	1,678	9.1%	5,517,615	9.2%	
East of England	1,846	10.2%	1,762	9.7%	1,755	9.6%	5,756,874	9.6%	
London	2,362	13.1%	2,684	14.7%	2,451	13.4%	8,097,987	13.4%	
South east	2,484	13.7%	2,513	13.8%	2,570	14.0%	8,440,602	14.0%	
South west	1,512	8.4%	1,522	8.4%	1,572	8.6%	5,171,356	8.6%	
Wales	877	4.9%	823	4.5%	919	5.0%	3,014,418	5.0%	
Scotland	1,462	8.1%	1,567	8.6%	1,571	8.6%	5,155,650	8.6%	
Age by sex									
Males 0-4	588	3.3%	592	3.2%	592	3.2%	1,941,322	3.2%	
Males 5-10	654	3.6%	649	3.6%	639	3.5%	2,092,358	3.5%	
Males 11-16	676	3.7%	692	3.8%	670	3.7%	2,195,585	3.6%	
Males 17-20	422	2.3%	462	2.5%	456	2.5%	1,496,913	2.5%	
Males 21-29	836	4.6%	918	5.0%	1,090	5.9%	3,659,159	6.1%	
Males 30-39	1,024	5.7%	1,062	5.8%	1,206	6.6%	3,969,325	6.6%	
Males 40-49	1,024	6.7%	1,211	6.6%	1,341	7.3%	4,404,056	7.3%	
Males 50-59	1,152	6.4%	1,152	6.3%	1,125	6.1%	3,690,737	6.1%	
Males 60-64	612	3.4%	584	3.2%	549	3.0%	1,802,164	3.0%	
Males 65-69	493	2.7%	464	2.5%	438	2.4%	1,437,776	2.4%	
Males 70+	1,044	5.8%	1,016	5.6%	901	4.9%	2,955,997	4.9%	
Females 0-4	562	3.1%	575	3.2%	565	3.1%	1,851,342	3.1%	
Females 5-10	603	3.3%	603	3.3%	609	3.3%	1,997,496	3.3%	
Females 11-16	650	3.6%	661	3.6%	639	3.5%	2,096,564	3.5%	
Females 17-20	397	2.2%	422	2.3%	439	2.4%	1,445,754	2.4%	
Females 21-29	922	5.1%	979	5.4%	1,117	6.1%	3,680,374	6.1%	
Females 30-39	1,150	6.4%	1,173	6.4%	1,224	6.7%	4,016,929	6.7%	
Females 40-49	1,373	7.6%	1,391	7.6%	1,384	7.5%	4,540,181	7.5%	
Females 50-59	1,219	6.7%	1,215	6.7%	1,154	6.3%	3,786,573	6.3%	
Females 60-64	655	3.6%	628	3.4%	572	3.1%	1,875,514	3.1%	
Females 65-69	551	3.0%	527	2.9%	466	2.5%	1,527,476	2.5%	
Females 70+	1,269	7.0%	1,236	6.8%	1,161	6.3%	3,810,654	6.3%	

	Unweighted		Sel & NR weights		Post-cal	ibration	Population		
	respondents			(Pre-calibration)				estimates	
-	n ·	%	'n	%	n	%	n	%	
Drivers licence									
Full	10,503	58.1%	10,393	57.1%	10,557	57.6%	34,684,851	57.5%	
None	4,021	22.3%	4,252	23.3%	4,253	23.2%	14,021,484	23.3%	
Not applicable	3,545	19.6%	3,568	19.6%	3,530	19.2%	11,567,914	19.2%	
Oissula a dult 40 04 ma									
Single adult 16-64, no children Single adult 65+, no	1,152	6.4%	1,191	6.5%	1,221	6.7%	4,005,706	6.6%	
children	1,059	5.9%	1,024	5.6%	973	5.3%	3,193,799	5.3%	
Single parent household 2 adults HOH 16-64, no	1,018	5.6%	1,022	5.6%	937	5.1%	3,069,526	5.1%	
children 2 adults HOH 65+, no	3,204	17.7%	3,124	17.2%	3,232	17.6%	10,606,609	17.6%	
children	2,176	12.0%	2,091	11.5%	1,866	10.2%	6,121,640	10.2%	
2 adults plus children	4,965	27.5%	4,912	27.0%	5,054	27.6%	16,577,109	27.5%	
3+ adults	4,495	24.9%	4,849	26.6%	5,055	27.6%	16,699,861	27.7%	
Number of vehicles in hhld									
None	3,302	18.3%	3,536	19.4%	3,490	19.0%	11523009	19.1%	
1	7,057	39.1%	7,084	38.9%	6,942	37.9%	22787119	37.8%	
2	5,891	32.6%	5,772	31.7%	5,903	32.2%	19379414	32.2%	
3+	1,819	10.1%	1,821	10.0%	2,004	10.9%	6584707	10.9%	
Urban/rural indicator (P5)									
Met areas	5,474	30.3%	5,840	32.1%	5,634	30.7%	18,557,507	30.8%	
> 250k	2,358	13.0%	2,329	12.8%	2,447	13.3%	8,059,287	13.4%	
25-250k	4,578	25.3%	4,612	25.3%	4,714	25.7%	15,472,096	25.7%	
10-25k	1,557	8.6%	1,610	8.8%	1,640	8.9%	5,379,311	8.9%	
3-10k	1,211	6.7%	1,147	6.3%	1,182	6.4%	3,878,718	6.4%	
< 3k	2891	16.0%	2674	14.7%	2722	14.8%	8,927,330	14.8%	
Total	18,069		18,213		18,339		60,274,249		