

# South West: lower tier local authority watchlist – epidemiological charts

Produced 14 December 2020

#### **NOTES**

- This data is provided by Public Health England for the purpose of monitoring and supporting the management of Covid-19 infections in Local Authorities.
- The reports are produced using 2019 ONS population data
- If you would like to know the weekly trend for the case rate charts and persons tested chart please see Lower-tier local authority watchlist.

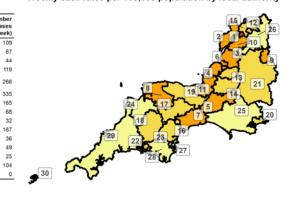
# Weekly case rate per 100,000 population by local authority: 03 Dec to 09 Dec 2020

82.9 81.4 78.9 76.7 67.3

63.0 50.7 46.9 44.1 40.1 36.0 28.7 18.3

South West
COVID-19 cases: 03 Dec to 09 Dec 2020
Weekly case rates per 100,000 population by local authority

Rank	Local Authority	Case Rate (per 100,000)	Number of cases (1 week)		Local Authority
- 1	Gloucester	208.3	269	16	
2	Forest of Dean	163.6	142	17	Mid Devon
3	South Gloucestershire	148.0	422	18	
4	North Somerset	122.8	264	19	Somerset West and Taunto
5	South Somerset	121.2	204	20	Bournemouth, Christchurch and Poole
6	Bristol, City of	120.0	556	21	Wiltshire
7	East Devon	110.1	161	22	Plymouth
8	North Devon	109.1	106	23	Teignbridge
9	Swindon	108.5	241	24	Torridge
10	Stroud	108.4	130	25	
11	Sedgemoor	105.5	130	26	
12	Cheltenham	98.0	114	27	Torbay
13	Bath and North East Somerset	95.2	184	28	South Hams
14	Mendip	87.4	101	29	Cornwall
15	Tewkesbury	86.3	82	30	Isles of Scilly

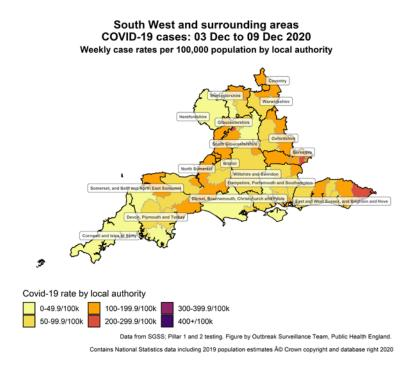




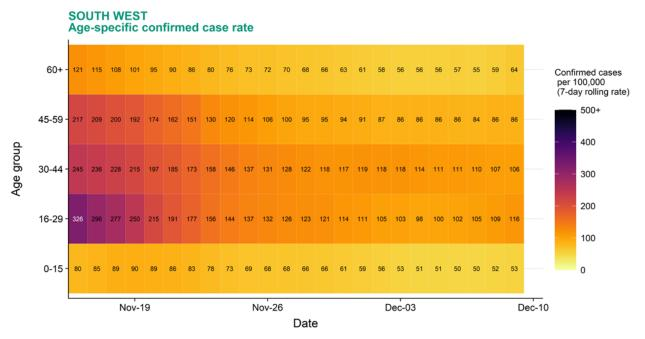
Data from SGSS; Pillar 1 and 2 testing, Figure by Outbreak Surveillance Team, Public Health England.

Contains National Statistics data including 2019 population estimates Ål® Crown copyright and database right 2020

# Extended weekly case rate per 100,000 population by local authority: 03 Dec to 09 Dec 2020



#### Age-stratified heatmap of weekly case rate for South West : 16 Nov to 09 Dec 2020



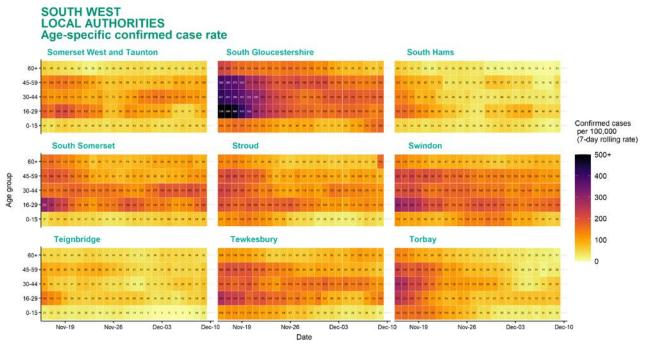
Source: Case data from SGSS. Produced by Outbreak Surveillance Team, PHE Contains National Statistics data © Crown copyright and database right 2020



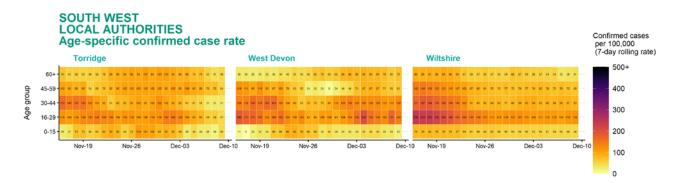
Source: Case data from SGSS. Produced by Outbreak Surveillance Team, PHE Contains National Statistics data Å© Crown copyright and database right 2020



Source: Case data from SGSS. Produced by Outbreak Surveillance Team, PHE Contains National Statistics data Å© Crown copyright and database right 2020



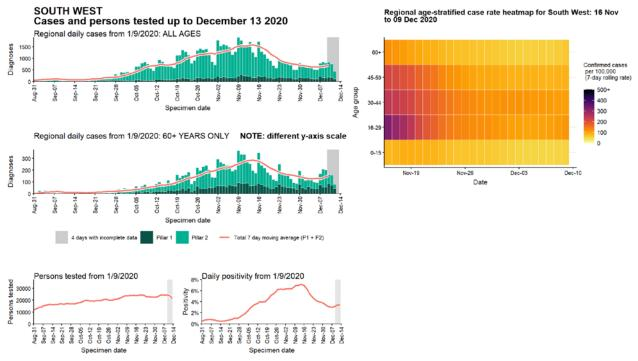
Source: Case data from SGSS. Produced by Outbreak Surveillance Team, PHE Contains National Statistics data Å© Crown copyright and database right 2020



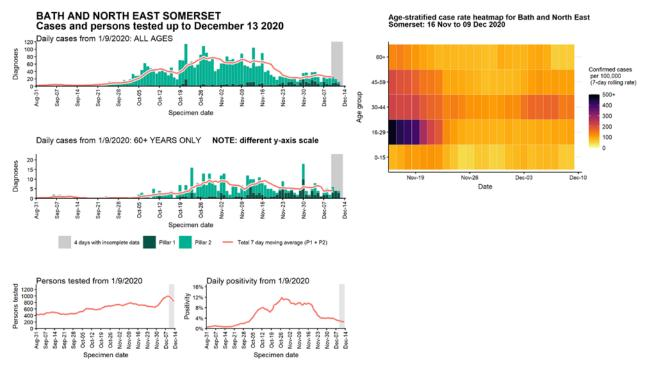
Date

Source: Case data from SGSS. Produced by Outbreak Surveillance Team, PHE
Contains National Statistics data Å© Crown copyright and database right 2020

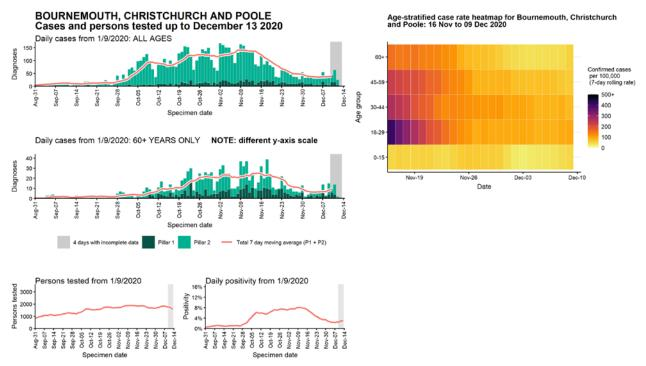
# Regional case numbers, testing numbers and positivity, South West: 01 Sep to 13 Dec 2020



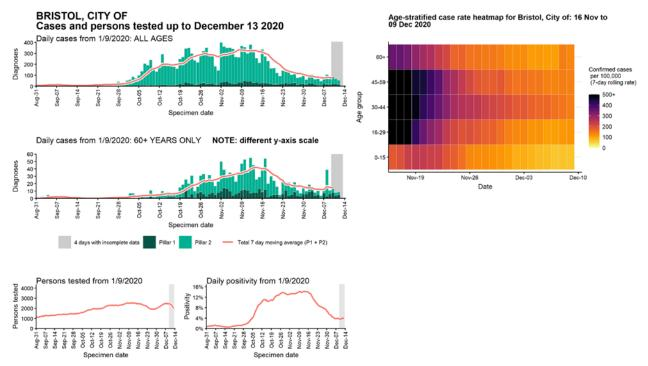
# Case numbers, testing numbers and positivity, Bath and North East Somerset: 01 Sep to 13 Dec 2020



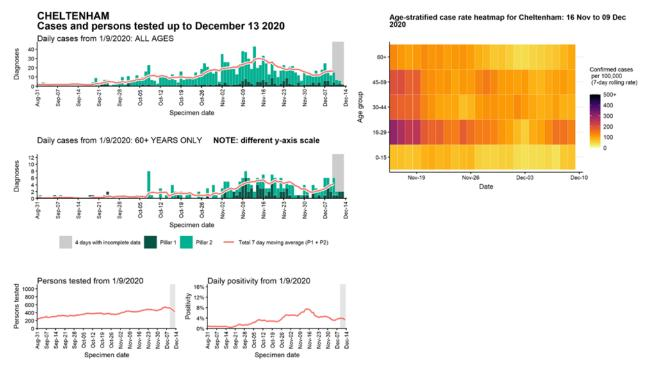
# Case numbers, testing numbers and positivity, Bournemouth, Christchurch and Poole : 01 Sep to 13 Dec 2020



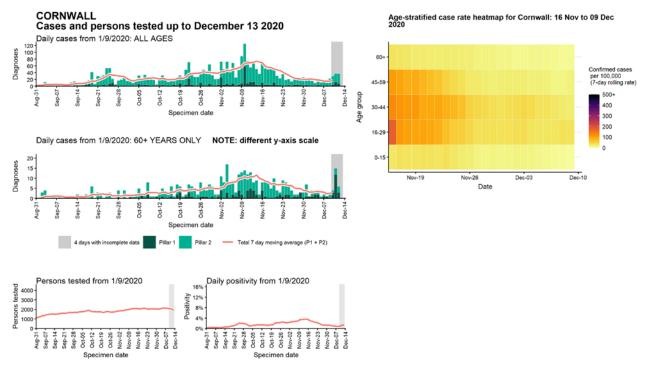
# Case numbers, testing numbers and positivity, Bristol, City of : 01 Sep to 13 Dec 2020



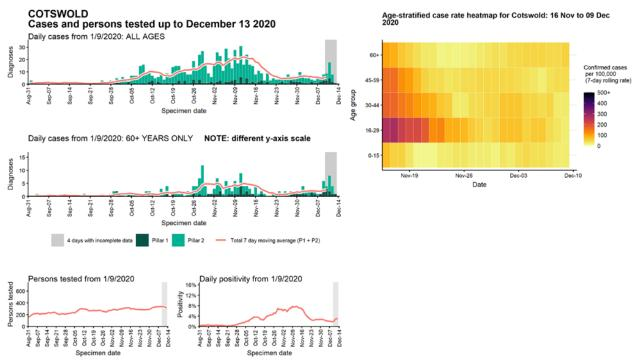
## Case numbers, testing numbers and positivity, Cheltenham : 01 Sep to 13 Dec 2020



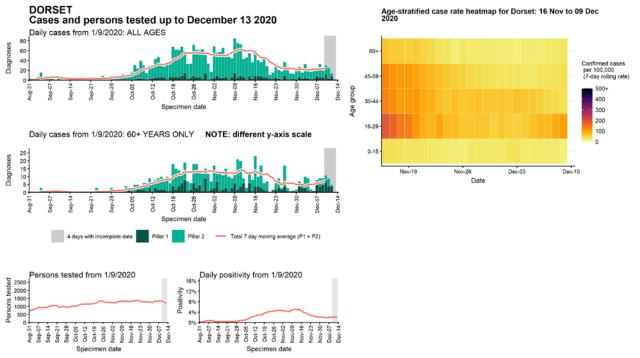
#### Case numbers, testing numbers and positivity, Cornwall : 01 Sep to 13 Dec 2020



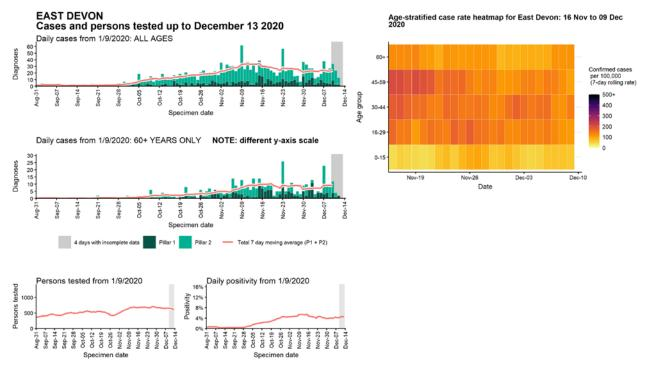
## Case numbers, testing numbers and positivity, Cotswold : 01 Sep to 13 Dec 2020



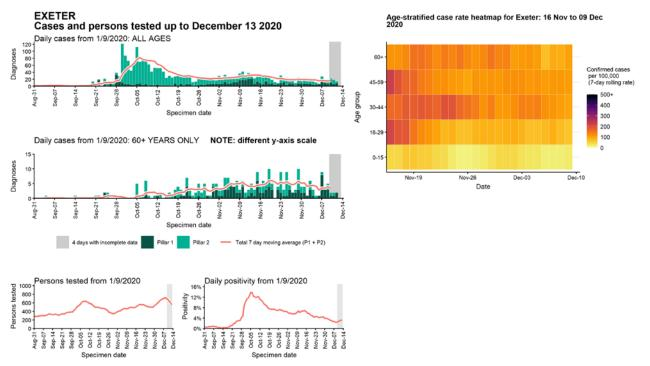
#### Case numbers, testing numbers and positivity, Dorset: 01 Sep to 13 Dec 2020



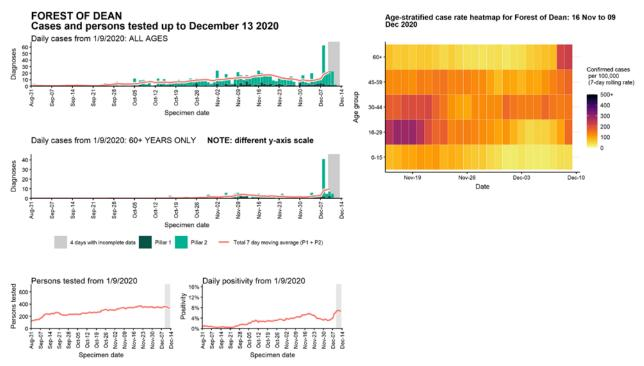
## Case numbers, testing numbers and positivity, East Devon : 01 Sep to 13 Dec 2020



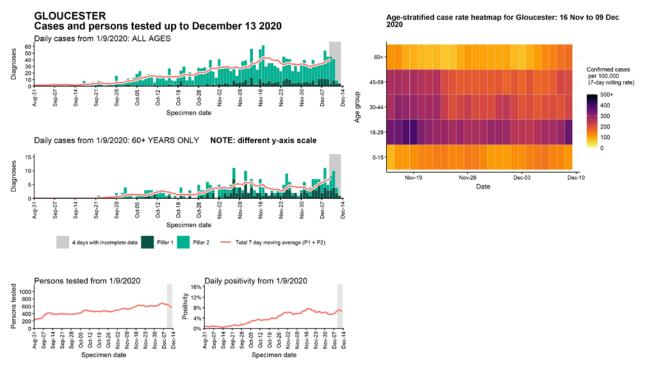
#### Case numbers, testing numbers and positivity, Exeter: 01 Sep to 13 Dec 2020



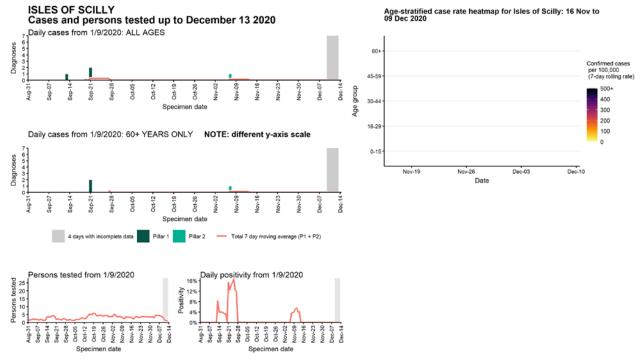
# Case numbers, testing numbers and positivity, Forest of Dean : 01 Sep to 13 Dec 2020



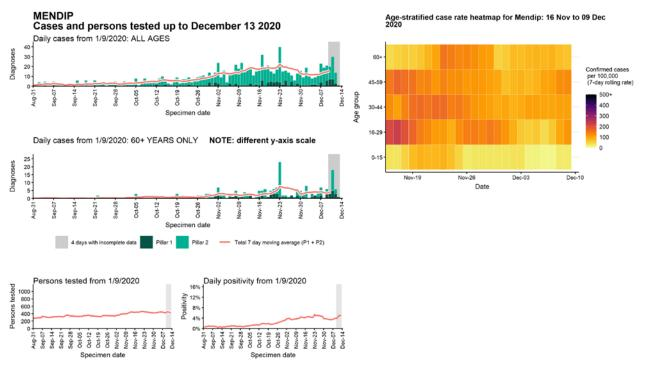
# Case numbers, testing numbers and positivity, Gloucester : 01 Sep to 13 Dec 2020



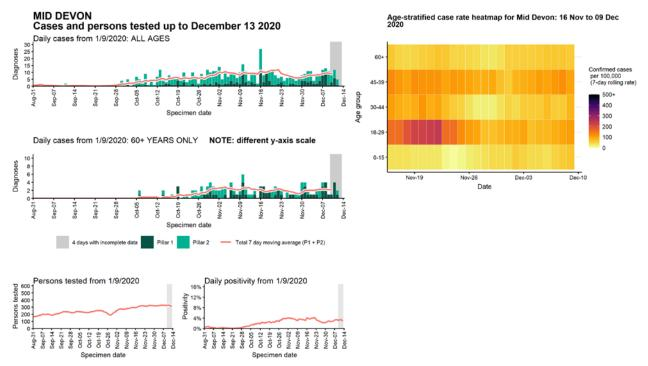
# Case numbers, testing numbers and positivity, Isles of Scilly : 01 Sep to 13 Dec 2020



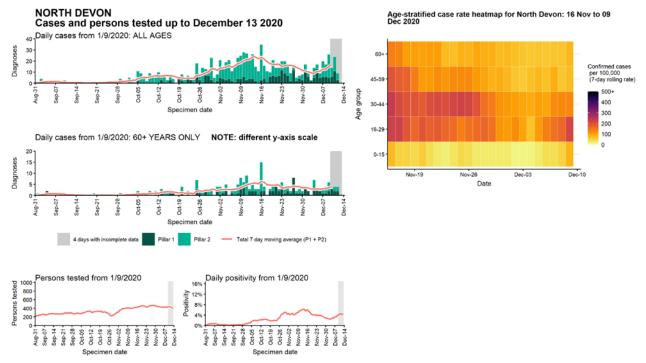
## Case numbers, testing numbers and positivity, Mendip: 01 Sep to 13 Dec 2020



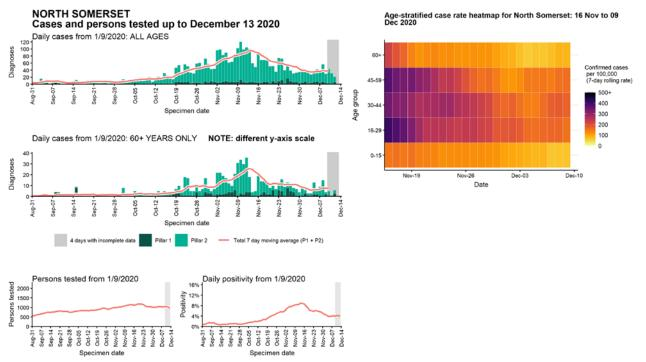
#### Case numbers, testing numbers and positivity, Mid Devon : 01 Sep to 13 Dec 2020



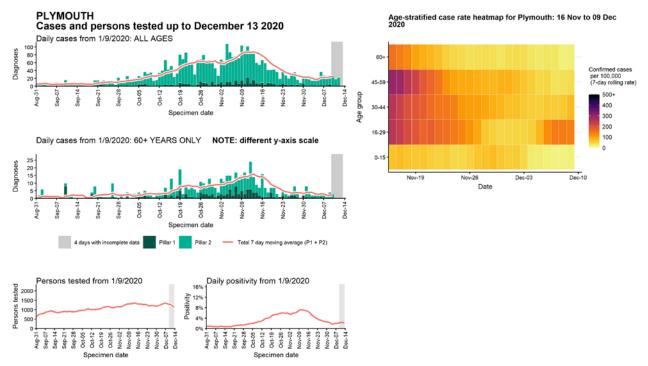
#### Case numbers, testing numbers and positivity, North Devon : 01 Sep to 13 Dec 2020



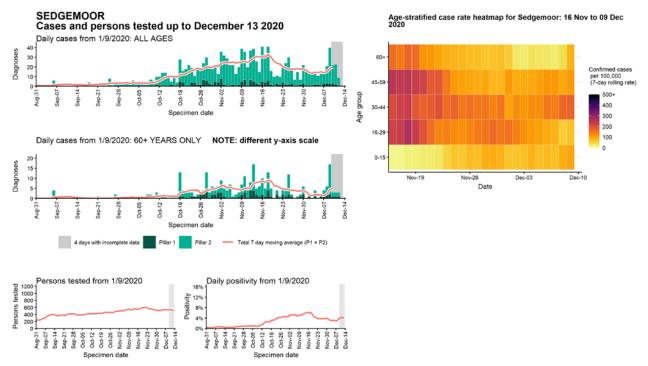
# Case numbers, testing numbers and positivity, North Somerset : 01 Sep to 13 Dec 2020



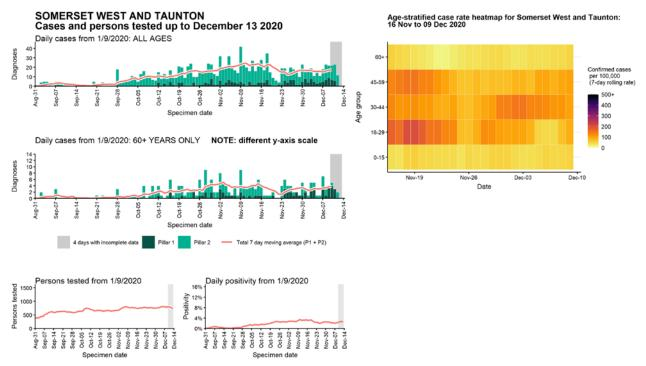
# Case numbers, testing numbers and positivity, Plymouth : 01 Sep to 13 Dec 2020



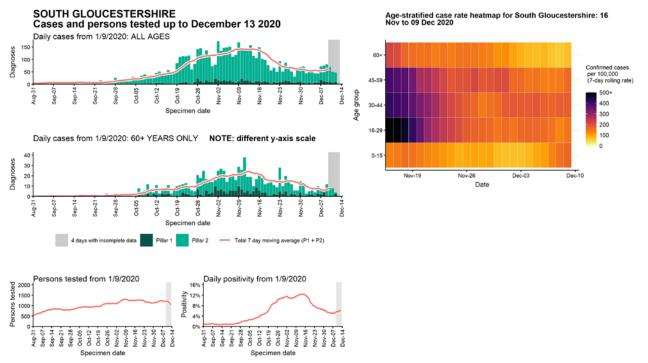
# Case numbers, testing numbers and positivity, Sedgemoor : 01 Sep to 13 Dec 2020



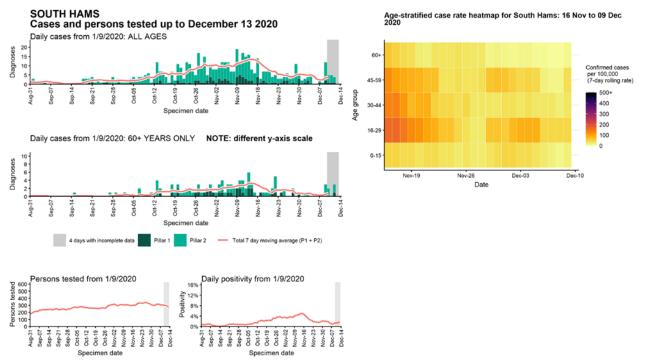
# Case numbers, testing numbers and positivity, Somerset West and Taunton: 01 Sep to 13 Dec 2020



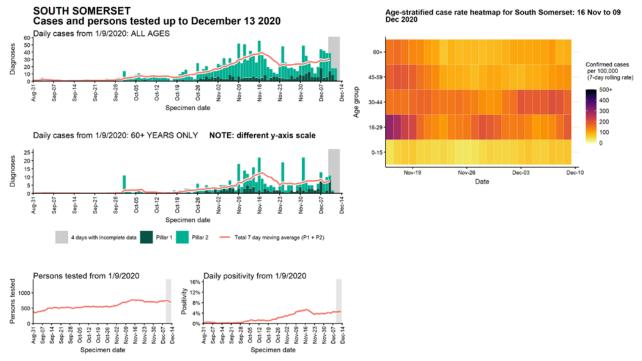
# Case numbers, testing numbers and positivity, South Gloucestershire : 01 Sep to 13 Dec 2020



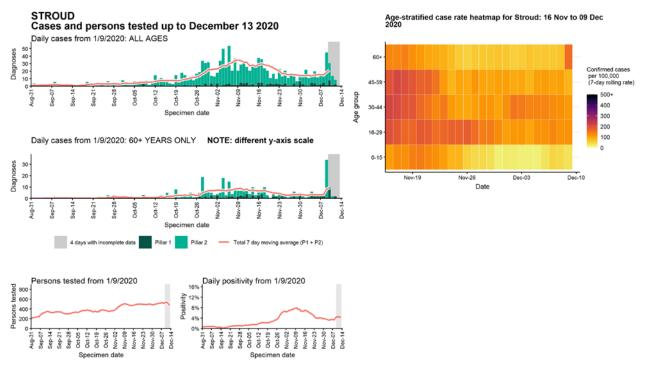
## Case numbers, testing numbers and positivity, South Hams: 01 Sep to 13 Dec 2020



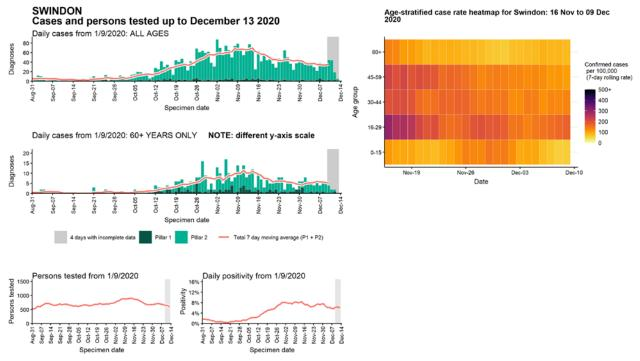
# Case numbers, testing numbers and positivity, South Somerset : 01 Sep to 13 Dec 2020



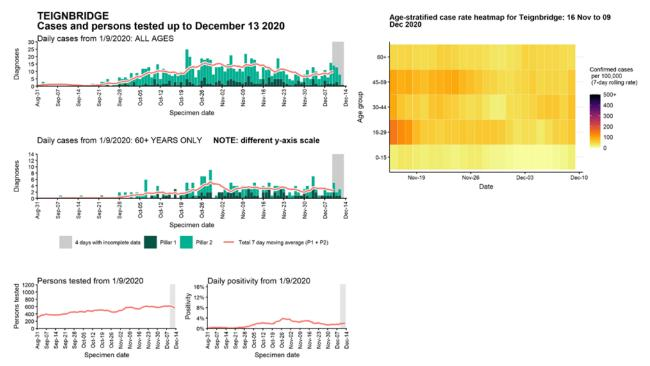
## Case numbers, testing numbers and positivity, Stroud : 01 Sep to 13 Dec 2020



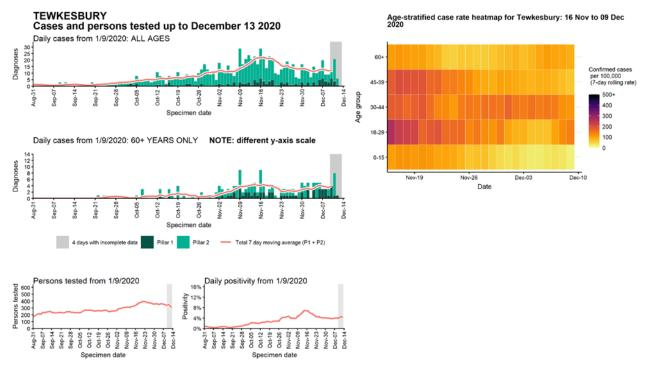
# Case numbers, testing numbers and positivity, Swindon : 01 Sep to 13 Dec 2020



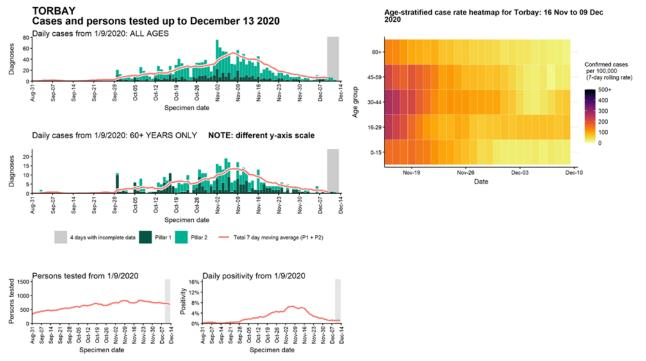
# Case numbers, testing numbers and positivity, Teignbridge: 01 Sep to 13 Dec 2020



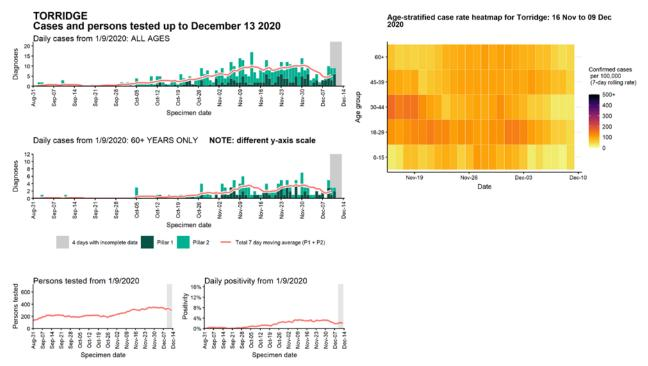
## Case numbers, testing numbers and positivity, Tewkesbury : 01 Sep to 13 Dec 2020



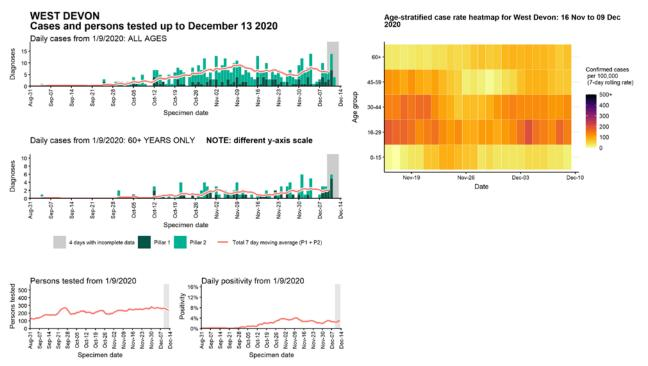
## Case numbers, testing numbers and positivity, Torbay : 01 Sep to 13 Dec 2020



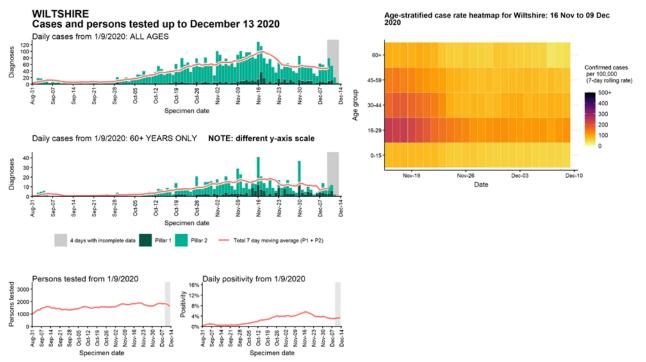
# Case numbers, testing numbers and positivity, Torridge: 01 Sep to 13 Dec 2020



# Case numbers, testing numbers and positivity, West Devon : 01 Sep to 13 Dec 2020



# Case numbers, testing numbers and positivity, Wiltshire : 01 Sep to 13 Dec 2020



#### © Crown copyright 2020

#### www.gov.uk/dhsc

This publication is licensed under the terms of the Open Government Licence v3.0 except where otherwise stated. To view this licence, visit <a href="mailto:nationalarchives.gov.uk/doc/open-government-licence/version/3">nationalarchives.gov.uk/doc/open-government-licence/version/3</a>

Where we have identified any third party copyright information you will need to obtain permission from the copyright holders concerned.

