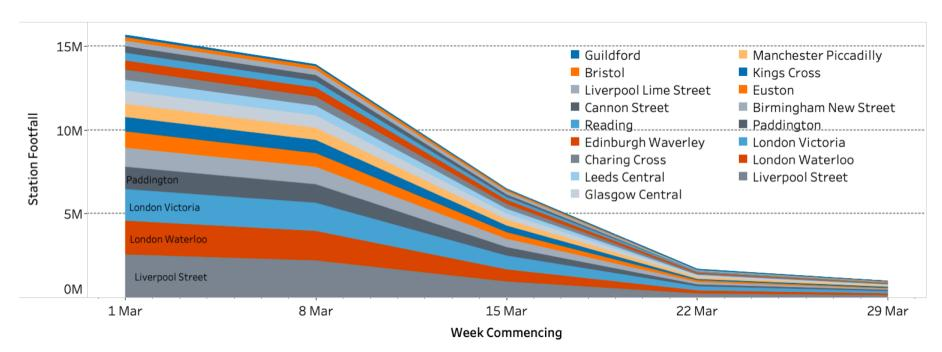


Network Rail Station Footfall

Concourse footfall is down on average 94% across 17 Network Rail managed stations for the week commencing March 29 compared to the first week of March

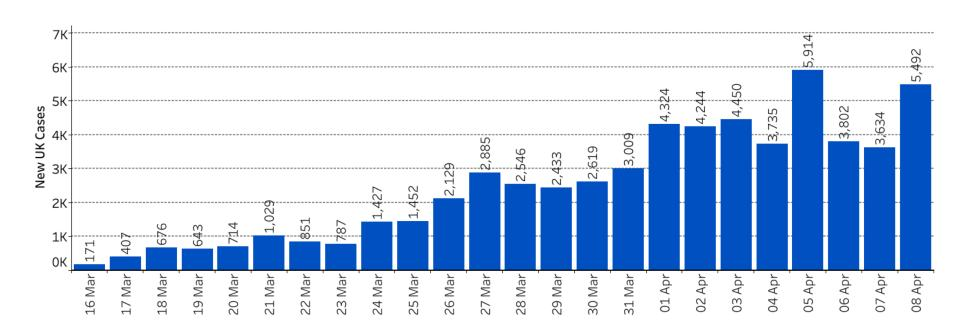


Source: Network Rail



New UK cases

Cases are reported when lab tests are completed. This may be a few days after initial testing. Testing capacity is increasing, which is resulting in a greater number of observed cases (Confidence: testing capacity constraints mean there are likely many more cases than currently recorded here)



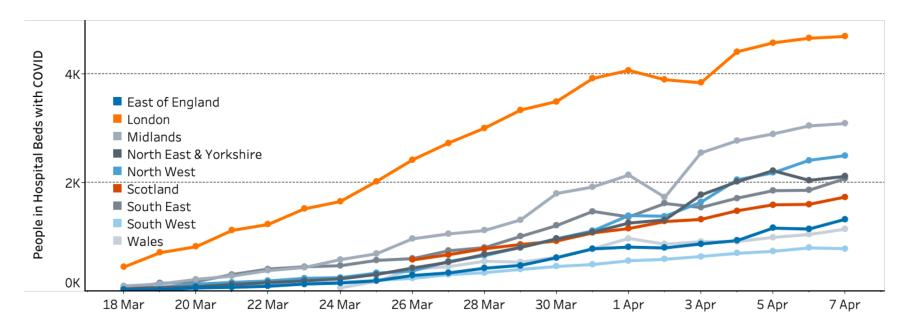
Source: Department of Health and Social Care; Case figures for Pillar 1 only



People in Hospital Beds with COVID-19 (Great Britain)

Over the last 24 hours, the number of people in hospital with confirmed COVID-19 rose by 5% across Great Britain and by 16% in the East of England

(Confidence: a new categorisation has been added to an existing high quality administrative data set)

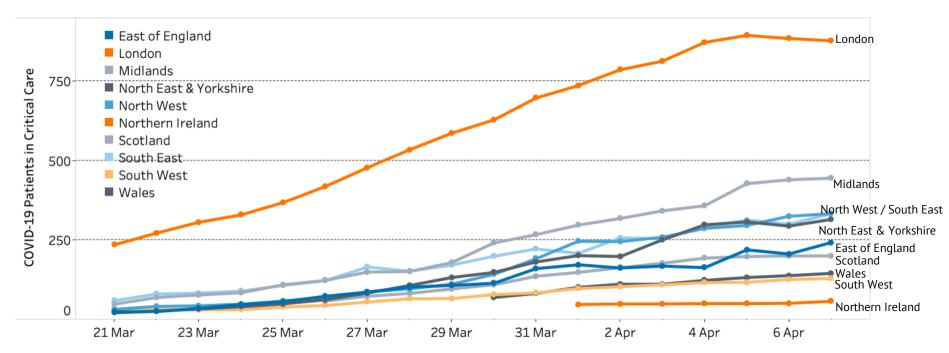


Source: NHSE, Welsh Gov., Scotland Gov.



COVID-19 Patients in Critical Care

Number of COVID-19 Patients in Critical Care increased 52% in the last 7 days, and 4% in the last 24 hours (Confidence: Variable quality - usually high but challenged by weekend staffing levels)

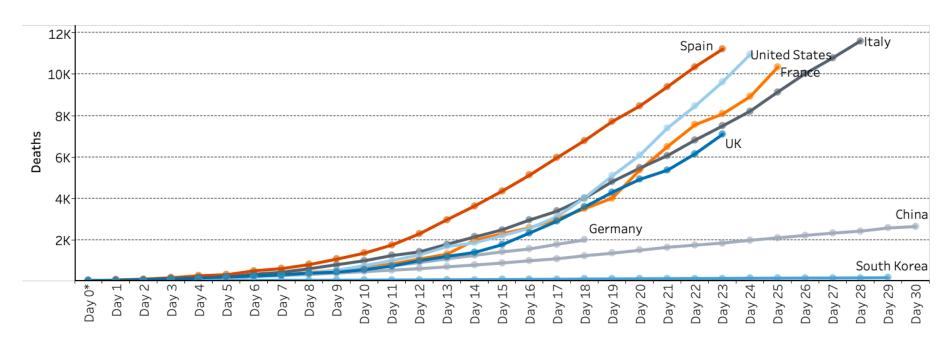


Source: NHSE, Welsh Gov., Scotland Gov., Northern Ireland Executive. This is corrected from the version published on 8th April



Global Death Comparison

Country data is aligned by stage of the outbreak. Day 0 equals the first day 50 deaths were reported (Confidence: deaths are reasonably accurate, but international reporting lags are unclear, so may not be comparing exactly like for like)



Source: Public Health England, Worldometer. Reporting of UK deaths may lag by up to several days