



Bowel scope screening

An easy guide

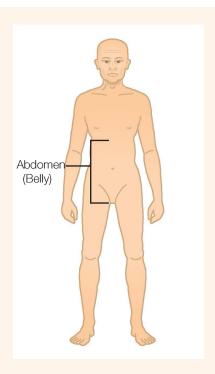


Men and women are invited for bowel scope screening when they reach age 55.

Call the Freephone helpline for advice: 0800 707 60 60

Contents: what is in this booklet	Page
Your choice	3
Bowel cancer	200
Getting your invitation	7
Before the test	9
On the day of the test	10
Test results	16
How to stay healthy	17
More information	18

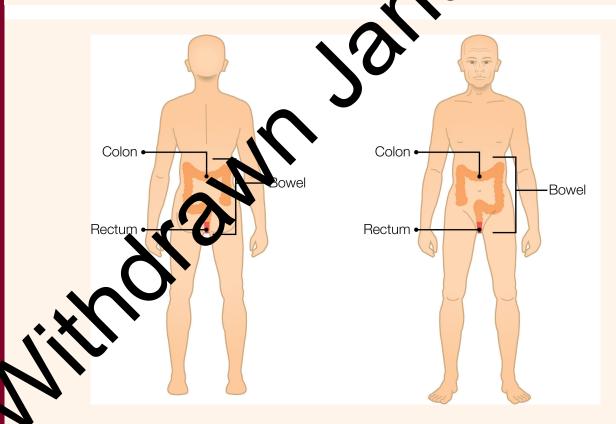
Your choice



This booklet is about bowel scope screening.

Your bowel is in your abdomen (belly).

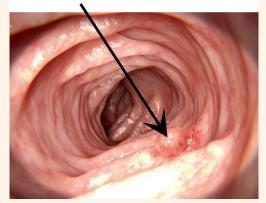
Your poo is made in the bowel. Poo is all of the solid waste from your body.



Your bowel is made up of different parts.

Bowel scope screening looks at the colon and rectum.

Small lump (polyp)



The test can find small lumps called polyps inside your bowel.

These lumps can grow and become cancer.

If we find and remove lumps early you are less likely to get bowel cancer.



You can talk to so heone you feel comfortable with to help you think about the test.

You can talk to a nurse, carer, support worker or your GP.

Yes or No...





You can choose if you want to have the test or not.



You can have the test until you reach the age of 60.

You can call the freephone number 0800 707 60 60 to book an appointment.

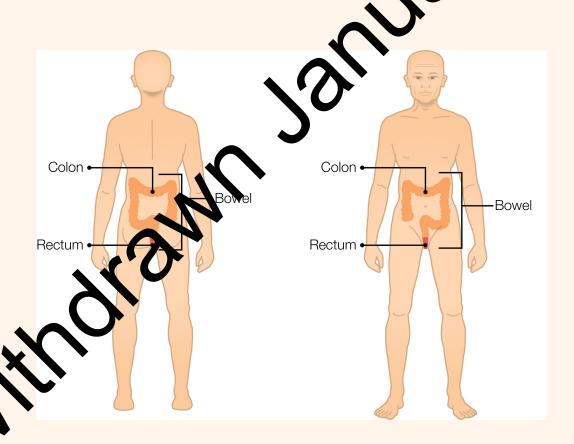
Aramin Janillan

Bowel cancer



Cancer is a very serious illness that you can die from.

Bowel cancer is the four in most common cancer.



Bowel cancer is a disease that some people get in their bowel.

It is also called colorectal cancer.



Getting your invitation



You will receive an invitation (letter) to take part in bowel scope screening.

It may help to read this letter with carer or someone who knows you well.

Call the freephone helpine
0800 707 60 60 if you have a
disability or need extra support.



You will be eive a second letter within 2 weeks.

name of the hospital you will need to attend.

Write the time and date on your calendar.



At the bottom of the letter is a form.

You need to complete the form to say if you want to take part in bowel scope screening.

You can ask someone to help you with this.



Put the form into the envelope and post it.

drawn January

Before the test



We will send you a letter and bag of liquid 2 weeks before your appointment.

The bag of liquid is called an enema.



The liquid is used to clear poo out of your bowl so that the nurse or doctor our see inside your bowel.

You will be given instructions on how to put this liquid into your bottom.




You need to use the enema on the day of your test. You can complete the enema at home.

If you need help, you or your carer can arrange to have the enema at the NHS bowel cancer screening centre.

You can call **0800 707 60 60** to arrange this.



On the day of the test



Make sure you attend the NHS bowel cancer screening centre on the right day and time.

It might help to bring a fuer d or a carer.



The reception of will give you a health form to fill in. You will need to know what medication you are on.

Your friend, carer or nurse can help you complete the form.



A nurse or a health professional will call your name.

The nurse or health professional will stay with you during your appointment.

They will take you to a room to talk to you.



The nurse or health professional will explain what will happen, answer any questions and listen to concerns.



The nurse or health professional may check your blood pressure.



The nurse or health professional may put a small machine on your finger.

This will measure the oxygen in your blood.

It will not hurt.



The nurse or health professional will put a wristband on you. This will have your name and date of birth on it.



The nurse or health professional will take you to a changing room.

They will ask you to put on a hospital gown.

You will need to take off your pants and yousers or skirt.

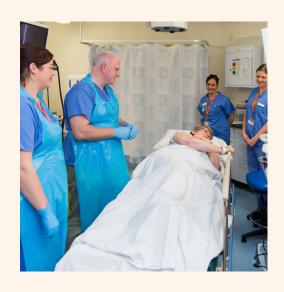
If you have asked for help with the enema then the nurse will explain the process to you and help you do the enema.



The nurse or health professional will take you to the test room.

This is where the bowel scope screening test will happen.

There will be other nurses or doctors in the room.



You will be asked to lie on your left side.

The nurse or health professional will move your gown so the doctor see your bottom.

Nobody else will see your bottom.



Bowel scope screening uses a thin, bendy tube with a small camera on the end.

It can show the doctor the inside of your bowel.



The doctor will place this tube into your bottom. This may feel uncomfortable.

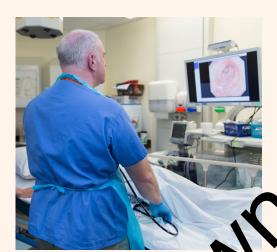
Most people don't find this painful.



The doctor will gently pump some air inside your bottom.

This helps the nurse or doctor to see inside your bowel.

You may feel that you need to passwind (fart).



The doctor will see the inside of your box el an a computer screen.

You can also see the screen if you want.



If they find any small lumps (polyps), they will usually remove them during the test.

This does not usually hurt.



When the test is finished the doctor will remove the tube from your bottom.

The doctor will talk to you about your results.



The nurse or health professional will walk you back to the changing room.

You can now put your clothes back on.



It is normal to feel bloated or full after the test.

Sometimes there is bleeding from the bottom after the test. This does not happen very often.

If you are worried about anything you should speak to your carer or nurse.

Test results

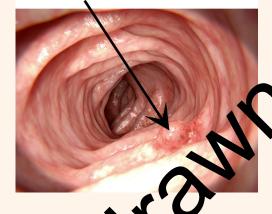


After the test you will be given a letter. This will show your results.

Most people will have a normal result.

You can ask the nurse any questions.

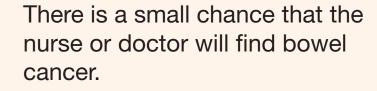
Small lump (polyp)

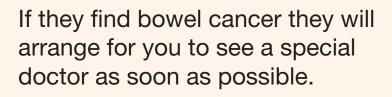


Some people will have small lumps (polyps).

The rules or doctor will tell you if they have removed any small lumps (polyps).

If you have a lot of these then you may need another appointment.







You can reduce your chances of getting bowel cancer by following these steps.



Eat less processed meats and red meat. Processed meats, such as bacon and sausages, have added salt.



Eat plenty of fibre, for example, vegetables and wholegrain food.



Be a healthy weight.

More information



You can call the freephone number: **0800 707 60 60**.



You can talk to you OP.



You can visit NHS Choices at:

www.nhs.uk/bowel

First published: Oxfobe 2/17 © Crown copy whit 2017

Re-use of Crot /n convright material (excluding logos) is allowed under the terms of the Open Government Licence, visit www.nationalarchives.gov.uk/doc/open-government-licence/version/2/for terms and conditions.

Intages courtesy of:

L'Il Naws er - Photography

Front obver: Monkey Business Images/Shutterstock, Page 3, 13, 15: Juan Gaertner/Shutterstock, Page 4: BHamms/Shutterstock, pathdoc/Shutterstock, tabako_ua/Shutterstock, Page 5: bernatets photo/Shutterstock, Page 8: Photosymbols – calendar, Page 15: NHS image library, Page 16: NotarYES/Shutterstock, Kletr/Shutterstock, Page 17: Monkey Business Images/Shutterstock, Daria Chichkareva/Shutterstock

PHE publications gateway number: 2017478



Find out how Public Health England and the NHS use and protect your screening information at www.gov.uk/phe/screening-data.

To opt out of screening, see www.gov.uk/phe/screening-opt-out.