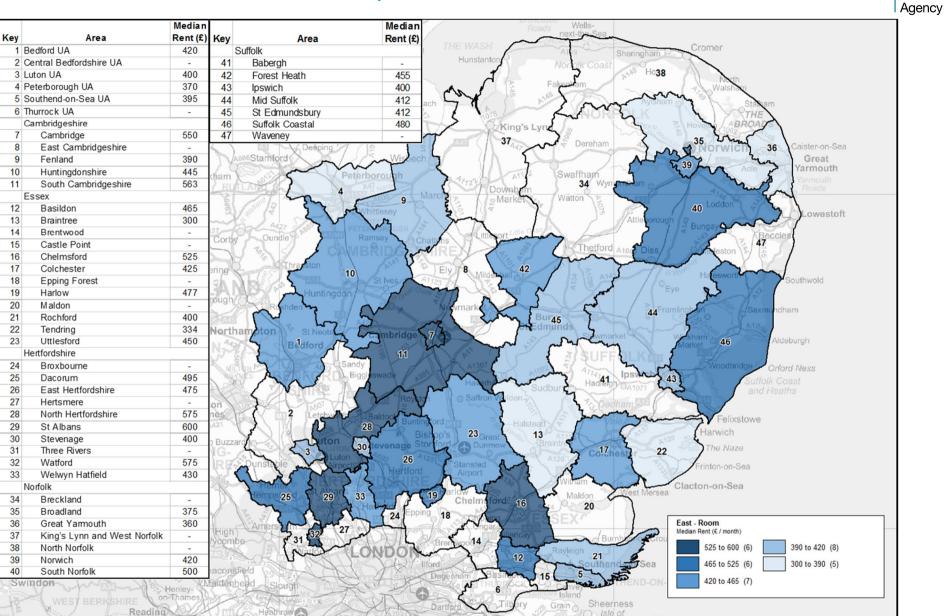
Private Rental Market Statistics, 'Room' monthly rents recorded between 1 April 2017 and 31 March 2018 for the East X)

Valuation Office



Crown Copyright 2018

Herne

Bay

Whitstable

Margate

Broadstairs

Ramsgate

Statistics derived from fewer than five observations have been suppressed and denoted by '-'.

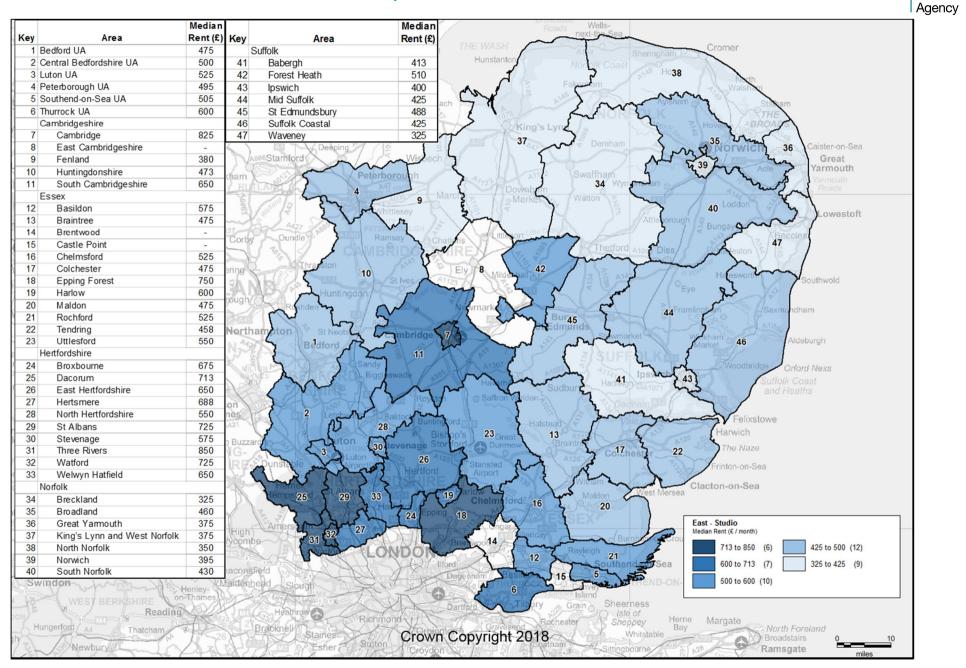
Thatchar

Hungerford /

Newbury

The data used to generate these statistics are based on a sample of rental information, collected by Rent Officers from landlords and letting agents.

Private Rental Market Statistics, 'Studio' monthly rents recorded between 1 April 2017 and 31 March 2018 for the East



Statistics derived from fewer than five observations have been suppressed and denoted by '-'.

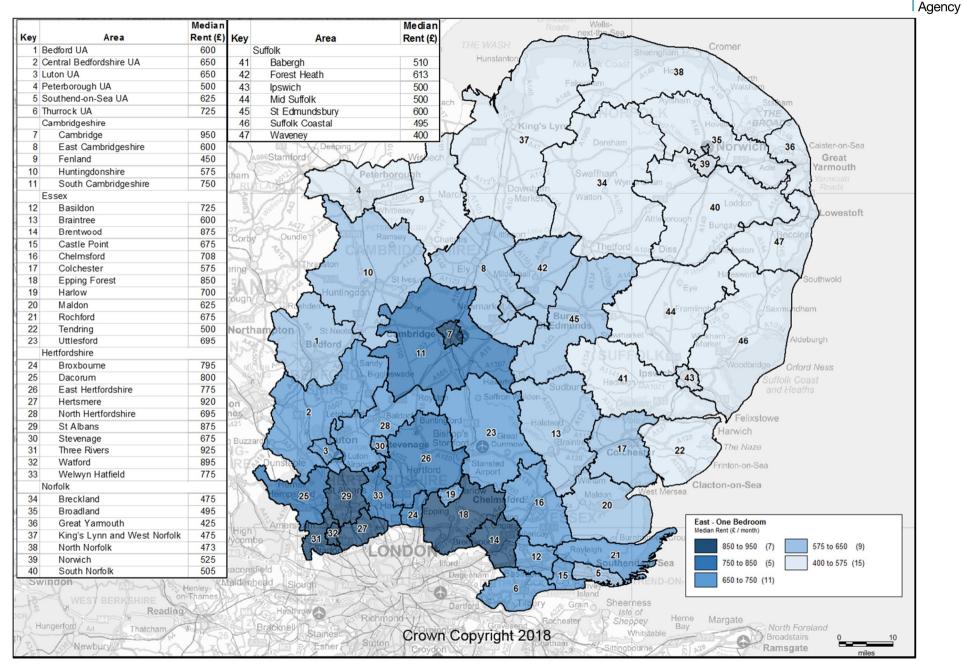
The data used to generate these statistics are based on a sample of rental information, collected by Rent Officers from landlords and letting agents.

The composition of this sample changes over time therefore any differences in median rent may be due to differences in the sample rather than true changes in the rental market.

X)

Valuation Office

Private Rental Market Statistics, 'One Bedroom' monthly rents recorded between 1 April 2017 and 31 March 2018 for the East



Statistics derived from fewer than five observations have been suppressed and denoted by '-'.

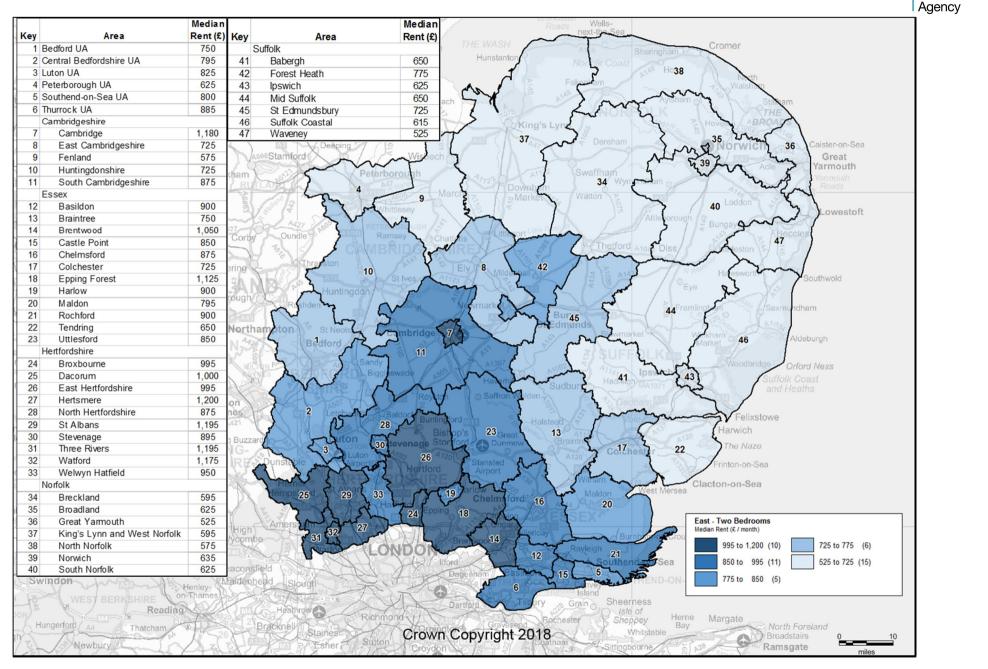
The data used to generate these statistics are based on a sample of rental information, collected by Rent Officers from landlords and letting agents.

The composition of this sample changes over time therefore any differences in median rent may be due to differences in the sample rather than true changes in the rental market.

X)

Valuation Office

Private Rental Market Statistics, 'Two Bedrooms' monthly rents recorded between 1 April 2017 and 31 March 2018 for the East



Statistics derived from fewer than five observations have been suppressed and denoted by '-'.

The data used to generate these statistics are based on a sample of rental information, collected by Rent Officers from landlords and letting agents.

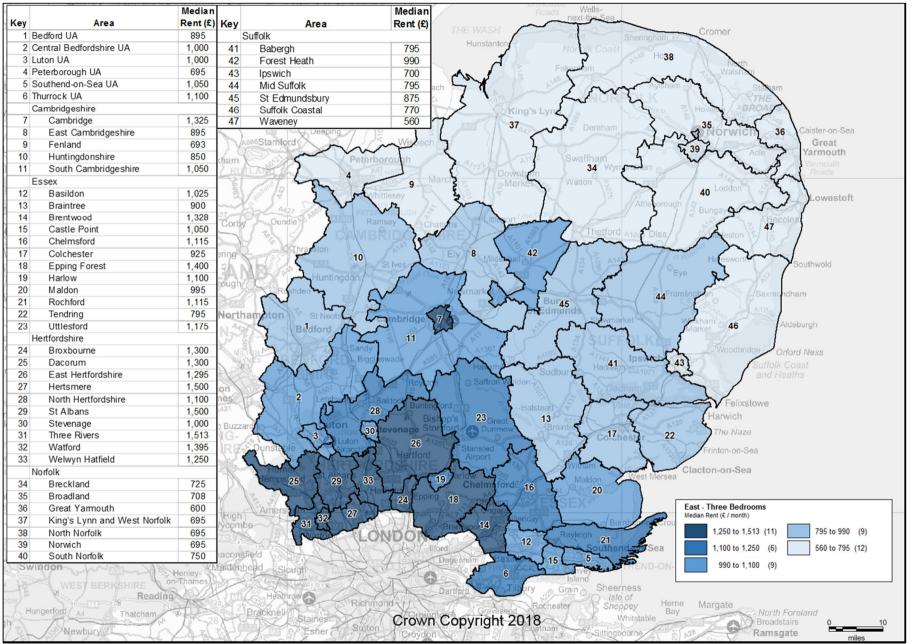
The composition of this sample changes over time therefore any differences in median rent may be due to differences in the sample rather than true changes in the rental market.

X)

Valuation Office

Private Rental Market Statistics, 'Three Bedrooms' monthly rents recorded between 1 April 2017 and 31 March 2018 for the East



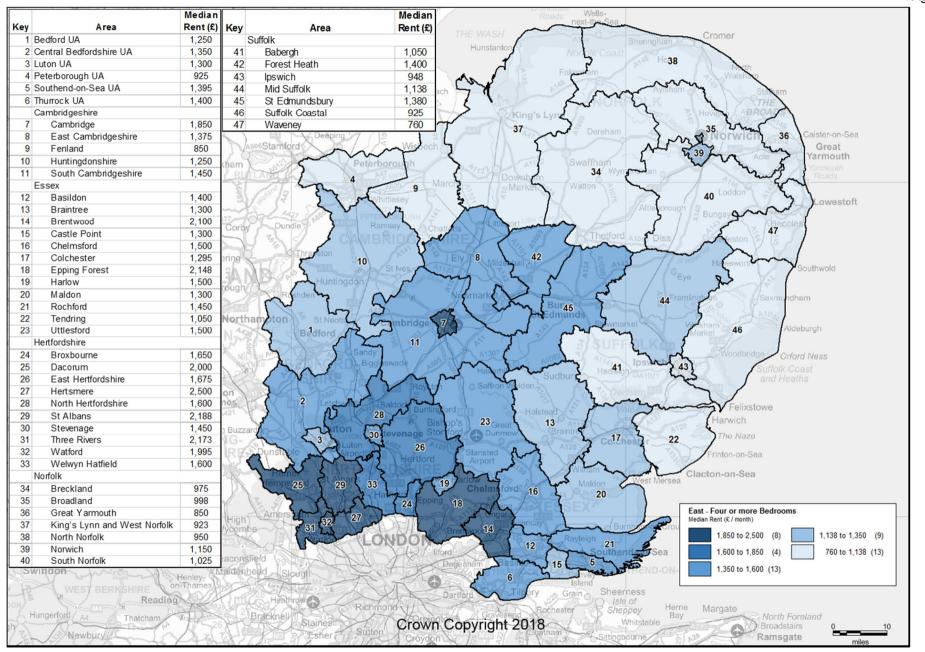


Statistics derived from fewer than five observations have been suppressed and denoted by '-'.

The data used to generate these statistics are based on a sample of rental information, collected by Rent Officers from landlords and letting agents.

Valuation Office

Private Rental Market Statistics, 'Four or more Bedrooms' monthly rents recorded between 1 April 2017 and 31 March 2018 for the East

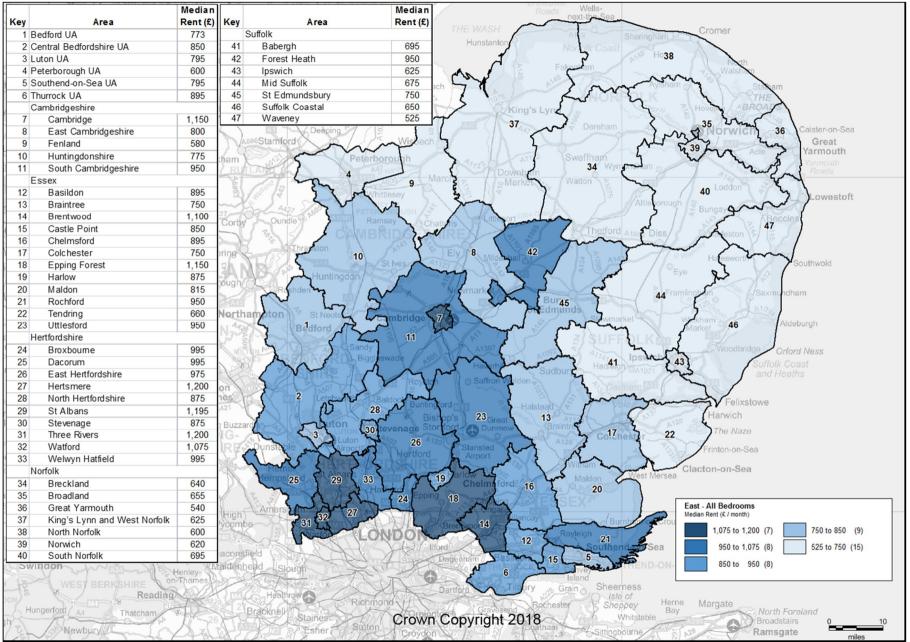


Statistics derived from fewer than five observations have been suppressed and denoted by '-'.

The data used to generate these statistics are based on a sample of rental information, collected by Rent Officers from landlords and letting agents.

Private Rental Market Statistics, 'All Bedrooms' monthly rents recorded between 1 April 2017 and 31 March 2018 for the East





Statistics derived from fewer than five observations have been suppressed and denoted by '-'.

The data used to generate these statistics are based on a sample of rental information, collected by Rent Officers from landlords and letting agents.