

# Application For A Grant Of Leave And Biometric Residence Permit Under Tier 5 (Temporary Worker) Main Applicant

In accordance with paragraph 34 of the Immigration Rules, this form is specified for applications made on or after the 6 April 2017.

You also need the separate Tier 5 (Temporary Worker) policy guidance notes and additional information for making a Tier 5 application for this form. Please read them before making your application. If you do not already have this item, you can download it from the Gov.uk website at: <a href="https://www.gov.uk/government/publications/guidance-on-application-for-uk-visa-under-tier-5-temporary-worker">www.gov.uk/government/publications/</a> guidance-on-application-for-uk-visa-under-tier-5-temporary-worker

You will only be considered for leave as a Tier 5 Temporary Worker. You will not be considered for any other type of leave to remain. You must use a different form if you want to stay for another reason.

Applications made on this form may be made by post, courier or in person. To apply in person you must make an appointment.

Details of where you can make an application in person can be found on the Gov.uk website at: <a href="http://www.gov.uk/ukvi-premium-service-centres">www.gov.uk/ukvi-premium-service-centres</a>

As part of your application you may be required to pay the Immigration Health Surcharge. Before going any further, you should check <u>www.gov.uk/healthcareimmigration-application</u> to confirm if an Immigration Health Surcharge assessment is required as part of your application. You must complete this before submitting your application and enter the reference number in this application.

#### Please post or courier your application to:

Postal address:	Courier address:
UK Visas & Immigration	UK Visas & Immigration
Tier 5 (Temporary Worker)	Tier 5 (Temporary Worker)
PO Box 506	Wearside House
Durham	Riverside Place
DH99 1WB	Freemans Reach
	Durham
	DH1 1SL

# TIER 5

(TEMPORARY WORKER) version 04/2017

This form is to be used for applications made on or after 6 April 2017

# Contents

The applicable fee       3         Biometric enrolment fee       3         Reduced fee for main applicants of certain nationalities       3         Dependants       3         How you can pay       3         Cheques and postal orders       4         Completing the payment details page       4         Method of payment       4         Paying by credit / debit card       4         Consideration process       4         Section 1 - Payment Details Tier 5 (Temporary Worker) Migrant       6         Section 2 - Applicant's details       9         Section B - Personal Details       9         Section D - Biometric residence permit (BRP)       13         Section F - Personal History (Criminal convictions, war crimes etc.)       17         Definitions       21
Reduced fee for main applicants of certain nationalities       3         Dependants       3         How you can pay       3         Cheques and postal orders.       4         Completing the payment details page       4         Method of payment       4         Paying by credit / debit card       4         Consideration process       4         Section 1 - Payment Details Tier 5 (Temporary Worker) Migrant       6         Section 2 - Applicant's details       9         Section B - Personal Details       9         Section D - Biometric residence permit (BRP)       13         Section F - Personal History       15         Section F - Personal History (Criminal convictions, war crimes etc.)       21
Dependants       3         How you can pay       3         Cheques and postal orders       4         Completing the payment details page       4         Method of payment       4         Paying by credit / debit card       4         Consideration process       4         Section 1 - Payment Details Tier 5 (Temporary Worker) Migrant       6         Section 2 - Applicant's details       9         Section B - Personal Details       9         Section D - Biometric residence permit (BRP)       13         Section F - Personal History (Criminal convictions, war crimes etc.)       17         Definitions       21
How you can pay       3         Cheques and postal orders.       4         Completing the payment details page       4         Method of payment       4         Paying by credit / debit card       4         Consideration process       4         Section 1 - Payment Details Tier 5 (Temporary Worker) Migrant       6         Section 2 - Applicant's details       9         Section B - Personal Details       9         Section D - Biometric residence permit (BRP)       13         Section F - Personal History (Criminal convictions, war crimes etc.)       17         Definitions       21
Cheques and postal orders.       4         Completing the payment details page       4         Method of payment       4         Paying by credit / debit card       4         Consideration process       4         Gection 1 - Payment Details Tier 5 (Temporary Worker) Migrant       6         Section A. Application Details       6         Section B - Personal Details       9         Section C - Passport or travel document       11         Section D - Biometric residence permit (BRP)       13         Section F - Personal History (Criminal convictions, war crimes etc.)       17         Definitions       21
Completing the payment details page       4         Method of payment       4         Paying by credit / debit card       4         Consideration process       4         Section 1 - Payment Details Tier 5 (Temporary Worker) Migrant       6         Section A. Application Details       6         Section 2 - Applicant's details       9         Section B - Personal Details       9         Section C - Passport or travel document       11         Section D - Biometric residence permit (BRP)       13         Section F - Personal History       15         Section F - Personal History (Criminal convictions, war crimes etc.)       17         Definitions       21
Method of payment       4         Paying by credit / debit card       4         Consideration process       4         Section 1 - Payment Details Tier 5 (Temporary Worker) Migrant       6         Section A. Application Details       6         Section 2 - Applicant's details       9         Section B - Personal Details       9         Section C - Passport or travel document       11         Section D - Biometric residence permit (BRP)       13         Section F - Personal History (Criminal convictions, war crimes etc.)       17         Definitions       21
Paying by credit / debit card       4         Consideration process       4         Section 1 - Payment Details Tier 5 (Temporary Worker) Migrant       6         Section A. Application Details       6         Section 2 - Applicant's details       9         Section B - Personal Details       9         Section C - Passport or travel document       11         Section D - Biometric residence permit (BRP)       13         Section F - Personal History       15         Section F - Personal History (Criminal convictions, war crimes etc.)       17         Definitions       21
Consideration process       4         Section 1 - Payment Details Tier 5 (Temporary Worker) Migrant       6         Section A. Application Details       6         Section 2 - Applicant's details       9         Section B - Personal Details       9         Section C - Passport or travel document       11         Section D - Biometric residence permit (BRP)       13         Section F - Personal History       15         Section F - Personal History (Criminal convictions, war crimes etc.)       17         Definitions       21
Section 1 - Payment Details Tier 5 (Temporary Worker) Migrant       6         Section A. Application Details       6         Section 2 - Applicant's details       9         Section B - Personal Details       9         Section C - Passport or travel document       11         Section D - Biometric residence permit (BRP)       13         Section E - Immigration History       15         Section F - Personal History (Criminal convictions, war crimes etc.)       17         Definitions       21
Section A. Application Details       6         Section 2 - Applicant's details       9         Section B - Personal Details       9         Section C - Passport or travel document       11         Section D - Biometric residence permit (BRP)       13         Section E - Immigration History       15         Section F - Personal History (Criminal convictions, war crimes etc.)       17         Definitions       21
Section A. Application Details       6         Section 2 - Applicant's details       9         Section B - Personal Details       9         Section C - Passport or travel document       11         Section D - Biometric residence permit (BRP)       13         Section E - Immigration History       15         Section F - Personal History (Criminal convictions, war crimes etc.)       17         Definitions       21
Section 2 - Applicant's details       9         Section B - Personal Details       9         Section C - Passport or travel document       11         Section D - Biometric residence permit (BRP)       13         Section E - Immigration History       15         Section F - Personal History (Criminal convictions, war crimes etc.)       17         Definitions       21
Section B - Personal Details9Section C - Passport or travel document11Section D - Biometric residence permit (BRP)13Section E - Immigration History15Section F - Personal History (Criminal convictions, war crimes etc.)17Definitions21
Section C - Passport or travel document       11         Section D - Biometric residence permit (BRP)       13         Section E - Immigration History       15         Section F - Personal History (Criminal convictions, war crimes etc.)       17         Definitions       21
Section D - Biometric residence permit (BRP)
Section E - Immigration History
Section F - Personal History (Criminal convictions, war crimes etc.)
Definitions
Section G - Public Funds
Section H - Reference numbers
Section I - Contact details in the UK
Section J - Previous addresses
Section K - Parent or legal guardian details
Section L - Attributes
Section 3 - Declarations
Section M – Applicant's Declaration

Tier 5 (Temporary Worker) Application Form (Version 04/17) - page 1

TIER 5 (	TEMPORARY	WORKER	) APPLICATION	<b>V FORM</b>
			// <b>_</b> //	••••••

Section N - Representative's Details
Section O - Representative's Declaration
Section 4 - Supporting Documents
Introduction
Who should apply using this form?41
Biometric Residence Permit42
Question-Specific information42
Section 4 – Supporting Documents
Evidence of identity
Evidence of Police Registration
Evidence of agreement on housing
Evidence of your finances
Evidence of care arrangements for children
Evidence relating to children in local authority care
Evidence of sponsor giving consent to application
Evidence of completion of previous studies
Evidence of exceptional circumstances which prevented you submitting your application in time 57
Evidence of employment for private servants in diplomatic households
Evidence of 12 months employment for contractual service suppliers
Evidence of qualifications for contractual service suppliers
Evidence of qualifications for independent professionals

## TIER 5 (TEMPORARY WORKER) APPLICATION - PAYMENT GUIDANCE NOTES

## The applicable fee

For applications made on this form as a Tier 5 (Temporary Worker) Migrant there is a fee of **£235** for standard postal applications.

Applications can be made in person at a Premium Service Centre for a same day consideration of your application. There is an additional fee for this service and all fees will be taken when you book an appointment. You can only make on-line or in person payments by using one of our accepted credit or debit cards (see below). For more details and to book an appointment please visit <u>www.gov.uk/</u> <u>ukvi-premium-service-centres</u>

By completing this form you are also applying for a Biometric Immigration Document.

## **Biometric enrolment fee**

As part of your application, you are required to enrol your biometric information. You will be charged an additional handling fee for this service payable to the Post Office Ltd. You must pay the fee by cash or debit card when you attend Post Office Ltd. to enrol your biometrics. Each dependant included on your application must also pay this additional fee when they enrol their biometric information. Do not send the biometric enrolment fee with your application fee.

If you were exempt from paying an application fee, you are also eligible to claim a refund of your biometric enrolment fee after you have registered your biometrics.

Your application may be rejected as invalid if you do not enrol your biometrics when requested. For more information about enrolling biometrics and the current fee, please visit the following section of our website. <u>www.gov.uk/biometric-residence-permits</u>

# Reduced fee for main applicants of certain nationalities

Nationals of countries that have ratified the 1961 Council of Europe Social Charter (CESC) pay a reduced fee of **£180** for standard postal applications. This reduction is currently applicable to main applicant nationals of the Former Yugoslav Republic of Macedonia and Turkey only.

There are no other fee reductions or exemptions to the fees set out above.

# Dependants

Each dependant must complete a separate Tier 1, 2 or 5 PBS Dependant form. The fee for a Tier 5 (Temporary Worker) dependant is **£235** (standard postal).

## How you can pay

You can pay by any of the following methods:

- Cheque/Bankers Draft (postal applications only)
- Postal Order (postal applications only)

• \*Credit card1 - Mastercard or Visa (including Electron) or American Express (Amex)

• \*Debit card - Delta, Maestro\*\* (including Solo)

\* If you are applying in person and wish to pay by credit or debit card, the cardholder must be present in order for the payment to be taken.

\*\* Maestro - we will only accept Maestro cards issued in the UK

Please note that your application is invalid if you do not pay the specified fee in full or if you pay by any method other than those specified above. You will be required to make a fresh application, and any delay in doing so may affect your appeal rights if your application is subsequently refused.

Please be aware that not all banks offer this service.

Please note that when making large or multiple payments using your credit card, the anti-fraud measures that banks operate sometimes stop the full payment being taken. This can happen for a number of reasons. To prevent this you may inform your bank of your intention to make large or multiple payments in advance so that your bank allows the full payment to be taken when you submit your application.

## Cheques and postal orders

You must make the cheque or postal order payable to 'Home Office' and cross the cheque or postal order A/C Payee only. Please write the full name and date of birth of the applicant on the back of the cheque and/or each postal order and keep the postal order receipt(s). Please make sure that the date and the amount (words and figures) are correct and that the cheque is signed properly. Attach your cheque or postal order(s) to the front of the application form.

# Completing the payment details page

To ensure that your payment is processed without any delay, please follow this guidance when completing Section 1 of this form (Payment Details).

A1 Tick the fee appropriate to your application - see above guidance. If you do not select a fee, then we cannot take a payment and your application will be rejected as invalid.

A2 - A3 If the address for correspondence is different from your home address in the UK, please give that address at A2 . If a solicitor or other authorised immigration adviser is submitting the application, it should be their address at A2 and their name at A3. These details will also be used to acknowledge

## receipt of the application.

**A4** Your full name, as given in your passport or travel document.

A5 Your date of birth

# Method of payment

A6 Tick one of the boxes to show which method of payment you are usingA7 - A9 If paying by cheque or bankers draft, enter the bank account number, sort code and cheque number

# Paying by credit / debit card

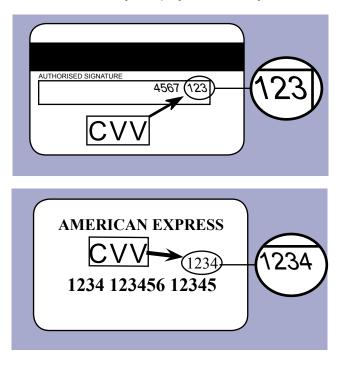
A10 The name as displayed on the credit/ debit card

**A11** Card number - this is the long number across the centre of the card

**A12-A14** Enter the details where available on the card.

**A15** The Card Verification Value (CVV) is a 3-digit security code found on the back of the card on the signature strip - it consists of the last 3 digits. For Amex, the security code consists of 4-digits and is found on the front of the card.

If you do not provide the CVV number, we cannot take your payment and your



**A16-A17** Cardholder's signature - the person named on the credit/debit card must sign and date these sections.

**A18** List all the dependants' applications you are enclosing with your application.

## **Consideration process**

• If the payment submitted does not cover the full cost of your application, it will be an invalid application and the form, together with any documentation submitted, will be returned to you.

• The fee charged is for the processing and consideration of the application. This fee will be payable once the application form is received by the Home Office or its payment processing agent, regardless of the outcome of the application. If your application contains errors or is missing information it may be rejected as invalid. Your application will not be considered and your fee will be refunded less an administration fee of £25 for each person included in the application. • We cannot begin the consideration process until the payment has cleared. We allow 5 working days for payments made by cheque to clear, credit/debit cards and postal orders will clear immediately.

• Should the application be withdrawn at any time during the consideration process, the fee will not be refunded, other than under circumstances set out on the Gov. uk website: www.gov.uk/government/ publications/chapter-1a-applications-for-feewaiver-and-refunds

						110	-R (	<b>)</b> (		-01	<b>KAR</b>		VUP		<u>, (</u> , )			AII		FU							
Ple	SECTION 1 - PAYMENT DETAILS TIER 5 (TEMPORARY WORKER) MIGRANT Please complete this section in block capitals and black ink. Section A. Application Details																										
Yo	You should refer to the Payment Guidance Notes which accompany this application form.																										
<b>A</b> 1	A1. Tick the applicable boxes and fee:																										
-	you are making a standard postal Tier 5 (TW) application - £235																										
-		γοι	ı are	e a i	natio	ona	l of				Turl	key		,		F۱ ۱	(R I	Mac	edo	nia							
and	l is i	maki	ing a	a sta	anda	ard p	osta	al Tie	er 5	(TN	/) ap	plic	atior	ו		- £1	180										
A2	. Co	onta	ct A	ddro	ess	in t	he L	JK fo	or co	orre	spo	nde	nce	)													
Ро	stco	ode																									
A3	Co	ontac	ct N	ame	in t	the	UK	if di	ffere	ent	from	ı yo	ur n	ame	e												
<b>A</b> 4	. Yo	ur F	ull	Nam	ne																						
A5	. Yo	ur d	ate	ofb	birth	1																					
D	D	]	Μ	Μ	]	Y	Y	Y	Y																		
A6	. Ple	ease	e se	lect	the	me	thoo	d of	pay	mer	nt fr	om	the	list	belo	w:											
Un	itec	l Kir	nada	om i	oost	tal c	orde	r (pa	aval	ole t	to				Che	ane	e/ba	anke	rs d	raft	(pa	ivab	le to	0			
		e Off	•													-		ce')				-					
Vis	sa/N	/last	erca	ard/	Ame	ex -	go	to q	ues	tion	A1	0			Deli	ta /	Mae	estro	o - g	jo to	o qu	esti	on /	410			
A7	. Ac	cou	nt r	um	ber				A8.	So	rt co	ode		1		A9.	Ch	equ	e nı	ımb	er -	go 1	o q	ues	tion	A18	8
A1	0. P	leas	e d	ebit	the	foll	owi	ng a	ooo	unt	: Na	me	on d	card				·									
<b>A</b> 1 <sup>,</sup>	1. C	ard	nun	nbei	r (th	e lo	ng r	านm	ber	acr	oss	the	cen	tre	of th	ne c	ard	)									
A1	2. V	alid	fro	m		A1	3. E	xpir	y da	ate		A1	4. Is	sue	nu	mbe	ər			A15	5. C\	/V s	ecu	rity	nun	nbe	r
		]						]			]		•	nere				]	(3 0	digit	t nui	mbe	er				
					]						1		ava	ailab	ole)		[	]				umb	ber				
Δ1	6.0	ard	hole	ler's	s sir	inat	Ure												for	AM	ex)						
								_			]		<b>∆</b> 1'	7. D	ate												
													D			Μ	Μ		Y	Y	Y	Y					
								_			]											-					

### A18. Please give full details of any dependants' applications submitted with this form

Dep	oenc	lant	1 - F	First	nan	ne																
Las	st nai	me																				
Dat	e of	birth	1:																			
D	D		М	Μ		Υ	Y	Y	Y													
Der	oenc	lant	2 - F	First	nan	ne	1	1	1	1												
Las	t nai	me																				
Dat	e of	birth	1:							-	1		1						1			
D	D		М	Μ		Y	Y	Y	Y													
Der	oenc	lant	3 - F	First	nan	ne				1												
•																						
Las	t nai	me	I							1	1		1		1		1	<u>.</u>	1		1	
Dat	e of	birth	1:																			
D	D		М	Μ		Υ	Y	Y	Y													
Der	henc	lant	4 - F	First	nan	ne				1												
			- ·																			
	t nai	mo																				
Dat	e of	birth	I I:																			
D	D		М	М		Y	Y	Y	Y	]												
Dep	penc	lant	5 - I	First	nan	ne																
	t nai																					
Las	l nai	IIE																				
Dat	e of	hirth																				
Dat	D		M	Μ		Y	Y	Y	Y	1												
							ľ	I	I													
Dep	oenc	lant	6 - F	First	nan	ne		1			1		1		1		1		1		1	
Las	t nai	me				1	1	1	1	1	1	1	1	1	1		1	ï	1	1	1	
		<b>b</b> :																				
	e of	Dirth		_						1												
D	D		D	D		Y	Y	Y	Y													
Plea	se pl	hoto	copy	y this	s pag	ge if	spac	e fo	r ado	ditio	nal d	epen	Idan	ts is	requ	iired						

Tier 5 (Temporary Worker) Application Form - (Version 04/17) - page 7

If you are producing a double-sided copy of this application form, please include this page and make sure it falls on the reverse of the payment details page in the two-sided copy.

For administrative reasons, it is important that the rest of the form begins with Section 2 -Applicant's Details facing upwards

### **SECTION 2 - APPLICANT'S DETAILS**

You must answer all of the questions that are asked and should do so in an open and accurate way as the details you provide will be checked against the information we, and other agencies, already hold.

Providing the correct information will also assist us when considering your application and could mean that we do not need to seek further information from you resulting in your application being completed in a timely manner.

The failure to declare information about your immigration status and history to the best of your knowledge at the time of the application could result in your application being refused.

#### Photographs

For your application to be valid, you must provide two recent identical passport-size photographs of yourself with your full name written on the back of each one. The photographs must be in the format specified in the separate photograph guidance, including the mandatory requirements, which can be found on the Gov.uk website at: <a href="http://www.gov.uk/photos-for-passports">www.gov.uk/photos-for-passports</a>. Please ensure that you place the photographs in a small sealed envelope attached to this part of the form - and without allowing any staples, clips, pins or anything else to mark or damage the photographs. The photographs will be checked against the images taken when your biometric features are recorded.

Please tick to confirm that you have enclosed the required photographs

## **Section B - Personal Details**

This section will ask you questions about your personal details, for example, about your current name, date of birth and nationality together with details of any other names which you have previously been known by or other nationalities you may have held.

You should complete all questions in this part of the form that apply to you. Please note that this application will not be valid if this section is not completed.

B1. Name as given in your passport or travel document:

Title	Title - please select from the following list:														
		Mr		Mrs		Ν	Aiss				Ms		Dr		
Firs	t name(s	) or giver	name(s	s):											
Last	t name(s	) or family	y name(	s):		-		-							
B2.	Date of	Birth:													
	Day	Мо	nth		Year										
	D D	M	Μ	Y	YY	Y									

B3. V	ïllag	je,	tow	/n o	r city	y of	birtl	h:															
B4. C	our	ntry	/ of	Birt	h						ï		ï					1					
B5. N	latic	ona	lity.																				
lf you	ı are	e a	dua	al na	tion	al o	r ha	ve h	eld	a pr	evio	us r	natio	onali	ty, p	leas	se a	nsw	er B	5a -	B5c	;	
B5a.	lf yo	bu a	are	a dı	ual-n	atio	nal,	wha	at is	you	r otl	her ı	natio	onal	ity?								
B5b.	lf yo	bu	hav	e he	eld a	pre	viou	is na	atior	nalit	<b>y, w</b> l	hat v	was	it?									
B5c.	Whe	ən	did	you	hol	d yo	our p	revi	ious			lity											
		Г	Da	ay	1	Мо	nth	1		Ye	ear		1	Day	/	1	Мо	nth	1		Ye	ar	
From			D	D		Μ	Μ		Y	Y	Y	Y	То	D	D		Μ	Μ		Y	Y	Y	Y
B6. G	ienc	ler																					
Ν	lale				Fer	nale																	
B7. R		ior	nshi	p st	atus	s - pl	eas	e se	lect	fron	n fol	llow	•									1	
Marrie														solve					nip		<u> </u>		
Civil F		ner												vivir	•			er				-	
Single														narr		Partr	ner						
Divor	ced													parat								-	
Widow	n∕wi	do۱	ver										Sep	parat	ion (	Orde	er						
B8. A	-				-	now	/n, o	or ha	ive y	/ou	ever	bee	en ki	now	n, b	y an	y ot	her	nam	ie(s)	tha	n	
	es	[			to qu	uesti	on E	39				No			Go	to n	ext s	secti	on				
B9. If		ן ג a	re k		•				bee	n kn	∟ lowr	ı ı, bv	, anv	∕ otł						ose	give	n	
abov					•									·			• •				5		
Name							Nat	iona	lity a	at tin	ne of	f	Dat	es fi	om	and	to			don	ce se	ant	
Indiffe		J VVI	гру				usir	ng th	nis na	ame			Dai	.65 11	om	anu	10			ueni	Je St	ent	
B10.	Why	/ d	id y	ou d	chan	ige y	/our	nar	ne?	Plea	ase t	tick	the	reas	on t	hat	арр	lies					
N	larri	ed	/ Ci	vil P	artne	ersh	ip						Div	orce	d								
	Othe	r																					

## Section C - Passport or travel document

This section will ask you for information about your valid and previous passports or travel documents. If you have lost or had any passports or travel documents stolen, then you should have reported this to the Police. Please note that this application will not be valid if this section is not completed.

C1. Please give details of your valid passport or travel document. (If your current leave is shown on a previous passport or travel document, this must also be provided). Please note that for the application to be valid and complete, your valid passport/travel document must be provided unless it is not available for one of the reasons specified below:

#### Valid passport or travel document

· ·						
Passport/ Travel Document number	Nationality	lssue date	Expiry date	Country of issue and issuing authority	Passport / Travel document enclosed	If not enclosed, then location of Passport/ Travel Document
					□ Yes	<ul> <li>Lost</li> <li>Stolen</li> <li>Expired - returned to national authorities</li> <li>Elsewhere in the Home Office</li> </ul>
Previous passp	ort or travel	docume	nt			
Passport/ Travel Document number	Nationality	Issue date	Expiry date	Country of issue and issuing authority	Passport / Travel document enclosed	If not enclosed, then location of Passport/ Travel Document
					□ Yes	<ul> <li>Lost</li> <li>Stolen</li> <li>Expired - returned to national authorities</li> <li>Elsewhere in the Home Office</li> </ul>

Please photocopy previous page if additional space is needed and enclose the photocopy with this application form.

## C2. Does your valid passport or travel document include a photograph of you?

Yes	
No	Î

# C3. Do you have any passport or travel document which contains a previous grant of leave or which you used when you last travelled to the UK?

Yes

Complete table below

No

Go to next section

Passport / Travel Document Number	Passport / Travel Document enclosed	If not enclosed, then location of Passport / Travel Document
		□ Lost
	□ Yes	□ Stolen
	□ No	□ Expired
		<ul> <li>Elsewhere in the</li> <li>Home Office</li> </ul>

# Section D - Biometric residence permit (BRP)

This section will ask you for information about the BRPs that have previously been issued to you. If you have lost or had a BRP stolen, then you should have reported this to the Police. Please note that this application will not be valid if this section is not completed.

## D1. Have you been issued with a BRP?

Yes	Go to question D2
No	Go to question D5

Please give details of your BRP. Please note for the application to be valid and complete, your current BRP must be provided, unless it is not available for one of the reasons specified on the application form.

## D2. BRP number

	-	1	1									
												1 1
												1 1
												1 1
												1 1
												1 1

## D3. Where is your BRP now?

**Important** - the application will not be valid unless the BRP is not available for one of the reasons specified below.

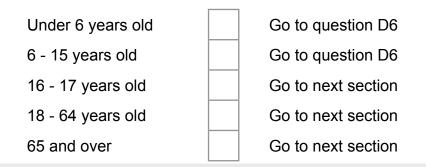
Please tick the reason that applies:

I am submitting it with this application	Go to Question D5	
Stolen		Go to Question D4
Lost		Go to Question D4
Expired and returned to the Home Office		Go to Question D5
Elsewhere in the Home Office		Go to Question D5

## D4. Have you reported this to the Home Office card management services?

Yes	
No	

## D5. Which age group do you belong to (at the date of submitting your application)?



# D6. What is the name of the person accompanying you to have your biometric details taken?

tunon .																			
Title - p	lease se	elect f	rom the	e follo	wing	list				_				_					
	Μ	Ir		Mrs			ſ	Miss				Ms							
			_																
	D	r																	
First na	me(s) o	r give	n name	e(s)															
Last na	me(s) o	r fami	ly nam	e(s)		1	1	1			1	1	1		1	1		1	,
D7. The	eir date	of bi	rth																
Day	,	Mon	ith	Yea	r														
D	D	М	Μ	Υ	Y	Y	Y												
D8. Th	oir plac	o of l	airth					_											
														1					
D9. Rel	ationsł	nip to	you																
			<u> </u>		-		1				1						1		
D10. Is	this pe	rson	your p	arent	or l	egal	gua	irdia	n?										
Yes	3			Go	to n	ext s	ectio	on											
No				Go	to q	uest	ion [	D11											
D11. Ex	nlain y	vhv v	our nei	ont o	r lor	nal o	ular/	dian	will	not	he :	3000	mn	anvi	na v				
		iy y				jui y	Juan		** ! ! !	not	56 (		ΠÞ	<b>y</b> 1	נ פיי	Ju			

## **Section E - Immigration History**

In this section, you will be asked to provide details about your current and previous immigration status and history and you will need to provide specific information and reference numbers that relate to your immigration history.

You are required to answer all questions in this application truthfully. It is a criminal offence to make a false statement in this application, and it may also lead to the refusal of your application. It is mandatory to complete Section E. If it is not completed, the application will be invalid and returned to you.

E1. What is your current immigration status in the UK?	
I have leave to enter / remain for a limited period	Go to question E2
I am an EU national / family member of an EU national	Go to question E4
I am exempt from control	Go to question E4
I had leave to enter / remain for a limited period, but this leave has now expired	Go to question E2
None of the above	Go to question E4
E2. What is your current or last grant of leave?	
Tier 5 (Temporary Worker)	
Student	
Student Nurse	
Student re-sitting an examination	
Student Union sabbatical officer	
Person writing up a thesis	
Postgraduate doctors and dentists	
Tier 4 (General)	
Sports Visitor	
Entertainer Visitor	
Qualifying Work Permit Holder	
Overseas Government Employee	
Other	
E2A. Did this leave expire more than 14 days before this	s application was made?
Yes go to E2B No or r	not expired go to E3
E2B. Tick to confirm you are submitting evidence there representatives' control which prevented you from subrileave to enter/remain expired.	was a good reason beyond your/your mitting your application before your
E3. Were you required to register with the police as a co	ondition of this leave?
Yes No	

E4. Have you ever knowingly used deception when applying for entry clearance, leave to enter or remain, entered the United Kingdom illegally or worked in the United Kingdom without immigration permission to do so (contrary to your conditions of stay)?

	Yes <b>Provid</b> e	e details	Go to question E5	No		Go to question E6				
E6.	E6. Have you ever been refused entry clearance leave to enter or leave to remain in the UK?									
	Yes		Go to question E7	No		Go to question E8				
E7.	Provide	e details								
E8. Do you currently have any other applications with the Home Office on which you are awaiting a decision?										
	Yes		Go to question E9	No		Go to question E10				
E9.	Provide	e details								
			tly have an immigration appeal b a not yet been determined?	efore th	e Asylum	and Immigration				
	Yes		Go to question E11	No		Go to next section				
E11.	Provid	le details	6							

## Section F - Personal History (Criminal convictions, war crimes etc.)

This section asks you about any criminal convictions you have, any civil judgements or civil penalties made against you and details of any involvement you may have had in war crimes, genocide, crimes against humanity or terrorism. If you fail to answer all of these questions as fully and accurately as possible, your application may be refused.

It is mandatory to complete this section. If it is not completed, the application will be invalid and will be returned to you.

Please answer every question in this section. It is an offence under Section 26(1) (c) of the Immigration Act 1971 to make a statement or representation which is known to be false or is not believed to be true. Information given will be checked with other agencies.

F1. Have you been convicted of any criminal offence in the UK or any other country?



- go to question F2

No

- go to question F3

F2. Please give details below for each criminal conviction, starting with the most recent one. If you have received more than two convictions, please photocopy this page and enclose it with this form.

## **Conviction 1**

Details of offence

Sentence given

If you were sentenced to a period of imprisonment, what was the length of the prison sentence? (in months)?

#### Date sentenced

Da	Day			nth	Year					
D	D		Μ	Μ	Y	Y	Y	Y		

#### Country where convicted

Tier 5 (Temporary Worker) Application Form - (Version 04/17) - page 17

#### Conviction 2

Details of	of offence
------------	------------

Sentence given

If you were sentenced to a period of imprisonment, what was the length of the prison sentence? (in months)

Date sentenced

Day		Мо	nth	 Year					
D	D	Μ	Μ	Y	Y	Y	Y		

#### Country where convicted

F3. Do you have any civil judgments against you or any civil penalty under the UK Immigration Acts?

Yes	Go to question F4	No	Go to question F5

F4. Please give details below for each civil judgment or any civil penalty under the UK Immigration Acts, starting with the most recent one. If you have received more than two civil judgments and / or civil penalties under the UK Immigration Acts, please photocopy this page and enclose it with this form.

Civil judgment / civil penalty 1									
Details of judgment or civil penalty									
Date of judgment or civil penalty									
Day     Month     Year       D     D     M     M									
Country where judgment was made									
Civil judgment / civil penalty 2									
Details of judgment or civil penalty									
Date of judgment or civil penalty									
Day     Month     Year       D     D     M     M     Y     Y									
Country where judgment was made									
F5. Have you ever been charged or indicted in any country with a criminal offence for which you have not yet been tried in court?									
Yes Go to question F6 No Go to question F7									
F6. Details of offence									

F7. In either peace or war time have you ever been involved in, or suspected of involvement in, war crimes, crimes against humanity or genocide?									
Yes	Go to question F8	No	Go to question F9						
F8. Provide details of the war, humanity or genocide crime									
F9. Have you ever been involved in, supported or encouraged terrorist activities in any country?									
Yes	Go to question F10	No	Go to question F11						
F10. Provid	F10. Provide details of the terrorist activity								
	you ever been a member of, or give ∣in terrorism?	en suppor	t to, an organisation which has been						
Yes	Go to question F12	No	Go to question F13						
F12. Provi	de details of the terrorist organisati	on							
	F13. Have you, by any means or medium, expressed views that justify or glorify terrorist violence or that may encourage others to commit terrorist or other serious criminal acts?								
Yes	Go to question F14	No	Go to next section						
F14. Provide details of those terrorist views									

## Definitions

For the purpose of answering questions **F7** to **F14**, the following information provides guidance on actions which may constitute war crimes, crimes against humanity, genocide, or terrorist activities.

This guidance is not exhaustive. The full definitions of war crimes, crimes against humanity and genocide can be found in Schedule 8 of the International Criminal Court Act 2001 at www.opsi.gov.uk/acts/ acts2001/20010017.htm or purchased from The Stationery Office (telephone 0870 600 5522). It is your responsibility to satisfy yourself that you are familiar with the definitions and can answer the questions accurately.

#### War crimes

Grave breaches of the Geneva Conventions committed during an armed conflict. This includes an internal armed conflict and an international armed conflict. The types of acts that may constitute a war crime include wilful killing, torture, extensive destruction of property not justified by military necessity, unlawful deportation, the intentional targeting of civilians and the taking of hostages.

### Crimes against humanity

Acts committed at any time (not just during armed conflict) as part of a widespread or systematic attack, directed against any civilian population with knowledge of the attack. This would include offences such as murder, torture, rape, severe deprivation of liberty in violation of fundamental rules of international law and enforced disappearance of persons.

#### Genocide

Acts committed with intent to destroy, in whole or in part, a national, ethnical, racial or religious group.

#### **Terrorist activities**

Any act committed, or the threat of action, designed to influence a government or intimidate the public and made for the purposes of advancing a political, religious or ideological cause and that involves serious violence against a person; that may endanger another person's life; creates a serious risk to the health or safety of the public; involves serious damage to property; is designed to seriously disrupt or interfere with an electronic system.

## Organisations concerned with terrorism

An organisation is concerned with terrorism if it commits or participates in acts of terrorism; prepares for terrorism; promotes or encourages terrorism (including the unlawful glorification of terrorism); or is otherwise concerned in terrorism.

## Section G - Public Funds

This section asks you whether or not you have ever claimed any public funds and specific details about any claims you have made. It is mandatory to complete this section. If you fail to do so, you application will be invalid.

G1. Are you currently receiving or have you ever receiving	ved public funds in the UK?
--	-----------------------------

Yes
-----

- go to Question G2 No

- go to next section

## G2. Tick the relevant box(es) to show which of these are being received.

_			_
	ŀ	Attendance Allowance	Carer's Allowance
	C	Child Benefit	Child Tax Credit
	C	Council Tax Benefit	Disability Living Allowance
		Housing or homelessness assistance · (Go to question G3)	Housing Benefit
		ncome-Based Jobseeker's Allowance	Income Support
	5	Severe Disablement Allowance	Social Fund Payment
	ę	State Pension Credit	Working Tax Credit
		ncome Related Employment & Support Allowance - ESA (IR)	Council Tax Reduction
	F	Personal Independence Payment	Universal Credit

## G3. Has housing been provided to you as a result of this assistance?

Yes	- Go to	question G4	No		- Go to next <b>section</b>
-----	---------	-------------	----	--	-----------------------------

## G4. What is the name of the local authority or housing association that provided the housing?

## G5. Was the housing provided as part of an agreement with your employer?

Yes

Tier 5 (Temporary Worker) Application Form - (Version 04/17) - page 22

No

## **Section H - Reference numbers**

This section asks you to provide details of any Home Office reference numbers that you might have which would have appeared on any documents or correspondence we have previously sent to you. You will also be asked for your current and any previous National Insurance numbers.

Please note that this application will not be valid if this section is not completed.

H1. Please provide your Immigration Health Surcharge reference number (IHS):

	Н	S											
H2.	H2. Have you ever had any Home Office reference numbers assigned to you?												
	Yes			]- G	o to (	ques	tion	H3				No	- Go to question H4
H3.	H3. Your Home Office reference numbers												
на	H4. Do you have a National Insurance number?												
				1									
	Yes			- Gi	o to (	ques	stion	H5				No	- Go to question H6
H5	Nat	iona	l Ins	urai	ncel	Num	her						
											1		
H6.	Hav	e vo	na na	evic	ously	/ had	dad	liffer	rent	Nati	onal	Insurance	number?
	Yes	-		1	o to o							No	- Go to next section
	103			]-0	0 10 1	quee							
H7.	Nati	iona	l Ins	urar	nce r	านm	ber						
											]		

## Section I - Contact details in the UK

This section asks you to provide your contact details including your address, contact telephone numbers, e-mail address, etc.. These details may be used if we need to contact you about your application. You can also choose to have a designated correspondence address that is different to your home address. The addresses you give must be within the UK.

Please note that this application will not be valid if this section is not completed.

## **I1.** Please give your telephone numbers and indicate which is your preferred contact number.

Telephone number     Preferred Contact (tick)													ck)			
Home																
Work																
Mobile																
I2. Email address																
I3. Address																
House number or name																
Street name																
Town/City																
County																
Postcode																
I4. When did you move	to this a	ddre	ss?													
Day Month	Yea	r														
D D M M	Y	Y	Y	Y												
I5. Is this also your cor	responde	ence	add	ress	?											
Yes go to n	ext sectio	n				No			Go	to qı	uesti	on le	6			
l6. What is your corresp	ondence	e ado	dres	s?												
House number or name																
Street name																
Town/City																
County																
Postcode																

## Section J - Previous addresses

This section asks you to provide details about any previous addresses you may have lived at within the last five years together with any addresses you may have lived at within Northern Ireland.

Please note that this application will not be valid if this section is not completed.

## J1. Have you lived at any other address in the UK within the past 5 years?

Yes	Yes go to question J2						No					Go to next section						
J2. Address	i																	
House numb	er or name																	
Street name																		
Town/City																		
County																		
Postcode																		

## J3. Date moved to this address

Day	Month	Year							
D D	MM	Y Y Y Y							

## J4. Date moved from this address

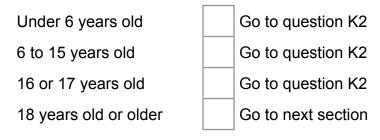
Day	y	Мо	nth	Year						
Μ	Μ	Μ	М	Y	Υ	Y	Y			

## Section K - Parent or legal guardian details

This section asks you questions about your care and living arrangements in the UK and about your parents or legal guardians.

Please note that this application will not be valid if this section is not completed.

#### K1. Are you:



## K2. Are you in local authority care in the UK?



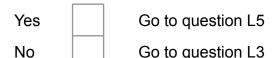
## Section L - Attributes

You must complete all questions in this part of the form that apply to you. Please note that the application will not be valid if it is not completed.

## L1. Under which sub-category of Tier 5 are you applying for leave?

Creative and sporting	Go to question L34
Charity worker	Go to question L34
Religious worker	Go to question L34
Government authorised exchange	Go to question L2
International agreement	Go to question L6

## L2. Are you currently being sponsored by a government or international scholarship agency?



L3. Were you previously sponsored by a government or international scholarship agency?

Go to question L5

## L4. Did this sponsorship, by a government or international scholarship agency, end within the last 12 months?

Yes	Go to question L5
No	Go to question L5

## L5. Have you been awarded a UK degree/PGCE/PGDE or completed at least one year's PhD study whilst you have been in the UK?

Yes	

No

No

Go to question L34

Go to question L34

## L6. Under which International Agreement sub-category are you applying?

As a private servant in a diplomatic household - Go to question L7

As someone providing a service under contract as set out in GATS or similar trade agreement – Go to guestion L8

As an employee of an overseas government or international organisation – Go to auestion L34

## L7. What is the name of the individual who is employing you?

				-	 	-				
Go to question	on L34									

# L8. Are you applying to continue to work for the same sponsor under the same contract of services as when you were last granted entry clearance or leave?

Go to question L9

### L9. Are you applying as a Contractual Service Supplier or Independent Professional?

As a Contractual Service Supplier

Go to question L10

As an Independent Professional

No

Go to question L27

Go to question L16

Go to guestion L16

Go to question L16

## L10. What is the name of the company that is providing the service to the sponsor in the UK?

14												

# L11. What is the address of the company that is providing the service to the sponsor in the UK?

House number or name									
Street name									
Town/City									
County									
Postcode									

# L12. In which country is the company located that is providing the service to the sponsor in the UK?

1											i 1
1											( I
1											( I
1											( I

## L13. Have you been an employee of this company for more than 12 months?

Yes	
No	

## L14. In which sector is the service you are providing?

Legal services

Accounting services

Taxation services

Architectural services

Urban planning and landscape architectural services

Engineering services

Integrated engineering services

Tier 5 (Temporary Worker) Application Form - (Version 04/17) - page 28

Advertising	Go to question L15
Management consulting services	Go to question L16
Services related to management consulting	Go to question L16
Technical testing and analysis services	Go to question L16
Translation services	Go to question L15
Interpretation services****	Go to question L16
Site investigation services	Go to question L16
Book keeping services*	Go to question L16
Computer-related services**	Go to question L16
Related scientific and technical consulting services****	Go to question L16
Environmental services****	Go to question L16
Research and development services****	Go to question L16
Market research and opinion polling**	Go to question L16
Medical (including psychologists) and dental services****	Go to question L16
Vetinary services****	Go to question L16
Midwives services****	Go to question L16
Services provided by nurses, physiotherapists and paramedical personnel****	Go to question L16
Chef de cuisine****	Go to question L25
Fashion models****	Go to question L25
Maintenance and repair of vessels***	Go to question L16
Maintenance and repair of rail and transport equipment***	Go to question L16
Maintenance and repair of motor vehicles, motorcycles and snowmobiles***	Go to question L16
Maintenance and repair of road transport equipment***	Go to question L16
Maintenance and repair of aircraft and parts thereof***	Go to question L16
Maintenance and repair of metal products, of (non-office) machinery, of (non-transport and non-office) equipment and of personal and household goods***	Go to question L16
Travel agencies and tour operator services****	
Tourist guide services****	Go to question L16
Entertainment services (other than audio-visual)****	Go to question L25

If the sector is marked \*, your employer must be based in one of the following countries and you must be either a national of that country or permanently resident there: Antigua and Barbuda, the Bahamas, Barbados, Belize, Chile, Columbia, Dominica, Dominican Republic, Grenada, Guyana, Haiti, Jamaica or Peru.

If the sector is marked \*\*, your employer must be based in one of the following countries and you must be either a national of that country or permanently resident there: Antigua and Barbuda, the Bahamas, Barbados, Belize, Columbia, Dominica, Dominican Republic, Grenada, Guyana, Haiti, Jamaica or Peru.

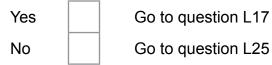
If the sector is marked \*\*\*, your employer must be based in one of the following countries and you must be either a national of that country or permanently resident there: Antigua and Barbuda, the Bahamas, Barbados, Belize, Colombia, Dominica, Dominican Republic, Grenada, Guyana, Haiti, Jamaica.

If the sector is marked \*\*\*\*, your employer must be based in one of the following countries and you must be either a national of that country or permanently resident there: Antigua and Barbuda, the Bahamas, Barbados, Belize, Dominica, Dominican Republic, Grenada, Guyana, Haiti, and Jamaica.

#### L15. Do you hold relevant qualifications in advertising or translation services?

Yes	Go to question L17
No	Go to question L25

## L16. Do you hold a qualification at degree level or equivalent?



#### L17. Country of award


#### L18. State if applicable

lesson and the second s											

## L19. Level of qualification

## L20. Name of institution or body which awarded the qualification

L21. Course length														
L22. Course subject														 
L23. Grade awarded														
L24. Year of award														
Day Month	Yea	r												
D D M M	Y	YY	Y											
L25. What professio	nal quali	fications	s do yo	u hol	d?									
L26. Do you have 3	vears or I	more pr	ofessio	nal e	xper	rienc	e in	this	ser	vice	?			
	-	-			•									
Yes	Go to qu													
No	Go to qu	estion L3	34											
L27. What is the nar	ne of you	r busine	ess?											
L28. What is the add	lresss of	your bu	siness	?										
House number or nan	ne													
Street name														
Town/City														
County														
Postcode											1			
L29. In which count	ry is your	' busine	ss loca	ted?										
										<u> </u>		<u> </u>	<u> </u>	

### L30. In which sector is the service you are providing to the UK sponsor?

Legal services

Architectural services

Urban planning and landscape architectural services

Engineering services

Integrated engineering services

Management consulting services

Services related to management consulting

**Translation services** 

**Computer-related services** 

**Research and development services** 

Market research and opinion polling

#### L31. Do you hold a qualification at degree level or equivalent?

Yes

No

Go to question L17

Go to question L32

#### L32. What professional qualifications do you hold?

#### L33. Do you have 6 years or more professional experience in this service?

Yes No

			TIEF	R 5 (	TEM	IPOF	RAR	Y WO	ORK	ER)	APF	PLIC	ATIC	ON F	ORN	1			
L34. Do you	u hav	ve a (	Cert	ifica	te o	f Spo	onso	orshi	ip?										
Yes			Go	to qu	uesti	on L	35												
No Go to question L37																			
						-													
L35. Certifi	cate	of Sj	pons	sors	nıp ı	reter	enc	e nu	mbe	er 				1					
L36. Date C	Certifi	icate	of	Spor	isor	ship	ass	igne	d										
Day	_	Мо	nth	1		Ye	ear		1										
DD		Μ	Μ		Y	Y	Y	Y											
L37. Spons	or's	nam	е	1	1	1	1		1	1	1	1	1	1					
L38. Spons	or's	addr	ess																
House numb																			
Street name																			
Town/City																			
County																			
Postcode																<u> </u>	<u> </u>	1	
L39. What i	is the	rati	ng o	of yo	ur s	pon	sor?	,		1	1	1	1						
A - rated													Go	to qu	uesti	on L	40		
A - rated pre	emiun	n											1	-	uesti				
A - rated (Si			/ledi	um s	ized	Ent	erpri	se (S	SME	+))			1	-	uesti				
B - rated							·						Go	to qu	uesti	on L	41		
													]						
L40. Is you	r spo	1		_			y ma	ainte	nan	ce fo	or yo	ou?							
Yes		-	-	uesti															
No		Go	to qı	uesti	on L	41													
L41. Can y	ou sl	how	that	you	me	et th	e m	ainte	enan	ce r	equi	rem	ent?	)					
Yes		1		Jesti							-								

YesGo to question L42NoGo to question L43

# L42. What supporting evidence have you sent in order to prove you have access to £945 available funds?

																	Tic	k to	sho	w	
	Building society pass book covering a consecutive 90 day period ending no more than 31 days before the date of application.																				
		erson y pei											•								
	Letter from a financial institution regulated by the Financial Services Authority or by the appropriate home regulator, confirming funds and covering a consecutive 90 day period ending no more than 31 days before the date of application.																				
	Letter from a bank or building society confirming funds and that they have been in the bank for at least a consecutive 90 day period ending no more than 31 days before the date of application.																				
L43	. Yoi	ur jo	b titl	le																	
		e you ntrac			-			-							nal a	agre	eme	ent s	ub-	categ	jory
	Ye	es		Go	to n	ext s	ectio	on													
	No	0		Go	to q	uesti	on L	.45													

## L45. Gross annual salary (not including allowances)

	1		

## L46. Annual allowances (if any)

ſ					
1					
1					
1					
14					

## SECTION 3 - DECLARATIONS

## Section M – Applicant's Declaration

The applicant must sign below to show they have read and understood the following declaration. It must be signed by the applicant personally and not by a representative or other person acting on their behalf. If the applicant is under 18, their parent or legal guardian should sign on their behalf.

#### Declaration

The information given in my application is complete and is true to the best of my knowledge and belief.

The photographs I have submitted with my application are a true likeness of me.

The documents I have submitted in support of my application are complete and correct to the best of my knowledge and belief.

I agree to co-operate with Home Office officials, or any other person charged by the Secretary of State for the Home Office with conducting pre-issue and post-issue checks in relation to this application.

If there is a material change in my circumstances or any new information relevant to this application becomes available before it is decided, I will inform the Home Office.

I am aware that the rules and requirements for applications may change in the future and that I should not assume the current rules and requirements will continue to apply.

I agree to the Home Office using the data provided in this application in accordance with its Information Charter. I understand that my details may in certain circumstances be passed to other people, including fraud prevention agencies, to prevent and detect fraud, money laundering and other crimes. I also understand that the Home Office may receive information about me.

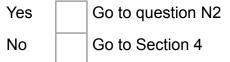
I understand that if I am informing the Home Office that I have changed my gender, these details may in certain circumstances be shared with other Home Office colleagues. I consent to this, where necessary and understand that this information will only be shared in limited circumstances relating to identity and security in line with Section 22 of the Gender Recognition Act. I am aware they will otherwise be treated in confidence and that my rights under the Equality Act 2010, Data Protection Act 1998 and Article 8 of the European Convention on Human Rights will be unaffected.

Applicant's signature Parent/legal guardian signature if applicant is under 18				
	Date	Month	Year YYYYYY	

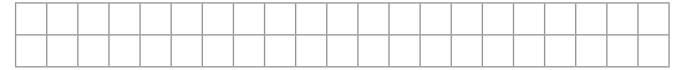
### Section N - Representative's Details

This section asks you to provide details of your appointed representative such as their name, address and contact details. It also asks whether or not they are appropriately registered or regulated to provide immigration advice.

### N1. Is a representative acting for you in relation to this application?



### N2. Name of the representative's organisation



### N3. Contact name of representative

Family name:									
Given name:									
Title:									 

#### N4. Representative's address

House number or name:									
Street name:									
Town/city:									
County:									
Postcode:							 		

#### N5. Representative's telephone number

N6.	Rep	orese	entat	tive's	s em	nail a	addr	ess							
N7.	Rep	orese	entat	tive':	s fax	nui	mbe	r							

### N8. Who is your representative regulated or approved by?

Tick to confirm

Office of the Immigration Service Commissioner (OISC)	Go to question N9
The Law Society	Go to next section
The Law Society of Scotland	Go to next section
 The Law Society of Northern Ireland	Go to next section
The General Council of the Bar of Northern Ireland	Go to next section
 The Institute of Legal Executives	Go to next section
The General Council of the Bar	Go to next section
The Faculty of Advocates	Go to next section
 Not regulated	

### N9. What is your representative's OISC registration number?

10												

### Section O - Representative's Declaration.

If you are a representative acting in relation to this application, you must complete the declaration below to show you have read and understood the representative's declaration and to confirm that you are authorised to act on behalf of the applicant(s).

I have been appointed by the applicant(s) to act on their behalf in relation to this application which has been submitted online to the Home Office.

I confirm that I am aware of the contents of this application, including its supporting documents, and that the application is, to the best of my knowledge and belief, true and correct.

I confirm that I will promptly give the applicant all correspondence I receive from the Home Office about this application.

I am permitted to give immigration advice and immigration services by virtue of section 84 of the Immigration and Asylum Act 1999.

I am aware that it is an offence to do an act which facilitates a person who is not a citizen of the European Union to commit a breach of immigration law, knowing or having reasonable cause to believe that the act has this effect.

#### Representative's signature:

And name of representative's organisation:



### **SECTION 4 - SUPPORTING DOCUMENTS**

Fill in this part of the form to help us make sure that we have received your documents and to keep a record of them while they are with us.

From list "A", tell us how many of each of the listed documents you have sent with this application. This is a standard list. You should only send in the documents from this list that are required for your application. At "B", list any other documents you have sent and state how many in each case. Continue on a separate sheet if necessary.

A. Type of document	How many?
Passports	
Biometric Residence Permit and/ or travel documents	
Police registration certificates	
Evidence of care arrangements if you are under 18 years old	
Passport Photographs	
Evidence of exceptional circumstances which prevented me from submitting my application in-time	
Evidence of 12 months employment for contractual service suppliers	
Evidence of qualifications for contractual service suppliers and independent professionals	



Additional Information for form TIER 5 (TEMPORARY WORKER)

version 4/2017

### Application For A Grant Of Leave And Biometric Immigration Document Under Tier 5 (Temporary Worker)

### Additional Information For Making A Tier 5 Application

This document provides additional information to help you complete your Tier 5 application form if you are applying in the United Kingdom.

The application form is available from the Gov.uk website: <u>www.gov.uk/government/publications/application-to-extend-stay-in-uk-form-</u> <u>tier-5-temporary-worker</u>.

Please check that this is the current form and additional information for use on the date that you apply.

This form is to be used for applications made on or after 6 April 2017

### INTRODUCTION

This document provides information to help you to complete the Tier 5 (Temporary Worker) application form. For further information on Tier 5 (Temporary Worker) of the Points-Based System policy please see the relevant paragraphs of the Immigration Rules and the Tier 5 (Temporary Worker) policy guidance notes. These documents are available on the Gov.uk website at: www. gov.uk/government/organisations/uk-visasand-immigration

All the above documents are available in Welsh, Braille, large print, audio and other alternative formats on request. For further information on alternative formats, and how to obtain these, please contact the Customer Contact Centre on 0114 207 4074.

### WHO SHOULD APPLY USING THIS FORM?

This application form should only be completed by individuals who are already in the United Kingdom. Application forms for individuals applying from outside the United Kingdom can be found on the Gov.uk website at: www.gov.uk/browse/visas-immigration/ work-visas

You should use this application form to apply for limited leave if you are:

- currently in the United Kingdom and wish to make an initial application under Tier 5 (Temporary Worker);
- currently in the United Kingdom as a main applicant under Tier 5 (Temporary Worker) seeking a change of employment or to extend your leave for a further period within your existing immigration category.

Application forms for individuals applying for indefinite leave (settlement) can be found on the Gov.uk website at: <a href="http://www.gov.uk/browse/visas-immigration/settle-in-the-uk">www.gov.uk/browse/visas-immigration/settle-in-the-uk</a>

This application form should not be used by dependants of main applicants. A separate application form titled 'Points-Based System - Dependants Application Form' is available for this purpose and can be found on the Gov.uk website at <u>www.gov.uk/government/</u> <u>publications/application-for-a-grant-of-leave-</u> <u>tier-1-2-or-5-pbs-dependant</u>

Please note: Turkish nationals who have accrued employment rights under Decision 1/80 of the Turkey ECAA Association Council do not require sponsorship. More information on Decision 1/80 rights is available on the Gov.UK website: www.gov.uk/government/ publications/ecaa-turkish-employedapplications

### SUBMITTING A VALID APPLICATION

You will only be considered to have submitted a 'valid' application if the following have been complied with:

- the correct application form must be completed and submitted
- the correct application fee must be paid
- your valid passport, biometric residence permit (BRP) if applicable or travel document must be provided, unless it is not available for one of the reasons specified on the application form
- the mandatory sections in the application form must be completed
- two identical passport-size photographs of you with your full name written on the back of each one must be supplied
- two identical passport-size photographs of any dependants who are applying with you with their full name written on the back of each one must be supplied.
- the correct payment has been made towards the Immigration Health Surcharge, if applicable.

The photographs provided must be in the format specified in the separate photograph guidance, which can be found on the Gov.UK website at <u>www.gov.uk/photos-for-passports</u>.

Please ensure that they are placed in a small sealed envelope attached to section 2 of the form as instructed there - and without any staples, clips, pins or anything else which could mark or damage the photographs.

If the application is successful, the

photographs provided will be reproduced on your BRP.

If you are required to register with the police, you must also include your Police Registration Certificate with your application.

If your application does not comply with the above, it will be rejected as invalid.

You are required to answer all questions in this application form truthfully. It is a criminal offence to make a false statement in this application, and it may also lead to refusal of your application.

### **BIOMETRIC RESIDENCE PERMIT**

A leaflet explaining the Biometric Residence Permit including the application process is available to download at the following location:

### www.gov.uk/biometric-residence-permits

### **Supporting Evidence**

It is your responsibility to provide the evidence to support any statements made in your application. You must satisfy us that the requirements for the category under which you have applied have been met. We must be satisfied, by considering the evidence provided that you meet the necessary criteria.

You must ensure that all of the necessary supporting documentation is provided at the time the application is submitted. Only those documents specified in the application form and set out in detail in the Tier 5 (Temporary Worker) policy guidance will be considered acceptable for the purposes of establishing that you are awarded points in any scoring area.

You must be selective in submitting evidence, as sending large amounts of irrelevant or poor quality documentation may delay the consideration of the application. It is only necessary to submit evidence that is directly appropriate to the application as requested, as unrelated evidence cannot be considered for points scoring.

Any documentary evidence that you provide should be original (unless otherwise stated). Where a document is not in English or Welsh, the original must be accompanied by a fully certified translation by a professional translator. This translation must include details of the translator's credentials and confirmation that it is an accurate translation of the original document. It must also be dated and include the original signature of the translator.

We will return your passport(s) and other documents by recorded delivery. If you would like them to be returned by Special Delivery, you must provide a prepaid Special Delivery envelope which is large enough. If your application is successful, your BRP will be sent to you separately by secure delivery.

### **QUESTION-SPECIFIC INFORMATION**

Further advice on specific questions in the application form is detailed below.

**B1 - B4.** Enter your full name and other details exactly as they appear in your passport or travel document.

### B5. Nationality

You should state the country of which you are a national.

## B5a & B5b. If you are a dual national or have held a previous nationality?

If you currently hold any nationalities other than the one entered in **B5**, or if you have previously held another nationality which you no longer hold, you must provide the details.

### B7. You should indicate your current relationship status.

This status may be:

Married – a person legally married;

• Civil partner – a person in a same sex relationship and who has gone through a legal ceremony in the UK under or by virtue

of the Civil Partnership Act 2004, or in the country of your residence;

• Unmarried partner – a person in a heterosexual or same sex relationship like a marriage or civil partnership, which has been subsisting for two years or more but is not married or in a civil partnership;

• Widow/widower – a person whose spouse has died and has not re-married or is not currently in an unmarried relationship that has subsisted for more than two years;

• Single – a person who is unmarried and not in a relationship that has subsisted for two or more years;

• Separated – a person legally married in or outside the UK but no longer living with your married partner;

• Divorced – a person married in or outside the UK whose marriage has been legally dissolved;

• Dissolved civil partnership – a person who has been in a civil partnership which has been legally dissolved;

• Separation Order – a separated person who remains in law the civil partner of the other person.

## B8 & B9. Are you currently known, or have you ever been known, by any other name(s) than those given above?

You must provide full details, including supporting evidence (please also see the section of this document entitled 'Supporting Evidence'), of any other name or names by which you are known or have been known. If you submit documentation in support of this application that refers to you by a name which you have not provided to us, we will not consider that documentation. We do not need to know about informal nicknames.

C1. Please give details of your valid passport or travel document. (If your current leave is shown on a previous passport or travel document, this must also be provided). Please note that for the application to be valid and complete your valid passport/travel document must be provided unless it is not available for one of the reasons specified below:

**Document Number** Passport/travel document numbers are unique to an individual and their passport. It will be clearly shown and is often found on the same page as the photograph.

**Nationality** This is the nationality indicated on your passport or travel document.

**Dates of issue** This is the date the passport or travel document was issued and it is often found on the same page as the photograph.

**Date of expiry** This is the date the passport or travel document expires and it is often found on the same page as the photograph

**Country of issue** This is the country in which the passport/travel document was issued. It is often found on the same page as the photograph.

## **D1.** Have you been issued with a biometric residence permit (BRP)? A BRP is a card which holds:

- your biographic details (your name, and your date and place of birth); and
- your 'biometric information' (fingerprints and facial image).

It also shows your immigration status and your entitlements while you are in the UK.

### D2. BRP number

If you have previously been issued with a BRP, you should provide the unique reference number shown on your card.

## D4. Have you reported this to the Home Office card management service?

You should have reported any lost or stolen BRP to the police and to the Home Office card management service.

The police should have given you a police report and/or crime reference number. The loss or theft of your BRP should have been

reported to the Home Office. More information about BRPs can be found on the Gov.UK website at <u>www.gov.uk/biometric-residence-permits</u>

## D11. Is this person your parent or legal guardian?

Under Biometric Registration Regulations, any child under the age of 16 who is required to provide a record of their fingerprints and/ or a photograph, must have them taken in the presence of a responsible adult who is the child's parent or guardian, or another person who for the time being takes responsibility for the child. If there is any reason preventing a parent/legal guardian from accompanying the child, the parent/legal guardian must nominate the responsible adult who will be accompanying the child. The responsible adult accompanying any child under the age of 16 must provide an acceptable form of identification, such as a passport or driving licence. If that person is not the parent or guardian of the child, they must have a letter from the parent or guardian confirming that they are a responsible adult who has been authorised to accompany them.

## E1. What is your current immigration status?

Please select your current immigration status. Your immigration status is the type of leave you currently hold.

Leave to enter' means that you currently have permission to be in the UK based on leave/ entry clearance (visa) that was issued to you before you entered and/or when you entered the UK.

'Leave to remain' means that you were already in the UK when we issued your current permission to stay, and we issued it within the UK.

A 'limited period' means that your leave/entry clearance/visa has an expiry date, and we have not given you unlimited, otherwise known as 'indefinite', permission to stay.

Applications for leave to remain will fall for refusal if you have overstayed beyond the end of the last period of leave to enter or remain you were granted. The only exceptions are where your application is made:

• within 14 days of your previous leave expiring and we consider there is a good reason beyond your / your representative's control, provided in or with the application, why the application could not be made in time; or

• following the refusal of a previous application for leave which was made intime or to which the exception outlined above applied, and within 14 days of:

• the refusal of the previous application for leave; or

• the expiry of any leave which has been extended by section 3C of the Immigration Act 1971; or

• the expiry of the time limit for making an in-time application for administrative review or appeal (where applicable); or

• any administrative review or appeal being concluded, withdrawn or abandoned or lapsing

Please read the Tier 5 (Temporary Worker) policy guidance for more information <u>www.</u> <u>gov.uk/government/publications/guidance-on-</u> <u>application-for-uk-visa-under-tier-5-temporary-</u> <u>worker</u>

### E2. What is your current grant of leave?

This is the immigration category in which you were last given leave to enter or remain. Please select your current or most recent category. If you don't have current leave, select the category in which you most recently had leave to enter or remain.

If you do not have leave as a Tier 5 (Temporary Worker) Migrant, you can switch into that category if you have, or were last given, leave in one of the following categories as a:

• Sports Visitor - you can apply to switch into the Tier 5 (Temporary Worker) Creative and Sporting sub-category if you were

assigned a valid Certificate of Sponsorship before you came to the UK.

• Entertainer Visitor - you can apply to switch into the Tier 5 (Temporary Worker) Creative and Sporting sub-category if you were assigned a valid Certificate of Sponsorship before you came to the UK.

• Overseas Government Employee -(granted under paragraphs 160-162 and 164-165 of the Immigration Rules) you can apply to switch into the Tier 5 (Temporary Worker) International Agreements subcategory.

• Qualifying Work Permit Holder

• you can apply to switch into the Tier 5 (Temporary Worker) International Agreement sub-category provided your Certificate of Sponsorship shows that you are being sponsored as an overseas government employee or an employee of an international organisation and you will be continuing in employment with the same organisation.

• you can apply to switch into the Tier 5 (Temporary Worker) Government Authorised Exchange, sub-category provided you were previously issued with a work permit for the purpose of employment as a sponsored researcher, and you have been granted a Certificate of Sponsorship to continue this employment.

• Students (paragraphs 57-62 of the Immigration Rules), Students Re-Sitting an Examination (69A-69F), Student Nurses (63-67), Student Union Sabbatical Officers (87A-87F), People Writing up a Thesis, Postgraduate Doctors and Dentists or Tier 4 (General) Migrants (245ZT-245ZY) can apply to switch into the Tier 5 (Temporary Worker) Government Authorised Exchange sub-category, provided they:

 have lawfully obtained a UK bachelors, masters degree, PGCE or PGDE during their last grant of leave and  are being sponsored to undertake postgraduate professional training or work experience which is required to obtain a professional qualification or registration in the same professional field as their qualification described above; or

 are being sponsored to undertake an internship for up to 12 months which is directly described above;

and

• will not be filling a permanent vacancy such their employer does not intend to employ them in the UK at the end of the period of work experience or training.

If you are not in one of these categories, you cannot switch into the Tier 5 (Temporary Worker) Migrant category whilst you are in the UK and it is likely we will refuse your application.

You can apply to extend your stay for the maximum period allowed in your specific subcategory if you are already in the UK and were last given leave to enter or remain as a:

• Tier 5 (Temporary Worker) Creative and Sporting;

• Tier 5 (Temporary Worker) Religious Workers;

• Tier 5 (Temporary Worker) Charity Workers;

• Tier 5 (Temporary Worker) Government Authorised Exchange;

• Tier 5 (Temporary Worker) International Agreements.

You will not be able to change into a different sub-category while you are in the UK. If you do not have leave in one of these categories, we are likely to refuse your application.

### E3. Were you required to register with the police as a condition of your current or last grant of leave in the UK?

Certain nationalities are required to register with the police as a condition of their leave.

If this condition applied to you, you will have been instructed to register with your local police department when you were granted your last period of leave in the UK. The requirement to register with the police also features on your visa or your BRP, if you are required to have one.

You must submit your **Police Registration Certificate** as part of your application. For detailed guidance about Police Registration Certificates, visit the Gov.uk website at: <u>www.</u> <u>gov.uk/government/publications/police-regis-</u> <u>tration</u>

## E8. Are you currently waiting for a decision on any other application made to the Home Office?

If you have made an application to the Home Office which has not yet been decided and your leave has expired, this application will be treated as a variation of that application. If that application has already been decided and it has been refused, you cannot make a new application until any appeal you may have against that refusal is finally determined or the time limit for appealing has expired.

## E10. Are you currently waiting for a decision on an immigration appeal to the Asylum and Immigration Chamber (AIC)?

If you have an appeal outstanding, you cannot make a new application until that appeal is finally determined. Any further representations should be sent to the AIC to link to the appeal papers. Alternatively, you can withdraw the appeal and make a new application.

This may apply to you if your last application for leave in the UK was refused and you were given a right of appeal against that decision and you have lodged an appeal with the AIC.

Under Section 3C of the Immigration Act 1971, a person may not make an application for a variation of their leave to enter or remain in the UK while their leave is extended by that section other than seeking to vary the original application while it remains undecided.

This includes any period when the application for variation is neither withdrawn nor decided or the period when an appeal under Section 82(1) of the Nationality, Immigration and Asylum could be brought or remains pending. If you have an appeal outstanding or you are still in the limited period when you could lodge an appeal, then you should not make a fresh application.

The period during which you are able to lodge an appeal after an application has been refused is usually five or ten working days from the date that the refusal decision was served or sent to you. If you are unsure about this, then you should carefully read the letters and forms sent to you with the refusal decision.

## F1. Have you been convicted of any criminal offence in the UK or any other country?

We routinely conduct eligibility and background checks. You should ensure that you fully disclose all information which could be relevant to your application and be aware that the failure to do so could result in your application being refused.

We will carry out criminal record checks on all applicants and dependants. You must declare all convictions, regardless of whether they are spent or unspent.

# F2. Please give details below for each criminal conviction, starting with the most recent. If you have received more than two convictions, please photocopy this page and enclose it with this form.

You must give details of all spent and unspent criminal convictions. This includes road traffic offences but not fixed penalty notices (such as speeding or parking tickets) unless they were part of a sentence of the court. This includes all drink-driving offences.

### F3. Do you have any civil judgments against you or any civil penalty under the UK Immigration Acts?

A Civil Judgement is where a court has ordered you to pay money to another person/ party usually because of damages or monetary loss incurred by that person/party. A Civil Penalty under a UK Immigration Act would be a financial penalty imposed on you, for example, as a result of the failure to check an employees immigration status.

### F7. In either peace or war time have you ever been involved in, or suspected of involvement in, war crimes, crimes against humanity, or genocide?

War Crimes are grave breaches of the Geneva Conventions committed during an armed conflict. This includes an internal armed conflict and an international armed conflict.

The types of acts that may constitute a war crime include:

- wilful killing;
- torture;

• extensive destruction of property not justified by military necessity;

• unlawful deportation;

• the intentional targeting of civilians and;

- the taking of hostages.
- Crimes against humanity;

• Acts committed at any time (not just during armed conflict) as part of a widespread or systematic attack, directed against any civilian population with knowledge of the attack. This would include offences such as murder, torture, rape, severe deprivation of liberty in violation of fundamental rules of international law and enforced disappearance of persons;

• Genocide;

• Acts committed with intent to destroy, in whole or in part, a national, ethnic, racial or religious group.

This guidance is not exhaustive. The full definitions of war crimes, crimes against humanity and genocide can be found in Schedule 8 of the International Criminal Court Act 2001. This can be found at www. opsi.gov.uk/acts/acts2001/ukpga\_20010017\_

en\_1 or purchased from The Stationery Office (telephone 0870 600 5522). It is your responsibility to satisfy yourself that you are familiar with the definitions and can answer the questions accurately.

### F9. Have you ever been involved in, supported or encouraged terrorist activities in any country?

Terrorist activities are any act committed, or the threat of action, designed to influence a government or intimidate the public and made for the purposes of advancing a political, religious or ideological cause and that involves serious violence against a person; that may endanger another person's life; creates a serious risk to the health or safety of the public; involves serious damage to property; is designed to seriously disrupt or interfere with an electronic system.

### F11. Have you ever been a member of, or given support to, an organisation which has been concerned in terrorism? An organisation is concerned with terrorism if it commits or participates in acts of terrorism; prepares for terrorism; promotes or

encourages terrorism (including the unlawful glorification of terrorism); or is otherwise concerned in terrorism.

**G1.** Are you currently receiving or have you ever received public funds in the UK? If you require more information on public funds, please see the Home Office's public funds guidance. This can be found at <u>www.</u> gov.uk/government/publications/public-funds

## G5. Was the housing provided as part of an agreement with your employer?

If your housing is provided by a local council or housing association as part of an agreement with your employer, you will be asked to provide evidence of that agreement. You must submit an original letter from the relevant body.

#### H1. Please provide your Immigration Health Surcharge reference number

As part of your application you may be required to pay the Immigration Health Surcharge. Before going any further, you will need to assess the likely cost using the online portal <u>www.gov.uk/healthcare-</u> <u>immigration-application</u>. Once the assessment has been completed you will receive a unique reference number which you enter on this application form.

## H2. Have you ever had any Home Office reference number assigned to you?

All Home Office applications are given an individual reference number. This allows us to track and link past applications. You should provide your full Home Office reference number if you have one. This number can be found on any previous Home Office correspondence. You may have numerous Home Office reference numbers. If so, you should provide all such numbers.

## H4. Do you have a National Insurance number?

National Insurance numbers are issued by another Government department - HM Revenue and Customs.

### H5 & H7. National Insurance Number

National Insurance Numbers are made up of nine characters, in either of the following formats:

- two letters, six numbers and a final letter e.g. AB123456A
- two letters, six numbers and a space e.g. AB123456

## I1. Give your telephone numbers and indicate which is your preferred contact number

You should only enter UK telephone numbers. These can either be a landline or mobile numbers. The numbers must be ones which you are easily contactable on. Any landline numbers given should begin with the area code.

### I2. Email address

An e-mail address will usually be in the following format; name@ InternetServiceProvider.country. In some circumstances, we may try to contact your dependant using this email address.

### I4. Home address in the UK

This should be the address where you currently live in the UK.

## I6. What is your correspondence address in the UK?

If you have a correspondence address, we will send all correspondence to this address unless you have a representative acting on your behalf.

## K2. Are you in local authority care in the UK?

Please tell us whether you are currently living under local authority care in the UK. If you are, you must provide evidence.

### L2. Are you currently being sponsored by a government or international scholarship agency?

You are sponsored by a government or an international scholarship agency if you receive financial sponsorship from them that fully pays for both your fees and your maintenance (living costs). If you are currently sponsored by a government or an international scholarship agency, you will need their consent to you remaining in the UK. If they do not give their consent, your application will be refused.

You may have been financially sponsored to be in the UK by a government or an international scholarship agency in one of the following immigration categories:

- Student; or
- Tier 4 (General); or
- Student Nurse; or
- Student Re-Sitting an Examination; or
- Postgraduate doctor or dentist; or
- Person Writing a Thesis; or

• Student Union Sabbatical Officer.

## L3. Were you previously sponsored by a government or international scholarship agency?

You were sponsored by a government or an international scholarship agency if you received financial sponsorship from them that fully paid for both your fees and your maintenance (living costs). If you were sponsored by a government or an international scholarship agency within the 12 months preceding this application, you will need their consent to you remaining in the UK. If they do not give their consent, your application will be refused.

You may have been financially sponsored to be in the UK by a government or an international scholarship agency in one of the following immigration categories:

- Student; or
- Tier 4 (General); or
- Student Nurse; or
- Student Re-Sitting an Examination; or
- · Postgraduate doctor or dentist; or
- Person Writing a Thesis; or
- Student Union Sabbatical Officer.

### L5. Have you been awarded a UK degree/ PGCE/PGDE or completed at least one year's PhD study whilst you have been in the UK?

This applies to you if your most recent period of leave to enter or remain was as a:

- Tier 4 (General) Student;
- Postgraduate Doctor or Dentist;
- Person Writing Up a Thesis
- Student;
- Student Nurse;
- Student Re-Sitting an Examination;

• Student Union Sabbatical Officer.

You must meet the following requirements, in addition to the other requirements of Tier 5. If you do not, your application is likely to be refused.

You must have lawfully obtained a UK degree, Postgraduate Certificate in Education or Professional Graduate Diploma of Education, or have completed a minimum of 12 months study in the UK towards a UK PhD during your current period of leave.

### And

The course you studied must have taken place at a UK institution that is a UK recognised or listed body; or your sponsor must hold a sponsor licence under Tier 4 of the Points-Based System.

### And

You must be applying from inside the United Kingdom.

## L6. Under which International Agreement sub-category are you applying?

A private servant in a diplomatic household is someone who is employed by a diplomat rather than by the embassy, consulate or high commission.

An employee of an overseas government or international organisation is someone who continues to be paid and undertake work directly for their employer. You must not be undertaking work for someone else while still being paid by your employer.

Someone providing a service under contract as is set out in the General Agreement on Trade In Services (GATS) and other similar trade agreements such as:

- the EU Cariforum economic partnership agreement;
- the EU Andean free trade agreement; and
  - the EU Chile free trade agreement

## L7. What is the name of the individual who is employing you?

This is the name of the diplomat or family member of the diplomat who is employing you and is named as such on your certificate of sponsorship.

Please note that you must provide written evidence of the terms and conditions of your employment in the UK.

### L8. Are you applying to continue to work for the same sponsor under the same contract of services as when you were last granted entry clearance or leave?

To answer "yes", you must be both continuing to work for the same sponsor and be under the same contract of services as when you were last granted entry clearance or leave. If you are not, then you must answer "no".

## L9. Are you applying as a Contractual Service Supplier or Independent Professional?

A contractual service supplier is someone employed by a company based outside the European Union that has a contract to supply services to someone in the UK as is set out in the GATS or similar trade agreement.

An independent professional is a self-employed person who is based outside the European Union and has a contract to supply services to someone in the UK as is set out in the EU -Cariforum economic partnership agreement.

## L10. What is the name of the company that is providing the service to the sponsor in the UK?

This is the company that employs you, not the sponsor to whom you are supplying services.

## L12. In which country is the company located that is providing the service to the sponsor in the UK?

The company must be established in a country, other than an EU Member State, which is a signatory to the trade agreement under which you are supplying services.

### L13. Have you been an employee of this company for more than 12 months?

You must supply evidence of this.

## L14. In which sector is the service you are providing?

If the sector in which the service you are providing is not listed, then your application is likely to be refused.

## L15. Do you hold relevant qualifications in advertising or translation services?

The qualification(s) must be relevant to the service being applied for.

## L16. Do you hold a qualification at degree level or equivalent?

Unless you are supplying fashion model services, chef de cuisine services or entertainment services other than audiovisual services under the EU - Cariforum economic partnership agreement, or supplying advertising and translation services, you must have a degree or equivalent level qualification.

### L18. State if applicable

In which state within the country was the course taught which led to the qualification awarded?

## L25. What professional qualifications do you hold?

Where required by relevant legislation, regulations or sectoral requirements, you must have specific professional qualifications to provide some services in the UK.

## L26. Do you have 3 years or more professional experience in this service?

Please confirm that you have three years or more professional experience in the sector in which your employer is supplying this service

### L27. What is the name of your business?

The name of the business must be the one under which you are registered in the country or territory in which you are normally resident.

## L29. In which country is your business located?

Your business must be established on the territory of one of the following countries and you must be either a national of that country or permanently resident there: Antigua and Barbuda, the Bahamas, Barbados, Belize, Colombia, Dominica, Dominican Republic, Grenada, Guyana, Haiti, Jamaica or Peru.

## L30. In which sector is the service you are providing to the UK sponsor?

If the sector in which the service you are providing is not listed, then your application is likely to be refused.

## L31. Do you hold a qualification at degree level or equivalent?

You must hold a degree that is relevant to the sector in which you are supplying services or technical qualification demonstrating knowledge of a similar level.

## L32. What professional qualifications do you hold?

Where required by relevant legislation, regulations or sectoral requirements, you must have specific professional qualifications to provide some services in the UK.

## L33. Do you have 6 years or more professional experience in this service?

Please confirm that you have six years or more professional experience in the sector in which your business is supplying the service.

## L34 . Do you have a Certificate of Sponsorship?

A Certificate of Sponsorship is a virtual document assigned to you by your sponsor, containing information about you, your sponsor and your job. A Certificate of Sponsorship cannot be used more than once.

You must have a valid Certificate of Sponsorship to qualify for leave to remain under Tier 5. Without one, we are likely to refuse your application.

By assigning a Certificate of Sponsorship, your sponsor confirms that to the best of its knowledge you are able to undertake a particular job and intend to do so.

The Certificate of Sponsorship contains details of your job, pay, details of any resident labour market tests your sponsor may have done (or why there might be an exemption from the resident labour market test) and other employment details, as well as your personal information.

To be valid, a Certificate of Sponsorship must, amongst other things:

- have been issued by a licensed sponsor; and
- have the same details on it as your passport; and
- have been assigned no more than 3 months before the date you submit your application; and
- have a start date no more than 3 months after the date you submit your application; and
- not have been withdrawn or cancelled by your sponsor or by the Home Office.

The Certificate of Sponsorship must confirm that your sponsor is sponsoring you under

the appropriate Tier 5 category for which you have applied.

A valid Certificate of Sponsorship does not guarantee that an application for leave to remain will be successful. You must meet the specific criteria for the Tier 5 category or subcategory you are applying for.

## L35. Certificate of Sponsorship reference number

This is a reference number which is unique to you. If you do not know your Certificate of Sponsorship reference number, please contact your sponsor.

### L36. Date assigned

You must give us the date on which your sponsor assigned the Certificate of Sponsorship to you. If you do not know this, please contact your sponsor.

### L38. Address

You must give us the full address of your sponsor, including the postcode.

### L39. What is the rating of your sponsor?

Sponsors are given either an A or B rating. You can check your sponsor's rating on the Tier 2 and Tier 5 Sponsor Register on the Gov.UK website at <u>www.gov.uk/government/</u> <u>publications/register-of-licensed-sponsors-</u> <u>workers</u>

### L40. Is your sponsor willing to certify Maintenance for you?

Your Certificate of Sponsorship will confirm if the sponsor has certified that, should it become necessary, they will maintain and accommodate you up to the end of the first month of your employment. The Sponsor may limit the amount of the undertaking but any limit must be at least £945. Please contact your sponsor if you are unsure whether they are certifying maintenance for you.

## L41. Can you show that you meet the maintenance requirement?

'Maintenance' is the money available to support you while you are in the UK. Please select the way you will show that you meet the maintenance requirement.

You meet the maintenance requirement if you have personal savings of £945 which you have held for a consecutive 90-day period, ending no more than 31 days before the date of this application.

# L42. What supporting evidence have you sent in order to prove you have access to £945 available funds? (Overdraft facilities are not classed as available funds.)

Evidence of finances. You must submit one or more of the following documents.

- Your personal bank or building society statement
- Your building society pass book
- Letter from your bank or building society
- Letter from a regulated financial institution confirming funds held
- Please also see the section of this document entitled 'Supporting Evidence' for more information about the specific nature of the evidence you must provide.

You must give us the date on which your sponsor assigned the Certificate of Sponsorship to you. If you do not know this, please contact your sponsor.

### L43. Your job title

Please give your full job title.

## L45. Gross annual salary (not including allowances)

You do not need to answer this question if you are applying as a charity worker or

under the international agreement subcategory as a contractual service supplied or independant professional.

Otherwise, you must give your gross annual salary (salary before tax) in pounds sterling.

Your sponsor must also put your salary on your Certificate of Sponsorship. The salary you give here must match the one on the Certificate of Sponsorship.

If your salary is being paid in another country, the amount in pounds sterling should be calculated using the exchange rate published at <u>www.oanda.com</u>. You must use the exchange rate on the date that your Certificate of Sponsorship was assigned.

### L46. Annual allowances (if any)

You do not need to answer this question if you are applying as a charity worker or under the internatioanl agreement sub-category as a contractual service supplied or independant professional.

You must state what allowances you will be paid, if any.

Your sponsor should include your allowances on your certificate of sponsorship and also give a breakdown of what these allowances are for. The allowances you give us here must match the allowances on your certificate of sponsorship.

If your allowances are being paid in another country, the amount in pounds sterling should be calculated using the exchange rate published at <u>www.oanda.com</u>. You must use the exchange rate on the date that your certificate of sponsorship was assigned.

Allowances do not include benefits such as overtime; bonuses that are not guaranteed; incentive pay; or travel and subsistence, including travel to and from your country of residence or home country.

## N2. Name of the representative's organisation

If your representative works for an organisation, such as a firm of solicitors or a company, please provide the name of that organisation. If you have authorised an organisation rather than an individual to represent you, you must enter the name of the organisation here.

### N3. Contact name of representative

If you have authorised someone to represent you in relation to this application, please provide the name of the person who is representing you.

If you have a representative acting on your behalf, then we will correspond with them rather than directly with you. If your representative is not permitted to provide advice and immigration services in the UK, the Home Office will inform you and your representative that we will correspond only with you and not with your representative.

## N8. Who is your representative regulated or approved by?

Your representative should tell you whether they are regulated by the Office of the Immigration Services Commissioner (OISC) or some other body and, if not, why it is lawful for them to act for you. This information is often on their notepaper. It is a criminal offence for a person to provide immigration advice or services unless they are a qualified person. Information about the provision of immigration services and who can provide them can be found at http://oisc.homeoffice. gov.uk) Information about who is registered with OISC can also be found here.

If the representative is regulated by a designated legal professional body, listed below, or if he/she works under the supervision of such a person, they will not be required to be regulated by the OISC.

Designated bodies are:

• The Law Society;

- The Law Society of Scotland;
- The Law Society of Northern Ireland;
- The Institute of Legal Executives;
- The General Council of the Bar;
- The Faculty of Advocates;
- The General Council of the Bar of Northern Ireland.

The representative should indicate of which organisation they are a member. The representative should indicate whether they are personally a member of this organisation or whether they are working under the authorisation of another registered member.

Where the representative is not a direct registration holder and is working under the supervision of another registered person, the representative should name the registered supervisor under whom they are working.

The representative should indicate whether they are registered with or authorised by an EEA body responsible for the regulation of the provision of legal advice in that EEA state; or employed or supervised by the person regulated as defined in Section 84(2) (c) (d), and (e) of the Immigration and Asylum Act 1999.

## N9. What is your representative's OISC registration number?

Your representative will be able to provide you with this number if it is not on their notepaper.

### SECTION 4 – SUPPORTING DOCUMENTS

You should ensure that you list all the supporting documentation you have submitted with this application.

### Evidence of identity

Your valid passport(s) or travel document(s) are **mandatory** documents. If you do not submit it/ them, your application will be rejected as invalid.

- Your BRP is a mandatory document. If you do not submit it, your application will be rejected as invalid.
  - Your passport photographs are mandatory

documents. If they are not submitted, or are not in the right format, the application will be rejected as invalid. Please make sure you read our photograph guidance to be found at: <u>www.</u> <u>gov.uk/photos-for-passports</u>.

### **Evidence of Police Registration**

The Police Registration Certificate is a mandatory document if you were required to register with the police. If you do not submit it, your application will be rejected as invalid. For detailed guidance about Police Registration Certificates, visit our website at: www.gov.uk/government/publications/police-registration

### Evidence of agreement on housing

Evidence of agreement between employer and housing authority. Please submit an original letter from a housing authority if your housing is provided as part of an agreement between your employer and a housing authority.

### Evidence of your finances

• Your personal bank or building society statement.

Your bank or building society statement must meet certain requirements. The personal bank or building society statement(s) that you send us must cover a consecutive 90 day period ending no more than 31 days before the date this application is submitted. The bank or building society statement(s) must be the original (not a copy) and must clearly show:

- your name; and
- your account number; and
- the date of the statement; and
- the financial institution's name and logo; and

• any transactions during the 90 day period; and

• that there have been enough funds in your account (the balance must always be at least £945 available funds) throughout the consecutive 90 day period ending no more than 31 days before the date of this application.

Ad hoc bank statements printed on the bank's letterhead are acceptable as evidence (this excludes mini-statements from cash machines).

If you wish to submit electronic bank statements, these must contain all of the details listed above. In addition, you will need to provide a supporting letter from your bank, on company headed paper, confirming the authenticity of the statements provided.

Alternatively, an electronic bank statement bearing the official stamp of the bank in question will be accepted. This stamp must appear on every page of the statement.

We will not accept statements which only show the balance in the account on a particular day as these documents do not show that you hold enough funds for the full period needed.

If you want to use a joint account as evidence of funds, you must be named on the account along with one or more other person.

### Your building society pass book

The building society passbook that you send us must cover a consecutive 90 day period ending no more than 1 calendar month before the date of this application. The passbook must be original (not a copy) and must clearly show:

- your name; and
- your account number; and

• the financial institution's name and logo; and any transactions during the consecutive 90 day period; and

• that there have been enough funds in your account (the balance must always be at least £945 overdraft facilities are not classed as available funds) throughout the consecutive 90 day period ending no more than 31 days before the date of this application.

### • Letter from your bank or building society

The letter(s) from your bank or building society that you send us must cover a consecutive 90

day period ending no more than 31 days before the date of this application. The letter(s) must be original (not a copy) and must clearly show:

- your name; and
- your account number; and

• the date of the letter (which must be no more than one calendar month before the date of your application); and

 the financial institution's name and logo; and

• the funds held in your account; and

• confirmation that funds of £945 (overdraft facilities are not classed as available funds) have been in the bank for at least a consecutive 90 day period on and before the date of the letter.

The letter must be dated no more than 31 days before the date of this application.

We will not accept letters which show the balance in your account on a particular day as these documents do not show that you hold enough funds for the full period needed.

All statements must be on the bank's or building society's letterhead/official stationery.

## • Letter from a regulated financial institution confirming funds held

The letter(s) from a regulated financial institution that you send us must cover a consecutive 90 day period ending no more than 31 days before the date of this application. The letter(s) must be original (not a copy) and must clearly show:

- your name; and
- your account number; and

• the date of the letter (which must be no more than 31 days before the date of your application); and

• the financial institution's name and logo; and

- the funds held in your account; and
- confirmation that funds of £945 (overdraft facilities are not classed as available

funds) have been in the bank for at least a consecutive 90 day period on and before the date of the letter.

The letter must be dated no more than 31 days before the date of this application.

We will not accept letters which only show the balance in your account on a particular day as these documents do not show that you hold enough funds for the full period needed.

All statements must be on the bank's or building society's letterhead/official stationery.

### Evidence of care arrangements for children

## Letter of consent from your parent(s) or legal guardian

You must submit a letter from your parent or legal guardian giving their consent to you making this application and to the arrangements for your care in the UK. The letter must be the original (not a copy) and must clearly show:

- the relationship between the parent(s) or legal guardian(s) and
- that your parent(s) or legal guardian have given their consent to this application;
- that your parent(s) or legal guardian agrees to the applicant's living arrangements in the UK;
- your parent(s) or legal guardian's full name and address.

The letter must confirm if your parent(s) or legal guardian have legal custody or sole responsibility for you. If they have sole custody, they must sign the letter. If they do not, the letter must confirm that each parent or legal guardian agrees to the contents of the letter and must be signed by each parent or legal guardian.

## Evidence relating to children in local authority care

You must provide a letter from the local authority that is caring for you confirming that you are in

local authority care. This document must be original (not a copy) and be on official headed paper.

## Evidence of sponsor giving consent to application.

You must provide us with the Government or international scholarship agency's unconditional consent in writing, giving you permission to remain in the United Kingdom. The letter must be original, on the official letter-headed paper or stationery of the organisation. It must have been issued by an authorised official of that organisation.

## Evidence of completion of previous studies.

You should provide a degree certificate from your place of study.

This must be an original certificate and must clearly show:

- your name; and
- the course title/award; and
- the course duration; and
- date of course completion.

Or

You should provide documentary evidence from your place of study which shows completion of study.

This must be an original academic reference on official headed paper of the institution and must clearly show:

- your name; and
- · the course title/award; and
- the course duration
- date of course completion unless you are still studying a PhD

### Evidence of exceptional circumstances which prevented you submitting your application in time

Before submitting evidence of exceptional circumstances which prevented you submitting your application in time, please read the Tier 5 (Temporary Worker) policy guidance for more information www.gov.uk/government/publications/ guidance-on-application-for-uk-visa-under-tier-5-temporary-worker

## Evidence of employment for private servants in diplomatic households

You must provide written evidence of the terms and conditions of your employment in the UK. A form setting out the terms and conditions of your employment can be found on the Gov.UK website at:

www.gov.uk/government/publications/immigration-rules-appendix-q.

### Evidence of 12 months employment for contractual service suppliers

• Payslips covering the full specified period from your employer

The payslips must cover the full period of employment that you have declared in this application.

The most recent payslip must be dated no earlier than 31 days before the date this application is submitted.

These should be original payslips issued by the service supplier, showing their name. Other payslips must be accompanied by a letter from your employer confirming the authenticity of the payslips.

This letter can be posted, faxed or scanned and emailed to you. The letter must be on company headed paper, and must be signed by a senior official.

## Evidence of qualifications for contractual service suppliers

You should provide a degree certificate from your place of study.

This must be an original certificate and must clearly show:

- your name; and
- the course title/award; and
- the course duration; and
- date of course completion.

## Evidence of qualifications for independent professionals

You should provide qualification certificates from your place of study.

These must be original certificates and must clearly show:

- your name; and
- the course title/award; and
- the course duration; and
- date of course completion.