

Renewable Transport Fuel Obligation statistics: period 8 2015/16, report 4

About this release

This quarterly release covers the supply of renewable fuels from 15 April 2015 to 14 April 2016, based on data available as of 15th June 2016.

Six reports are published for each annual obligation period as RTFCs can be issued up to seven months following the close of an obligation period.

Each report will update the previous report for that obligation period with the latest data.

In this publication

Renewable Transport Fuel Certificates <u>p2</u>

Carbon & Sustainability (C&S)

characteristics **p3**

Background Information **p**5 Annex A: RTFO

reporting statistics and timetable <u>p7</u>

The Renewable Transport Fuel Obligations (RTFO) Order requires transport fuel suppliers to ensure that a proportion of the fuel they supply comes from renewable sources (biofuels).

The legislation is of key importance in our efforts to deliver reductions in carbon dioxide emissions from fuels used for transport purposes and nonroad mobile machinery (NRMM)1.

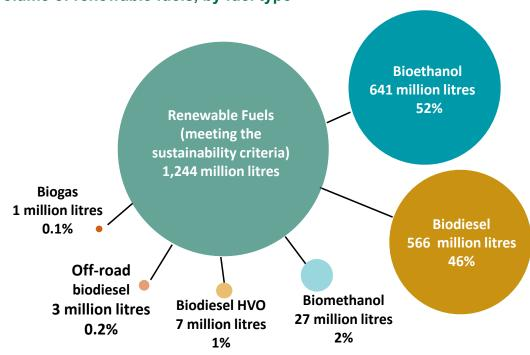
1,522 million litres of renewable fuel have been supplied, which is 3% of total road and non-road mobile machinery fuel.

1,244 million litres (82%) of this renewable fuel has so far been demonstrated to meet the sustainability requirements.

Of the 1,244 million litres so far meeting the sustainability requirements, bioethanol comprised 52% of supply, biodiesel 46% and biomethanol 2%.

There were also small volumes of biodiesel HVO, biogas and off road biodiesel.





^{*}figures may not add up to 100% due to rounding

Follow @DfTStats

¹ Non-Road Mobile Machinery (NRMM) includes, but is not limited to vehicles used for construction purposes.

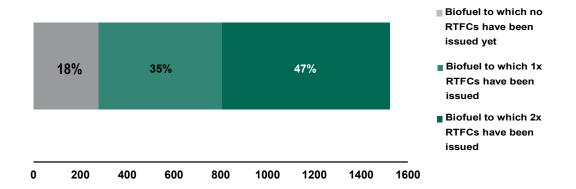
Renewable Transport Fuel Certificates

Renewable Transport Fuel Certificates² (RTFCs) are awarded to transport fuel suppliers that meet sustainability criteria.

- In Period 8, 1,960 million RTFCs have been issued to fuel meeting the sustainability requirements.
- This includes 1,432 million certificates which have been issued to "double counting" feedstocks.

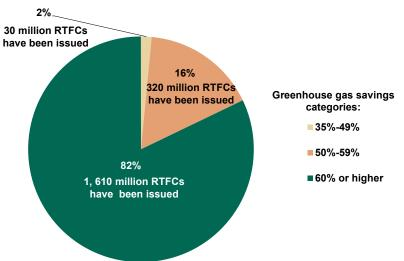
Of the biofuel supplied into the UK, 82% has so far been demonstrated to be sustainable, of which 47% was eligible for double counted certificates.

Figure 1: Biofuel to which Renewable Transport Fuel Certificates have been issued (table RTFO 02)



Sustainability criteria ensure that biofuels deliver minimum greenhouse gas savings (GHG) compared to fossil fuels and that their production does not adversely impact on biodiversity.

Figure 2: Renewable Transport Fuel Certificates issued by greenhouse gas savings category (table <u>RTFO 02</u>)



What is double counting?

To encourage the use of fuels that represent environmental advantages some biofuels, such as waste-based biofuels and residues, are double counted and issued with two RTFCs instead of one.

Feedstock

Any renewable, biological material that can be used directly as a fuel, or converted to another form of fuel or energy product is defined as feedstock.

Biofuel Legislation

To receive
Renewable
Transport Fuel
Certificates, fuels
supplied must
meet the
sustainability
criteria set out
in the Renewable
Energy Directive
and the Renewable
Transport Fuel
Obligations Order
2007

Nearly all (98%) of the RTFCs issued so far in 2015/16 have been to biofuel that delivered 50% or more GHG savings. This does not include emissions from indirect land-use change.

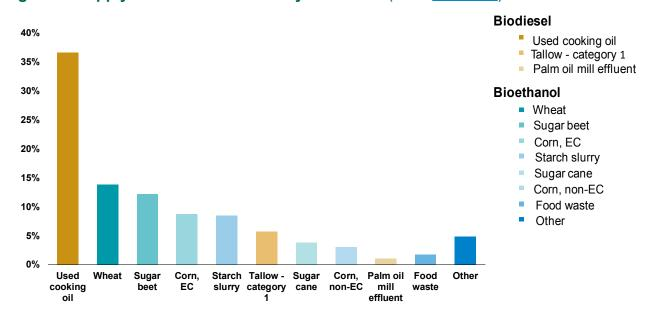
²The deadline for applying for RTFCs is 12 August following the obligation period.

Carbon and Sustainability Characteristics

Certain carbon and sustainability characteristics have to be met by suppliers in order to receive RTFCs.

Waste feedstocks continue to make-up a large proportion of the overall feedstock mix with used cooking oil having the largest share at 37%.

Figure 3: Supply of biofuel to the UK by feedstock (table RTFO 05)



'Other' includes: Municipal organic waste, Spent bleaching earth, Waste pressings from production of vegetable oils, Sugar beet tops,tails,chips & process water, Brown grease, Tallow - category 3 or unknown, Rye, Triticale, Molasses, Wet manure, Soy, Slaughter products - category 3, Palm, Road Side Grass

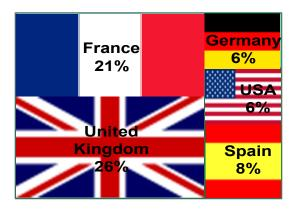
Doubled Counted Feedstock

 Of the 1,244 million litres of renewable fuels meeting the sustainability criteria 57% of biofuel was made from a waste/non-agricultural residue (double counting) feedstock.

Country of Origin

 The top 5 countries supplying biofuel to the UK make up 65% of total sustainable supply, with UK feedstocks accounting for 26% of the biofuel.

Figure 4: Top 5 countries supplying biofuel to the UK (table RTFO 05)



Statistical Tables

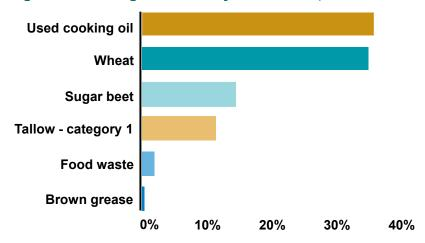
Tables for this release are available online.

• The most widely reported source for biodiesel (by feedstock and country of origin) was used cooking oil from the UK (114 million litres, 9% of total fuel, 20% of biodiesel).

• The most widely reported source for bioethanol (by feedstock and country of origin) was wheat from the UK (111 million litres, 9% of total fuel, 17% of bioethanol).

Of all UK origin feedstocks used cooking oil makes up the largest share (36%) while wheat makes up 35%.

Figure 5: UK origin biofuel by feedstock (table RTFO 05)



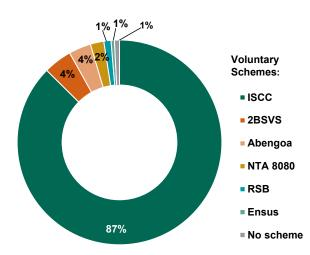
Contribution to Greenhouse Gas Emission Savings

 An aggregate greenhouse gas saving of 74% compared to fossil fuels was achieved. Including emissions from indirect land-use change (ILUC) reduces this to 68%.

Schemes for certification and traceability

- The majority (99%) of biofuel feedstocks so far this year have met the sustainability criteria and been supplied via a voluntary scheme.
- From the current voluntary schemes listed, the International Sustainability and Carbon Certification scheme (ISCC) accounts for (87% of biofuel).

Figure 6: Supply of biofuel to the UK meeting a voluntary scheme (table RTFO 06)



What is a voluntary scheme?

Voluntary schemes verify compliance with EU's biofuel sustainability criteria based on which RTFCs can be issued.

Background Information

Sources of data in this report

Data on volumes of fuel, Road Transport Fuel Certificate (RTFCs) (issues, redemptions, surrenders, transfers) and Carbon & Sustainability (C&S) data is held by the Road Transport Fuel Obligation (RTFO) Administrator on the RTFO Operating System (ROS).

Fuel volume data is submitted on a monthly basis by fuel suppliers to the RTFO Administrator and validated against HMRC duty payment data.

C&S data is submitted as part of a supplier's RTFC application. As suppliers may choose when to apply for RTFCs, and if the application is not approved the renewable fuel is not regarded as sustainable, C&S data is only reported on once RTFCs have been issued. There will therefore be a difference between the volume of biofuel supplied and the number of RTFCs issued/C&S data available. This difference will decrease over time until the final deadline for issuing RTFCs has passed (15 November following the obligation period). The final report for an obligation period will show the final position.

Data on RTFCs (issues, redemptions, surrenders, transfers) are recorded in ROS as all are issued, traded and tracked electronically.

Strengths and weaknesses of the data

The Administrator validates volume data submitted by fuel suppliers against that held by HMRC regarding fuel duty liabilities. This data may change over time even after validation against HMRC data as suppliers make amendments to the volumes of fuel they have supplied (and duty liabilities).

C&S data is verified by independent verifiers and is also checked against the RTFO Guidance by the Administrator.

Whilst the Administrator validates volume data against HMRC data at a company level, there is not an exact match between the volume of fuel reported in this report and the volume of fuel reported in HMRCs Hydrocarbon Oils bulletin. Reasons for this include:

Further Details

Further information on the data can be found in the Notes and Definitions.

Next Update

The next publication with be on 3rd November 2016.

Data are published quarterly.

Carbon and Sustainability data on biofuel supplied by fuel suppliers are published annually.

Related Information

Previously published reports can be found on the DfT website:

https://www.gov. uk/government/ organisations/ department-fortransport/series/ biofuels-statistics.

The publication timetable can be found at Annex A.

- Road duty is paid on fuel that is later proven to be for non-road use;
- Differences between how fuel is categorised under the RTFO and by HMRC, in particular, the RTFO requires recording of fuels on the basis of their renewability but this is different than the categories HMRC use for duty coding (e.g. petrol used as denaturant in ethanol is recorded as ethanol by HMRC and petrol under the RTFO);
- Accidental recording of fuel against the incorrect duty codes by suppliers;
- Calendar month and quarterly duty payments being recorded against different supply periods under the RTFO and by HMRC (these are typically a month different);
- Differences in when adjustments in duty payments are recorded. HMRC record these in the month the adjustment occurs: whilst this practice is usually followed under the RTFO there are exceptions around the change in obligation period.

Annex A: RTFO statistics reporting timescales and contents

Reports are published quarterly.

The last report for the obligation period (number six) will report on the carbon and sustainability performance of individual suppliers. These reports are available online at:

https://www.gov.uk/government/organisations/department-for-transport/series/biofuels-statistics

Table 1 – content of RTFO reports

		Report						
Table	Description	One	Two	Three	Four	Five	Six	
RTFO 01	Volume of fuel supplied	Yes	Yes	Yes	Yes	Yes	Yes	
RTFO 02	Volume of fuel to which RTFCs issued and number of	Yes	Yes	Yes	Yes	Yes	Yes	
	RTFCs issued							
RTFO 03	RTFC balances by obligation period	Yes	Yes	Yes	Yes	Yes	Yes	
RTFO 04	RTFC trades to date by company type	Yes	Yes	Yes	Yes	Yes	Yes	
RTFO 05	RTFO wide carbon and sustainability data	Yes	Yes	Yes	Yes	Yes	Yes	
RTFO 06	RTFO wide voluntary scheme data	Yes	Yes	Yes	Yes	Yes	Yes	
RTFO 07	Performance against obligation by supplier	No	No	No	No	No	Yes	
RTFO 08a	Feedstock by supplier as a percentage of their supply	No	No	No	No	No	Yes	
RTFO 08b	Country of origin by supplier as a percentage of their	No	No	No	No	No	Yes	
	supply							
RTFO 09	Percentage of renewable fuel that was sustainable by	No	No	No	No	No	Yes	
	supplier							
RTFO 10	Carbon and sustainability data by supplier	No	No	No	No	No	Yes	
RTFO 11	RTFO wide fuel supply by volume and energy	No	No	No	No	No	Yes	
RTFO 12	Civil penalties and other non-compliance	No	No	No	No	No	Yes	
RTFO 13	Performance against GHG reporting Requirements	No	No	No	No	No	Yes	

Table 2 – Publication dates and contents of each report

Publication date

		06-Nov-14	05-Feb-15	07-May-15	06-Aug-15	05-Nov-15	04-Feb-16	05-May-16	04-Aug-16	03-Nov-16	02-Feb-17
Obligation period 7 2014/15	Quarter 1	Report 1	Report 2	Report 3	Report 4	Report 5	Report 6				
	Quarter 2		Report 2	Report 3	Report 4	Report 5	Report 6				
	Quarter 3			Report 3	Report 4	Report 5	Report 6				
	Quarter 4				Report 4	Report 5	Report 6				
Obligation period 8 2015/16	Quarter 1					Report 1	Report 2	Report 3	Report 4	Report 5	Report 6
	Quarter 2						Report 2	Report 3	Report 4	Report 5	Report 6
	Quarter 3							Report 3	Report 4	Report 5	Report 6
	Quarter 4								Report 4	Report 5	Report 6
Obligation period 9 2016/17	Quarter 1									Report 1	Report 2
	Quarter 2										Report 2
	Quarter 3										
	Quarter 4										