Guidance Notes for the Residential Support Scheme (RSS) Academic Year 2014 to 2015

Helping you fill in the RSS Application Form

RSS in the 2014 to 2015 academic year

To be eligible for RSS, a young person must be aged 16 to 18 years old.

If a Student received RSS in the 2013 to 2014 academic year but will be aged 19 before 31 August 2014 they will not be eligible for RSS support in 2014 to 2015 even though their study programme may be continuing in this year. Instead the Student should talk to their educational institution about support that may be available to them through their Residential Access Funds for students aged 19 or over.

Which part of the form should you fill in?

- Fill in Student Details (Part A)
 - Questions A1 to A12
 - Question A13 must be completed by your educational institution
- Fill in Income Details (Part B)
- Fill in Income Details, Benefits (Part C), if you or the adult(s) who are mainly responsible for you received social security benefits in the tax year 2013-14.

Here are some general tips:

- Use BLACK INK and write in BLOCK CAPITALS
- Write as clearly as you can. If we cannot read the form, we will send it back to you
- Mark boxes clearly, like this: X
- When all sections of the form have been completed, check that you have provided all the evidence required
- When you send the application, do not fold the form.

If you need more help:

- Call us on **0800 121 8989** between 9.00am and 5.00pm Monday to Friday
- Minicom: 0800 917 6048 between 9.00am and 5.00pm Monday to Friday
- email us at RSS@efalearnersupport.co.uk
- visit www.gov.uk/residential-support-scheme

About the Residential Support Scheme	3
Am I eligible for support?	3
How do I apply?	3
How much can I claim?	3
What do the payments cover?	4
How will I know if my application has been successful?	4
How will the payments be made?	4
How to contact us	4
Helping you fill in Student Details (Part A)	5

Question A5:	Equal opportunities monitoring	5
Question A6:	Your term time address	5
Question A10:	Do you already have any qualifications?	5
Question A11:	Your qualifications	5
Question A12:	Privacy Notice and Student Declaration	7
Question A13:	Educational Institution Declaration	8

Helping you fill	in Income Details (Part B)	9	
Income Details		9	
Equality Act 2010)	10	
Question B3:	Do you have a Tax Credit Award Notice that correctly states your household income for the tax year 2013-14?	11	
Question B4:	Did you receive Income Support, Income-based Jobseeker's Allowance, Income-related Employment and Support Allowance, Universal Credit or Pension Credit for the whole of the tax year 2013-14?	13	
Question B5:	Your total earnings as an employee from all jobs before taking off Tax and National Insurance contributions	13	
Question B6:	Benefits in kind from your employer	14	
Question B7:	Your total income from self employment	15	
Question B8:	Your total other income	16	
Question B9:	Your personal pension contributions	17	
Question B10:	Your Statutory Maternity, Ordinary or Additional Paternity or Adoption Pay	17	
Question B11:	Other kinds of income	18	
Question B12:	Privacy Notice and Declaration	18	
Helping you fill in Income Details, Benefits (Part C) and Other Information			
Who fills in Income Details, Benefits (Part C)?			
Other Information			
Annex A: Specialist educational institutions not participating in the Residential Support Scheme			

Annex A: Specialist educational institutions not participating in the Residential Support Scheme

Am I eligible for support?

You can apply for RSS if you are aged 16 to 18 years old. To be eligible for RSS:

- you must have started your study programme before you turn 19
- you must live and study in England, see **page 8** of these Guidance Notes
- you must have 'settled status' in the UK and have been ordinarily resident in England for the three years prior to the study programme start date. 'Settled' means having either indefinite leave to enter or remain (ILE/R) or having the right of abode in the UK. British citizens and certain other people have the right of abode in the UK
- you must have been offered a place on a full-time study programme that has 16 to 19 funding by the EFA at an educational institution in England. Your educational institution will be able to confirm this
- your study programme must **not** be available locally i.e. within reasonable daily travelling distance.
 'Reasonable daily travelling distance' means:
 - a daily return journey which takes under two hours on public transport; or
 - a distance of under 15 miles from your home to the educational institution
- you must be about to study for your first full Level 2 or first full Level 3 substantial qualification (in
 exceptional circumstances, RSS may support study for a second Level 2 or second Level 3 substantial
 qualification, or a Level 1 qualification; you should speak to your educational institution or contact the
 Learner Support Service on 0800 121 8989, if you want to discuss support of this kind)
- you must not be going to one of the specialist educational institutions listed in Annex A on page 20 of these Guidance Notes. If you are attending one of these specialist educational institutions you are not eligible for RSS and should talk to your educational institution about funding that may be available from the Residential Bursary Fund
- your household income for the 2013-14 tax year must be £30,993 or less
- · you must not be in receipt of Housing Benefit.

How do I apply?

You should contact your chosen educational institution to check your eligibility for RSS and to seek further information about payments from the scheme. If you think you are eligible, you should complete the Application Form and take it to your educational institution. Question **A13** must be completed by your educational institution. Once complete, send your Application Form to the Learner Support Service at the Freepost address shown on page 4.

You should apply for RSS before your study programme starts where possible. To apply you must have an unconditional offer of a place. Applications may be made after the study programme has started but payments will only be backdated to the beginning of the term in which the application is received by the Learner Support Service. The final deadline for receipt of applications for the 2014 to 2015 academic year is 31 August 2015.

How much can I claim?

The Residential Support Scheme allows you to claim up to £3,458 (£4,079 in the London area) towards your residential living costs each year depending on your household income and your actual accommodation costs.

Your application will be assessed on your household income. This is your income and that of the adults who are mainly responsible for you.

The table below shows the amount of support available to students.

Household Income	Support available outside London	Support available inside London*
up to £21,000	up to £3,458	up to £4,079
£21,000 to £25,704	up to £2,305	up to £2,685
£25,705 to £30,993	up to £1,152	up to £1,355
£30,994 or over	Nil	Nil

*'inside London' means an educational institution in a London Borough.The London boroughs are: Barking & Dagenham, Barnet, Bexley, Brent, Bromley, Camden, City of London, Croydon, Ealing, Enfield, Greenwich, Hackney, Hammersmith & Fulham, Haringey, Harrow, Havering, Hillingdon, Hounslow, Islington, Kensington & Chelsea, Kingston Upon Thames, Lambeth, Lewisham, Merton, Newham, Redbridge, Richmond Upon Thames, Southwark, Sutton, Tower Hamlets, Waltham Forest, Wandsworth, Westminster. The amounts shown in the table on **page 3** of these Guidance Notes are the **maximum** available for each income bracket. You will not receive the maximum support if the actual costs of your accommodation are less than the figures shown. If your study programme lasts less than one full year then the amount of support you receive will be proportionate.

What do the payments cover?

Payments are to help cover the costs of your accommodation during term time only and will not necessarily cover the full costs of living away from home. Other services that your landlord may provide (e.g. laundry, food and telephone charges) are additional. You should check with your landlord in advance the charges that will be included in your rent costs and the charges that will be additional.

Once your study programme has started, the Learner Support Service will check with your educational institution to make sure that you are continuing to attend and are keeping to your learning agreement. RSS will be withdrawn if it is confirmed by your educational institution that your attendance is unsatisfactory.

How will I know if my application has been successful?

If your application is successful you will be sent a Notice of Entitlement (NoE). A copy will also be sent to your educational institution.

If your application is unsuccessful, we will write to you to tell you why. We will also notify your educational institution.

You will normally receive a reply within three weeks. If you do not hear from us within three weeks call us on 0800 121 8989.

How will the payments be made?

Payments will be made in termly instalments with the first payment being made in September, provided a copy of your rental or tenancy agreement has been received by the Learner Support Service. Payments will be made directly to your educational institution who will then make payments to the landlord or agency that collects your rent.

IMPORTANT: Payments

You should apply for RSS as soon as possible. You should send photocopies of your evidence and these must be clear and complete. Incomplete or incorrect evidence will delay processing of your application.

Payments will only be backdated to the beginning of the term in which the application is received by the Learner Support Service. RSS payments cannot be made until we have received all the information we need.

How to contact us

Our address:

Freepost RSLX-CAZR-RHLY LEARNER SUPPORT SERVICE BIRMINGHAM B24 9FD

Our phone number: 0800 121 8989

Minicom: 0800 917 6048

Our email: RSS@efalearnersupport.co.uk

Our website: www.gov.uk/residential-support-scheme

You can get further information on other help available to students by contacting your educational institution or at www.gov.uk/16-to-19-education-financial-support-for-students

Part A			
Student Details	The Student should complete this section		
Question A5			
Equal opportunities monitoring	We have asked some questions so that we can be sure we are reaching all parts of our community. Any information you give us will be completely confidential. You do not have to answer the questions - it will not make any difference to your application.		
	Do you consider yourself to have a disability?		
	The Equality Act 2010 states that a disability is a physical or mental impairment which has a substantial and long term (that is more than 12 months) adverse effect on a person's ability to do normal daily activities. You may still be considered to have a disability if you are not adversely affected at the moment but the impairment is likely to recur.		
Question A6			
Your term time address	Enter the details of your term time address. Your term time address must be within 15 miles of your educational institution. You must send us a rental / tenancy agreement or landlord's letter that confirms the following:		
	 your name your term time address the dates of your tenancy 		
	Your landlord cannot be related to you.		
Question A10			
Do you already have any	We need to know the qualifications that you already have. Mark the Yes box if you have already gained a qualification (do not include qualifications that you intend to study).		
qualifications?	If you have not gained any qualifications mark the No box and go to question A12 .		
Question A11			
Your qualifications	Mark the qualifications that you have already fully completed. Do not tell us about qualifications that you are due to start or are part way through.		
	You must be studying for your first full Level 2 or first full Level 3 substantial qualification to receive RSS funding.		
	The table on page 6 provides a brief guide to the different qualifications and different qualification levels. It does not include all qualifications that are available. If you are unsure about what level of qualification you have you should speak to your educational institution or call us on 0800 121 8989.		
	RSS is not payable to students studying for Entry Level or Level 4 qualifications and above.		
	In exceptional circumstances, RSS may support study for a second Level 2 or second Level 3 substantial qualification, or a Level 1 substantial qualification. Call us on 0800 121 8989 to discuss support of this kind.		
	Overseas qualifications		
	If you have overseas qualifications, mark the 'Overseas Qualifications' box.		
	If any of your qualifications were obtained outside the UK then you should enclose a National Recognition Information Centre (NARIC) Certificate with your application. This will show how your qualifications relate to those in the UK. If you do not supply a NARIC certificate we will be unable to process your application.		
	Your educational institution may be able to help you obtain a NARIC certificate or visit www.naric.org.uk . If you have any problems obtaining a certificate call us on 0800 121 8989 .		
	Other qualifications		
	If for example OCR, Cambridge Nationals or City and Guilds is your highest qualification level, mark the 'Other qualifications' box and write the full name of the qualification in the box provided. Send us a photocopy of your certificate(s) with your application.		

Helping you fill in Student Details (Part A)

Qualification Level	Academic qualification equivalent	Vocational qualification equivalent
Entry Level 1-3	Entry Level Certificate	Entry Level Award Entry Level Certificate
Level 1	GCSE grades D to G 1 AS-level	BTEC Level 1 City and Guilds Level 1 LCCI Level 1 NVQ Level 1
Level 2	5 GCSE grades A to C 1 A-level 2 or more AS-levels	BTEC Level 2 First Diploma City & Guilds Level 2 LCCI Level 2 NVQ Level 2 OCR/Cambridge Nationals Level 2 Pitman Level 2 Intermediate Vocational Related Qualification Level 2 VRQ/VQ
Level 3	2 or more A-levels at grades A-E	Access to Higher Education BTEC Level 3 National Certificate, Diploma City & Guilds Level 3 ESOL and Foreign Languages LCCI Level 3 NVQ Level 3 OCR/Cambridge Nationals Level 3 Pitman Level 3 Intermediate Vocational Related Qualification Level 3 VRQ/VQ

You must be about to study for your first full Level 2 or first full Level 3 substantial qualification

Question A12

Privacy Notice and Student Declaration Your RSS application is assessed using your household income. As the application form contains your parents' or carers' financial details, it is important that we know if you will let us talk to them about your application. We will not give out information about your completed application or payments to anyone without your agreement. This includes giving out information over the telephone or by post.

Boxes A and B

If you do not mark these boxes you are saying that we can discuss your RSS application with the adult(s) named on the form. If you agree to let us talk to your parents or carers, we will ask them about details on your application form as a security measure before we talk to them.

If you mark either Box A or Box B, we will not talk to the person named as Adult 1 or Adult 2 in question **B2** on the application form.

Call us on 0800 121 8989 if you need more help.

Box C

The Education Funding Agency (the EFA) would like to find out what you think about the education or training that you receive. They may wish to contact you about taking part in surveys and research. If you do not mark this box, you are saying that you are happy to be contacted. If you mark this box, we will not contact you.

Read the declaration very carefully

If you give false or incomplete information, we may refer the matter to the Police. You could face prosecution and we will seek to recover any payments you are not eligible for. As part of our assessment process we may sample application forms and may ask for further evidence. If that evidence is not provided, we may stop any future payments and seek repayment of anything paid.

By submitting the application form you are agreeing to all the conditions and eligibility criteria of the Residential Support Scheme outlined in the form and these Guidance Notes.

If you are assessed as eligible for RSS, you are also agreeing to the rules of the scheme.

Question A13

Educational Institution Declaration

This section must be completed by the educational institution before the application is submitted. RSS payments cannot be made until A13 has been completed fully by an Authorised Officer.

Before the application is complete, the educational institution **must** confirm the following:

- that the Student has a place on a full-time study programme that has 16 to 19 EFA funding
- that the Student satisfies the residency requirements for RSS
- where the Student is living in educational institution accommodation, the rent is being charged at the standard rate applicable to all students
- that the same or a similar study programme delivering an equivalent substantial qualification is **not** available within daily travelling distance of the Students home address.

Level of the study programme

Students must have been offered a place on a full-time study programme (including either a Level 2 or Level 3 substantial qualification/s) that has 16 to 19 funding by the EFA at an educational institution in England.

In exceptional circumstances, RSS may support study for a second Level 2 or second Level 3 substantial qualification, or a Level 1 substantial qualification. Contact us on **0300 303 8610** to discuss support of this kind.

16 to 19 funded provision

RSS is available to students who intend to follow a full-time study programme that has 16 to 19 funding by the EFA at an educational institution who hold a current contract in England.

Only substantial qualifications that are not available locally to the students home address and that are funded by the EFA count towards RSS eligibility.

Similar Provision

For the purposes of RSS, the key element of the study programme against which same or similar is assessed is the substantial qualification that is being funded by the EFA. Equivalent qualifications are those that have the same learning aim reference number on the Learning Aim Reference Service (LARS) (http://www.thedataservice.org.uk/services/datacollection/software/LARS) database and whose content satisfies the awarding body's criteria.

Reasonable daily travelling distance is a daily return journey which takes under two hours on public transport or a distance of under 15 miles from the Student's home to their educational institution.

Residency Requirements

The Student must have 'settled status' in the UK and have been ordinarily resident in England for the three years prior to the study programme start date. 'Settled' means having either indefinite leave to enter or remain (ILE/R) or having the right of abode in the UK. British citizens and certain other people have the right of abode in the UK.

Please read the declaration very carefully

By submitting the application form you are agreeing to all the conditions and eligibility criteria of the Residential Support Scheme outlined in the form and these Guidance Notes.

Part B

Income Details

For the RSS you are assessed on your household income for the tax year 2013-14 (6 April 2013 to 5 April 2014).

This will be your income and that of the adult(s) mainly responsible for you.

This normally means your parent(s), but it can mean your legal guardian or another relative, if you usually live with them.

Do not tell us how much income you currently receive.

Couples

You must apply as a couple if you are married, living with someone as if you are married, or in a civil partnership. If you are legally separated or your separation is likely to be permanent, you should apply as a single person. For example, you are in the process of getting divorced.

You should still apply as a couple even if you are living apart temporarily. For example, one of you is working away. If you do not have a partner, you should make an application based on your individual circumstances.

If you are part of a couple, the amount of RSS the Student receives is based on your **joint income**. That means you each need to give us the details of your individual income for the tax year 2013-14. Even if you were **not** a couple in that year we need the details of both of your individual incomes for the whole year.

Give details for one of you in the 'Adult 1' column and the other in the 'Adult 2' column. It does not matter who completes which column, as long as you complete the same column throughout the form.

Student Income

When assessing an application for RSS, any income that the Student received during the tax year 2013-14 **will** also be taken into account.

Students do not need to enter their income details until question **B5**.

Independent Students

Students are normally assessed for RSS using their income and that of the adult(s) mainly responsible for them. However, in exceptional circumstances students may be assessed as being Independent. The exceptional circumstances are:

- you are, or you have been, married or in a civil partnership or living with someone as if you are married
- you are a parent and are the main carer for the child(ren)
- you have supported yourself for at least three consecutive years (36 months) before you started your study programme
- you have no living parents
- you are estranged from your parent(s) and you live independently from them. This will not apply if you are living away from home because you are undertaking a study programme.

If you think you should be assessed as an Independent Student, do not complete Income Details (Part B) or Income Details, Benefits (Part C). Call us on **0800 121 8989**.

If your circumstances change and you meet one of the above conditions part way through the academic year call us on **0800 121 8989**.

Equality Act 2010

Information about the Equality Act 2010

If at the time of applying, your household income is lower than it was in the tax year 2013-14, and this is due to disability as stated by the Equality Act 2010, we may be able to take your current household income into account.

Read the information below carefully. If you feel that the circumstances described here apply to you or you need further information, call us on **0800 121 8989** and we will advise you how to complete the application. You must be aware that the onus will be on you to prove the disability by means of a medically based statement. We will provide you with details of what we can accept when you call us.

Some basic information about the Act which may help you

The Equality Act 2010 states that a person has a disability if he or she has a physical or mental impairment and the impairment has a substantial and long-term (that is more than 12 months) adverse effect on his or her ability to carry out day-to-day activities^{*}. You may still be considered to have a disability if you are not adversely affected at the moment but the impairment is likely to recur.

*The Act does not define what is to be regarded as a 'normal day-to-day activity'. However, in general, day-to-day activities are things people do on a regular or daily basis, and examples include shopping, reading and writing, having a conversation or using the telephone, watching television, getting washed and dressed, preparing and eating food, carrying out household tasks, walking and travelling by various forms of transport, and taking part in social activities.

There are some special provisions, for example:

income.

- if your impairment has substantially affected your ability to carry out normal dayto-day activities, but doesn't any more, it will still be counted as having that effect if it is likely to do so again
- if you have a progressive condition and it will substantially affect your ability to carry out normal day-to-day activities in the future, you will be regarded as having an impairment which has a substantial adverse effect from the moment the condition has some effect on your ability to carry out normal day to day activities
- cancer, HIV infection and multiple sclerosis are covered effectively from the point of diagnosis
- people who have had a disability in the past but are no longer disabled are covered by certain parts of the Equality Act 2010.

If you would like to know more about the Equality Act 2010 and whether your medical condition is covered, then further information can be found at www.equalityhumanrights.com/advice-and-guidance/your-rights/disability

If your household income in 2013-14 was £21,000 or lower you would already qualify for the maximum rate of RSS, even if your income has reduced further due to disability. If these circumstances apply then there is no need to call us, simply continue to complete the application on the basis of your 2013-14 household

If you have read the information but are still not sure what to do call us on **0800 121 8989**.

Examples of Reduction in Income

Note: this will only be of benefit to you if your household income has reduced.

Here are some examples:

- If your household income in the 2013-14 tax year was more than £30,993 you
 would not have been eligible for RSS. However, if your household income has
 now dropped below this amount due to disability you may now be eligible for
 RSS. Call us on 0800 121 8989.
- If your household income in the 2013-14 tax year was £27,000 but it has now reduced to £22,000 due to disability, you may now be eligible for a higher rate of RSS. Call us on 0800 121 8989.

Question B3

Do you have a Tax Credit Award Notice that correctly states your household income for the tax year 2013-14? If you have a Tax Credit Award Notice (Form TC602) that correctly states your household income for the tax year 2013-14, enter the amount in this box and send us your Tax Credit Award Notice with the application form.

You will receive an Award Notice if you receive Child Tax Credit or Working Tax Credit - an example of what it looks like is shown on **page 12**. Make sure the Award Notice refers to your income for the whole of the tax year 2013-14.

Do not send us a Review Notice (Form TC603R).

Send us your Award Notice with the application form. You should send us a photocopy and it **must** be a clear copy that contains **all the pages**.

If you have an Award Notice but it does not show your total income for the tax year 2013-14, or shows zero income - perhaps because you were on Income Support when you applied - mark the **No** box.

If you do not have an Award Notice for the tax year 2013-14 or you do not wish to wait for the Award Notice to be sent to you after the end of the tax year, you can apply using a P60 or other evidence of your income. For more help, call us on **0800 121 8989**.

For more information about Tax Credits, visit **www.hmrc.gov.uk/taxcredits** or call the Tax Credits Helpline on **0345 300 3900** (textphone 0345 300 3909).

Did you mark the **Yes** box? Enter the amount of income from the Award Notice in the box where we have asked for it, rounded down to the nearest pound. Now go straight to the declaration at **B12**. You do not have to complete Income Details, Benefits (Part C).

Did you mark the **No** box at question **B3**? If so, go to question **B4**.

IMPORTANT: If the Student had any income in the tax year 2013-14, they should complete questions B5 to B11, as appropriate, and send the relevant evidence.

Tax Credit Award Notice example

See page 11 for additional guidance



Claimants

Your tax credits are based on you being part of a couple. If you have separated, please tell us. You may be able to make a new claim to tax credits, either on your own or as part of a new couple.

MR KURT STONE

You work 16 hours a week.

MRS GRACE STONE

You claimed tax credits jointly with the person named above.

You work 16 hours a week

Qualifying children and young people

1 aged one or less.

- 3 aged between one and sixteen.
- 3 aged between sixteen and twenty.

Childcare costs

You have no qualifying childcare costs. If you start to pay for childcare and you qualify for Working Tax Credit you may be able to claim the childcare element of Working Tax Credit. Contact us for details.

Income

This is the information we have about your income. Please check that it is correct. Your income for the year 6 April 2013 to 5 April 2014

MR KURT STONE

Earnings as an employee	£10000.00	
Your total income		£10000.00
MRS GRACE STONE		
Earnings as an employee	£5000.00	
Your total income		£5000.00
Total income for the year 6 April 2013 to 5 April 2014		£15000.00

If you have a Tax Credit Award Notice, write in your total income from 6 April 2013 to 5 April 2014 as shown here - not the amount of tax credits you are receiving. This diagram may help you.

Question B4

Did you receive Income Support, Income-based Jobseeker's Allowance, Income-related Employment and Support Allowance, Universal Credit or Pension Credit for the whole of the tax year 2013-14?

Question B5

Your total earnings as an employee from all jobs before taking off Tax and National Insurance contributions If you are the adult(s) mainly responsible for the Student and you and your spouse / partner (if you have one) received Income Support, Income-based Jobseeker's Allowance, Income-related Employment and Support Allowance, Universal Credit or Pension Credit for the whole of the tax year 2013-14, you should mark the **Yes** box.


If you did not receive any of these benefits, or if you received them for part of the tax year 2013-14, you should mark the **No** box and go to question **B5**, however if you received benefits for part of the tax year 2013-14 you must also complete Income Details, Benefits (Part C).

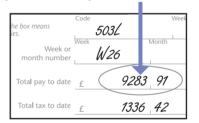
Did you mark the **Yes** box? Go to the declaration at question **B12**. Enter your details in Income Details, Benefits (Part C) and send it to the office that normally deals with your benefit payments for completion, then return it to us with the rest of your Application Form.

Where to find details of your pay from employment in the tax year 6 April 2013 to 5 April 2014.

All of your employers in 2013-14 should have given you a record of your earnings. This will be a P60, or a P45 if you left before 5 April 2014.

If you had only one job in the year 2013-14, copy the figure labelled 'Total for year' on your P60, or 'Total pay to date' on your P45.





If you had more than one job, add together the 'in this employment' figures from all your P60s and P45s.

You should only answer question **B5** if you marked **No** for questions **B3** and **B4**. If you are an employee, do not leave this box blank.

Before you write in the total(s), read the notes below.

Enter your total income from all your paid employment in the tax year 6 April 2013 to 5 April 2014. We need to know your total earnings for the year before tax, National Insurance contributions and other deductions are taken off (don't include taxable fostering allowances). Look for the figure usually described as 'total pay' or 'total for year' on your P60 Certificate.

If you had more than one job in the year – one after the other or at the same time – we need information about your **total** pay from all of them.

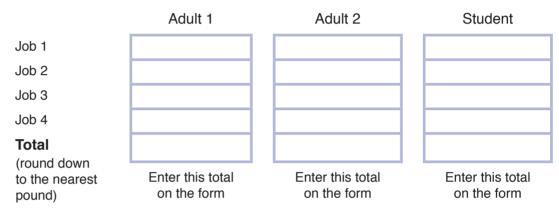
Include

- total pay from all your employed work, including any tips and gratuities and Statutory Sick Pay
- payment from your employer because your job changed or ended. Do not include the first £30,000 of any redundancy payments - only include any amount you got over that
- taxable gains from security options you got because of your job e.g. company shares or bonds
- strike pay which you received from your trade union
- payment for work you did in prison or on remand.

Deduct

- work expenses you have paid out and that your employer has not paid back to you. The expenses must be wholly, exclusively and necessarily in the performance of your duties
- tax-deductible payments you have made and have not been paid back e.g. fees to professional bodies, indemnity insurance, agency fees
- flat-rate expenses agreed by your employer and HM Revenue & Customs, to maintain or renew tools or special clothes (such as a uniform) you need for your job
- any qualifying Gift Aid donations (gross amount).

If you had more than one job, you may use the working sheet below to help you work out your total earnings.



If you write anything for question B5, you must send any P60, P60U or P45 form(s) you have relating to the tax year 2013-14 with the application. You should send us clear and complete photocopies.

Go to question B6.

Question B6

Benefits in kind from your employer You may have received benefits from your employer which were not paid out in wages but are taxable. These are called benefits in kind. If you received any benefits in kind during the tax year 6 April 2013 to 5 April 2014 your employer should tell you their 'cash equivalent' on either a form P9D or P11D.

If you have not received a form P9D or P11D for the tax year 6 April 2013 to 5 April 2014 and you think you should have, ask your employer. If you have received a P9D or P11D from more than one employer, add the figures together to show the total amount received from all employers.

For RSS purposes, we take into account the value of the following benefits in kind:

- goods and assets your employer gave you (for example, gifts of food, fuel, cigarettes or clothes) - shown on form P11D section A or P9D section A(2) in the third and fourth boxes
- payments made by your employer on your behalf (for example, payment of rent or utility bills) - shown on P11D section B in the first box numbered 15, or P9D section A(2) in the first, second and fifth boxes
- cash or non-cash vouchers and credit tokens (for example, a company credit card) - shown on P11D section C, or P9D section B (add together all the boxes). Do not include the cash equivalent of childcare vouchers if they are used to pay for registered or approved childcare

	Helping you fill	in Income Details (Part B)		
	 mileage allowance. Include payments for using your own car – enter the taxable amount shown on form P11D section E. Also include running costs your employer has paid for - shown on P11D section E or included in section N. If your mileage costs are not paid by your employer, or they only pay a little of it, call us on 0800 121 8989 company car - shown on P11D in box 9 of section F car fuel benefit – shown on P11D in box 10 of section F expenses payments made to you or on your behalf - shown on P11D sections J, M or N or P9D section A(1). You might be able to reduce this amount by claiming a deduction of expenses allowed for certain Income Tax purposes. If you write anything for question B6, you must send us any P9D or P11D forms you have relating to the tax year 2013-14 with the application. You should send us clear and complete photocopies. 			
	Go to question B7 .			
Question B7 Your total income from self employment	 If you are self-employed (either on your own or total profit for the tax year to 5 April 2014: if you have more than one business, add to of your Self-Employment pages and your s profits from each of your Partnership (short) if your business had other income or profits 	ogether the adjusted profit from each hare of the adjusted partnership t or full) pages		
	 for example, rental income if you use averaging because you're a farmer, market gardener or creator of literary or artistic works, you can't use averaging in your RSS claim. So you need to adjust your total profit figure to take out the averaging if you traded outside of the UK in 2013-14 you should enter your profit in British pounds, not the foreign currency if you received taxable income from foster caring 	Example Self Assessment Tax Calculation Self Assessment - Tax Calculation Mr Frank Peach Tax Calculation for 2013-14 Income Employments and Directorships (PAYE) minus expenses 5,000 Self-Employment (as a sole trader) 5,000 Partnerships 1,000 UK Land and Property 5,000 UK Interest (before tax) 1,000 UK Dividends and tax credits 500 UK Pensions and benefits 1,000 Total Income 18,500		
	 if you made Gift Aid payments or personal pension or retirement annuity con deduct the gross amount if your business made a trading loss in the the RSS rules on trading losses operate se This means that for RSS purposes you ded any other income you may have had for t in a joint claim, any other income which y have had for the year. 	tax year 2013-14 enter '0'. However, parately from those for Income Tax. duct the trading loss from: the year		
	If you have a Self Assessment Tax Calculation tax year 2013-14, send it to us with the applica but this must be clear and complete. If you do not have a Self Assessment Tax Calc for advice. Go to question B8 .	tion. You should send us a photocopy		

Question B8

Your total other income

In addition to social security benefits and earnings from your work, we also take into account any other income received in the tax year 6 April 2013 to 5 April 2014. You **must** use the table on the application form to work out your total. Include any **other income** above £300, plus the **full** amount of any **Adult Dependant's Grant** and **miscellaneous taxable income**.

If you tell us about any other income in question **B8**, you may be required to provide supporting evidence.

Do not include:

- · maintenance payments received from a former partner
- Working Tax Credit and Child Tax Credit
- · student loans do not deduct student loan repayments from your income
- other student grants (except the Adult Dependant's Grant), such as those to meet the cost of tuition fees, childcare etc
- war pensions, or pensions or annuities payable under German or Austrian law to victims of Nazi persecution
- income your children may have had, unless it is taxable in your name or your partner's name.

Example below

and investments ncome from property Trusts, settlements and estates For income paid in a foreign currency, state the equivalent Notional income $1 \notin 0 \# 1 + 1 = 1 + 5 = 1 \# 9 = 1 \# $	Annual amount of:	Adult 1	Adult 2	Student	
and estates Foreign income Pensions (state, occupational or personal) Notional income 1 2 0 0 0 4 1 1 2 Bold and a treign currency, state the equivalent in British pounds. See page 17 of the Guidance Notes. Now add together 1 4 2 9 5 + 4 1 1 2 + 5 0 0 = 1 8 9 0 7 Total (if this makes a minus figure, just enter £0) Adult Dependant's Grant or miscellaneous taxable income (include the full amount)	Income from savings and investments	300			
and estates Foreign income Pensions (state, occupational or personal) Notional income 1 2 0 0 0 4 1 1 2 Bold and a treign currency, state the equivalent in British pounds. See page 17 of the Guidance Notes. Now add together 1 4 2 9 5 + 4 1 1 2 + 5 0 0 = 1 8 9 0 7 Total (if this makes a minus figure, just enter £0) Adult Dependant's Grant or miscellaneous taxable income (include the full amount)	Income from property				
Pensions (state, occupational or personal) Notional income Now add together the totals Total (if this makes a minus figure, just enter £0) Adult Dependant's Grant or miscellaneous taxable income (include the full amount)	Trusts, settlements and estates	391		500	
Pensions (state, occupational or personal) Notional income $1 \neq 0 \neq 0 \neq 4 \neq 1 \neq 2 \neq 1 \neq 2 \neq 1 \neq 2 \neq 2 \neq 2 \neq 2 \neq 2$	Foreign income				For income paid in
Notional income $1 6 0 4$ Now add together $1 4 2 9 5 + 4 1 1 2 + 5 0 0 = 1 8 9 0 7$ the totals Now deduct £300 $- 3 0 0$ Total (if this makes a minus figure, just enter £0) Adult Dependent's Grant or miscellaneous taxable income (include the full amount)	occupational or	12000	4112		state the equivalent in British pounds.
the totals Now deduct £300 - 3 0 0 Total (if this makes a minus figure, just enter £0) Adult Dependent's Grant or miscellaneous taxable income (include the full amount)	Notional income	1604			
Now deduct £300 - 3 0 0 Total (if this makes a minus figure, just enter £0) 1 8 6 0 7 Adult Dependent's Grant or miscellaneous taxable income (include the full amount) 1 8 6 0 7	•	14295+	4112+	500=	18907
Adult Dependent's Grant or miscellaneous taxable income (include the full amount)	the totals			Now deduct £300	- 3 0 0
Adult Dependant's Grant or miscellaneous taxable income (include the full amount)	Total (if this makes a m	inus figure, just enter £0)			18607
5.0	Adult Dependant's Gran	t or miscellaneous taxable	income (include the full	amount)	50
				£	18657

Income from savings and investments

- include gross interest on savings, investments and dividends (including interest from any Bank or Building Society). Enter the gross amount (before tax is taken off)
- do not include Individual Savings Accounts (ISAs) or other tax-free investments
- include the full amount of any 'chargeable event gain' from a life insurance policy.

Income from property

- · include income from property or land in the UK that you let
- do not include income from the 'rent a room' scheme (if you let a furnished room in your home for £4,250 a year or less)
- do not include anything you have already included in box **B7**
- if your rental property made a loss in the tax year 2013-14, enter '0'.

Trusts, settlements and estates

If you received income from a trust, settlement or estate you will find details on certificate R185, which the trustees or administrators should have given you. Enter the **gross** amount - add together the 'net' amounts and 'tax paid' or 'tax credit' amounts.

Foreign income

- foreign income, for example, income from investments and property overseas.
 Include the full amount in British pounds, whether or not it was remitted to the UK. Enter the gross amount in British pounds
- if you get a foreign pension include 90% of it here (in **British pounds**). Deduct any bank charge or commission you paid when converting foreign currency.

If you were employed or self-employed outside of the UK in 2013-14, you should enter this amount (in **British pounds**) in boxes **B5**, **B6** or **B7** as appropriate. If this is the case, you will need to send us the required income evidence.

Pensions (state, occupational or personal)

- state pensions (including Widow's Pension, Widowed Mother's Allowance, Widowed Parent's Allowance and Industrial Death Benefit). Do not include the Christmas bonus and winter fuel payment
- other UK pensions you are getting including occupational pensions or annuities (not war pensions)
- if your pension includes an extra amount for work-related illness or injury, exclude that extra amount.

Notional income

This includes things like stock dividends or income that you could have received but chose not to. Call us on **0800 121 8989** if you need more information on this.

Adult Dependant's Grant or miscellaneous taxable income

If you or your partner received Adult Dependant's Grant for being a student or miscellaneous taxable income not included above, enter it here. You need to include the **full** amount. Call us on **0800 121 8989** if you need more information about this.

Go to question **B9**.

Question B9

Your personal pension contributions

Include any personal pension contributions you paid into a registered scheme. Include Free-Standing Additional Voluntary Contributions and payments to Stakeholder pensions. Enter the gross amount. Do not include anything you paid into an 'occupational pension' scheme. This is where your employer took the pension contributions from your pay before deducting tax. You may need to provide evidence of the personal pension contributions. We will contact you if this is required.

Go to question **B10**.

Question B10

Your Statutory Maternity, Ordinary or Additional Paternity or Adoption Pay If your payments were **more than** \pounds 100 a week, then multiply the number of weeks by \pounds 100 and put this total in the box at **B10**. For example, if you got them for 30 weeks, enter \pounds 3000.

If your payments were **less than** £100 a week, then multiply the number of weeks by the amount you received and put this total in the box at **B10**. For example, if you got £80 for 30 weeks, enter £2400.

Do not include Maternity Allowance.

Go to question **B11**.

Question B11

Other kinds of income

During the tax year 2013-14, did you receive any of the 'other' kinds of income? Below are types of income / benefits that we do not take into account when we assess your household income but we still need to know about them:

- Benefit paid for a period of incapacity that began before 1995 and for which Invalidity Benefit used to be payable or any child dependency increase with these payments
- Child Benefit
- Child Tax Credit
- Council Tax Benefit
- Disability Living Allowance
- Income your children may have had
- Maintenance payments received from a former partner

- Maternity Allowance
- Pension Christmas Bonus
- Personal Independence Payment
- Student loans or grants (except The Adult Dependant's Grant) to meet the cost of tuition fees, childcare etc
- Tax-free savings income
- War pensions
- Winter Fuel Payment
- · Working Tax Credit

If you received any other kind of income not shown above, call us on 0800 121 8989 for advice.

If you received any of these types of income / benefits for all of the tax year 2013-14, or just part of the year, write the details in the box provided. You do not need to tell us how much income you received; only what kind(s) of income it was and when you received it. See examples below.

Child Tax Credits from 6 April 2013 to 30 September 2013 then got a job and this is shown in Income Details (Part B) and I've supplied my P60 as evidence.

Maintenance from ex-partner and child benefit for the whole tax year.

If you received any social security benefit payments during the tax year 2013-14 you must fill in Income Details, Benefits (Part C).

Go to question B12.

Question B12

Privacy Notice and Declaration

Read the declaration very carefully.

If you give false or incomplete information, or if you do not tell us about any part of your income that is relevant, we may refer the matter to the Police. You could face prosecution and we will seek to recover any payments you are not eligible for. As part of our assessment process we may sample application forms and may ask for further evidence. If that evidence is not provided, or results in a lower award being due, we may stop any future payments and seek repayment of anything paid.

By submitting the application form you are agreeing to all the conditions and eligibility criteria of the Residential Support Scheme outlined in the form and these Guidance Notes.

Who fills in Income Details, Benefits (Part C)?

Only fill in your details in Part C if you received any of the following social security benefits during the 2013-14 tax year:

- Income Support
- Income-based Jobseeker's Allowance
- · Income-related Employment and Support Allowance (ESA)
- Universal Credit
- Pension Credit
- Carers Allowance
- Contribution-based Jobseeker's Allowance
- Contribution-based Employment and Support Allowance (ESA)
- Incapacity Benefit
- Bereavement Allowance.

What you need to do

If the adult(s) who are mainly responsible for you received any benefits during 2013-14 they should fill in the boxes for Adult 1 and Adult 2 (if applicable). They **must** remember to include your details in the space provided for RSS Student details.

If you also received any benefits during the 2013-14 tax year, call us on 0800 121 8989.

When you have filled in Part C, send it to the office that normally deals with your benefit payments for completion, then return it to the Learner Support Service with the rest of your application.

Other information

Make sure that:

- you have filled in Student Details (Part A)
- your educational institution has completed the declaration at question A13
- if you and the adults mainly responsible for you have filled in questions **B1 to B11** in Income Details (Part B) you have enclosed income evidence for the 2013-14 tax year
- Income Details, Benefits (Part C) has been filled in, if applicable, and this has been completed by your benefits office

When you send your completed application form to the Learner Support Service, enclose any evidence that we have asked for. You should send photocopies of any evidence and these **must** be clear and complete.

What happens next?

If your application is successful you will be sent a Notice of Entitlement (NoE). A copy will also be sent to your educational institution.

Once the Learner Support Service has received a copy of your rental / tenancy agreement, arrangements will be made for the funds to be transferred to your educational institution in time for the start of your study programme.

If you have not yet arranged your lodgings, you must send us your rental / tenancy agreement or landlord's letter once you have made arrangements. **No RSS payments will be made until we have received this.**

If your application is unsuccessful, we will write to you to tell you why. We will also notify your educational institution.

You will normally receive a reply within three weeks. If you do not hear from us **within three weeks** call us on **0800 121 8989**.

Annex A: Specialist educational institutions not participating in the Residential Support Scheme

The educational institutions in the list below operate a Residential Bursary Fund (RBF) to support students with residential costs. If you are going to one of the educational institutions in this list, and you need support with the costs of term time accommodation, you should contact the Student Support Manager at your educational institution.

For ease, these are listed by English region.

Region	College	Region	College
East Midlands	Derby College	South West	Bicton College of Agriculture
Fact of England	Moulton College		Bridgwater College, Cannington Centre of land-based studies
East of England	British Racing School		
	Easton and Otley College		Cornwall College (Duchy College)
	Oaklands College		Hartpury College
	The College of West Anglia		Kingston Maurward College
	Writtle College		
London	University of the Arts - London		Plymouth College of Art
North East	Northumberland College		The Arts University College at Bournemouth
	South Tyneside College		Wiltshire College
North West	Carlisle College	West Midlands	Hereford College of Arts
	Myerscough College		
	Reaseheath College		Hereford and Ludlow College
South East	Bedford College (Shuttleworth Campus)		South Staffordshire College (Rodbaston Campus)
	Berkshire College of Agriculture		Walford and North Shropshire College
	Chichester College (Brinsbury Campus)		Warwickshire College, Royal Leamington
	Guildford College of Further and Higher Education (Merristwood		Spa, Rugby and Moreton Morrell
	Agricultural College)	Yorkshire and the Humber	Askham Bryan College
	Hadlow College	Humbor	Bishop Burton College
	Activate (Oxford and Cherwell Valley College)		Leeds College of Art
	Plumpton College		
	Sparsholt College, Hampshire		Leeds College of Music
	University for the Creative Arts		Northern School of Contemporary Dance

Further details about the Residential Bursary Fund can be found at www.gov.uk/residential-supportscheme/further-information