

Published by TSO (The Stationery Office) and available from:

Online www.tsoshop.co.uk

Mail, Telephone, Fax & E-mail TSO PO Box 29, Norwich NR3 1GN Telephone orders/General enquiries: 0870 600 5522 Order through the Parliamentary Hotline Lo-call 0845 7 023474 Fax orders: 0870 600 5533 E-mail: customer.services@tso.co.uk Textphone 0870 240 3701

TSO Shops 16 Arthur Street, Belfast BT1 4GD 028 9023 8451 Fax 028 9023 5401 71 Lothian Road, Edinburgh EH3 9AZ 0870 606 5566 Fax 0870 606 5588

The Parliamentary Bookshop 12 Bridge Street, Parliament Square, London SW1A 2JX

TSO@Blackwell and other Accredited Agents



The Rent Service Annual Report and Accounts 2006–07





© Crown Copyright. Produced by The Rent Service, part of the Department of Work and Pensions. 2007.


+



Part of the Department for Work and Pensions



↓ I



• ; | ;

London: The Stationery Office

Annual Report and Accounts 2006–07 The Rent Service

 \oplus

1 April 2006 to 31 March 2007

Part of the Department for Work and Pensions

Ordered by the House of Commons to be printed on 24 July 2007. of the Government Resources and Accounts Act 2000. Presented to the House of Commons pursuant to section 7

HC 684

Presented to the House of Commons pursuant to section 7 of the Government Resources and Accounts Act 2000. Ordered by the House of Commons to be printed on 24 July 2007.

Part of the Department for Work and Pensions

1 April 2006 to 31 March 2007

The Rent Service

London: The Stationery Office

HC 684

Annual Report and Accounts 2006–07

 \rightarrow

F

 \oplus

The text in this document (excluding any Royal Arms and departmental logos) may be reproduced free of charge in any format or medium providing that it is reproduced accurately and not used in a misleading context. The material must be acknowledged as Crown copyright and the title of the document specified.

Ŧ

Any queries relating to the copyright in this document should be addressed to The Licensing Division, HMSO, St Clements House, 2-16 Colegate, Norwich, NR3 1BQ. Fax: 01603 723000 or e-mail: licensing@cabinet-office.x.gsi.gov.uk.

+

© Crown Copyright 2007

 \oplus

ł

 \oplus

The text in this document (excluding any Royal Arms and departmental logos) may be reproduced free of charge in any format or medium providing that it is reproduced accurately and not used in a misleading context. The material must be acknowledged as Crown copyright and the title of the document specified.

Any queries relating to the copyright in this document should be addressed to The Licensing Division, HMSO, St Clements House, 2-16 Colegate, Norwich, NR3 1BQ. Fax: 01603 723000 or e-mail: licensing@cabinet-office.x.gsi.gov.uk.

Ŧ

+

Contents

+

E	Regional Variations
2	Fair Rents
E	Redeterminations
2	Pre-Tenancy Determinations (PTD's)
2	Tetrapartite Conference
2	Housing Benefit Reform
2	JilenaB pnizuoH
2	Workload
2	Supplier Payment Performance
2	Customer Service Targets
2	Quality
2	Cost per case
2	Productivity
2	Value for Money
2	Service Delivery Targets
2	Secretary of State Key Performance Targets
	2 Service Delivery
	How to Contact Us Service Delivery
	-low to Contact Us
	Geographical Organisation How to Contact Us
	Audit Committee Geographical Organisation How to Contact Us
	Advisory Board Audit Committee Geographical Organisation How to Contact Us
	Senior Management Board Advisory Board Audit Committee Geographical Organisation How to Contact Us
	Our Structure Senior Management Board Advisory Board Audit Committee Geographical Organisation How to Contact Us
	Dur Aims Dur Structure Senior Management Board Advisory Board Audit Committee Geographical Organisation Jow to Contact Us
	Core Values Dur Structure Senior Management Board Advisory Board Audit Committee Geographical Organisation -fow to Contact Us
	Our Mission Core Values Our Structure Senior Management Board Advisory Board Advisory Board Audit Committee Board Ceographical Organisation -fow to Contact Us
	Our Business Dur Mission Core Values Dur Structure Senior Management Board Advisory Board Advisory Board Audit Committee Audit Committee How to Contact Us
	 Introduction Ur Business Our Business Our Mission Our Structure Senior Management Board Senior Management Board Advisory Board Advisory Board Mudit Committee Advisory Board

Business Continuity

risk Management

Corporate Governance

64	toonnect	33
64	Electronic Interface System (EIS)	33
48	Network Infrastructure	32
L7	System (VICTER)	32
	Technological Electronic Retrieval	31
	Valuation Information Communication	30
74	ssənizua-ə	56
74	Government Procurement Card	56
97	Value for Money Gains	58
97	Supplier Relationships	72
97	Procurement	97
945	Accommodation Related projects	55
945	Estates Rationalisation Programme	54
945	Efficiency Programme	54
44	Lettings information	53
43	Information adding mean agement and ectimps	52
	Quality Management and Lettings	51
17	Community Initiatives	50
17	Ministerial Correspondence Charter Mark	50
17	Panabagaga Correspondence	6L
40	Correspondence and Complaints	۲ŀ
40	Homeless Unit survey	21 91
40	Mystery Shopper Exercise	91 91
6E	Customer Service	יב 1ל
68	Fair Trade	51
28 2	Sustainable Development Targets	01
98	Rent Service decision making	01
	Sustainable Development in	6
35	Government	8
	Sustainable Development in	8
35	Environmental Management System	8
35	Sustainable Development	
35	Audit Commettee	Z
34	Post Implementation Reviews	9

Contents | 3

Contents

 \oplus

—

Intro	duction by the Chief Executive	5	Post Implementation Reviews	34
Mana	agement Commentary	7	Audit Committee	35
		0	Sustainable Development	35
1		8	Environmental Management System	35
	Business	8	Sustainable Development in	
	Mission	8	Government	35
	Values	9	Sustainable Development in	
Our /		10	Rent Service decision making	36
Our	Structure	10	Sustainable Development Targets	37
	Senior Management Board	13	Fair Trade	39
	Advisory Board	14	Customer Service	39
	Audit Committee	15	Mystery Shopper Exercise	40
	Geographical Organisation	16	Homeless Unit survey	40
How	to Contact Us	17	Correspondence and Complaints	
2	Service Delivery	19	Handling	40
Secr	etary of State Key Performance Targets	20	Ministerial Correspondence	41
	Service Delivery Targets	20	Charter Mark	41
	Value for Money	21	Community Initiatives	41
	Productivity	22	Quality Management and Lettings	
	Cost per case	23	Information	43
	Quality	24	Lettings information	44
	Customer Service Targets	24	Efficiency Programme	45
	Supplier Payment Performance	25	Estates Rationalisation Programme	45
Work		26	Accommodation Related projects	45
	Housing Benefit	27	Procurement	46
	Housing Benefit Reform	28	Supplier Relationships	46
	Tetrapartite Conference	29	Value for Money Gains	46
	Pre-Tenancy Determinations (PTD's)	29	Government Procurement Card	47
	Redeterminations	30	e-Business	47
	Fair Rents	31	Valuation Information Communication	
	Regional Variations	32	Technological Electronic Retrieval	47
Corr	oorate Governance	32	System (VICTER)	47
υų		32 33	Network Infrastructure	48
	Risk Management		Electronic Interface System (EIS)	49
	Business Continuity	33	e-connect	49

Contents | 3

Contents

——

 \oplus

	BS7799/ISO27001 Scope		5 Fina	ncial Summary (audited)	75
	extension Project	49	Rem	uneration Report	79
	Asset Management System	49	Final	ncial Statements	87
	Oracle Systems	50	Figures a	nd Tables	
	Development of our Website	50	Table 1	Financial Outturn Against Budge	t 11
3	Staff	51	Table 2	Service Delivery Targets	20
Staff	Numbers	52	Table 3	Increases in Productivity	22
Lear	ning	53	Figure 4	Productivity Performance since	
	Learning Evaluation	53		1999-00	22
	Diversity Awareness and		Table 5	Reductions in Cost per case	23
	Understanding	54	Figure 6	Reductions in Cost per case since	
	Technical Training for Rent Officers	54		1999-00	23
	Continued professional Development		Table 7	Quality Performance	24
	and Qualifications	54	Figure 8	Local Authority Housing Benefit	05
	Team Building	55	- ; 0	Customers	25
	Outplacement and Transferable Skills	56	Figure 9	Proportion of Workload 2005-06	26
Hum	an Resource Development	56	Table 10	Number of cases	27
	Competencies	56	Figure 11	Pre-tenancy Determinations	29
	Succession Planning	56	Figure 12	Proportion of Redeterminations	
	Investors in people	56		against Housing Benefit (including PTD's)	30
Eclip	ose Awards	57	Figure 13	Fair Rent Cases – Expected/	00
Sick	Absence	61	riguie io	Actual	31
Welf	are	62	Figure 14	Regional Variations North	
Dive	rsity	63	0	and South	32
	Equal Pay Audit	63	Table 15	Sustainable Development Targets	s 37
	Health and Safety	63	Table 16	Customer Service Performance	39
	Staffing information	64	Table 17	Staff Numbers by Directorate	52
Trad	e Unions	66	Figure 18	Staff numbers	52
Staff	Conference	66	Figure 19	Reduction in Sickness Absence	
Worł	< Life Balance	67		2004-05 to 2006-07	61
	The Rent Service Sports		Figure 20	Breakdown of Staff by Gender	
	and Recreational (TRSSRT)	68		and Age	64
4	Forward Look	71	Figure 21	Breakdown of Staff by Gender and Ethnicity	65
			Figure 22	Staff by Gender and Grade	65

+

staff by Gender and Grade	99
Vtioindt3 bru	99
Breakdown of Staff by Gender	
apA bria	79
Breakdown of Staff by Gender	
2004-05 to 2006-07	19
staff numbers	52
Staff Numbers by Directorate	52
Customer Service Performance	36
stagnable Development Targets	76 8
Regional Variations North and South	32
Actual	31
air Rent Cases – Expected/	10
including PTD's)	30
titened prizuot traispe	
Proportion of Redeterminations	
snoitsnimteterminations	56
Jumber of cases	22
90-2005 bsorkload 2005-06	56
	55
-ocal Authority Housing Benefit	17
Quality Performance	54
1999-00 Reductions in Cost per case since	53 e
Seductions in Cost per case	53
00-6661	55
Productivity Performance since	00
ncreases in Productivity	52
Service Delivery Targets	50
inancial Outturn Against Budget	
səldsT b	
stnemets Isis	28
neration Report	62
cial Summary (audited)	92

4 | The Rent Service Annual Report and Accounts

Contents

 $| \bigoplus$

S	Figure 22				
B	Figure 21	١Z	4 Forward Look		
9 B	Figure 20	89	The Rent Service Sports and Recreational (TRSSRT)		
5	_	29	Work Life Balance		
Я	6f ∋rugi7	99	Staff Conference		
S	81 ərugi7	99	snoinU əbsıT		
S	∑î 9 dsT	79	Staffing information		
С	∂f 9ldsT	63	Health and Safety		
S	∂f 9ldsT	63	tibuA ye9 leup3		
IB	0	63	Diversity		
Я	4f ∋rupi∃	29	Welfare		
A		٤٩	Sick Absence		
)	El erugi7	29	Eclipse Awards		
ii) ii		99	Investors in people		
Ъ	Figure 12	99	Succession Planning		
Ы	Figure 11	99	Competencies		
N	0î	99	Human Resource Development		
Ы	6 enugi7	99	Outplacement and Transferable Skills		
С	Ľ. 0	55	gnibling msəT		
с Г	Figure 8	75	and Qualifications		
O	7 əldsT		Continued professional Development		
SL		75	Technical Training for Rent Officers		
Я	8 ərugi7	75	Understanding		
Я	∂ 9ldsT		Diversity Awareness and		
SL		53	Learning Evaluation		
Ы	4 ∋rugi7	23	Learning		
μĮ	£ əldsT	52	Staff Numbers		
S	S əldsT	lS	3 Staff		
<u> </u>	f 9ldsT	09	Development of our Website		
pu	Figures a	09	Oracle Systems		
ior	Inar	46	Asset Management System		
un	Кет	67	extension Project		
5 Financ		- /	BS7799/ISO27001 Scope		


-

▲ | The Rent Service Annual Report and Accounts

Introduction

to 31 March 2007. financial year 1 April 2006 objectives set in our Business Plan for the actual performance against the targets and achievements. The document compares on performance, developments and Service's /th Annual Report and Accounts I am pleased to present The Rent

effect from April 2008. Welfare Reform Act 2007, which will take Benefit Provisions in the Government's the Agency has contributed to the Housing in core service delivery areas. In addition, key targets set by the Secretary of State achieved, and in some cases exceeded the year for The Rent Service and its staff. We The period, 2006-07, was another successful




level since the Agency's inception. opportunities. Sickness absence has reduced significantly to 6.3% the lowest ever development of our staff spending more that 4.3% on learning and development 480 statt attended our bi-annual statt conterence. We continue to invest in the Staff in The Rent Service remain our greatest asset and in December 2006,

.97uJuT the Weltare Retorm Bill has helped to clarity what role rent officers will take in the removed one of the major uncertainties for our staff, this along with the passage of to the Valuation Office Agency (VOV) on 1 April 2009. This announcement has Local Housing Allowance the residual functions of the Agency would transfer During the year Ministers announced that following the implementation of the

without them we would not be the successful Agency that we are. Agency's staff for their commitment and protessionalism throughout the year, tor her strong leadership of The Rent Service over the past 5 years and all of the I would like to take this opportunity to thank my predecessor Charlotte Copeland

letresser hole.

Chief Executive Patrick Boyle



future.

Patricen Byle.

Patrick Boyle **Chief Executive**

Staff in The Rent Service remain our greatest asset and in December 2006, 480 staff attended our bi-annual staff conference. We continue to invest in the development of our staff spending more that 4.3% on learning and development opportunities. Sickness absence has reduced significantly to 6.3% the lowest ever level since the Agency's inception.



Introduction

g | uotionborin

 \oplus



I am pleased to present The Rent Service's 7th Annual Report and Accounts on performance, developments and achievements. The document compares actual performance against the targets and objectives set in our Business Plan for the financial year 1 April 2006 to 31 March 2007.

The period, 2006-07, was another successful year for The Rent Service and its staff. We achieved, and in some cases exceeded the key targets set by the Secretary of State in core service delivery areas. In addition, the Agency has contributed to the Housing Benefit Provisions in the Government's Welfare Reform Act 2007, which will take effect from April 2008.

During the year Ministers announced that following the implementation of the Local Housing Allowance the residual functions of the Agency would transfer to the Valuation Office Agency (VOA) on 1 April 2009. This announcement has removed one of the major uncertainties for our staff, this along with the passage of the Welfare Reform Bill has helped to clarify what role rent officers will take in the


I would like to take this opportunity to thank my predecessor Charlotte Copeland for her strong leadership of The Rent Service over the past 5 years and all of the Agency's staff for their commitment and professionalism throughout the year, without them we would not be the successful Agency that we are.

Introduction | 5

 \oplus

 \oplus

• + + +





1. Management Commentary

 \oplus

Introduction

This document reports on performance against key Secretary of State targets, as well as objectives and initiatives that were published in The Rent Service Business Plan 2006-07.

Key Business Plan priorities for 2006-07 were:

Service Delivery

- to continue to improve the quality of our service to customers.
- to achieve Key Performance Targets.
- to support Housing Benefit reforms.

Staff

 \oplus

- continue to invest in learning and development.
- to build on existing sickness absence processes to ensure that we maintain the good progress we have made in reducing sickness absence from the workplace.
- to ensure that all staff are kept informed on the future of the Agency, including working with our staff's Trade Union representatives through the changes affecting our staff.

Our Business

The focus of our work falls into two main functions which centre on the private rented sector of the housing market in England.

The Rent Service provides a rental valuation service to local authorities, supplying them with a range of valuations to assist them in settling claims for Housing Benefit. This service includes the provision of Local Housing Allowances (LHA) for Broad Rental Market Areas (BRMAs) to those local authorities who are the pathfinders and Second Wave authorities for Housing Benefit reform.



Our Mission

"To be England's leading provider of impartial, professional rental valuation services that are fair to our customers and other stakeholders."



Management Commentary

Our Mission

"To be England's leading provider of impartial, professional services that are fair to our customers and other stakeholders."

Introduction

This document reports on performance against key Secretary of State targets, as well as objectives and initiatives that were published in The Rent Service Business Plan 2006-07.

Key Business Plan priorities for 2006-07 were:

Service Delivery

- to continue to improve the quality of our service to customers.
- to achieve Key Performance Targets.
- to support Housing Benefit reforms.

ftst2

- continue to invest in learning and development.
- to build on existing sickness absence processes to ensure that we maintain the good progress we have made in reducing sickness absence from the workplace.
- to ensure that all staff are kept informed on the future of the Agency, including working with our staff's Trade Union representatives through the changes affecting our staff.

Our Business

The focus of our work falls into two main functions which centre on the private rented sector of the housing market in England.

The Rent Service provides a rental valuation service to local authorities, supplying them with a range of valuations to assist them in settling claims for Housing Housing Allowances (LHA) for Broad Rental Market Areas (BRMAs) to those local authorities who are the pathfinders and Second Wave authorities for Housing Benefit reform.

8 | The Rent Service Annual Report and Accounts

Management Commentary

.7761 JJA and tenants under the provisions laid down in the Rent We also provide Fair Rent determinations to landlords

Further details of our work can be found in section 2.

Core Values

The core values of The Rent Service are:

Achieving the best

- of, the views of our customers and money service, that actively seeks and takes account Providing a high quality cost effective and value for
- Continually improving in practice and performance.

Respecting people

other stakeholders.

- Being honest with our customers and Acting with integrity and impartiality.
- other stakeholders.
- To treat everybody with equality and fairness.

Making a difference

- decisions we make. • Acting with propriety and giving reasons for the
- Inspire and guide behaviours that lead to success.

Looking outwards

- stakeholders and local communities to identify Working in partnership with customers,
- Being transparent about the way we do business. improvement opportunities.

Management Commentary | 9

hifference bifference

the best

 \oplus



Management Commentary

We also provide Fair Rent determinations to landlords and tenants under the provisions laid down in the Rent Act 1977.

Further details of our work can be found in section 2.

Core Values

The core values of The Rent Service are:

Achieving the best

• Providing a high quality cost effective and value for money service, that actively seeks and takes account of, the views of our customers and other stakeholders.

• Continually improving in practice and performance.

- Acting with integrity and impartiality.
- Being honest with our customers and other stakeholders.
- To treat everybody with equality and fairness.

Making a difference

Looking outwards

- Acting with propriety and giving reasons for the
- Inspire and guide behaviours that lead to success.

improvement opportunities.

decisions we make.

Respecting people



• Working in partnership with customers, stakeholders and local communities to identify

• Being transparent about the way we do business.







Management Commentary | 9

Our Aims

The Rent Service contributes to one of the Department for Work and Pensions' (DWP) Public Service Agreement (PSA) objectives and targets.

We also contribute to one of the Communities and Local Government's (CLG) PSA strategic priorities and targets.

Our Structure

The Rent Service is an executive Agency of the DWP, having previously been an executive Agency of the Office of the Deputy Prime Minister (ODPM) - the predecessor to the recently created CLG.

DWP is our main central government stakeholder in terms of the delivery functions of the Agency, with around 93% of our work being Housing Benefit related. The Rent Service supports DWP in the implementation of welfare reform.

The Agency was established on 1 October 1999 to bring together what was a fragmented service, operating from 93 offices in 77 rent registration areas, into one cohesive organisation in order to improve the speed of service, the quality of decisions and value for money. During 2006-07 we operated from 26 offices, which reduced to 24 offices at the end of the financial year.

The Chief Executive is responsible for the strategic management of The Rent Service, and is the Agency's Accounting Officer, directly accountable to the Secretary of State of DWP for the management and operation of the Agency, including the achievement of the Secretary of State's targets.

Ensure customers receive a high quality service, including high levels of accuracy.

Ensure people have decent places to live by improving the quality and sustainability of local environments and neighbourhoods, reviving brownfield land, and improving the quality of housing.

Department for

ommunities

and Local Government

Work and Pensions

NWD



Department for Work and Pensions



reviving brownfield land, and improving of local environments and neighbourhoods, py improving the quality and sustainability Fushie people have decent places to live





10 | The Rent Service Annual Report and Accounts

Management Commentary

the quality of housing.

emiA nuO

objectives and targets. (DWP) Public Service Agreement (PSA) the Department for Work and Pensions' The Rent Service contributes to one of

and targets. (CLG) PSA strategic priorities Communities and Local Government's We also contribute to one of the

Our Structure

predecessor to the recently created CLG. Office of the Deputy Prime Minister (ODPM) – the having previously been an executive Agency of the The Rent Service is an executive Agency of the DWP,

of weltare retorm. The Rent Service supports DWP in the implementation around 93% of our work being Housing Benefit related. terms of the delivery functions of the Agency, with DWP is our main central government stakeholder in

24 offices at the end of the financial year. 2006-07 we operated from 26 offices, which reduced to the quality of decisions and value for money. During organisation in order to improve the speed of service, 93 offices in // rent registration areas, into one cohesive together what was a tragmented service, operating from The Agency was established on 1 October 1999 to bring

the Secretary of State's targets. operation of the Agency, including the achievement of Secretary of State of DWP for the management and Accounting Officer, directly accountable to the management of The Rent Service, and is the Agency's The Chiet Executive is responsible for the strategic

10 The Rent Service Annual Report and Accounts

government retorms through to tront line operations. open and visible to staff and customers, driving transforming the organisation into a service that is satisfaction and quality. The team is assisting with with a strong focus on service delivery, customer building a customer and stakeholder driven culture Management leam. This leam is responsible for The Chief Executive is supported by a Senior

financing received during the period was £37.9m. The Agency is wholly funded by DWP. The total net

Report and Accounts. IsunnA and to 811 of 18 sages on nworks are isolated prepared in accordance with the Financial Reporting The financial statements for the year, which are

isble 1; A summary outturn against resources is shown in

Net Total Expenditure	39,025	769' 2 8
Capital Expenditure	082'L	۲,792
Total Resource Expenditure	31,245	36,902
Notional Items	3'220	5,360
Running Costs	367'88	33'245
	£,000	000،3
Resource	19gbud	Outturn
Table 1: Financial Outturn Against Budge		

The Chief Executive is supported by a Senior Management Team. This Team is responsible for building a customer and stakeholder driven culture with a strong focus on service delivery, customer satisfaction and quality. The team is assisting with transforming the organisation into a service that is open and visible to staff and customers, driving government reforms through to front line operations.

The financial statements for the year, which are prepared in accordance with the Financial Reporting Manual, are shown on pages 87 to 118 of the Annual Report and Accounts.

The Agency is wholly funded by DWP. The total net financing received during the period was £37.9m.

Table 1;

Resource

Running Costs

Notional Items

Capital Expenditure

Net Total Expenditure

Total Resource Expenditure

Management Commentary | 11

 \oplus

Management Commentary

A summary outturn against resources is shown in

t Budget						
	Budget	Outturn				
	£'000	£'000				
	33,495	33,542				
	3,750	2,360				
	37,245	35,902				
	1,780	1,792				
	39,025	37,694				

Management Commentary | 11

 \oplus

It has been an extremely successful year for The Rent Service. We were able to operate successfully within our financial allocation, spending 96.6% of the budget.

We have either met or exceeded all our key performance targets, which focus on the quality of determinations and valuations undertaken by our rent officers, value for money, customer satisfaction and the speed of processing.

We continued to achieve improvements in organisational efficiency during 2006-07 through the planned review of our back office functions and our Estates Rationalisation Programme.



12 | The Rent Service Annual Report and Accounts



Management Commentary

our financial allocation, spending 96.6% of the budget. Service. We were able to operate successfully within It has been an extremely successful year for The Rent

of processing. for money, customer satisfaction and the speed and valuations undertaken by our rent officers, value targets, which focus on the quality of determinations We have either met or exceeded all our key performance

Rationalisation Programme. of our back office functions and our Estates efficiency during 2006-07 through the planned review We continued to achieve improvements in organisational

12 The Rent Service Annual Report and Accounts

Senior Management Board

The members of the SMB during 2006-07 were:

From left to right and top to bottom

 \oplus

(To 25 February 2007) Shirt Executive Charlotte Copeland

(1007. aunr Executive from 26 February 2007 until 3 To 25 February 2007 and Chief Business Development Director Norman Foster

Tel: 020 7023 6052 Finance Director Joanne Lang

Tel: 020 7023 6023

Tel: 020 7023 6270 Human Resources Director Neil Prosser

Tel: 020 7023 6146 (1002 lingA E1 of) Regional Director: South Vigel Bravery

Tel: 020 7023 6064 Head of Financial Services Mark Brookfield

Tel: 0191 224 8069 (1002 lingA E1 of) Regional Director: North Pat Elliot

Tel: 020 7023 6086 Head of Property & Purchasing Bill Goldfinch

Tel: 020 7023 6008 TI to beaH Dino Joseph

Tel: 020 7023 6280 Plead of HR Operations & Learning Pauline Moore

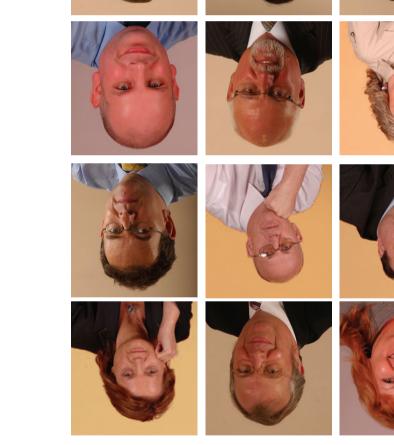
Tel: 020 7023 6218 Read of Communications llənno**d**'O miL

Tel: 020 7023 6183

(2002 anul E (with effect from 26 February until Business Development Director John Swinnerton

Management Commentary | 13

——



The SMB met 11 times during the year. 2006-07, the TUS representative was Heather Starr. represented on the Senior Management Board. During took on the role. The Trade Unions (TUS) were also Executive until 25 February 2007 when Norman Foster During the year Charlotte Copeland was Chiet

management responsibilities. other significant interest that would conflict with their Management Board held company directorships or any During the period of review, no member of the Senior

> During the year Charlotte Copeland was Chief Executive until 25 February 2007 when Norman Foster took on the role. The Trade Unions (TUS) were also represented on the Senior Management Board. During

management responsibilities.













| | | ____



The members of the SMB during 2006-07 were:

Senior Management Board

Management Commentary







2006-07, the TUS representative was Heather Starr. The SMB met 11 times during the year.

During the period of review, no member of the Senior Management Board held company directorships or any other significant interest that would conflict with their

From left to right and top to bottom

Charlotte Copeland Chief Executive (To 25 February 2007)

Norman Foster Business Development Director (To 25 February 2007 and Chief Executive from 26 February 2007 until 3 June 2007) Tel: 020 7023 6023

Joanne Lang Finance Director Tel: 020 7023 6052

Neil Prosser Human Resources Director Tel: 020 7023 6270

Nigel Bravery Regional Director: South (to 13 April 2007) Tel: 020 7023 6146

Mark Brookfield Head of Financial Services Tel: 020 7023 6064

Pat Elliot Regional Director: North (to 13 April 2007) Tel: 0191 224 8069

Bill Goldfinch Head of Property & Purchasing Tel: 020 7023 6086

Dino Joseph Head of IT Tel: 020 7023 6008

Pauline Moore Head of HR Operations & Learning Tel: 020 7023 6280

Jim O'Donnell Head of Communications Tel: 020 7023 6218

John Swinnerton Business Development Director (with effect from 26 February until 3 June 2007) Tel: 020 7023 6183

Management Commentary | 13

Management Commentary

Advisory Board

The Agency also has an Advisory Board, which provides advice to the Chief Executive, and comments on the strategic direction of the Agency. The Advisory Board also advises Government Ministers of the Agency's aims, objectives and performance. During 2006-07 the Advisory Board met 3 times. The members of the Advisory Board were:







The Agency's Chief Executive, Finance and Human Resources Directors were also members of the Advisory Board.

During the year Tom Taylor ex-Head of DWP's Local Authority Performance Division also represented the Advisory Board until 31 October 2006.

14 | The Rent Service Annual Report and Accounts

From left to right and top to bottom

Shirley Trundle DWP Director, Benefits and Strategy (Chair)

Paul Howarth DWP Head of Housing Benefit Strategy Division

Derek McMahon DWP Deputy Director Planning & Performance Management Development

Ilona Blue DWP Head of Local Authority Performance Division

Valerie Pearce External Member: Local Government Association Representative

Simon Llewellyn CLG Housing

Janet Pope External Member төатөм катыхд Janet Pope

CLG Housing nyllewell nomi2

Association Representative External Member: Local Government Valerie Pearce

Performance Division

DWP Head of Local Authority 9ula snoll

Performance Management Development DWP Deputy Director Planning &

Derek McMahon

Strategy Division TWP Head of Housing Benefit Paul Howarth

(Chair) DWP Director, Benefits and Strategy Shirley Trundle

From left to right and top to bottom

Management Commentary

Advisory Board

 \oplus

of the Advisory Board were: 2006-07 the Advisory Board met 3 times. The members Agency's aims, objectives and performance. During Board also advises Government Ministers of the on the strategic direction of the Agency. The Advisory provides advice to the Chiet Executive, and comments The Agency also has an Advisory Board, which



Advisory Board. Resources Directors were also members of the The Agency's Chiet Executive, Finance and Human

Advisory Board until 31 October 2006. Authority Performance Division also represented the During the year Tom Taylor ex-Head of DWP's Local

14 I The Rent Service Annual Report and Accounts

Management Commentary

.

9911 Sommittee

Advisory Board. Its Members and Attendees are: The Audit Committee is a sub-group of the Agency's





From left to right and top to bottom

Members

Neil Prosser, Human Resources, Director Janet Pope, External Member, (Chair)

Pat Elliot, Regional Director, North (to 13 April 2007) Executive from 26 February 2007 until 3 June 2007) Norman Foster, Business Development, Director (to 25 February 2007 and Chief

Scott Birch, PKF

Tim Drew, PKF

Dan Berlin, Rent Officer, (Bristol) Daniel Clarke, Area Manager, East

Andrew Manning, Head of Internal Audit (Deloitte) Mark Brookfield, Head of Financial Services Joanne Lang, Finance Director (with effect from 26 February 2007 until 3 June 2007) Norman Foster, Chief Executive Charlotte Copeland, Chief Executive (to 25 February 2007) **seenati**A

Anita Etienne, Senior Financial Accountant

Colin Wilcox, National Audit office (NAO) Nick Corker, Audit Delivery Manager (Deloitte)

Audit Committee

The Audit Committee is a sub-group of the Agency's Advisory Board. Its Members and Attendees are:





From left to right and top to bottom

Members

Janet Pope, External Member, (Chair) Neil Prosser, Human Resources, Director Norman Foster, Business Development, Director (to 25 February 2007 and Chief Executive from 26 February 2007 until 3 June 2007) Pat Elliot, Regional Director, North (to 13 April 2007) Daniel Clarke, Area Manager, East Dan Berlin, Rent Officer, (Bristol)

Attendees

Charlotte Copeland, Chief Executive (to 25 February 2007) Norman Foster, Chief Executive (with effect from 26 February 2007 until 3 June 2007) Joanne Lang, Finance Director Mark Brookfield, Head of Financial Services Andrew Manning, Head of Internal Audit (Deloitte) Nick Corker, Audit Delivery Manager (Deloitte) Colin Wilcox, National Audit office (NAO) Tim Drew, PKF Scott Birch, PKF Anita Etienne, Senior Financial Accountant

Management Commentary | 15

—

 \oplus

Management Commentary

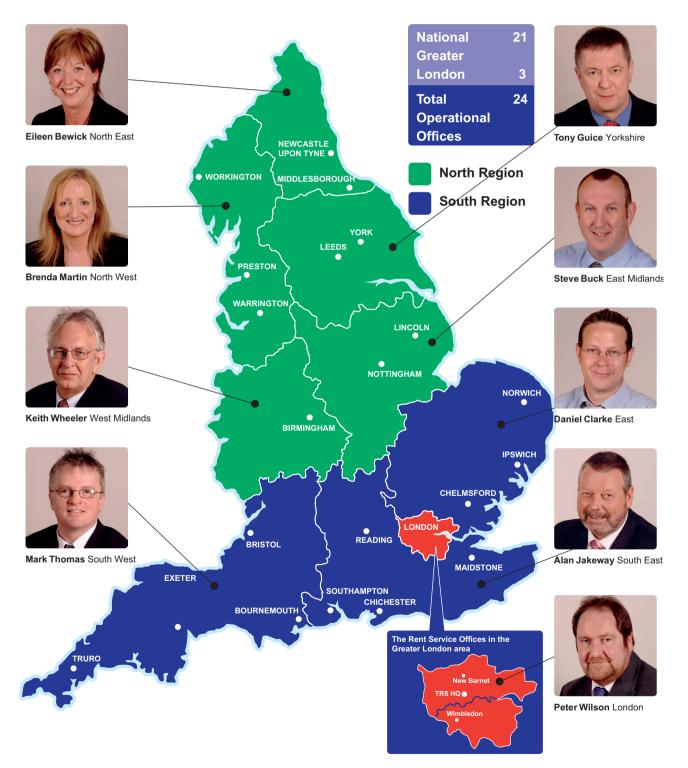


+

Management Commentary | 15

Geographical Organisation

Throughout 2006-07, the Agency operated from within two regions; North and South (which includes London); and at the end of the financial year was operating from a total of 24 offices. Our offices are shown on the following map



16 | The Rent Service Annual Report and Accounts

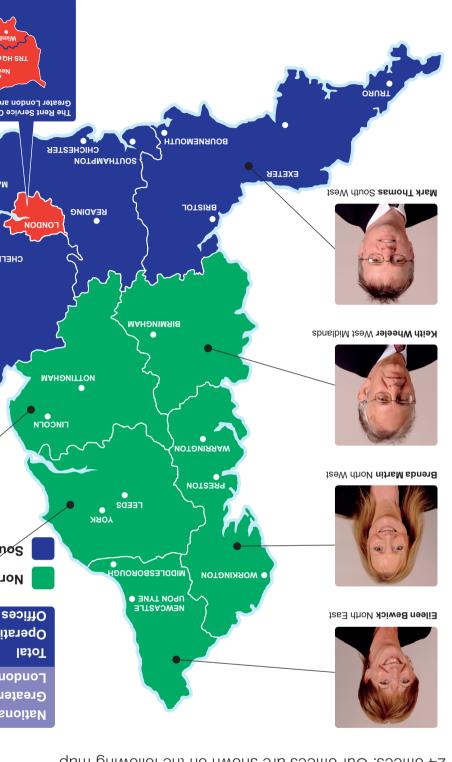




Management Commentary

Geographical Organisation

24 offices. Our offices are shown on the following map the end of the financial year was operating from a total of regions; North and South (which includes London); and at Throughout 2006-07, the Agency operated from within two



16 | The Rent Service Annual Report and Accounts

 \oplus

 \oplus

How to contact us

5 Welbeck Street, London W1G 9YQ The address of the Agency's Headquarters is: The Rent Service

Telephone: 01202 551590 from Customer Services by contacting: The address of all other offices can be obtained

customer.services@therentservice.gov.uk :lism-3

Customer Services section. or in braille, can also be obtained from our

on The Rent Service, to search our on-line re You can also visit our website for more intom

The address of the Agency's Headquarters is: www.therentserv lanagement Commentary |

How to contact us The Rent Service 5 Welbeck Street, London W1G 9YQ The address of all other offices can be obtained from Customer Services by contacting: Telephone: 01202 551590 E-mail: customer.services@therentservice.gov.uk Leaflets in a range of languages, in larger print or in braille, can also be obtained from our Customer Services section. You can also visit our website for more inform on The Rent Service, to search our on-line re register and to find your local office contact details by using our office lookup The address is



Leaflets in a range of languages, in larger prin

details by using our office lookup register and to find your local office contact

www.therentser The address is:

Vanagement Commentary | 7

 \oplus


Management Commentary

 \oplus

 \oplus

• + + +

2. Service Delivery



——



2. Service Delivery

i -

Service Delivery

This section reports on the Agency's performance against the key Secretary of State targets we were set for 2006-07. This section also reports on the actions taken to improve the quality of services to customers; reduce the costs in delivering services; the initiatives taken to minimise our impact on the environment; and increased measures in corporate governance that demonstrate our commitment to raising standards.

Secretary of State Key Performance Targets

The Secretary of State key performance targets cover three strategic areas. These are:

- 1. Service Delivery
- 2. Value for Money
- 3. Customer Service

Service Delivery Targets

The service delivery targets show the timeliness of our service to customers and stakeholders in the processing of casework. As shown in Table 2, this has been another excellent year for The Rent Service with all key service delivery targets having been exceeded. These are significant achievements, as this high level of performance was achieved whilst continuing to improve quality and customer satisfaction levels and was delivered with fewer resources.

Table 2: Service Delivery Targets								
Type of Determination	Timescales for both years	2005-06 Target	2005-06 Actual	2006-07 Target	2006-07 Actual			
Housing Benefit:								
With an inspection	within 15 working days	93%	98%	94%	95%			
Without an inspection	within 3 working days	93%	99%	94%	95%			
Pre-Tenancy	within 4 working days	93%	99%	94%	99%			
Redetermination	within 15 working days	93%	98%	94%	98%			
Fair Rents	within 40 working days	93%	98%	94%	95%			

20 | The Rent Service Annual Report and Accounts

Table 2: Service De	livery Targets				
Type of	selsosemiT	2006-06	5002-06	2006-07	2006-07
Determination	for both years	Target	I sutoA	Target	Actual
:fifene8 gnizuoH					
With an inspection	within 15 working days	%86	%86	%†6	%96
Without an inspection	within 3 working days	%86	%66	%†6	%96
Pre-Tenancy	within 4 working days	%86	%66	%†6	%66
Redetermination	within 15 working days	%86	%86	%†6	%86
Fair Rents	within 40 working days	%86	%86	%†6	%96

The service delivery targets show the timeliness of our service to customers and stakeholders in the processing of casework. As shown in Table 2, this has been another excellent year for The Rent Service with all key service delivery targets having been exceeded. These are significant achievements, as this high level of performance was achieved whilst continuing to improve quality and customer satisfaction levels and was delivered with fewer resources.

The Secretary of State key performance targets cover three strategic areas. These are:

This section reports on the Agency's performance against the key Secretary of State targets we were set for 2006-07. This section also reports on the actions taken to improve the quality of services to customers; reduce the costs in delivering services; the initiatives taken to minimise our impact on the environment; and increased measures in corporate governance that demonstrate our commitment to raising standards.

Service Delivery

Secretary of State Key Performance Targets

- 1. Service Delivery
- 2. Value for Money
- 3. Customer Service

Service Delivery Targets

20 | The Rent Service Annual Report and Accounts

' | | |

accommodate the introduction of the Local Housing Allowance. are more confident with using the system following the changes made to in using the core caseload system (VICTER), and through learning support transforming our overall service delivery performance. Staff are proficient with the delivery of a timely service. These have played a significant role in We have continued to review information technology systems that assist

Value for Money

improved quality of service. less staff and reducing financial resources, in parallel with providing an target provide a strategic overview as to how the Agency is performing with cost per case and quality. Each of the three elements that make up this This target consists of three elements that concentrate on productivity,

the value for money target. achieving much better performance across all three elements that make up In 2006-07, these targets were significantly increased with the aim of



Service Delivery | 21

 \oplus

We have continued to review information technology systems that assist with the delivery of a timely service. These have played a significant role in transforming our overall service delivery performance. Staff are proficient in using the core caseload system (VICTER), and through learning support are more confident with using the system following the changes made to accommodate the introduction of the Local Housing Allowance.

Value for Money

This target consists of three elements that concentrate on productivity, cost per case and quality. Each of the three elements that make up this target provide a strategic overview as to how the Agency is performing with less staff and reducing financial resources, in parallel with providing an improved quality of service.

In 2006-07, these targets were significantly increased with the aim of achieving much better performance across all three elements that make up



Service Delivery | 21

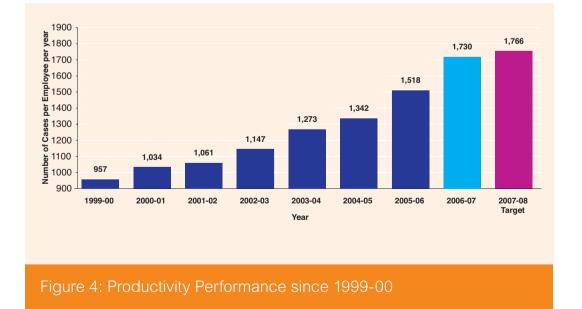
Service Delivery

Productivity

During 2006-07, we improved our productivity by 13.9%, continuing the upward trend of improvements since the beginning of the Agency. Our productivity performance is dependent upon the number of referrals we receive from local authorities for Housing Benefit purposes and landlord and tenants for Fair Rent cases. We measure our performance on the number of cases determined per member of staff at the end of each financial year. As a result of slightly higher than expected numbers of referrals and lower than expected average staff numbers, productivity outturn was significantly above target.

Table 3, shows our performance against the planned increase in productivity and Figure 4 shows our performance in this element since 1999-00.

Table 3: Increases in Productivity							
Description	2005-06	2007-08					
	Actual	Target	Actual	Target			
% Increases in Productivity	13.1%	7%	13.9%	5%			
Cases processed per member of staff per year	1,518	1,603	1,730	1,766			



22 | The Rent Service Annual Report and Accounts

During 2006-07, we improved our productivity by 13.9%, continuing the upward trend of improvements since the beginning of the Agency. Our productivity performance is dependent upon the number of referrals we receive from local authorities for Housing Benefit purposes and landlord and tenants for Fair Rent cases. We measure our performance on the number of cases determined per member of staff at the end of each financial year. As a result of slightly higher than expected numbers of referrals and lower than expected average staff numbers, productivity outturn was significantly above target.

Table 3, shows our performance against the planned increase in productivity and Figure 4 shows our performance in this element since 1999-00.

				ber year			
992'L	<mark>١٬٢30</mark>	۲,603	813,1	per member of staff			
				Cases processed			
				Productivity			
%S	13.1% 7%	%1.51	% Increases in				
Target	I suto A	Target	Actual				
2007-08	20-9	5000	5002-06	Description			
	Table 3: Increases in Productivity						



Service Delivery

Productivity

 \oplus

Figure 4: Productivity Performance since 1999-00

22 | The Rent Service Annual Report and Accounts

 \oplus

Cost per case

the Cost per case that have been achieved since 1999-00. our performance against our target, and Figure 6 shows the reductions in element of the value for money target by 10.6% in real terms. Table 5 shows We successfully achieved our Cost per case target by reducing this

			n Cost per case	Table 5: Reductions i
2007-08	2009-02		5002-06	Description
Target	lsutoA	Target	IsutoA	
۹.5%	709 66	%9	%2'2	% Decrease in Cost
0/ C. I	%9'\\ %9		0/ 1.1	Del Case



Description % Decrease in Cost 7.7% per case

40 £39.18

38

24 -22 -

1999-00

case 36 -

2005-06 Actual

£37.19

2000-01

£36.18

We successfully achieved our Cost per case target by reducing this element of the value for money target by 10.6% in real terms. Table 5 shows our performance against our target, and Figure 6 shows the reductions in the Cost per case that have been achieved since 1999-00.

Cost per case

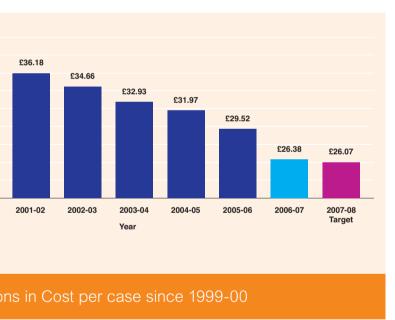
| | |

Service Delivery | 23

 \oplus

 \oplus

case			
;	2006	-07	2007-08
	Target	Actual	Target
	6%	11.6%	1.5%



Service Delivery | 23

Quality

We measure the quality element of our value for money target on the proportion of rental determinations that need to be changed following either a review (by a redetermination officer for Housing Benefit cases) or an appeal (to the Rent Assessment Committee for Fair Rent cases). Performance in 2006-07 for both quality targets is shown at Table 7.

Table 7: Quality Performance						
Description	2006-07					
	Target	Actual Outturn				
Local Reference Rent (LRR) housing benefit cases, to be upheld on redetermination:	95%	96%				
Fair Rent valuations that are checked as part of our quality assurance processes are verified as being accurate.	95%	99%				

Customer Service Targets

As in previous years we continued to focus on further improving service delivery to both Housing Benefit claimants and Fair Rent customers; as well as directly to local authority Housing Benefit departments.

Our targets for 2006-07 were as follows;

Fair Rent Customers & Housing Benefit Inspections

24 | The Rent Service Annual Report and Accounts


 \oplus

Our target was to ensure that at least 95% of our Fair Rent customers, and those Housing Benefit claimants whose properties we inspect, rate our service as satisfactory or better during the year.

We distributed almost 35,000 questionnaires to Fair Rent customers and Housing Benefit claimants whose properties we inspected and achieved a response rate of 17.6%. This was 3.5% higher than the previous year. Of the questionnaires returned, 95% of customers rated our service as satisfactory to very good.

satisfactory to very good. Of the questionnaires returned, 95% of customers rated our service as a response rate of 17.6%. This was 3.5% higher than the previous year. Housing Benefit claimants whose properties we inspected and achieved We distributed almost 35,000 questionnaires to Fair Rent customers and

well as directly to local authority Housing Benefit departments. delivery to both Housing Benefit claimants and Fair Rent customers; as As in previous years we continued to tocus on turther improving service



Performance in 2006-07 for both quality targets is shown at Table 7. or an appeal (to the Rent Assessment Committee for Fair Rent cases). either a review (by a redetermination officer for Housing Benefit cases) proportion of rental determinations that need to be changed following We measure the quality element of our value for money target on the

Quality

	verified as being accurate.				
%96	part of our quality assurance processes are				
	Fair Rent valuations that are checked as				
	cases, to be upheld on redetermination:				
%96	Local Reference Rent (LRR) housing benefit				
Target					
	Description				
	Table 7: Quality Performance				

Customer Service Targets

Our targets for 2006-07 were as follows;

Fair Rent Customers & Housing Benefit Inspections

our service as satisfactory or better during the year. and those Housing Benefit claimants whose properties we inspect, rate Our target was to ensure that at least 95% of our Hair Rent customers,

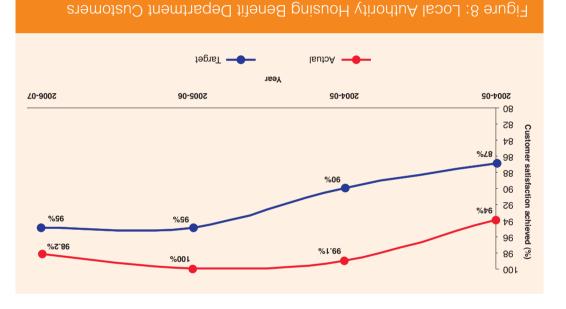
24 | The Rent Service Annual Report and Accounts

Local Authority Housing Benefit Department Customers

rate our service as satisfactory or better during 2006-07. Our target was to ensure that at least 95% of our local authority customers

the target by 3%. 98% rating of our service as satisfactory to very good. This result exceeds customers in England, and from the responses received, achieved over again highly successful this year. We surveyed 100% of our local authority The confidence expressed by local authorities in our services provided was

undertaken in 2004-05. Figure 8 shows the trend in our local authority surveys since first



Supplier Payment Performance

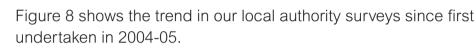
Financial systems. considering that for part of the year, we were upgrading our Oracle performance achieved was 99%. This is a significant achievement when days of receipt. During 2006-07, against a target of 98%, supplier payment opligations to suppliers by paying undisputed invoices within 30 working For the tourth year in succession, we have achieved our target of meeting

> For the fourth year in succession, we have achieved our target of meeting obligations to suppliers by paying undisputed invoices within 30 working days of receipt. During 2006-07, against a target of 98%, supplier payment performance achieved was 99%. This is a significant achievement when considering that for part of the year, we were upgrading our Oracle

Financial systems.

Supplier Payment Performance

84 82 80 2004-05 2004-05 Figure 8: Local Authority Housing Benefit Department Customers



100

98

96

94

92 90

88

86

87%

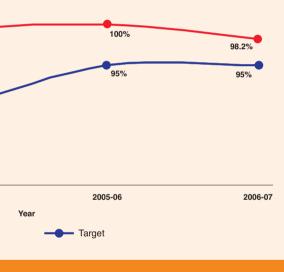
The confidence expressed by local authorities in our services provided was again highly successful this year. We surveyed 100% of our local authority customers in England, and from the responses received, achieved over **98%** rating of our service as satisfactory to very good. This result exceeds the target by 3%.

99.1%

Local Authority Housing Benefit Department Customers Our target was to ensure that at least 95% of our local authority customers rate our service as satisfactory or better during 2006-07.

Service Delivery | 25

 \oplus

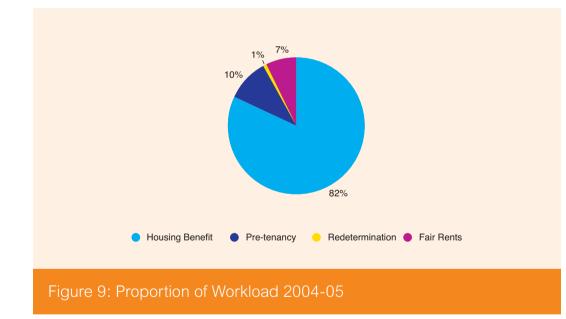


Service Delivery

Workload

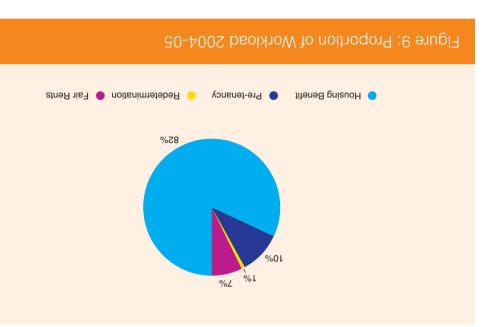
As can be seen from Figure 9, Housing Benefit cases account for 93% of the total workload received. This figure includes Pre-tenancy determinations and Redetermination casework. In 2006-07, we received 68,000 more cases than originally forecast. This was also an increase of 47,000 more than the previous year.

As forecast, Fair Rent cases have continued to decline. A reduction of 12% in 2006-07 compared with 2005-06. Within the private rented sector, the option to secure or inherit a Regulated Tenancy ceased in 1989 when the sector was deregulated. The profile of the tenants that retained this level of statutory protection, including the right to a registered Fair Rent, is expected to decline naturally. However, this case type is subject to peaks and troughs due to the cyclical nature in which they are received (i.e. once every two years), which can cause fluctuations from year to year. This can be seen in more detail at Figure 13 on page 31.



Overall, the total number of cases actually received in 2006-07 was 4.9% up against our forecast for the year.

Overall, the total number of cases actually received in 2006-07 was 4.9% up against our forecast for the year.



As forecast, Fair Rent cases have continued to decline. A reduction of 12% in 2006-07 compared with 2005-06. Within the private rented sector, the option to secure or inherit a Regulated Tenancy ceased in 1989 when the sector was deregulated. The profile of the tenants that retained this level of statutory protection, including the right to a registered Fair Rent, is and troughs due to the cyclical nature in which they are received (i.e. once every two years), which can cause fluctuations from year to year. This can be seen in more detail at Figure 13 on page 31.

As can be seen from Figure 9, Housing Benefit cases account for 93% of the total workload received. This figure includes Pre-tenancy determinations and Redetermination casework. In 2006-07, we received 68,000 more cases than originally forecast. This was also an increase of 47,000 more than the previous year.

Service Delivery

Workload

26 | The Rent Service Annual Report and Accounts

Service Delivery

Total Workload	888	833	086	900'L	1,153	1,132	881,1	221'1
Housing Renovation Grants	L	0	0	0	0	0	0	0
Fair Rents	811	511	911	66	76	96	84	58
2018 Cases	692	820	998	906	ا'0€9	۱'030	401,1	1,092
Pathfinder Shadow Referrals	0	0	0	68	9Z	0	0	0
Core HB Cases	69 <i>L</i>	820	<u>985</u>	298	786	9£0,1	401,1	۲,092
Redeterminations	٥L	01	۱۱	01	٥L	LL	11	LL
Pre-Tenancy	63	64	٤٢	08	101	80L	124	211
With & Without Inspections	969	947	187	LLL	£78	216	696	896
Housing Benefit Cases								
	Actual Outturn (000')	Actual Outturn (000')	Actual Outturn (000')	Actual Outturn (000')	Actual Outturn (000')	Planned Outturn (000')	Actual Outturn (000')	Planned Outturn (000)
Type of Valuation	20-1-02	2002-03	2003-04	504-05	5005-06	20-900Z	20-9002	2007-08

Jilənə8 pnizuoH

We receive Housing Benefit cases directly from local authorities operating within England therefore we have no direct control over the number or volume of cases we receive. For planning purposes in 2006-07 we estimated that we would receive 917,000 Housing Benefit cases, and received in excess of 969,000. This was 52,000 (5.6%) above our original forecast, and some 122,000 including Pre-tenancy Determinations (PTD's) more than the previous year.

The increase in the total Housing Benefit (including PTD cases) since 2001-02 has been approximately 45%. Reasons we believe are attributable for this are mainly due to people migrating around the country more often seeking assistance with Housing Benefit due to increased rents within the private rented sector, and an increase in the number of people seeking a "top up" to assist with paying their rent and finally more referrals being received from local authorities as part of their improved quality assurance processes.

Table 10: Number of Cases									
Type of Valuation	2001-02	2002-03	2003-04	2004-05	2005-06	2006-07	2006-07	2007-08	
	Actual Outturn ('000)	Actual Outturn ('000)	Actual Outturn ('000)	Actual Outturn ('000)	Actual Outturn ('000)	Planned Outturn ('000)	Actual Outturn ('000)	Planned Outturn ('000)	
Housing Benefit Cases									
With & Without Inspections	696	746	781	777	873	917	969	963	
Pre-Tenancy	63	64	73	80	101	108	124	117	
Redeterminations	10	10	11	10	10	11	11	11	
Core HB Cases	769	820	865	867	984	1,036	1,104	1,092	
Pathfinder Shadow Referrals	0	0	0	39	75	0	0	0	
Total HB Cases	769	820	865	906	1,059	1,036	1,104	1,092	
Fair Rents	118	113	115	99	94	96	84	85	
Housing Renovation Grants	1	0	0	0	0	0	0	0	
Total Workload	888	933	980	1,005	1,153	1,132	1,188	1,177	

Service Deli

Housing Benefit

more than the previous year.

assurance processes.

 \oplus

/ery

We receive Housing Benefit cases directly from local authorities operating within England therefore we have no direct control over the number or volume of cases we receive. For planning purposes in 2006-07 we estimated that we would receive 917,000 Housing Benefit cases, and received in excess of 969,000. This was 52,000 (5.6%) above our original forecast, and some 122,000 including Pre-tenancy Determinations (PTD's)

The increase in the total Housing Benefit (including PTD cases) since 2001-02 has been approximately 45%. Reasons we believe are attributable for this are mainly due to people migrating around the country more often seeking seasonal employment, an increase in the number of people seeking assistance with Housing Benefit due to increased rents within the private rented sector, and an increase in the number of people seeking a "top up" to assist with paying their rent and finally more referrals being received from local authorities as part of their improved quality

Housing Benefit Reform

The Green Paper on Welfare Reform ("A new deal for welfare: Empowering people to work"), was published in January 2006 and reinforced the Government's commitment to radically reform the Housing Benefit system. A LHA would be introduced nationally in the deregulated private rented sector.

The LHA has been tested in 14 local authority areas within England since November 2003 and bases Housing Benefit payments on a system of standard maximum allowances which vary according to the size of household and location of the property. The Rent Service role has been to set the LHA and to determine the BRMA's within the LHA Pathfinder and Second Wave Group Local Authorities.

The period 2006-07 was the third year in succession that The Rent Service has worked in partnership with local authorities in taking forward the reforms, by assisting with the analysis on the impact of the adjusted LHA scheme as well as setting the LHA rates in pathfinder areas. Throughout the year The Rent Service planned and delivered workshops and conferences in support of the change process, and its affects upon staff, by identifying changes to working practices and delivering the relevant training needed to implement the reforms nationally.

The Welfare Reform Bill, including the sections on Housing Benefit reform, received Royal Assent on 3 May 2007. Work is continuing on the regulations that are necessary to implement the legislation in relation to the introduction of the LHA. It is expected that these will be completed by the late autumn of 2007.

The basis of the LHA that is to be applied nationally on 7 or 8 April 2008 will be a 'median' for a property with a defined number of bedrooms and this will require a more detailed knowledge of the private rented sector by the rent officer.

of 2007. ot the LHA. It is expected that these will be completed by the late autumn that are necessary to implement the legislation in relation to the introduction received Royal Assent on 3 May 2007. Work is continuing on the regulations The Welfare Reform Bill, including the sections on Housing Benefit reform,

to implement the retorms nationally. changes to working practices and delivering the relevant training needed in support of the change process, and its affects upon staft, by identitying year The Rent Service planned and delivered workshops and conterences scheme as well as setting the LHA rates in pathfinder areas. Throughout the reforms, by assisting with the analysis on the impact of the adjusted LHA has worked in partnership with local authorities in taking torward the The period 2006-07 was the third year in succession that The Rent Service

Second Wave Group Local Authorities. bns rebrithts AHJ and nintiw s'AMAB and animate of bns AHJ and tee and household and location of the property. The Rent Service role has been of standard maximum allowances which vary according to the size of since November 2003 and bases Housing Benefit payments on a system The LHA has been tested in 14 local authority areas within England

rented sector. A LHA would be introduced nationally in the deregulated private Government's commitment to radically reform the Housing Benefit system. people to work"), was published in January 2006 and reinforced the The Green Paper on Weltare Retorm ("A new deal for weltare: Empowering

 \oplus

Housing Benefit Reform

rent otticer. will require a more detailed knowledge of the private rented sector by the be a 'median' for a property with a defined number of bedrooms and this Inv 8002 IndA 8 rol no (ilsonistic beingde ad of a shift AHL and to sized and

28 The Rent Service Annual Report and Accounts

Tetrapartite Conference

in January 2007 to promote this approach. approach. To this end, we held a Tetrapartite Conterence in Glasgow our colleagues in the devolved administrations to ensure a uniformity of United Kingdom and Northern Ireland, we have been working closely with As the changes to administration of Housing Benefit cover the whole of the

Pre-tenancy Determinations (PTD)

case type are as tollows: been rapid. Possible reasons attributable to the increase in this particular increase of over 22%. As can be seen in Figure 11, the rise in PTD's has the number of PID's received continued to increase with a year on year to be paid to them, before they enter into a tenancy agreement. In 2006-07, rented property, and therefore the amount of Housing Benefit that is likely A PTD is where a customer can ask what the rent is likely to be on a private

- of committing to a tenancy agreement; and • customers are more aware that they can obtain a valuation in advance
- due to increased rents within the private rented sector. fuere are more claimants in employment applying for Housing Benefit

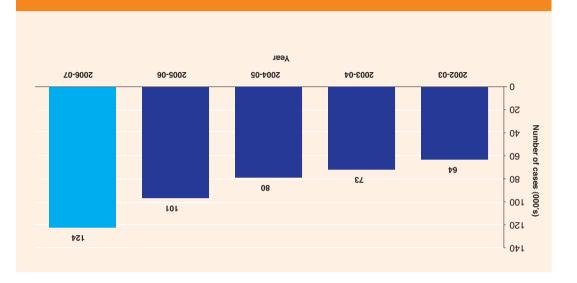


Figure 11: Pre-tenancy Determinations

As the changes to administration of Housing Benefit cover the whole of the United Kingdom and Northern Ireland, we have been working closely with our colleagues in the devolved administrations to ensure a uniformity of approach. To this end, we held a Tetrapartite Conference in Glasgow in January 2007 to promote this approach.

case type are as follows:

73

2003-04

140

120

100

60 40

20

2002-03

(000,s)

ber of cases 80

Tetrapartite Conference

 \oplus

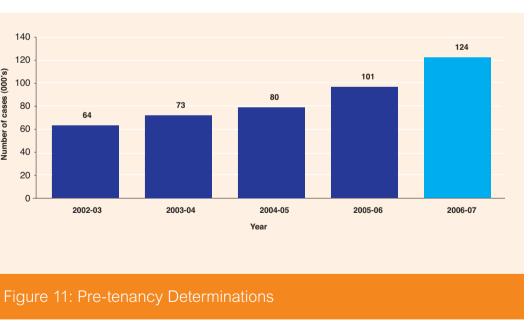
Service Delivery | 29

Pre-tenancy Determinations (PTD)

A PTD is where a customer can ask what the rent is likely to be on a private rented property, and therefore the amount of Housing Benefit that is likely to be paid to them, before they enter into a tenancy agreement. In 2006-07, the number of PTD's received continued to increase with a year on year increase of over 22%. As can be seen in Figure 11, the rise in PTD's has been rapid. Possible reasons attributable to the increase in this particular

• customers are more aware that they can obtain a valuation in advance of committing to a tenancy agreement; and

• there are more claimants in employment applying for Housing Benefit due to increased rents within the private rented sector.



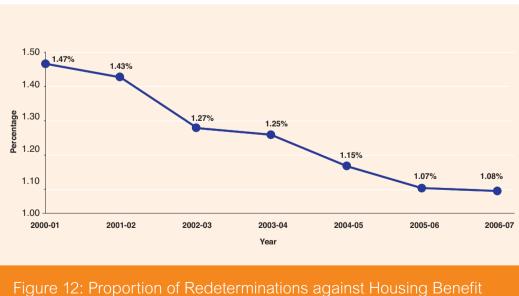
Redeterminations

The number of redetermination requests received in 2006-07 was slightly above forecast, but has continued to remain low in comparison to the number of Housing Benefit referrals we carried out during the year. The number of redeterminations remains at around 1% of the total Housing Benefit caseload received.

Redeterminations remain low in number due to the importance that the Agency places on continually improving the market evidence that rent officers use to determine initial Housing Benefit claims. During 2006-07, much work has continued be carried out to improve both the market evidence database and the quality assurance measures within rent officer determination processes, which has enabled errors to be corrected before valuations are confirmed with local authorities.

The Redetermination Unit (RDU) has continued to provide quality decisions to Rent Service standards. The quality assurance processes in place throughout the year have ensured compliance against these standards which are regularly monitored and reviewed. The Agency's internal target was to quality assure 5% of redetermination cases. The Unit exceeded this target by quality assuring 6.11% of casework by the end of the year.

Figure 12 shows the continuing positive trend in the percentage of redeterminations as a proportion of our Housing Benefit caseload.



(including PTD's)

30 | The Rent Service Annual Report and Accounts

 \oplus



redeterminations as a proportion of our Housing Benefit caseload. Figure 12 shows the continuing positive trend in the percentage of

target by quality assuring 6.11% of casework by the end of the year. was to quality assure 5% of redetermination cases. The Unit exceeded this which are regularly monitored and reviewed. The Agency's internal target furoughout the year have ensured compliance against these standards to Rent Service standards. The quality assurance processes in place The Redetermination Unit (RDU) has continued to provide quality decisions

valuations are confirmed with local authorities. determination processes, which has enabled errors to be corrected before evidence database and the quality assurance measures within rent officer 07, much work has continued be carried out to improve both the market officers use to determine initial Housing Benefit claims. During 2006-Agency places on continually improving the market evidence that rent Redeterminations remain low in number due to the importance that the

Redeterminations

Benefit caseload received. number of redeterminations remains at around 1% of the total Housing number of Housing Benefit referrals we carried out during the year. The above torecast, but has continued to remain low in comparison to the The number of redetermination requests received in 2006-07 was slightly

30 | The Rent Service Annual Report and Accounts

Fair Rents

tenancy in the private rented sector was deregulated and ceased in 1989. continue to decline each year as the right to secure or inherit a Fair Rent the current registered rent levels. In addition, Fair Rent tenancies will as these rents are protected by the Rent Act 1977 and are already below fewer applications for Fair Rent from some Registered Social Landlords, cases than expected. This is attributable to The Rent Service receiving once every two years. However, we actually received 12,000 (12.5%) less during 2006-07, due to the fact that this case type is generally received Fair Rent casework continues to decline. We torecast a small increase

at a variable rate, over the next tew years. 5,800 cases per year i.e. 6.9%. We expect this decline to continue, albeit reduced by 29,000 cases, i.e. by 34%. This equates to an average of Over the past five years, the number of Fair Rent cases received has

actually received for the period 2002-03 to 2006-07. Figure 13 shows the trend of Fair Rent cases expected against the number

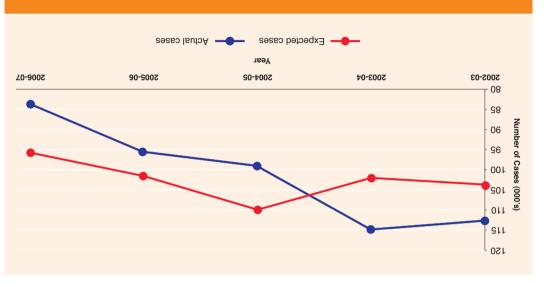


Figure 13: Fair Rent Cases – Expected/Actual

Fair Rents

120

115

110 (s,000)

105

85

80 2002-03

2003-04

Number of Cases (001 06

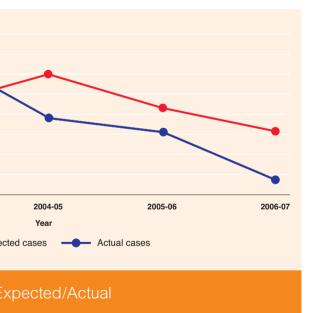
Fair Rent casework continues to decline. We forecast a small increase during 2006-07, due to the fact that this case type is generally received once every two years. However, we actually received 12,000 (12.5%) less cases than expected. This is attributable to The Rent Service receiving fewer applications for Fair Rent from some Registered Social Landlords, as these rents are protected by the Rent Act 1977 and are already below the current registered rent levels. In addition, Fair Rent tenancies will continue to decline each year as the right to secure or inherit a Fair Rent tenancy in the private rented sector was deregulated and ceased in 1989.

Over the past five years, the number of Fair Rent cases received has reduced by 29,000 cases, i.e. by 34%. This equates to an average of 5,800 cases per year i.e. 6.9%. We expect this decline to continue, albeit at a variable rate, over the next few years.

Service Delivery | 31

 \oplus

Figure 13 shows the trend of Fair Rent cases expected against the number actually received for the period 2002-03 to 2006-07.



 \rightarrow

Service Delivery

Regional Variations

Throughout 2006-07, trends in Housing Benefit casework demonstrated an increase in the number of cases received in both regions with a significant increase in the south, which reinforces the trend which began in 2005-06. A possible factor influencing this trend is an increase in the number of "top up" claims being received for people in employment that require additional assistance with paying their rent. This can be brought about by individuals seeking seasonal employment or simply migrating between regions.

 700
 000
 000
 000
 000
 000
 000
 000
 000
 000
 000
 000
 000
 000
 000
 000
 000
 000
 000
 000
 000
 000
 000
 000
 000
 000
 000
 000
 000
 000
 000
 000
 000
 000
 000
 000
 000
 000
 000
 000
 000
 000
 000
 000
 000
 000
 000
 000
 000
 000
 000
 000
 000
 000
 000
 000
 000
 000
 000
 000
 000
 000
 000
 000
 000
 000
 000
 000
 000
 000
 000
 000
 000
 000
 000
 000
 000
 000
 000
 000
 000
 000
 000
 000
 000
 000
 000
 000
 000
 000
 000
 000
 000
 000
 000
 000
 000
 000
 000
 000
 000
 000
 000
 000
 000
 000
 0

Figure 14 shows the trend in casework between the North and South regions.

Corporate Governance

Since the announcement in 2002 of changes to the Housing Benefit system, we have been strengthening our corporate governance arrangements to ensure they remain robust. The introduction of the LHA and future transfer of residual functions to the Valuation Office Agency has refocused our attentions for continual reviews and revisions made to both our risk management and business continuity arrangements.

Since the announcement in 2002 of changes to the Housing Benefit system, we have been strengthening our corporate governance arrangements to ensure they remain robust. The introduction of the LHA and future our attentions for continual reviews and revisions made to both our risk management and business continuity arrangements.

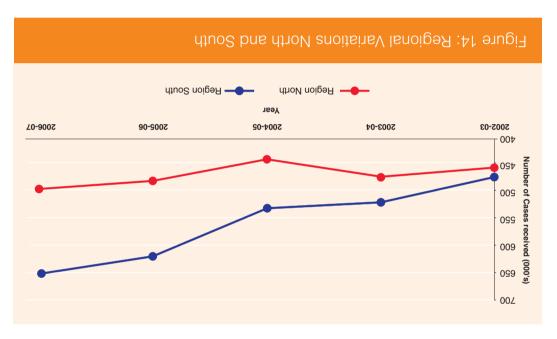


Figure 14 shows the trend in casework between the North and South regions.

Ihroughout 2006-07, trends in Housing Benefit casework demonstrated an increase in the number of cases received in both regions with a significant increase in the number of cases received in both regions with a significant A possible factor influencing this trend is an increase in the number of "top up" claims being received for people in employment that require additional assistance with paying their rent. This can be brought about by individuals seeking seasonal employment or simply migrating between regions.

Service Delivery

Regional Variations

 \oplus

Corporate Governance

32 | The Rent Service Annual Report and Accounts

Risk Management

KPMG and Insight. provided through internal and external audits carried out by Deloitte's, Assurance Division (RAD) as well as guidance and recommendations incorporated advice from the Treasury's Orange Book, the DWP Risk Agency's Risk Management Framework and supporting documents. We supporting documentation, we reviewed the outputs and redrafted the In line with DWP's review of their Risk Management Framework and

sud embedded successfully. assistance to managers to ensure that the new procedures are rolled out of the business to follow through in 2007-08. We will provide training and Service Strategic and Directorate levels by 31 March 2007, with the rest 07. These new procedures were rolled out and adopted at The Rent our internal guidance, and published this during the final quarter 2006-We revised our risk management processes and procedures, along with

identified, considered and reported. reanalysed to ensure that both inherent and residual risks are properly Stewardship processes. All high level Agency Risk Registers have been subject to formal quarterly reviews through the Business Planning and Senior Management Board (SMB) and Directorate Risk Registers are also The Agency's Strategic Risk Register is reviewed quarterly by the Agency's

have improved since 2005-06. received a full assurance demonstrating that our processes and systems Control. The mid-year stewardship audit carried out by our Internal Auditors prior to the Chiet Executive signing off the 2005-06 Statement on Internal Checklist were presented to the Audit Committee for approval in June 2006 The Strategic Risk Register, the Statement of Internal Control and the Audit

Business Continuity

customers in the unlikely event of an incident occurring. that will continue to keep our staff safe as well as delivering our business to pave enabled us to address gaps and make necessary changes to plans and test the Agency's business continuity arrangements. These reviews purpose, we adopted new and appropriate measures to review, update To ensure that business continuity arrangements remain robust and fit for

> To ensure that business continuity arrangements remain robust and fit for purpose, we adopted new and appropriate measures to review, update and test the Agency's business continuity arrangements. These reviews have enabled us to address gaps and make necessary changes to plans that will continue to keep our staff safe as well as delivering our business to customers in the unlikely event of an incident occurring.

Business Continuity

The Strategic Risk Register, the Statement of Internal Control and the Audit Checklist were presented to the Audit Committee for approval in June 2006 prior to the Chief Executive signing off the 2005-06 Statement on Internal Control. The mid-year stewardship audit carried out by our Internal Auditors received a full assurance demonstrating that our processes and systems have improved since 2005-06.

The Agency's Strategic Risk Register is reviewed quarterly by the Agency's Senior Management Board (SMB) and Directorate Risk Registers are also subject to formal quarterly reviews through the Business Planning and Stewardship processes. All high level Agency Risk Registers have been reanalysed to ensure that both inherent and residual risks are properly identified, considered and reported.

We revised our risk management processes and procedures, along with our internal guidance, and published this during the final guarter 2006-07. These new procedures were rolled out and adopted at The Rent Service Strategic and Directorate levels by 31 March 2007, with the rest of the business to follow through in 2007-08. We will provide training and assistance to managers to ensure that the new procedures are rolled out and embedded successfully.

In line with DWP's review of their Risk Management Framework and supporting documentation, we reviewed the outputs and redrafted the Agency's Risk Management Framework and supporting documents. We incorporated advice from the Treasury's Orange Book, the DWP Risk Assurance Division (RAD) as well as guidance and recommendations provided through internal and external audits carried out by Deloitte's, KPMG and Insight.

Risk Management

Service Delivery | 33

 \oplus

Service Delivery



During 2006-07, we planned to undertake two business continuity tests before the end of the financial year. This included plans to test the Agency's headquarters building response to an incident and the switchover to our Wimbledon Disaster Recovery Site (DRS), and a separate local operational office test to ascertain the readiness of local offices to respond to specific incidents. We successfully carried out the local office test at our Preston office but the test at our headquarters site will take place during 2007-08. The test was postponed as a result of decisions taken to upgrade our IT server farms. Once this work is completed, we can then attempt the second business continuity test.

Post Implementation Reviews

We completed a significant programme of Post Implementation Reviews (PIRs). The main purpose of these reviews is to determine whether project objectives and expected benefits have been realised, and if there were any "lessons learnt" for the handling of future projects in order to minimise the risks associated with their delivery. One of the main messages during the year is that we are getting better at taking on board messages from earlier reviews so that our processes and programmes relating to our key projects are carried through more smoothly.

We completed a significant programme of Post Implementation Reviews (PIRs). The main purpose of these reviews is to determine whether project objectives and expected benefits have been realised, and if there were any "lessons learnt" for the handling of future projects in order to minimise the risks associated with their delivery. One of the main messages during the year is that we are getting better at taking on board messages from earlier reviews so that our processes and programmes relating to our key projects are carried through more smoothly.

During 2006-07, we planned to undertake two business continuity tests before the end of the financial year. This included plans to test the Agency's headquarters building response to an incident and the switchover to our Wimbledon Disaster Recovery Site (DRS), and a separate local operational office test to ascertain the readiness of local offices to respond to specific incidents. We successfully carried out the local office test at our Preston office but the test at our headquarters site will take place during 2007-08. The test was postponed as a result of decisions taken to upgrade our IT server farms. Once this work is completed, we can then attempt the second business continuity test.



34 | The Rent Service Annual Report and Accounts

 \oplus

Service Delivery

Post Implementation Reviews

34 | The Rent Service Annual Report and Accounts

9911 Sommittee

by the Audit Committee throughout the reporting year. reports including target implementation dates are discussed and reviewed All recommendations following audit reviews are monitored. Exception who successfully completed their internal audit programme for 2006-07. Agency's operational and financial activities are also reviewed by auditors of risk management and internal controls within the organisation. The It provides advice to the Agency's Accounting Officer on the adequacy by an external member and is a sub group of the Agency's Advisory Board. Committee which met three times during the year. The Committee is chaired Our Corporate Governance arrangements are overseen by an Audit

Justainable Development

Environmental Management System

have been identified before the Agency seeks its accreditation. Some work remains to be undertaken during 2001-08 to address gaps that senior management commitment to this initiative and to raising awareness. independent auditor in March 2007, which highlighted positive and strong use within the EMS. A snapshot audit of progress was carried out by an Standard BS8555 to produce a range of documents and templates for all management considerations. This was achieved by using the British System (EMS) throughout the organisation, incorporating its objectives into During 2006-07, the Agency implemented an Environmental Management

Justainable Development in Government

other government departments and agencies. so that we will in the tuture be able to compare our performance against into reports by the SDC and Parliamentary Environmental Audit Committee Government's sustainable development watchdog. This information feeds sent directly to the Sustainable Development Commission (SDC), the annual Sustainable Development Report to Government, which was During the year we completed a detailed questionnaire as part of DWP's

> During the year we completed a detailed questionnaire as part of DWP's annual Sustainable Development Report to Government, which was sent directly to the Sustainable Development Commission (SDC), the Government's sustainable development watchdog. This information feeds into reports by the SDC and Parliamentary Environmental Audit Committee so that we will in the future be able to compare our performance against other government departments and agencies.

Sustainable Development in Government

During 2006-07, the Agency implemented an Environmental Management System (EMS) throughout the organisation, incorporating its objectives into all management considerations. This was achieved by using the British Standard BS8555 to produce a range of documents and templates for use within the EMS. A snapshot audit of progress was carried out by an independent auditor in March 2007, which highlighted positive and strong senior management commitment to this initiative and to raising awareness. Some work remains to be undertaken during 2007-08 to address gaps that have been identified before the Agency seeks its accreditation.

Sustainable Development

Committee which met three times during the year. The Committee is chaired by an external member and is a sub group of the Agency's Advisory Board. It provides advice to the Agency's Accounting Officer on the adequacy of risk management and internal controls within the organisation. The Agency's operational and financial activities are also reviewed by auditors who successfully completed their internal audit programme for 2006-07. All recommendations following audit reviews are monitored. Exception reports including target implementation dates are discussed and reviewed by the Audit Committee throughout the reporting year.

Audit Committee

Our Corporate Governance arrangements are overseen by an Audit

 \oplus

Environmental Management System

Service Delivery

Sustainable Development in Rent Service decision making

To address the social, environmental and economic issues within our decision making processes, the Agency trialled and implemented a sustainable development tool complete with written guidance to the key decision making body (Senior Management Team) within the organisation.

Business cases are assessed and scored with consideration given to any mitigating actions. The assessment forms are monitored for their quality and completeness, as well as for ensuring that all assessments are reviewed by the decision maker. These processes are being built into our corporate governance arrangements. The impact tool is also used to assist the Agency with meeting the Government's Sustainable Development Targets.

As can be seen from Table 15, the Agency was unable to meet a number of targets. In some cases this was due to insufficient information and in others it was simply because we had reached a plateau in this area. Areas identified as having insufficient information have since been addressed through the implementation of the EMS. To address those areas which have already levelled out, a different strategy and approach is being adopted to enable progress to continue in these areas.

The EMS and further upgrades to our reporting systems will enable us to become more proficient in both data capture and the way in which we present our reports. Much work has been undertaken throughout 2006-07 to induce behavioural change by placing the responsibility on individuals and businesses for the environmental degradation being caused. These measures will give staff an even sharper focus to achieving continual improvement in environmental performance. The EMS and further upgrades to our reporting systems will enable us to become more proficient in both data capture and the way in which we present our reports. Much work has been undertaken throughout 2006-07 to induce behavioural change by placing the responsibility on individuals and businesses for the environmental degradation being caused. These measures will give staff an even sharper focus to achieving continual improvement in environmental performance.

As can be seen from Table 15, the Agency was unable to meet a number of targets. In some cases this was due to insufficient information and in others it was simply because we had reached a plateau in this area. Areas through the implementation of the EMS. To address those areas which have already levelled out, a different strategy and approach is being adopted to enable progress to continue in these areas.

Business cases are assessed and scored with consideration given to any mitigating actions. The assessment forms are monitored for their quality and completeness, as well as for ensuring that all assessments are reviewed by the decision maker. These processes are being built into our corporate governance arrangements. The impact tool is also used to assist the Agency with meeting the Government's Sustainable Development Targets.

To address the social, environmental and economic issues within our decision making processes, the Agency trialled and implemented a sustainable development tool complete with written guidance to the key decision making body (Senior Management Team) within the organisation.

Sustainable Development in Rent Service

Service Delivery

• ; | ;

Sustainable Development Targets

.

		by 2% from previous year	
more staff remote working.		sq m of building floor area, or estate area,	
could be due to a combination of factors, such as fewer offices and		of kWh of (1) fuel and (2) electricity use per	
(2) efficiency of electricity use has increased by about 26%. This		buildings on the estate, measured in terms	
Achieved bessensni sed ses veg to voneioiîte (↑) – beveid⊃A	20/80/18	To increase the energy efficiency of	.6
reductions.			
estimates, make it impossible to calculate accurate percentage			
consumption at the new Birmingham office and the need for other			
figure for both electricity and gas, uncertainties as to actual			
However, whilst the reduction is considerably more than the target			
Achieved – due to relinguishing six offices and part of one other.	20/80/18	70 reduce energy use in bliidings by 7.5%	6
sources.			
electricity used at the HQ building, was purchased from renewable		renewable sources	
Achieved - in excess of 70% of the Agency's electricity, including	31/03/08	Source at least 10% of electricity from	٦.
		Energy	
both of which were considerably reduced in the report year.		of waste generated)	
main recycled elements of Agency waste are paper and furniture,		overall (where possible for each type	
above. However, likely to have fallen further behind the target as the		least 5% per annum, aiming to reach 75%	
Not achieved – for the same reasons as set out for the first target	20/80/18	Increase recycling /composting rates by at	.2
waste streams, such as redundant lamping.			
Progress was also made in collecting data on some of the minor			
culling was carried out in the report year than the previous year.			
as there were fewer office closures and moves and far less file			
However, it seems the Agency's overall waste is substantially down			
comparison with the previous year difficult.			
were significantly altered by the waste contractor, making direct			
and the standard unit weights for paper and confidential waste			
of estimating day to day office waste streams was changed			
the report year, some data has yet to be received, the methodology		generated)	
06) were not available for comparison with the report year. Also, in		(where possible for each type of waste	
Not achieved – sufficiently robust figures from the base year (2005-	20/80/18	Reduce waste arisings by 1% per annum	.1
		əteeW	
outcome	Target Date	196.	lar
		ble 15: The Rent Service Sustain	
Outcome	Target	get get	

Sustainable Development Targets

Target

Waste

1. Reduce waste arisings by 1% per annum (where possible for each type of waste generated)

- 2. Increase recycling /composting rates by at least 5% per annum, aiming to reach 75% overall (where possible for each type
- of waste generated)

- Energy
- 1. Source at least 10% of electricity from renewable sources
- 2. To reduce energy use in buildings by 1.5%
- buildings on the estate, measured in terms of kWh of (1) fuel and (2) electricity use per sq m of building floor area, or estate area, by 2% from previous year
- 3. To increase the energy efficiency of

Service Delivery | 37

 \oplus

 \oplus

	Target Date	Outcome
	31/03/07	Not achieved – sufficiently robust figures from the base year (2005- 06) were not available for comparison with the report year. Also, in the report year, some data has yet to be received, the methodology of estimating day to day office waste streams was changed and the standard unit weights for paper and confidential waste were significantly altered by the waste contractor, making direct comparison with the previous year difficult. However, it seems the Agency's overall waste is substantially down as there were fewer office closures and moves and far less file culling was carried out in the report year than the previous year. Progress was also made in collecting data on some of the minor waste streams, such as redundant lamping.
	31/03/07	Not achieved – for the same reasons as set out for the first target above. However, likely to have fallen further behind the target as the main recycled elements of Agency waste are paper and furniture, both of which were considerably reduced in the report year.
_		
	31/03/08	Achieved - in excess of 70% of the Agency's electricity, including electricity used at the HQ building, was purchased from renewable sources.
	31/03/07	Achieved – due to relinquishing six offices and part of one other. However, whilst the reduction is considerably more than the target figure for both electricity and gas, uncertainties as to actual consumption at the new Birmingham office and the need for other estimates, make it impossible to calculate accurate percentage reductions.
	31/03/07	Achieved – (1) efficiency of gas use has increased by about 4% and (2) efficiency of electricity use has increased by about 26%. This could be due to a combination of factors, such as fewer offices and more staff remote working.

Та	rget	Target Date	Outcome
	Water		
1.	To reduce water consumption in office buildings where the Agency is sole occupier (or is separately billed based only on use) to an average of 7.7m3 per person per year	31/03/07 and ongoing	Achieved at sites that are separately metered for The Rent Service – this target had been achieved in the previous year but a further reduction from 6.7m ³ pp/yr to 6.35m ³ pp/yr was achieved in the report year.
	Paper	Λ	
1.	To reduce paper consumption by 5% per annum	31/03/07 and ongoing	Not achieved – consumption increased by 2.6% over previous year. This target was always going to be tough as the Agency had substantially exceeded the same target in previous years (total reduction of 33% between 2001-02 and 2005-6).
	Travel		
1. a)	Against a baseline year of 2005-06, reduce road transport vehicle carbon dioxide emissions by at least 2.5% - to be achieved through any combination of: reducing total business vehicle mileage,	31/03/07 and ongoing	Not achieved – due to changes in procedure, management structure and timing of reports, insufficient resources were available to collect enough robust data throughout the year.
b)	improving the average fuel efficiency of vehicles,		
C)	reducing total fuel consumed		

During the year the Sustainable Development Team continued to raise awareness through greening coordinators, publishing articles in internal publications, publishing reports to the web site and through workshops and conferences. Such topics covered include;

- reducing carbon neutral emissions,
- carbon dioxide emissions,
- energy savings,

 \oplus

• the impact of recycling

and conterences. Such topics covered include; bnplications, publishing reports to the web site and through workshops awareness through greening coordinators, publishing articles in internal During the year the Sustainable Development Team continued to raise

outcome	Target Date	19 <u>0</u>	Tar
	л	Water	
Achieved at sites that are separately metered for The Rent Service – this target had been achieved in the previous year but a further reduction from $6.7m^3$ pp/yr to $6.35m^3$ pp/yr was achieved in the report year.	21/03/15 Dus 70/2010	To reduce water consumption in office buildings where the Agency is sole occupier (or is separately billed based only on use) to an average of 7.7m3 per person per year	.'
		Paper	
Not achieved – consumption increased by 2.6% over previous year. This target was always going to be tough as the Agency had substantially exceeded the same target in previous years (total reduction of 33% between 2001-02 and 2005-6).	21/03/02 Due 21/03/02	To reduce paper consumption by 5% Per annum	٦.
		Тгауеі	
Not achieved – due to changes in procedure, management structure and timing of reports, insufficient resources were available to collect enough robust data throughout the year.	70/20/15 bns pniopno	Against a baseline year of 2005-06, reduce road transport vehicle carbon dioxide emissions by at least 2.5% - to be achieved through any combination of: reducing total business vehicle mileage,	(ខ

- reducing carbon neutral emissions,
- carbon dioxide emissions,

c) reducing total fuel consumed

b) improving the average fuel efficiency

of vehicles,

· energy savings,

 \oplus

 \oplus

• the impact of recycling

Service Delivery

Fair Trade

Every initiative undertaken no matter how small is a positive contribution to global sustainable development and social responsibility. Such initiatives have been undertaken by staff that purchase their tea and coffee only with the Fairtrade Mark. This had led to individuals endorsing their intentions by using them at home. Such products can also be found in our office vending machines, which we intend to expand to other Fairtrade consumables.

Customer Service

In addition to the national surveys detailed on pages 24 and 25, we also surveyed the levels of access and flexibility of our service to our customers and stakeholders in specific areas such as telephone calls, general correspondence, callers to our offices and visiting customers at their homes. Table 16 shows the results of these surveys.

	scheduled appointment time	Source: Customer Satisfaction Survey
(Property Inspections)	Arrive for the pre-arranged meetings within 35 minutes of the	96 [.] 3%
in their homes.		
slqos¶ pnitisiV	lf we visit you, we will:	
	your enquiry or request within 15 minutes.	Source: Internal Monthly Report
	Ensure that you see a member of staff who is able to attend to	%00L
	Ensure that a member of staff sees you on arrival.	%00L
	bropose to:	
Callers to Our Offices	اf you visit us, and we have not made an appointment, we	
	provide a full response within 10 working days.	
	or where this is not possible, we will tell you why and aim to	Source: Internal Monthly Report
	Respond to your letter or e-mail fully within 5 working days,	%00L
Correspondence		
General	اf you write or e-mail us, we will:	
	we will return your call within 48 hours.	Source: Customer Satisfaction Survey
	Answer your query immediately, but where this is not possible,	.sın8∔ nirtin %85
		Source: Mystery Shopper Exercise
		24.2% sprin 01 nidtiw
	Answer within 15 seconds (5 rings)	sgnin 7 nintiw %8.88
zlisጋ ənohqələT	اﺋ you telephone us, we propose to:	
Service Area	·	

Service Deliv

Fair Trade

Every initiative undertaken no matter how small is a positive contribution to global sustainable development and social responsibility. Such initiatives have been undertaken by staff that purchase their tea and coffee only with the Fairtrade Mark. This had led to individuals endorsing their intentions by using them at home. Such products can also be found in our office vending machines, which we intend to expand to other Fairtrade consumables.

Customer Service

In addition to the national surveys detailed on pages 24 and 25, we also surveyed the levels of access and flexibility of our service to our customers and stakeholders in specific areas such as telephone calls, general correspondence, callers to our offices and visiting customers at their homes. Table 16 shows the results of these surveys.

Table 16: Custom	er Service Performance	
Customer Service Area	Aim	Level Achieved
Telephone Calls	If you telephone us, we propose to:	
	Answer within 15 seconds (5 rings)	86.6% within 5 rings 94.2% within 10 rings Source: Mystery Shopper Exercise
	Answer your query immediately, but where this is not possible, we will return your call within 48 hours.	85% within 48hrs. Source: Customer Satisfaction Survey
General Correspondence	If you write or e-mail us, we will:	
	Respond to your letter or e-mail fully within 5 working days, or where this is not possible, we will tell you why and aim to provide a full response within 10 working days.	100% Source: Internal Monthly Report
Callers to Our Offices	If you visit us, and we have not made an appointment, we propose to:	
	Ensure that a member of staff sees you on arrival.	100%
	Ensure that you see a member of staff who is able to attend to your enquiry or request within 15 minutes.	100% Source: Internal Monthly Report
Visiting People in their homes.	If we visit you, we will:	
(Property Inspections)	Arrive for the pre-arranged meetings within 15 minutes of the scheduled appointment time	95.3% Source: Customer Satisfaction Survey

Service Delivery | 39

 \oplus

/ery

Service Delivery

Mystery Shopper Exercise

During 2006-07 a mystery shopper exercise was successfully undertaken. The results of this survey showed that 86.6% of staff answered the telephone within 5 rings. This information provides the Agency with assurance that our internal performance is effective.

Homeless Unit survey

A total of 86 local authority homeless units out of 354, responded to our survey. This represents a response rate of 24.3% which is an increase in the response rate of 22.9% achieved in 2005-06. 90.7% of units rated our service as very good, good or satisfactory. This is higher than the previous year when our service was rated at 87.7%.

Correspondence and Complaints Handling

Early in 2005-06, we reviewed the Agency's complaints and correspondence handling procedures to ensure that customers and other stakeholders are able, if they wish, to make a complaint about the service they receive. During 2006-07, we amended our policy for correspondence and complaints handling to include a further category of low level enquiries (i.e. not telephone calls) for such things as the detail of opening times, copies of rent registers and other minor enquiries. The amended procedures require us to record a new category of complaints and submit the information to the Customer Services Department. This enables us to monitor in more detail all correspondence against our internal targets for continuous improvement purposes.

During 2006-07, we received a total of 90 complaints against a caseload of 189,398 which represents 0.05% of the total cases processed.

In line with other government departments we now operate a two tier complaint process, the first tier being the source office or recipient and the final tier being the Chief Executive's Office. We class a complaint as being "any written or spoken expression of dissatisfaction about us and our services, whether made formally or informally, after we have given a clear explanation of the point at issue".

40 | The Rent Service Annual Report and Accounts

In line with other government departments we now operate a two tier complaint process, the first tier being the source office or recipient and the final tier being the Chief Executive's Office. We class a complaint as being "any written or spoken expression of dissatisfaction about us and our services, whether made formally or informally, after we have given a clear explanation of the point at issue".

During 2006-07, we received a total of 90 complaints against a caseload of 189,398 which represents 0.05% of the total cases processed.

Early in 2005-06, we reviewed the Agency's complaints and correspondence handling procedures to ensure that customers and other stakeholders are able, if they wish, to make a complaint about the service and complaints handling to include a further category of low level enquiries (i.e. not telephone calls) for such things as the detail of opening procedures require us to record a new category of complaints and submit the information to the Customer Services Department. This enables us to monitor in more detail all correspondence against our internal targets for continuous improvement purposes.

A total of 86 local authority homeless units out of 354, responded to our survey. This represents a response rate of 24.3% which is an increase in the response rate of 22.9% achieved in 2005-06. 90.7% of units rated our service as very good, good or satisfactory. This is higher than the previous year when our service was rated at 87.7%.

During 2006-07 a mystery shopper exercise was successfully undertaken. The results of this survey showed that 86.6% of staff answered the telephone within 5 rings. This information provides the Agency with assurance that our internal performance is effective.

Service Delivery

Mystery Shopper Exercise

Homeless Unit survey

Correspondence and Complaints Handling







complaints procedure. who are not satisfied by the responses received from the Agency's own investigation. This independent arbitration service is available to customers in the tirst instance i.e. by the Agency, and tailing that, by carrying out a tull to the Parliamentary Ombudsman by attempting a resolution to a complaint consider complaints regarding maladministration, operating in a similar way dissatistied with the response and/or redress provided. The ICE role is to who have exhausted the Agency's own complaints procedure but remain Independent Case Examiner (ICE). This is a service available to customers Service has dealt with their complaint, they are entitled to approach the Should any person be dissatistied with the way in which The Rent Complaints can be received in person, by letter, fax, e-mail or by telephone.

Ministerial Correspondence

complete 90% of correspondence within 20 working days. In 2006-07, the target to respond to Ministerial correspondence was to

the 20 day target. We exceeded this target by responding to 100% of correspondence within

Charter Mark



compliance in all six criteria. carried out a turther assessment of our services and we achieved tull Improvement for accreditation. In July 2006 Charter Mark assessors accreditation for the whole organisation, we chose the option - Continuous Following the Agency's previous year's success in achieving Charter Mark

community Initiatives

specifically aims to focus on the elimination of child poverty. brojects and initiatives rather than just money. In particular the organisation work in areas which greatly need human resources and time to turther their good causes, but about exploring innovative ways to enhance existing we serve". The initiative is not just about tunding or donating money to our Business Plan objective to "Giving something back to the communities In 2005-06, we created a Community Initiatives Steering Group in line with

Complaints can be received in person, by letter, fax, e-mail or by telephone. Should any person be dissatisfied with the way in which The Rent Service has dealt with their complaint, they are entitled to approach the Independent Case Examiner (ICE). This is a service available to customers who have exhausted the Agency's own complaints procedure but remain dissatisfied with the response and/or redress provided. The ICE role is to consider complaints regarding maladministration, operating in a similar way to the Parliamentary Ombudsman by attempting a resolution to a complaint in the first instance i.e. by the Agency, and failing that, by carrying out a full investigation. This independent arbitration service is available to customers who are not satisfied by the responses received from the Agency's own complaints procedure. **Ministerial Correspondence**

Service Delivery | 41

 \oplus

In 2005-06, we created a Community Initiatives Steering Group in line with our Business Plan objective to "Giving something back to the communities we serve". The initiative is not just about funding or donating money to good causes, but about exploring innovative ways to enhance existing work in areas which greatly need human resources and time to further their projects and initiatives rather than just money. In particular the organisation specifically aims to focus on the elimination of child poverty.

Following the Agency's previous year's success in achieving Charter Mark accreditation for the whole organisation, we chose the option - Continuous Improvement for accreditation. In July 2006 Charter Mark assessors carried out a further assessment of our services and we achieved full CUSTOMER SERVICE EXCELLENCE compliance in all six criteria.

Charter Mark

the 20 day target.

Community Initiatives

We exceeded this target by responding to 100% of correspondence within

In 2006-07, the target to respond to Ministerial correspondence was to complete 90% of correspondence within 20 working days.



During 2006-07, staff have been outstanding in their contributions to both raising money for charitable organisations and being involved in community projects. Below are a few of the events staff signed up to throughout the year:

Race for Life – The following people based in our headquarters office raised over C1 E00

raised over £1,500		
Zoe Marsden	Dawn Boatswain	Brooke McKay
Jayne Corcoran	Julie Peciulaitas	Caroline Poole
Jeanna Marshall	Rebecca Leonard	Denise Chappell

National Beach Watch

As part of the London Sustainability Week, teams of volunteers spent time "Cleaning up the Thames" as well as other parts of the English coastline. This was a huge task for all concerned, but one group were greatly rewarded with the sight of the elusive dolphin that was sighted around the Hythe and Folkestone coastline.



Breast cancer campaign – The West Midlands took part in "wear it pink" for Breast Cancer Awareness month held in October.



Hythe and Folkestone coastline. rewarded with the sight of the elusive dolphin that was sighted around the This was a huge task for all concerned, but one group were greatly "Cleaning up the Thames" as well as other parts of the English coastline. As part of the London Sustainability Week, teams of volunteers spent time

Race for Life – The following people based in our headquarters office

42 | The Rent Service Annual Report and Accounts

:Jear: projects. Below are a tew of the events staff signed up to throughout the raising money for charitable organisations and being involved in community During 2006-07, staff have been outstanding in their contributions to both

Denise Chappell **Caroline Poole** Brooke McKay

Rebecca Leonard Julie Peciulaitas niswetsoa nweD

Jeanna Marshall Jayne Corcoran Zoe Marsden 002, f3 nevo besisn

National Beach Watch

for Breast Cancer Awareness month held in October. Breast cancer campaign – The West Midlands took part in "wear it pink"

42 | The Rent Service Annual Report and Accounts

Lettings Information Quality Management and

assurance processes and focussed on core business activities. securacy of our valuations we have reviewed and broadened our quality order for customers and stakeholders to continue to have confidence in the high levels of customer satisfaction we have achieved in recent years. In service we provide to customers, and this is acknowledged in the very Data. We have made great strides in improving the overall quality of the emphasis on our collection of Lettings Information and Socio Economic The Agency's focus on quality continued throughout 2006-07 with particular

fundamental reviews in readiness for the introduction of the LHA in During 2006-07, the division commenced a national programme of valuation practices and procedures in use throughout the organisation. stakeholders with the additional assurance as to the robustness of the to provide the Agency's Accounting Officer, as well as customers and In 2005-06 we established a Business Development Division (BDD)





Service Delivery | 43

Quality Management and Lettings Information

The Agency's focus on quality continued throughout 2006-07 with particular emphasis on our collection of Lettings Information and Socio Economic Data. We have made great strides in improving the overall quality of the service we provide to customers, and this is acknowledged in the verv high levels of customer satisfaction we have achieved in recent years. In order for customers and stakeholders to continue to have confidence in the accuracy of our valuations we have reviewed and broadened our quality assurance processes and focussed on core business activities.

' | | |



In 2005-06 we established a Business Development Division (BDD) to provide the Agency's Accounting Officer, as well as customers and stakeholders with the additional assurance as to the robustness of the valuation practices and procedures in use throughout the organisation. During 2006-07, the division commenced a national programme of fundamental reviews in readiness for the introduction of the LHA in

Service Delivery | 43

In addition to the above, we published performance figures against a quality initiative which has proved highly successful, that being the sampling of both Housing Benefit and Fair Rent casework, which was undertaken by Valuation Team Managers and monitored guarterly by the Operations Development team.

Lettings Information

In 2006-07, both the north and south regions included a strategy within their business plans to address the identification and collection of lettings information at the lower end of the private rented sector market. Action days were held to promote the importance of lettings information collection and to focus staff on collecting information in areas where agents are few, and where there are areas of minority group residents to ensure The Rent Service database is representative of the private rented sector.

When rent officers collect lettings information it has been targeted to neighbourhoods and property size with greater emphasis on addressing gap areas, in particular where evidence has been historically more difficult to collect. To maintain emphasis on the quality of evidence new Lettings Research Teams have been created to provide even further confidence in our valuation information system that hold the lettings information and socio economic data.

There is an ongoing exercise to underpin the emphasis on the quality of data gathered where we undertake periodic reviews of the data held to eradicate data that is considered too old and to address any system generated errors.

In June 2006 the Agency launched a new initiative to collect lettings information and to demonstrate that focus research could be successful. Staff in the BDD identified gaps in the data being held by reference to property size and locality/neighbourhood. We sourced external providers to assist us with a pilot particularly with the collection of evidence in areas of the private rented sector which are harder to reach. The pilot areas were Coventry and Oxfordshire and the project brought the following benefits;

- increased quantity of evidence on our database
- a better balance of evidence across all sections of the private rented sector onto our database

44 | The Rent Service Annual Report and Accounts

 \oplus

Coventry and Oxfordshire and the project brought the following benefits; of the private rented sector which are harder to reach. The pilot areas were to assist us with a pilot particularly with the collection of evidence in areas property size and locality/neighbourhood. We sourced external providers Statt in the BDD identified gaps in the data being held by reference to information and to demonstrate that focus research could be successful. In June 2006 the Agency launched a new initiative to collect lettings

generated errors. to eradicate data that is considered too old and to address any system ot data gathered where we undertake periodic reviews of the data held I yere is an ongoing exercise to underpin the emphasis on the quality

economic data. our valuation intormation system that hold the lettings intormation and socio Research leams have been created to provide even turther contidence in to collect. Io maintain emphasis on the quality of evidence new Lettings gap areas, in particular where evidence has been historically more difficult neighbourhoods and property size with greater emphasis on addressing When rent officers collect lettings information it has been targeted to

Service database is representative of the private rented sector. and where there are areas of minority group residents to ensure The Rent and to focus staff on collecting information in areas where agents are few, days were held to promote the importance of lettings information collection intormation at the lower end of the private rented sector market. Action their business plans to address the identification and collection of lettings In 2006-07, both the north and south regions included a strategy within

Operations Development team. undertaken by Valuation leam Managers and monitored quarterly by the sampling of both Housing Benefit and Fair Rent casework, which was a quality initiative which has proved highly successful, that being the In addition to the above, we published performance figures against

Lettings Information

- Increased quantity of evidence on our database
- sector onto our database • a better balance of evidence across all sections of the private rented

44 | The Rent Service Annual Report and Accounts

- increased landlord contacts
- increased focus on collection techniques; and
- beoble skills when dealing with customers and stakeholders

England. This has led to a more robust and quality assured database. lettings information in this way to a further group of towns and cities across As a result of the success of the pilots, we extended the process to collect

Etticiency Programme

a number of key reviews. The key outcomes from the reviews were; We continued to look for and deliver more efficiency savings by completing

- sgreement in principle to establish a Centralised Processing Unit
- the Agency is ready for the implementation of the LHA • the establishment of separate work streams for rent officers to ensure that
- the reorganisation of the Operations Directorate; and
- a reduction in staff complement

the Agency during 2007-08. through into significant financial and statting savings which will flow to The business benefits achieved from the reviews undertaken will feed

Estates Rationalisation Programme

in Warrington, Birmingham, Bristol and Headquarters. and Bromley offices. Returbishment projects were also undertaken During 2006-07, The Rent Service undertook the closures of both the Luton

Accommodation Related Projects

value for money. furship with a view to improving space utilisation ratio and maximising review to determine it the Agency can utilise its accommodation more estate to identify the optimum locations for the Agency's offices and a The Property and Procurement team undertook a strategic study of the increased landlord contacts

Efficiency Programme

a reduction in staff complement

the Agency during 2007-08.

value for money.

- · increased focus on collection techniques; and

Service Delivery | 45

 \oplus

· people skills when dealing with customers and stakeholders

As a result of the success of the pilots, we extended the process to collect lettings information in this way to a further group of towns and cities across England. This has led to a more robust and quality assured database.

We continued to look for and deliver more efficiency savings by completing a number of key reviews. The key outcomes from the reviews were;

· agreement in principle to establish a Centralised Processing Unit

 the establishment of separate work streams for rent officers to ensure that the Agency is ready for the implementation of the LHA

the reorganisation of the Operations Directorate; and

The business benefits achieved from the reviews undertaken will feed through into significant financial and staffing savings which will flow to

Estates Rationalisation Programme

During 2006-07, The Rent Service undertook the closures of both the Luton and Bromley offices. Refurbishment projects were also undertaken in Warrington, Birmingham, Bristol and Headquarters.

Accommodation Related Projects

The Property and Procurement team undertook a strategic study of the estate to identify the optimum locations for the Agency's offices and a review to determine if the Agency can utilise its accommodation more flexibly with a view to improving space utilisation ratio and maximising

Service Delivery

The resulting report consisted of analysis of the way that our accommodation is used and recommendations relating to the ratio of desks to members of staff that we might consider as the basis for future refurbishment plans. The second part of the report analysed the 'ideal' locations suggested by senior operations managers and proposed a 'model estate' based on the suggestions from managers. Analysis was undertaken of travel distances, caseload locations and knowledge of the market. The report was presented in December 2006 and the model estate was accepted as being that to which we should strive when considering business cases in the future.

Procurement

Supplier Relationships

As part of the approved long term purchasing strategy, our Property and Purchasing Team (PPT) held regular meetings with suppliers in order to ensure supplier performance continued to meet Agency expectations and that contracts in place continued to provide value for money.

Value for Money Gains

At the mid year stage, it became apparent that the target originally set for vfm savings was in fact too low. We increased the target from 2.5% to 4% which equates to around £200k.

During the year we have managed vfm savings, calculated on the basis of Office of Government Commerce guidance, of just under £403k excluding VAT and excluding savings on accommodation costs (provisions). Of this just over £163k was cashable. The majority (£210k) is due to the calculated savings (5% is allowed) for using Office of Government Commerce contracts. The Agency still generated almost £200k savings on top of this.

In addition there were quantifiable savings of £191k excluding VAT, on various accommodation activities relating to our surplus office stock. The major success here was in the negotiation of the surrender of the leases.

In addition there were quantifiable savings of £191k excluding VAT, on various accommodation activities relating to our surplus office stock. The major success here was in the negotiation of the surrender of the leases.

During the year we have managed vfm savings, calculated on the basis of Office of Government Commerce guidance, of just under £403k excluding Just over £163k was cashable. The majority (£210k) is due to the calculated savings (5% is allowed) for using Office of Government Commerce contracts. The Agency still generated almost £200k savings on top of this.

At the mid year stage, it became apparent that the target originally set for vfm savings was in fact too low. We increased the target from 2.5% to 4% which equates to around $\pounds 200k$.

As part of the approved long term purchasing strategy, our Property and Purchasing Team (PPT) held regular meetings with suppliers in order to ensure supplier performance continued to meet Agency expectations and that contracts in place continued to provide value for money.

The resulting report consisted of analysis of the way that our accommodation is used and recommendations relating to the ratio of refurbishment plans. The second part of the report analysed the 'ideal' 'model estate' based on the suggestions managers and proposed a 'model estate' based on the suggestions from managers. Analysis was undertaken of travel distances, caseload locations and knowledge of the was accepted as being that to which we should strive when considering business cases in the future.

Service Delivery

Procurement

Supplier Relationships

Value for Money Gains

Government Procurement Card

to restrictions. cards to Territorial Managers and selected corporate teams, subject should last until March 2007. SMB agreed as a result of the trial to roll-out screen monitors and travel. The SMB agreed that the unrestricted trial variety of goods. It was particularly useful for on-line purchases, including the SMB those restrictions were lifted and the card was used to purchase a analysis of the benefits, or otherwise, of the card. Following a submission to use of the cards, both value and commodity, were preventing a complete During the year it became clear that the restrictions we had imposed on the

ssauisng-a

(VICTER) Technological Electronic Retrieval System Valuation Information Communication

intormation in the system. changes to the Valuation Information System (VIS) that records lettings risk to the business. We also undertook turther efficiencies to implement dependent on and replace it with the latest technology to minimise any system VICIER to remove old and unsupported software that VICIER is During 2006-07 we began the upgrade of our core caseload processing

to roll out, in phases, from summer 2001. modules have also been completed and testing commenced. It is expected management modules, has been completed. Most of the core casework neighbourhood maintenance, worktlow engine, case list and document The VICTER 4 intrastructure, which consists of user maintenance,

> The VICTER 4 infrastructure, which consists of user maintenance, neighbourhood maintenance, workflow engine, case list and document management modules, has been completed. Most of the core casework modules have also been completed and testing commenced. It is expected to roll out, in phases, from summer 2007.

During 2006-07 we began the upgrade of our core caseload processing system VICTER to remove old and unsupported software that VICTER is dependent on and replace it with the latest technology to minimise any risk to the business. We also undertook further efficiencies to implement changes to the Valuation Information System (VIS) that records lettings information in the system.

Valuation Information Communication **Technological Electronic Retrieval System** (VICTER)

e-Business

During the year it became clear that the restrictions we had imposed on the use of the cards, both value and commodity, were preventing a complete analysis of the benefits, or otherwise, of the card. Following a submission to the SMB those restrictions were lifted and the card was used to purchase a variety of goods. It was particularly useful for on-line purchases, including screen monitors and travel. The SMB agreed that the unrestricted trial should last until March 2007. SMB agreed as a result of the trial to roll-out cards to Territorial Managers and selected corporate teams, subject to restrictions.

Government Procurement Card

Service Delivery | 47

 \oplus

Service Delivery | 47

Service Delivery

Network Infrastructure

Throughout the year the network infrastructure concentrated on security issues and minimising business risks. This consisted of 20 operational offices receiving new "Backup" ISDN lines to ensure they have sufficient capacity to operate effectively should they lose the main network link. In addition, security improvements were introduced where IT systems are accessed remotely. New software known as "Portwise" that provides a two stage authentication, as well as a username, login and one time password sent to the users via SMS to mobile phones was successfully implemented before the end of the year.

Recently the business identified problems being experienced with the main file and e-mail servers which resulted in loss of processing time. An extensive upgrade of the hardware firmware and software drivers on these key servers has significantly improved the stability, reliability and processing time of the servers with no issues having been reported since the upgrades were installed.



48 | The Rent Service Annual Report and Accounts



Recently the business identified problems being experienced with the main file and e-mail servers which resulted in loss of processing time. An extensive upgrade of the hardware firmware and software drivers on these key servers has significantly improved the stability, reliability and processing time of the servers with no issues having been reported since the upgrades were installed.

Throughout the year the network intrastructure concentrated on security issues and minimising business risks. This consisted of 20 operational offices receiving new "Backup" ISDN lines to ensure they have sufficient addition, security improvements were introduced where IT systems are stage authentication, as well as a username, login and one time password sent to the users via SMS to mobile phones was successfully implemented before the end of the year.

 $\overline{\diamondsuit}$

Service Delivery

Network Infrastructure

48 | The Rent Service Annual Report and Accounts

Electronic Interface System (EIS)

developments. is also sent to local authorities, informing them of known issues and future output reports that are sent to local authority users. A monthly newsletter greatly improved by The Rent Service providing automated daily input and Service has continued to be available. Support for this application has been tree of charge to all local authorities, and the support offered by The Rent are currently testing the system. The software is still readily available and to The Rent Service, 95 are currently using EIS. A further 14 local authorities Of the 354 local authorities in England that submit Housing Benefit referrals

1000-9

removing the need to rekey. the inefficiency of double handling data and enhancing data quality by ntilises handheid' technology to enter data remotely thereby removing We completed the testing and piloting on this e-delivery project that

BS7799/ISO27001 Scope Extension Project

following an audit in January 2007. entire organisation in July 2006, and successfully retained the accreditation The Rent Service successfully attained ISO2/001 accreditation for the

meter Memory and the meter statem to the meter meters of the meters of t

of assets within the business. through their life cycle and has greatly reduced the risks of traud and theit This system will provide the necessary support to track the Agency's assets intormation such as speed and hard disk capacity of business computers. to monitor software usage. This tool also has the capability to gather management tool used by the Agency's Intormation lechnology team transferred between the two systems. Express Metrix is a software also now been linked to Express Metrix and data has been successfully Cost Accounting depreciation values. As part of this project the AMS has asset values and produce depreciation values including Modified Historic Tracking Module and a Financial Module which will be used to record bns framegeneM fazza grinoitonut vilut a to gritereroo (ZMA) mateva The Agency successfully implemented an electronic Asset Management

e-Connect

removing the need to rekey.

of assets within the business.

Of the 354 local authorities in England that submit Housing Benefit referrals to The Rent Service, 95 are currently using EIS. A further 14 local authorities are currently testing the system. The software is still readily available and free of charge to all local authorities, and the support offered by The Rent Service has continued to be available. Support for this application has been greatly improved by The Rent Service providing automated daily input and output reports that are sent to local authority users. A monthly newsletter is also sent to local authorities, informing them of known issues and future developments.

Electronic Interface System (EIS)

Service Delivery | 49

 \oplus

We completed the testing and piloting on this e-delivery project that utilises 'handheld' technology to enter data remotely thereby removing the inefficiency of double handling data and enhancing data guality by

BS7799/ISO27001 Scope Extension Project

The Rent Service successfully attained ISO27001 accreditation for the entire organisation in July 2006, and successfully retained the accreditation following an audit in January 2007.

Asset Management System

The Agency successfully implemented an electronic Asset Management System (AMS) consisting of a fully functioning Asset Management and Tracking Module and a Financial Module which will be used to record asset values and produce depreciation values including Modified Historic Cost Accounting depreciation values. As part of this project the AMS has also now been linked to Express Metrix and data has been successfully transferred between the two systems. Express Metrix is a software management tool used by the Agency's Information Technology team to monitor software usage. This tool also has the capability to gather information such as speed and hard disk capacity of business computers. This system will provide the necessary support to track the Agency's assets through their life cycle and has greatly reduced the risks of fraud and theft

Oracle Systems

Throughout the year we continued to upgrade core Finance and Human Resource systems. We encountered some technical problems with the upgrades which created severe delays, but the upgrades were finally completed in January 2007. Work has since begun on the implementation of a disaster recovery solution for the new system based on replication technology and not backup tapes.

Development of our Website

The Agency's website continues to be reviewed in line with Government e-accessibility and meta data standards.



50 | The Rent Service Annual Report and Accounts

 \oplus



technology and not backup tapes. of a disaster recovery solution for the new system based on replication completed in January 2007. Work has since begun on the implementation upgrades which created severe delays, but the upgrades were finally Resource systems. We encountered some technical problems with the Throughout the year we continued to upgrade core Finance and Human

Oracle Systems

 \bigcirc

Development of our Website

e-accessibility and meta data standards. The Agency's website continues to be reviewed in line with Government


50 | The Rent Service Annual Report and Accounts



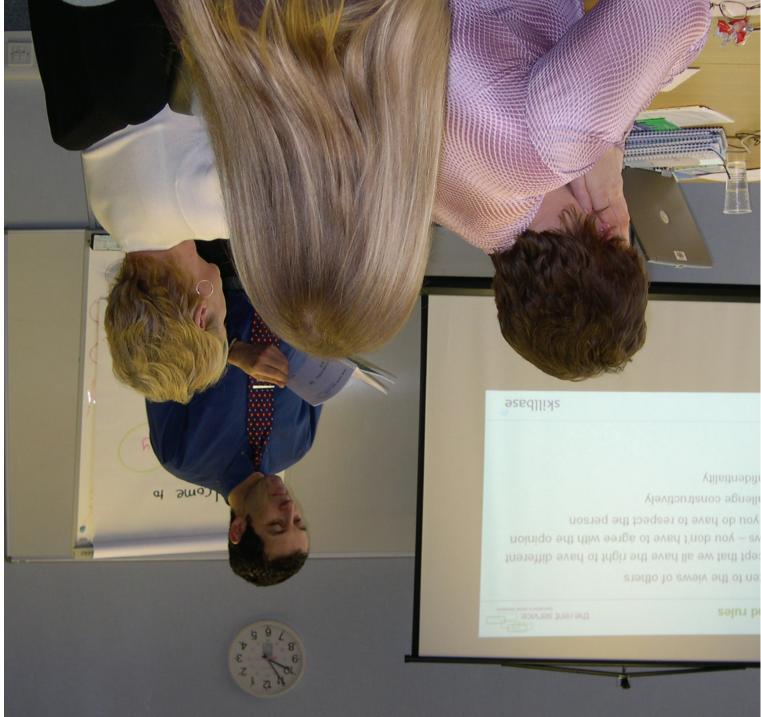


fidentiality





Ŧ



+

ł



-

i --

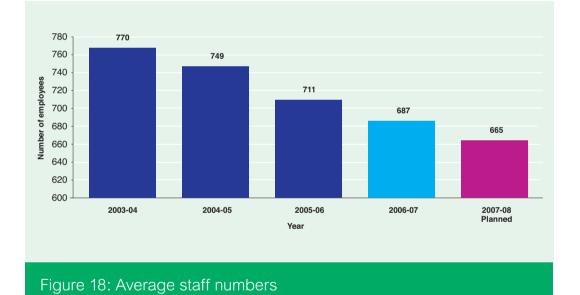
ł

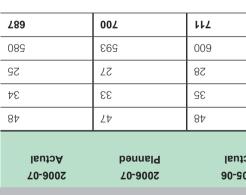
Staff

Staff Numbers

In 2006-07 we employed an average of 687 staff, compared to the 700 that we had originally planned to employ (2% less).

Table 17: Staff numbers by Directorate					
Directorate	2004-05 Actual	2005-06 Actual	2006-07 Planned	2006-07 Actual	
Chief Executive	47	48	47	48	
Finance	36	35	33	34	
Human Resources	32	28	27	25	
Operations Front Line Staff	634	600	593	580	
Total Staff	749	711	700	687	





2007-08 2007-08

999

In 2006-07 we employed an average of 687 staff, compared to the 700 that we had originally planned to employ (2% less).

52 | The Rent Service Annual Report and Accounts

 \oplus

flaf2

 \oplus

Staff Numbers

Total Staff	672	
Operations Front Line Staff	789	
Human Resources	32	
Finance	98	
Chief Executive	LÞ	
Directorate	2004-05 Actual	2005 Actu
Table 17: Staff numbers by Directorat		

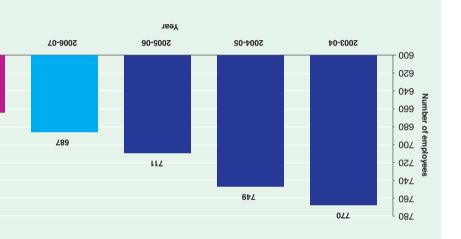


Figure 18: Average staff numbers

52 | The Rent Service Annual Report and Accounts

ftaf2

Learning

As in previous years we have invested heavily in the learning and development needs of our staff, and this has been a major contributor towards this year's excellent performance. During 2006-07 we spent the equivalent of 4.3% of our direct staff costs expenditure on learning activities.

Our learning solutions are designed to meet the specific requirements of individuals, address business priorities, changes in legislation and wider government reforms and continue to be refined in the light of learner. This represents an increase of 211 days (10%) on the previous year despite the fact that we had 24 less staff. Overall more than 93% of the training courses offered to staff were taken up, an improvement of 4% on the previous year.

Our learning programme for 2006-07 was specifically designed to include all levels of staff, delivered in a variety of methods that included e-learning, in-house training and external providers.

We continued to develop staff by supporting, mentoring, coaching and work shadowing, encouraging the sharing of knowledge and work experiences. In addition to the learning programme, The Rent Service along with other organisations up and down the country participated in the National Learning at Work Day, which gave our staff an opportunity to break away from their normal routine and learn something new.

Learning Evaluation

A key component of our learning strategy over the past year has been the development of our evaluation tool, which enables us to clearly identify not only the initial learning requirement, but how the results of learning activity will add value to both the individual and the organisation. Once the learner and their line manager as to the value of the training, but there is then a second stage built into the process where the learner and the line manager assess the effectiveness of the training around 6 months after the learning has has been completed. This helps us to identify whether or not the training has really had long term benefits for both the learner and the organisation.

> A key component of our learning strategy over the past year has been the development of our evaluation tool, which enables us to clearly identify not only the initial learning requirement, but how the results of learning activity will add value to both the individual and the organisation. Once the learning activity has been completed we not only seek feedback from the learner and their line manager as to the value of the training, but there is then a second stage built into the process where the learner and the line manager assess the effectiveness of the training around 6 months after the learning has been completed. This helps us to identify whether or not the training has really had long term benefits for both the learner and the organisation.

Learning Evaluation

We continued to develop staff by supporting, mentoring, coaching and work shadowing, encouraging the sharing of knowledge and work experiences. In addition to the learning programme, The Rent Service along with other organisations up and down the country participated in the National Learning at Work Day, which gave our staff an opportunity to break away from their normal routine and learn something new.

Our learning programme for 2006-07 was specifically designed to include all levels of staff, delivered in a variety of methods that included e-learning, in-house training and external providers.

Our learning solutions are designed to meet the specific requirements of individuals, address business priorities, changes in legislation and wider government reforms and continue to be refined in the light of learner feedback. During 2006-07 our staff spent 2,410 days undergoing training. This represents an increase of 211 days (10%) on the previous year despite the fact that we had 24 less staff. Overall more than 93% of the training courses offered to staff were taken up, an improvement of 4% on the previous year.

As in previous years we have invested heavily in the learning and development needs of our staff, and this has been a major contributor towards this year's excellent performance. During 2006-07 we spent the equivalent of 4.3% of our direct staff costs expenditure on learning activities.

Learning

 \oplus

Staff | **53**

It also helps us to ensure that we are maximising the value for money we achieve within the resources allocated to learning activities.

Diversity Awareness and Understanding

As well as completing the detailed training for managers begun in 2004-05, we have also provided training for the majority of our non-managerial staff to enable them to have a better understanding of the value of diversity within our business and to fully understand their roles and responsibilities in this aspect of their working lives.

Technical Training for Rent Officers

As well as continuing training new entrants in their workplaces using workbooks and e-learning tutorials supported by their managers and local training – building on the skills and expertise within the organisation – we have developed a bank of occasional in-house technical trainers to run subject-driven workshops for both new entrants and more experienced staff to assist in developing their valuation skills and knowledge.

Continued Professional Development and Qualifications

We have continued to encourage and support our staff to maintain and update their professional skills and knowledge. We have continued to maintain our Corporate Membership of the Continuous Professional Development Foundation which enables our valuation staff to have access to 150 hours of Continued Professional Development per year.

A increasing number of our staff are studying for qualifications that will lead to membership of a professional body and we have continued to support these staff as well as a number of others who are studying for vocational qualifications, in particular under the NVQ programme.

to 150 hours of Continued Protessional Development per year. Development Foundation which enables our valuation staff to have access maintain our Corporate Membership of the Continuous Protessional update their protessional skills and knowledge. We have continued to We have continued to encourage and support our staff to maintain and

to assist in developing their valuation skills and knowledge. subject-driven workshops for both new entrants and more experienced staff have developed a bank of occasional in-house technical trainers to run fraining – building on the skills and expertise within the organisation – we workbooks and e-learning tutorials supported by their managers and local As well as continuing training new entrants in their workplaces using

this aspect of their working lives. within our business and to fully understand their roles and responsibilities in statt to enable them to have a better understanding of the value of diversity 05, we have also provided training for the majority of our non-managerial -As well as completing the detailed training for managers begun in 2004-

achieve within the resources allocated to learning activities. It also helps us to ensure that we are maximising the value for money we

54 | The Rent Service Annual Report and Accounts

 \oplus

TTBJZ

Diversity Awareness and Understanding

Technical Training for Rent Officers

and Qualifications Continued Protessional Development

qualifications, in particular under the NVQ programme. these staft as well as a number of others who are studying for vocational to membership of a professional body and we have continued to support A increasing number of our staff are studying for qualifications that will lead

• | | |

ttaf2

Pribling meal

Recognising the importance of effective team working, we have arranged a number of team building and development events, particularly for our operational teams. Teams were encouraged to work together learning about the various skills each team member offered, trusting judgements and developing plans to complete tasks. This has proved to be a highly successful programme that created opportunities for staff to work with teedback demonstrated that both personal challenges and goals were also achieved from the events, creating a positive attitude to be taken back into the workplace.





Recognising the importance of effective team working, we have arranged a number of team building and development events, particularly for our operational teams. Teams were encouraged to work together learning about the various skills each team member offered, trusting judgements and developing plans to complete tasks. This has proved to be a highly successful programme that created opportunities for staff to work with others they would not usually have contact with on a day to day basis. Feedback demonstrated that both personal challenges and goals were also achieved from the events, creating a positive attitude to be taken back into the workplace.

Team Building

Ztaff | **55**

.

 $\overline{\bigoplus}$

 \oplus

Staff



Outplacement and Transferable Skills

We have continued to support members of staff who have left the organisation, either through planned retirement or through efficiency savings. Training for these skills was delivered by external providers.

Human Resource Developments

Competencies

We have developed a new competency framework for The Rent Service, which will ensure we recruit, train and reward our staff on the basis of the skills and level of skills that we require to better deliver our business. We have reviewed all The Rent Service job descriptions in the light of the new framework. The competencies have also been incorporated into both our recruitment and selection and personal development processes.

Succession Planning

A succession planning model has also been developed and integrated within our management review processes. This will enable managers to identify possible successors for key roles and to consider the development needs of those individuals and will ensure that the Agency's service delivery does not suffer from a sudden skills shortage in key areas.

Investors in People

 \oplus

During the last year the whole of the DWP were accredited under this scheme and we were assessed as part of this process.

56 | The Rent Service Annual Report and Accounts

A succession planning model has also been developed and integrated within our management review processes. This will enable managers to identify possible successors for key roles and to consider the development needs of those individuals and will ensure that the Agency's service delivery does not suffer from a sudden skills shortage in key areas.

We have developed a new competency framework for The Rent Service, which will ensure we recruit, train and reward our staff on the basis of the bave reviewed all The Rent Service job descriptions in the light of the new framework. The competencies have also been incorporated into both our recruitment and selection and personal development processes.

We have continued to support members of staff who have left the organisation, either through planned retirement or through efficiency savings. Training for these skills was delivered by external providers.



itei2

Outplacement and Transferable Skills

Human Resource Developments

Competencies

Succession Planning

Investors in People

During the last year the whole of the DWP were accredited under this scheme and we were assessed as part of this process.

Tibiz

Eclipse Awards

year receive an additional £1,000 bonus. Annual Eclipse winners for 2006winners judged to have made the most significant contribution during the monthly winner receives a £300 bonus, and at the end of each year, the four and is proving to be a popular and successful form of recognition. Each a monthly basis. The scheme has been in operation since November 2004, The Eclipse Awards recognise individual achievement and are awarded on

01 and Eclipse winners were;

Maninistrative Assistant, Birmingham **Christine White**

Property and Purchasing Manager. Nominated by: Suzanne Richards, Senior award by Pat Elliot (Regional Director North). (Left) being presented with her annual

office helped to ensure that the move considerable efforts in preparation for the move and set up at the new her normal workload. Christine tackled each task with enthusiasm and her Birmingham office. This took place over a number of months on top of wen and stome and the section and Stone offices and the move to the new Nominated for her work, making detailed arrangements for the closure

went smoothly.

Jegenelvi mesi Nominated by: John Gowers, Valuation Conterence Dame Stella Rimington at our Statt presented with her annual award by Rent Officer, Bromley (Right) being Helen Bashtord

and made a significant input over an extremely difficult period. what would be expected. Helen has shown an extremely positive attitude Nominated for her outstanding contribution to her team, over and above

> Nominated for her outstanding contribution to her team, over and above what would be expected. Helen has shown an extremely positive attitude and made a significant input over an extremely difficult period.

Rent Officer, Bromley (Right) being presented with her annual award by Dame Stella Rimington at our Staff Conference Nominated by: John Gowers, Valuation

Helen Bashford

Team Manager.

Nominated for her work, making detailed arrangements for the closure of the old Birmingham and Stone offices and the move to the new Birmingham office. This took place over a number of months on top of her normal workload. Christine tackled each task with enthusiasm and her considerable efforts in preparation for the move and set up at the new office helped to ensure that the move went smoothly.

(Left) being presented with her annual award by Pat Elliot (Regional Director North) Nominated by: Suzanne Richards, Senior Property and Purchasing Manager.

Christine White Administrative Assistant, Birmingham

Eclipse Awards

The Eclipse Awards recognise individual achievement and are awarded on a monthly basis. The scheme has been in operation since November 2004, and is proving to be a popular and successful form of recognition. Each monthly winner receives a £300 bonus, and at the end of each year, the four winners judged to have made the most significant contribution during the year receive an additional £1,000 bonus. Annual Eclipse winners for 2006-07 and Eclipse winners were;



 \oplus





Staff | **57**

Paula Quirke

Rent Officer, New Barnet (Right) being presented with her annual award by Nigel Bravery (Regional Director South). Nominated by: Gethin Hughes, Customer Service Manager



Paula was nominated for receiving three compliments from external stakeholders in the space of one month. The comments came from tenants who were impressed by the way she had dealt with their cases. Such comments are relatively uncommon and therefore to receive three shows a particularly high level of customer service.

April 2006



Newcastle





May 2006



Celia Jackson Warrington



Helen Bashford Bromley

Cabrina Milford Welbeck Street, London



London

Roland Knell



Sheila Nicholson

Isabel Holdbrook Sarah Mills Welbeck Street, Southampton London



58 | The Rent Service Annual Report and Accounts

ili

Thet

 \oplus



Service Manager Nominated by: Gethin Hughes, Customer Bravery (Regional Director South). presented with her annual award by Nigel Rent Officer, New Barnet (Right) being Paula Quirke

particularly high level of customer service. comments are relatively uncommon and therefore to receive three shows a who were impressed by the way she had dealt with their cases. Such stakeholders in the space of one month. The comments came from tenants Paula was nominated for receiving three compliments from external

April 2006



notqmedtuo2 Sheila Nicholson Isabel Holdbrook Sarah Mills



ropnol Welbeck Street,



Newcastle

Warrington

Celia Jackson

 \rightarrow




Bromley Helen Bashford



rondon Welbeck Street,

Welbeck Street, Cabrina Milford



ropnol



3002 ənuՆ



Southampton spəəŋ



Gary Whitehead



reter

շուչ 2006

+

ropnol

Ann∋it∃ ⊾tinA



Welbeck Street,

October 2006



notqmsdivon Newcastle Sheila Nicholson Betty Bryson-Bassett

January 2007



Welbeck Street Doreen Haygreen

-



















Neil Smith

December 2006

Daniel Scotland

August 2006

Warrington



June 2006

Steve Joyce Southampton

Gary Whitehead Leeds

August 2006



Daniel Scotland Warrington

December 2006





Neil Smith Chichester

Paul Luk Preston

F

 $\overline{\bigoplus}$

July 2006

Ŧ



Amanda Webb Exeter



4

i ----

Anita Etienne Welbeck Street, London

October 2006



Newcastle



Sheila Nicholson Betty Bryson-Bassett Southampton

January 2007



Doreen Haygreen Welbeck Street

+

Staff | **59**

February 2007





Julie Trower Chichester

Steven Beresford Julie Gregory Warrington Bournemouth

March 2007





Elaine Darkes Birmingham

Angela McGrath Matthew Lear Southampton

Exeter

In addition, the following were also Eclipse Award winners:July 2006 - Philip Marshall, York, August 2006 - Paul Griffin, Birmingham, September 2006 -Sara Pederson, Luton, Chris Brand, Wimbledon, November 2006 – Anne Aubury, Norwich, Joanne Falconer, Birmingham, January 2007 – Keith Carter, Norwich, Alison Cottier, Workington.

 \oplus

February 2007



Warrington Steven Beresford Julie Gregory



Bournemouth



Chichester Julie Trower

March 2007

Birmingham

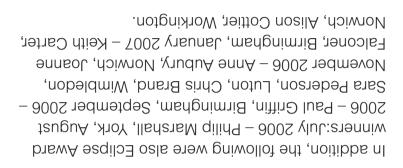
Elaine Darkes



reter Matthew Lear



Southampton Angela McGrath



• | | |

Sick Absence

financial year was 6.3 days (almost 21% below our target). Average sickness absence per member of staff during the 2006-07 working days per employee per year. This was a challenging target. In 2006-07 we aimed to reduce sickness absence to no more than 8

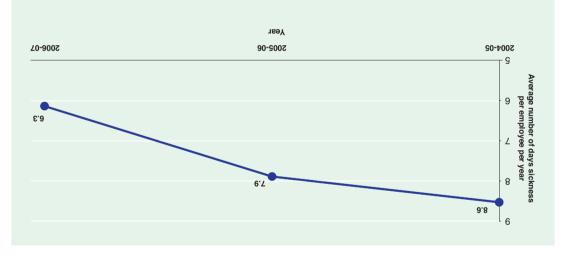


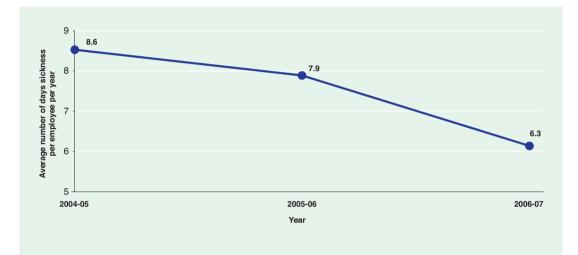
Figure 19: Reduction in Sickness Absence 2004-05 to 2006-07



....

Sick Absence

In 2006-07 we aimed to reduce sickness absence to no more than 8 working days per employee per year. This was a challenging target. Average sickness absence per member of staff during the 2006-07 financial year was 6.3 days (almost 21% below our target).



 $\overline{\bigoplus}$

Figure 19: Reduction in Sickness Absence 2004-05 to 2006-07



Staff | 61

We were able to achieve this excellent improvement in performance by taking a number of actions during the last year. As well as continuing with the Absence Control Group, where senior managers from all parts of the organisation meet with HR staff to discuss individual cases and to share best practice, we have also issued a DVD on improving attendance. This year we have also examined the number of occurrences of sickness absence, as this helps to identify staff who have a number of short term absences that might not have been identified if we were just reviewing the total days lost to sickness absence. We have also completed the process of reviewing our "Managing Attendance" policy and guidance. We have also continued to support our staff and managers' during periods of sickness absence to help facilitate a timely return to work.

A major factor in maintaining the Agency's success in the area of sickness absence continues to be the encouragement and support provided to managers in taking direct responsibility and action for their teams.

We have made further improvements to our information systems to deliver more timely and detailed information to managers and staff at all levels and in all parts of the organisation.

Welfare

During the year our Welfare team continued to provide support to all staff to assist with the management of work related or personal issues. We continue to provide an external counselling service which we encourage our staff to use when appropriate. In addition, the Welfare team have introduced and issued guidance on an in-house mediation service to deal with potential conflict situations.

The Welfare team were instrumental in setting up a number of Health Awareness Seminars which were held in offices across the country. The seminars concentrated on nutrition, cholesterol blood pressure and how this impacts on staff's general health and wellbeing.

In January 2007 a 6 week stop smoking programme was established in partnership with the Westminster Primary Care Trust to assist those staff wishing to quit smoking, following the introduction of a ban on smoking in the work place at the start of 2007.

62 | The Rent Service Annual Report and Accounts

the work place at the start of 2001. wishing to quit smoking, tollowing the introduction of a ban on smoking in partnership with the Westminster Primary Care Trust to assist those statt In January 2007 a 6 week stop smoking programme was established in

conflict situations. issned guidance on an in-house mediation service to deal with potential use when appropriate. In addition, the Welfare team have introduced and to provide an external counselling service which we encourage our staff to assist with the management of work related or personal issues. We continue During the year our Welfare team continued to provide support to all staff to

managers in taking direct responsibility and action for their teams. absence continues to be the encouragement and support provided to A major factor in maintaining the Agency's success in the area of sickness

absence to help tacilitate a timely return to work. continued to support our staff and managers' during periods of sickness reviewing our "Managing Attendance" policy and guidance. We have also total days lost to sickness absence. We have also completed the process of absences that might not have been identified if we were just reviewing the absence, as this helps to identify staff who have a number of short term year we have also examined the number of occurrences of sickness best practice, we have also issued a DVD on improving attendance. This organisation meet with HR staff to discuss individual cases and to share the Absence Control Group, where senior managers from all parts of the taking a number of actions during the last year. As well as continuing with We were able to achieve this excellent improvement in performance by

in all parts of the organisation. more timely and detailed information to managers and staff at all levels and We have made turther improvements to our intormation systems to deliver

Weltare

this impacts on statt's general health and wellbeing. seminars concentrated on nutrition, cholesterol blood pressure and how Awareness Seminars which were held in offices across the country. The The Weltare team were instrumental in setting up a number of Health

62 | The Rent Service Annual Report and Accounts

Diversity

employees of The Rent Service. of continued commitment to valuing and respecting all customers and overall aim was to maximise the business benefits through demonstration a comprehensive programme of diversity training for all our staff. The we continued our commitment to raising awareness of diversity through workforce both to the organisation and to our customers and, as planned, We recognise the value gained from a diverse and representative

strategy for The Rent Service for the period 2006 – 2009. diversity actions are taken forward. The final document outlines the diversity previously separate action plans into a single document to ensure that all These were published on 4 December 2006 and incorporate all the consultation were invested in the preparation of the Equality Schemes. Discrimination and Equality Acts, substantial preparations as well as In preparation for the introduction of General Duties under the Disability

diversity training to all staff. to build and update the Diversity Intranet site to support the roll out of to incorporate new legislation for age, disability and gender. We continued legislative changes. Other HR guidance and policies were also reviewed republished in November 2006, and updated with new information and The principal diversity policy "Different but Equal" was reviewed and

impact assessments were carried out during the year. out impact assessments on policy and procedural changes. A total of 21 We have issued guidance for Senior Managers to enable them to carry

JibuA yeq leup3

.80-7002 gninb commissioned. We will be taking forward any actions arising from the audit requirements to come into force in April 2007, an Equal Pay Audit was As part of our commitment to diversity and in anticipation of legal

Health and Safety

account for legislative changes. The policy and all annexes have been equality-proofed and updated to The review of our Health and Safety policy commenced in September 2006.

diversity training to all staff.

Equal Pay Audit

Health and Safety

account for legislative changes.

during 2007-08.

In preparation for the introduction of General Duties under the Disability Discrimination and Equality Acts, substantial preparations as well as consultation were invested in the preparation of the Equality Schemes. These were published on 4 December 2006 and incorporate all the previously separate action plans into a single document to ensure that all diversity actions are taken forward. The final document outlines the diversity strategy for The Rent Service for the period 2006 - 2009.

We recognise the value gained from a diverse and representative workforce both to the organisation and to our customers and, as planned, we continued our commitment to raising awareness of diversity through a comprehensive programme of diversity training for all our staff. The overall aim was to maximise the business benefits through demonstration of continued commitment to valuing and respecting all customers and employees of The Rent Service.

Diversity

 \oplus

The principal diversity policy "Different but Equal" was reviewed and republished in November 2006, and updated with new information and legislative changes. Other HR guidance and policies were also reviewed to incorporate new legislation for age, disability and gender. We continued to build and update the Diversity Intranet site to support the roll out of

We have issued guidance for Senior Managers to enable them to carry out impact assessments on policy and procedural changes. A total of 21 impact assessments were carried out during the year.

As part of our commitment to diversity and in anticipation of legal requirements to come into force in April 2007, an Equal Pay Audit was commissioned. We will be taking forward any actions arising from the audit

The review of our Health and Safety policy commenced in September 2006. The policy and all annexes have been equality-proofed and updated to

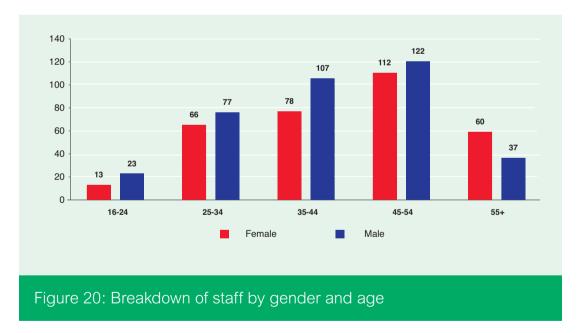
Staff

As part of the integration of the management of the diversity and health and safety functions staff have been encouraged to declare disabilities where reasonable adjustments were made to their working environment. During the year 14 additional staff have declared a disability, bringing our total disabled staff to 25.

Staffing Information

As part of our diversity strategy we continue to monitor and review our staffing statistics to ensure equality of opportunity for all. The Agency employed 695 people at the end of March 2007 of whom 366 were female (53%) and 329 (47%) were male. Of the total staff, 25 had declared a disability which is 3.6% of staff. This compares with 11 people or 1.5% of staff at the time last year. Of the 545 staff who have declared their ethnicity 83 (15%) come from an ethnic minority background.

The results of our monitoring by age, ethnicity and gender are shown in Figures 20 to 22.





The results of our monitoring by age, ethnicity and gender are shown in Figures 20 to 22.

As part of our diversity strategy we continue to monitor and review our statting statistics to ensure equality of opportunity for all. The Agency employed 695 people at the end of March 2007 of whom 366 were female (53%) and 329 (47%) were male. Of the total staff, 25 had declared a disability which is 3.6% of staff. This compares with 11 people or 1.5% of staff at the time last year. Of the 545 staff who have declared their ethnicity 83 (15%) come from an ethnic minority background.

As part of the integration of the management of the diversity and health and safety functions staff have been encouraged to declare disabilities where reasonable adjustments were made to their working environment. During the year 14 additional staff have declared a disability, bringing our total disabled staff to 25.

itei2

Staffing Information

64 | The Rent Service Annual Report and Accounts

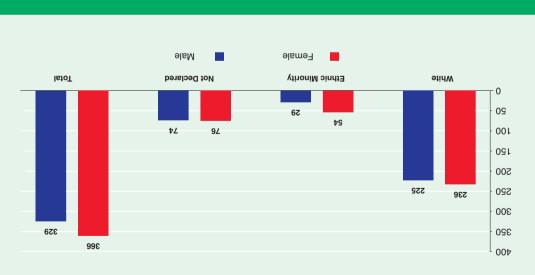


Figure 21: Breakdown of staff by gender and ethnicity

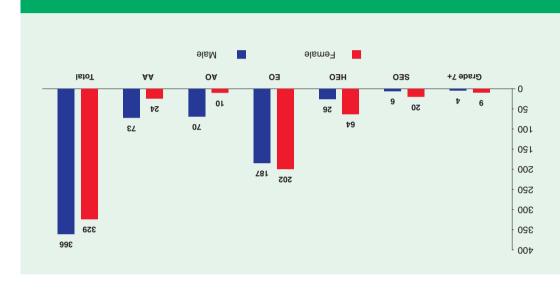
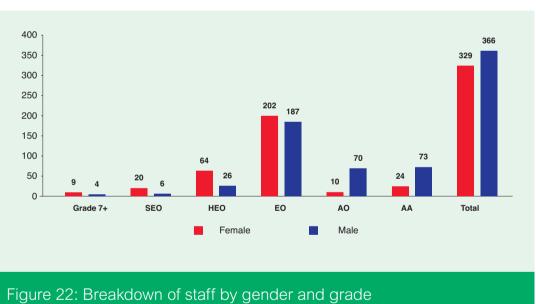


Figure 22: Breakdown of staff by gender and grade

attendees had declared themselves as disabled. background. 55% of attendees were female and 45% male. 3.6% of declared their ethnicity 16.5% of attendees were from an ethnic minority days in 2005-2006 to 2,410 during the reporting period. Where staff have period. The total number of learning days attended increased from 2,199 The Agency continued its commitment to learning during the reporting

> The Agency continued its commitment to learning during the reporting period. The total number of learning days attended increased from 2,199 days in 2005-2006 to 2,410 during the reporting period. Where staff have declared their ethnicity 16.5% of attendees were from an ethnic minority background. 55% of attendees were female and 45% male. 3.6% of attendees had declared themselves as disabled.



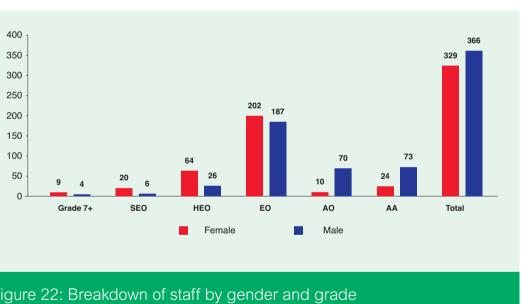
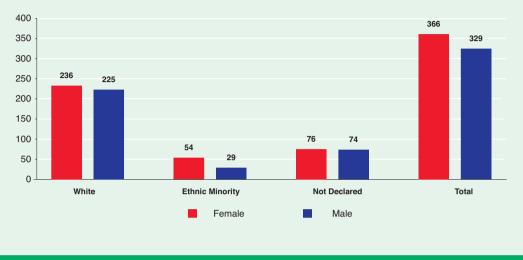


Figure 21: Breakdown of staff by gender and ethnicity



——

 \oplus

Staff | 65

58 staff were appointed to new positions during 2006-2007, including those selected on level transfer and promotion. Of these 34 were male and 24 were female. Of the 58 staff appointed 26 declared their ethnicity and 9 (35%) came from an ethnic minority background. 5 (9%) appointees have declared themselves as disabled.

Trade Unions

We have consulted and negotiated with our joint trade unions on a variety of significant issues during the year, including;

- terms and conditions for remote working
- 2006 salary award
- removal of the contractual retirement age; and
- Local Government Pension Scheme: compensation regulations

We also continue to consult on key matters of organisational change, which will become an increasingly important subject for all our staff during the coming year.

In addition, the trade unions contributed to Agency decision making at the highest level via their attendance at the Senior Management Board, and will continue to be invited to participate in major projects.

Staff Conference

In December 2006, the Agency held its staff conference at the London Novotel Hotel in Hammersmith. The Staff conference is a vital medium used to cascade the latest information available on legislative and policy changes, progress on Parliamentary Bills as well as structural and organisational changes. It provides an opportunity for staff to meet on a one to one basis and share ideas, information and best practice.

More than 480 staff attended the conference which was held over two days. The theme of the conference was "Change", as we prepared both the organisation and staff for the changes deriving from the introduction of the LHA, BRMA and the transfer to the Valuation Office Agency in April 2009.

 \oplus

LHA, BRMA and the transfer to the Valuation Office Agency in April 2009. organisation and staff for the changes deriving from the introduction of the days. The theme of the conference was "Change", as we prepared both the More than 480 staff attended the conterence which was held over two

one to one basis and share ideas, information and best practice. organisational changes. It provides an opportunity for staff to meet on a changes, progress on Parliamentary Bills as well as structural and used to cascade the latest information available on legislative and policy Novotel Hotel in Hammersmith. The Statt conterence is a vital medium In December 2006, the Agency held its staff conference at the London

continue to be invited to participate in major projects. highest level via their attendance at the Senior Management Board, and will In addition, the trade unions contributed to Agency decision making at the

cowing year. will become an increasingly important subject for all our staff during the We also continue to consult on key matters of organisational change, which

significant issues during the year, including; We have consulted and negotiated with our joint trade unions on a variety of


declared themselves as disabled. (35%) came from an ethnic minority background. 5 (9%) appointees have 9 were temale. Of the 58 staft appointed 26 declared their ethnicity and selected on level transfer and promotion. Of these 34 were male and 24 58 staff were appointed to new positions during 2006-2007, including those

TTBJ2

SnoinU absT

- terms and conditions for remote working
- 2006 salary award
- removal of the contractual retirement age; and
- Local Government Pension Scheme: compensation regulations

Staff Conference



year period. expect the Agency's workload to reduce by as much as 10% over a two LHA and BRMA's and the impact this will have upon the Agency as we The participative workshops were centred around the introduction of the



Rimington. City Council Benefit Services and our inspirational speaker, Dame Stella Executive of the Valuation Office Agency, Steve Carey Head of Leeds expert on organisational change management, Andrew Hudson Chief some excellent external guests such as Professor Ivan Robertson, an We secured excellent speakers for the event from within DWP, as well as

Work Life Balance

which help to promote a healthy work/life balance. This year we have continued to develop and promote policies and activities



The participative workshops were centred around the introduction of the LHA and BRMA's and the impact this will have upon the Agency as we expect the Agency's workload to reduce by as much as 70% over a two year period.



We secured excellent speakers for the event from within DWP, as well as some excellent external guests such as Professor Ivan Robertson, an expert on organisational change management, Andrew Hudson Chief Executive of the Valuation Office Agency, Steve Carey Head of Leeds City Council Benefit Services and our inspirational speaker, Dame Stella Rimington.

Work Life Balance

This year we have continued to develop and promote policies and activities which help to promote a healthy work/life balance.

—

 \oplus

Staff | 67

The Rent Service Sports and Recreational Trust (TRSSRT)

TRSSRT has continued to built on its success and popularity amongst staff during the year through the introduction of new activities as well as continuing with established favourites. Dedicated space provided on the intranet site has assisted in raising awareness of events, as well as publishing the results of both team and individual successes.

Much credit is due to the committee and their support team, who are a dedicated, valued, enthusiastic and committed team of volunteers, all of who give much of their time to encourage staff participation to promote a healthier work life balance.

Being a national organisation operating across England, TRSSRT events and social activities have assisted with bringing together work colleagues who would otherwise not necessarily meet on a day to day basis. Putting a face to a name is proving to ensure communications between offices is effective, particularly as the organisation is preparing for much change. Communication and team work have also been enhanced through the support that TRSSRT gives to individuals and teams competing in Civil Service wide national events which during 2006-07 included, volleyball, pool, rounders and squash.

The following are some of the activities TRSSRT organised during 2006-07:



Much credit is due to the committee and their support team, who are a publishing the results of both team and individual successes. the intranet site has assisted in raising awareness of events, as well as as continuing with established tavourites. Dedicated space provided on staff during the year through the introduction of new activities as well IRSSRI has continued to built on its success and popularity amongst

healthier work life balance. who give much of their time to encourage staff participation to promote a dedicated, valued, enthusiastic and committed team of volunteers, all of

bool, rounders and squash. Service wide national events which during 2006-07 included, volleyball, support that IRSSRI gives to individuals and teams competing in Civil Communication and team work have also been enhanced through the effective, particularly as the organisation is preparing for much change. a face to a name is proving to ensure communications between offices is who would otherwise not necessarily meet on a day to day basis. Putting and social activities have assisted with bringing together work colleagues Being a national organisation operating across England, TRSSRT events



The Rent Service Sports and Recreational Trust (TRSSRT)

The following are some of the activities TRSSRT organised during 2006-07:

68 | The Rent Service Annual Report and Accounts

• Indoor Putting Challenge

Photography competitions

Jenpin Bowling Championships

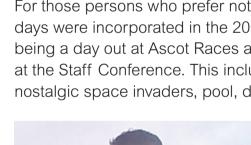
• Five aside Football Championships

Volleyball Tournaments

· Monthly Quiz

Nyopns .

Ilsdf9N •





- Indoor Putting Challenge

- Volleyball Tournaments

• Monthly Quiz


Photography competitions

• Tenpin Bowling Championships



Netball

Sudoku



nostalgic space invaders, pool, darts and table tootball competitions.

at the Statt Conterence. This included a large dance mat, grant connect 4, being a day out at Ascot Races and the evening entertainment provided days were incorporated in the 2006-07 programme, the most successful For those persons who prefer not to participate in sporting activities, social

securing free entry to National Trust properties via a card loan scheme. from selected companies such as Virgin and Holmes Place, as well as In addition to the above, the Trust successfully achieved members' discounts

——

 \oplus

• Five aside Football Championships

For those persons who prefer not to participate in sporting activities, social days were incorporated in the 2006-07 programme, the most successful being a day out at Ascot Races and the evening entertainment provided at the Staff Conference. This included a large dance mat, giant connect 4, nostalgic space invaders, pool, darts and table football competitions.



In addition to the above, the Trust successfully achieved members' discounts from selected companies such as Virgin and Holmes Place, as well as securing free entry to National Trust properties via a card loan scheme.


Staff | 69

 \oplus

 $\overline{+}$

4

4. Forward Look



- - [|]



4. Forward Look

i -

Foward look

The coming year presents a challenging period for the Agency and its staff requiring strong leadership and focus. The passage of the Welfare Reform Act 2007, the advent of the LHA's and the announcement that the Agency's residual services will transfer to the Valuation Office Agency (VOA) on the 1 April 2009 has confirmed our future direction.



The impact on The Rent Service is unchanged from previous reports in that, by the time LHA's are fully introduced our workload is expected to have reduced to around a guarter of the current level. The pace at which this happens will depend upon the rate at which existing Housing Benefit claimants move onto the new LHA.

The key priorities for The Rent Service in the coming year are:

- to continue to deliver high quality services to all our customers and to achieve our key performance targets
- to continue to implement our efficiency programme and achieve key stretching in-year targets
- to work in partnership with our parent Department and Local Authority Stakeholders to successfully implement the new LHA and BRMA policy
- to work in partnership with our parent Department and the VOA to effect a smooth transition of The Rent Service residual functions to the VOA by 1 April 2009
- to restructure the Agency to ensure that we have the necessary skills and capacity to effectively maintain service delivery whilst managing substantial change
- to work in partnership with our staff and their representatives ensuring that they have the necessary skills to meet the challenges ahead and are fully consulted on our future direction

The key priorities for the Rent Service in the coming year are:

Claimants move onto the new LHA. this happens will depend upon the rate at which existing Housing Benefit have reduced to around a quarter of the current level. The pace at which that, by the time LHA's are fully introduced our workload is expected to The impact on The Rent Service is unchanged from previous reports in



Foward look

tuture direction. the 1 April 2009 has confirmed our Valuation Office Agency (VOA) on residual services will transfer to the announcement that the Agency's the advent of the LHA's and the of the Welfare Reform Act 2007, leadership and tocus. The passage and its staff requiring strong challenging period for the Agency The coming year presents a

- schieve our key performance targets • to continue to deliver high quality services to all our customers and to
- stretching in-year targets to continue to implement our efficiency programme and achieve key
- Stakeholders to successfully implement the new LHA and BRMA policy • to work in partnership with our parent Department and Local Authority
- 600S lingA f a smooth transition of The Kent Service residual functions to the VOA by • to work in partnership with our parent Department and the VOA to effect
- substantial change and capacity to effectively maintain service delivery whilst managing to restructure the Agency to ensure that we have the necessary skills
- tully consulted on our tuture direction that they have the necessary skills to meet the challenges ahead and are • to work in partnership with our staff and their representatives ensuring

72 The Rent Service Annual Report and Accounts

Foward look

To achieve this in 2007-08 we plan to:

Early Release Fund. AWD and more merced funding of the DWP and to spend approximately £36m, which includes capital investment of Employ an average of 665 staff to deliver our services and we plan

Rent Service. stakeholders to make 2007-08 another successful year for The effectively to all involved and I look forward to working with staff and Finally, I am committed to ensuring that change is communicated

Rehear hole.

Chief Executive Patrick Boyle

Patricen Byle.

Patrick Boyle Chief Executive

Finally, I am committed to ensuring that change is communicated effectively to all involved and I look forward to working with staff and stakeholders to make 2007-08 another successful year for The Rent Service.

Early Release Fund.

To achieve this in 2007-08 we plan to:

Employ an average of 665 staff to deliver our services and we plan to spend approximately £36m, which includes capital investment of approximately **£0.673m** and ring fenced funding of **£3.4m** from the DWP

Foward look

Forward Look 73

 \oplus

Forward Look | 73

 \oplus

 \oplus

 \oplus



5. Financial Summary (audited)

—--



5. Financial Summary (audited)

Accounts Direction

These financial statements have been prepared in accordance with a direction issued by HM Treasury in accordance with Section 7(2) of the Government Resources and Accounts Act 2000.

Summary

The accounts for the 12 months ended 31 March 2007 have been prepared in accordance with the Financial Reporting Manual (FReM) issued by HM Treasury.

During the 12 months, the Agency was wholly funded by the Department for Work and Pensions (DWP) through Request For Resource 2 Line F (RfR2F). The total funding received during the period was £37.9 million (2005-06 £33.6 million).

Net operating costs for the financial year were £35.8 million (2005-06 £36.5 million). Taxpayers' equity amounted to liabilities of £4.1 million as at 31 March 2007 (2006 liabilities of £9.8 million).

Fixed Assets

The total net book value of the Agency's fixed assets at 31 March 2007 was £3.5 million (31 March 2006 £4.3 million). The movements in fixed assets for the year are set out in notes 6 and 7 to the financial statements. There were no costs incurred on Research and Development during the 12 months ended 31 March 2007.

Pension Liabilities

For the purposes of Financial Reporting Standard 17, pension scheme liabilities of £4.2 million (2005-06 £8.9 million) have been recognised in the balance sheet. An actuarial gain of £3.7 million (2005-06 £0.7 million) is shown in the Statement of Recognised Gains and Losses.

Events since the end of the financial year

There are no events that have happened since the end of the financial year to materially affect the contents of these financial statements.

to materially affect the contents of these financial statements. There are no events that have happened since the end of the financial year

shown in the Statement of Recognised Gains and Losses. balance sheet. An actuarial gain of £3.7 million (2005-06 for million) is iliabilities of £4.2 million (2005-06 £8.9 million) have been recognised in the For the purposes of Financial Reporting Standard 17, pension scheme

ended 31 March 2007. no costs incurred on Research and Development during the 12 months the year are set out in notes 6 and 7 to the financial statements. There were tor stasse baxif ni stnamevom adT. (noillim 2.43 assets for noillim 2.53) noillim 2.53 The total net book value of the Agency's fixed assets at 31 March 2007 was

.(noillim 8.553 The total funding received during the period was £37.9 million (2005-06 Work and Pensions (DWP) through Request For Resource 2 Line F (RfR2F). During the 12 months, the Agency was wholly funded by the Department for

. M Treasury. in accordance with the Financial Reporting Manual (FReM) issued by The accounts for the 12 months ended 31 March 2007 have been prepared

Accounts Direction

Government Resources and Accounts Act 2000. direction issued by HM Treasury in accordance with Section 7(2) of the These financial statements have been prepared in accordance with a

Summary

at 31 March 2007 (2006 liabilities of £9.8 million). se noillim 1.42 to seitilideil of befunome viupe 'sneveques'. (noillim 2.863 Net operating costs for the financial year were £35.8 million (2005-06

stessA bexi[¬]

Pension Liabilities

Events since the end of the financial year

ແກອວແດວ ຍູກ່າວຍັ

excess of that need. other than required for the service of the specified year or retained in and Accounts Act 2000, no money may be drawn from the Fund by DWP DWP of which The Rent Service is part. Under the Government Resources approved annually by Parliament, to meet the Net Cash Requirement of UK Consolidated Fund. Such drawings will be from grants of Supply falling due in future years which are to be financed by drawings from the 24.1 million (2005-06 £9.8 million). This reflects the inclusion of liabilities The balance sheet at 31 March 2007 shows negative Taxpayers Equity of

the going concern basis for the preparation of these financial statements. be forthcoming. It has accordingly been considered appropriate to adopt been given and there is no reason to believe that tuture approvals will not by Parliament. Such approval for amounts required for 2007-08 has already DWP and the application of future income, both to be approved annually Service's liabilities is accordingly to be met by future grants of Supply to In common with government departments, the future financing of The Rent

Auditors

for the Agency is provided by Deloitte through a contractual agreement. auditors received no tees for non-audit services. An internal audit service the Income and Expenditure Account was £46,000 (2005-06 £45,000). The certificate and report appear on pages 95 to 97. The audit fee charged in General under the Government Resources and Accounts Act 2000. His The accounts of the Agency are audited by the Comptroller and Auditor

The Accounting Officer confirms:

- there is no relevant audit information of which the auditors are unaware; and
- are aware of that information. of any relevant audit information and to establish that the entity's auditors be has taken all the steps he ought to have taken to make himself aware

The Accounting Officer confirms: • there is no relevant audit information of which the auditors are unaware; and

Auditors

are aware of that information.

The accounts of the Agency are audited by the Comptroller and Auditor General under the Government Resources and Accounts Act 2000. His certificate and report appear on pages 95 to 97. The audit fee charged in the Income and Expenditure Account was £46,000 (2005-06 £45,000). The auditors received no fees for non-audit services. An internal audit service for the Agency is provided by Deloitte through a contractual agreement.

In common with government departments, the future financing of The Rent Service's liabilities is accordingly to be met by future grants of Supply to DWP and the application of future income, both to be approved annually by Parliament. Such approval for amounts required for 2007-08 has already been given and there is no reason to believe that future approvals will not be forthcoming. It has accordingly been considered appropriate to adopt the going concern basis for the preparation of these financial statements.

The balance sheet at 31 March 2007 shows negative Taxpayers Equity of £4.1 million (2005-06 £9.8 million). This reflects the inclusion of liabilities falling due in future years which are to be financed by drawings from the UK Consolidated Fund. Such drawings will be from grants of Supply approved annually by Parliament, to meet the Net Cash Requirement of DWP of which The Rent Service is part. Under the Government Resources and Accounts Act 2000, no money may be drawn from the Fund by DWP other than required for the service of the specified year or retained in excess of that need.

Going Concern

 \oplus

• he has taken all the steps he ought to have taken to make himself aware of any relevant audit information and to establish that the entity's auditors

 \oplus

+

ili

. .



Remuneration Report



Remuneration Report



 \oplus

Remuneration Policy

The Agency's remuneration policy, including rewards and recognition schemes, is determined by the Remuneration Committee.

In reaching its recommendations, the Remuneration Committee has responsibility for ensuring the following:

- that all awards given are within the approved financial allocations, and within the pay remit granted by HM Treasury; and
- that all schemes, policies and awards adopted by the Agency are within the guidelines issued from time to time by HM Treasury and the Cabinet Office, in particular, those relating to diversity and equal pay.

Members of the Remuneration Committee during 2006-07 were:

Norman Foster (from 26/02/07)	Chief Executive	.WeView.
Charlotte Copeland (to 25/02/07)	Chief Executive	
Joanne Lang	Finance Director	L
Neil Prosser	Human Resources Director	

The Remuneration Committee met eleven times during the period under review.

Assessment of senior managers / directors

The remuneration of senior managers and directors is determined by The Rent Service's performance related remuneration scheme. Each year the performance of all staff is assessed by their line managers. Where a member of staff, including senior managers and directors receive an "outstanding" performance rating in their Annual Review, they will be recommended for a one off bonus payment in addition to the basic annual pay increase. The outstanding rating applies to staff who have exceeded their performance objectives and produced a consistently high standard, which is above the standard you might normally expect at their grade. It is the role of the Remuneration Committee to ratify the outstanding performance and bonus payment.

.inamyeq sunod bne. the role of the Remuneration Committee to ratify the outstanding performance which is above the standard you might normally expect at their grade. It is their performance objectives and produced a consistently high standard, pay increase. The outstanding rating applies to staft who have exceeded recommended for a one off bonus payment in addition to the basic annual "outstanding" performance rating in their Annual Review, they will be a member of staff, including senior managers and directors receive an the performance of all staff is assessed by their line managers. Where The Rent Service's performance related remuneration scheme. Each year The remuneration of senior managers and directors is determined by

The Remuneration Committee met eleven times during the period under re

Members of the Remuneration Committee during 2006-07 were:

responsibility for ensuring the following: In reaching its recommendations, the Remuneration Committee has

schemes, is determined by the Remuneration Committee. The Agency's remuneration policy, including rewards and recognition

 \oplus

Remuneration Report

Remuneration Policy

- within the pay remit granted by HM Treasury; and • that all awards given are within the approved tinancial allocations, and
- Office, in particular, those relating to diversity and equal pay. the guidelines issued from time to time by HM Treasury and the Cabinet that all schemes, policies and awards adopted by the Agency are within
- Human Resources Director Neil Prosser Dued Lang Finance Director Chief Executive Charlotte Copeland (to 25/02/07) Norman Foster (from 26/02/07) Chiet Executive

Assessment of senior managers / directors

Service Contracts

Patrick Boyle took up the permanent post of Chiet Executive. basis, pending a permanent recruitment exercise. On Monday 4 June 2001, Office. Norman Foster replaced her as Chief Executive on a temporary 26 February 2007, Charlotte Copeland was on secondment to the Home may terminate the contract by giving three months notice. With effect from with the Civil Service Management Code. DWP or the Chief Executive determined by the Senior Civil Service section at DWP in accordance The Chiet Executive is on a permanent contract with remuneration

terminated by the Agency or director by giving three months notice. The Agency's directors are on open-ended contracts that may be

past senior employees in respect of early termination. During the period under review, there were no significant awards made to receiving compensation as set out in their respective pension schemes. Early termination, other than for misconduct, would result in the individual

Shown below. Details of the salary and pension entitlements of senior employees are

Salary and pension entitlements of Senior Employees (audited)

within the following bands: The following number of senior employees received remuneration falling

2005-06 No.	2006-07	
5	ε	666,623 – 000,053
3	5	666,633 – 000,033
ŀ	L	666,683 – 000,083

	2006-07 No.	2005-06 No.
£50,000 – £59,999	3	2
£60,000 – £69,999	2	3
£80,000 – £89,999	1	1

Salary and pension entitlements of Senior Employees (audited)

shown below.

within the following bands:

Early termination, other than for misconduct, would result in the individual receiving compensation as set out in their respective pension schemes. During the period under review, there were no significant awards made to past senior employees in respect of early termination.

The Agency's directors are on open-ended contracts that may be terminated by the Agency or director by giving three months notice.

The Chief Executive is on a permanent contract with remuneration determined by the Senior Civil Service section at DWP in accordance with the Civil Service Management Code. DWP or the Chief Executive may terminate the contract by giving three months notice. With effect from 26 February 2007, Charlotte Copeland was on secondment to the Home Office. Norman Foster replaced her as Chief Executive on a temporary basis, pending a permanent recruitment exercise. On Monday 4 June 2007, Patrick Boyle took up the permanent post of Chief Executive.

Service Contracts

 \oplus

Details of the salary and pension entitlements of senior employees are

The following number of senior employees received remuneration falling

	Salary	Benefits in Kind (to the	Salary	Benefits in Kind (to the	Total Accrued pension	Real Increase in pension and	CETV at 31/03/06	CETV at 31/03/07	Real increase in CETV after
		nearest £100)		nearest £100)	at 60 (*65) and related lump sum	lump sum at age 60(*65)			adjustment for inflation and changes in market investment factors
	2006-07 £'000	2006-07 £	2005-06 £'000	2005-06 £	2006-07 £'000	2006-07 £'000	2005-06 £'000	2006-07 £'000	2006-07 £'000
Chief Executive Charlotte Copeland (to 25/02/07)	80-85	I	85-90	I	25-30 plus 75-80 lump sum	0-2.5 plus 0-2.5 lump sum	409	420	ഗ
Chief Executive (from 26/02/07) Norman Foster	65-70	100	65-70	200	25-30 plus 85-90 lump sum*	(0-2.5) plus (0-2.5) lump sum*	521	538	(12)
Finance Director Joanne Lang	65-70	I	60-65	I	15-20 plus 45-50 lump sum	0-2.5 plus 2.5-5 lump sum	194	210	15
Human Resources Director Neil Prosser	55-60	I	60-65	Ι	0-5 plus 10-15 lump sum	0-2.5 plus 0-2.5 lump sum	66	79	11
Operations Director Rebecca Lawrence (to 02/05/05)	N/A	I	5-10	200	N/A	N/A	145	N/A	N/A
Regional Director Nigel Bravery	50-55	I	50-55	200	15-20 plus 55-60 lump sum*	0-2.5 plus 0-2.5 lump sum*	306	332	ω
Head of Financial Services Mark Brookfield	50-55	1	50-55	1	10-15 plus 40-45 lump sum	0-2.5 plus 0-2.5 lump sum	184	193	7
Regional Director Pat Elliot	45-50	I	45-50	I	20-25 plus 65-70 lump sum*	0-2.5 plus 0-2.5 lump sum*	389	416	ОЛ
Head of Property and Purchasing William Goldfinch	45-50	1	40-45	300	20-25 plus 55-60 lump sum	0-2.5 plus 2.5-5 lump sum	368	409	28
Head of IT Dino Joseph	45-50	I	40-45	1	0-5 plus N/A lump sum	0-2.5 plus N/A lump sum	15	25	0
Head of HR Operations and Learning Pauline Moore	40-45	I	40-45	1	5-10 plus 20-25 lump sum	0-2.5 plus 2.5-5 lump sum	84	68	ω
Head of Communications Jim O'Donnell	40-45	1	35-40	I	10-15 plus 40-45 lump sum	0-2.5 plus 5-7.5 lump sum	177	206	27
Business Development Director John Swinnerton (from 26/02/07)	40-45**	Ι	N/A	N/A	15-20 plus 55-60 lump sum*	0-2.5 plus 0-2.5 lump sum*	N/A	279	თ

The retirement age for employees in the Principal Civil Service Pensi Pension in the Local Government Pension Scheme is 65*. on Scheme (PCSPS) is 60. ** Full year salary. The retirement age for employees

Remuneration Report

 \oplus

The salary and pension entitlements of the most senior managers of the Agency were as follows:

 \oplus

	Salary	Benefits in Kind (to the nearest £100)	Salary	Benefits in Kind (to the nearest £100)	Total Accrued pension at 60 (*65) and related lump sum	Real Increase in pension and lump sum at age 60(*65)	CETV at 31/03/06	CETV at 31/03/07	Real increase in CETV after adjustment for inflation and changes in market investment factors
	2006-07 £'000	2006-07 £	2005-06 £'000	2005-06 £	2006-07 £'000	2006-07 £'000	2005-06 £'000	2006-07 £'000	2006-07 £'000
Chief Executive Charlotte Copeland (to 25/02/07)	80-85	I	85-90	I	25-30 plus 75-80 lump sum	0-2.5 plus 0-2.5 lump sum	409	420	Ð
Chief Executive (from 26/02/07) Norman Foster	65-70	100	65-70	200	25-30 plus 85-90 lump sum*	(0-2.5) plus (0-2.5) lump sum*	521	538	(12)
Finance Director Joanne Lang	65-70	I	60-65	I	15-20 plus 45-50 lump sum	0-2.5 plus 2.5-5 lump sum	194	210	15
Human Resources Director Neil Prosser	55-60	I	60-65	I	0-5 plus 10-15 lump sum	0-2.5 plus 0-2.5 lump sum	66	62	÷
Operations Director Rebecca Lawrence (to 02/05/05)	N/A	I	5-10	200	N/A	N/A	145	N/A	N/A
Regional Director Nigel Bravery	50-55	I	50-55	200	15-20 plus 55-60 lump sum*	0-2.5 plus 0-2.5 lump sum*	306	332	ω
Head of Financial Services Mark Brookfield	50-55	I	50-55	I	10-15 plus 40-45 lump sum	0-2.5 plus 0-2.5 lump sum	184	193	2
Regional Director Pat Elliot	45-50	I	45-50	I	20-25 plus 65-70 lump sum*	0-2.5 plus 0-2.5 lump sum*	389	416	ى ا
Head of Property and Purchasing William Goldfinch	45-50	I	40-45	300	20-25 plus 55-60 lump sum	0-2.5 plus 2.5-5 lump sum	368	409	28
Head of IT Dino Joseph	45-50	I	40-45	I	0-5 plus N/A lump sum	0-2.5 plus N/A lump sum	15	25	0
Head of HR Operations and Learning Pauline Moore	40-45	I	40-45	1	5-10 plus 20-25 lump sum	0-2.5 plus 2.5-5 lump sum	84	68	ω
Head of Communications Jim O'Donnell	40-45	I	35-40	I	10-15 plus 40-45 lump sum	0-2.5 plus 5-7.5 lump sum	177	206	27
Business Development Director John Swinnerton (from 26/02/07)	40-45**	I	N/A	N/A	15-20 plus 55-60 lump sum*	0-2.5 plus 0-2.5 lump sum*	N/A	279	Q

The retirement age for employees in the Local Government Pension Scheme is 65*. The retirement age for employees in the Principal Civil Service Pension Scheme (PCSPS) is 60. ** Full year salary.

82 | The Rent Service Annual Report and Accounts

S2 | The Rent Service Annual Report and Accounts

 \oplus

 \oplus

Remuneration Report

to UK taxation. retention allowances; and any other allowance to the extent that it is subject reserved rights to London weighting or London allowances; recruitment and Salary' includes gross salary; performance pay or bonuses; overtime;

this relates to the provision of a season ticket loan (Norman Foster). Agency and treated by the Inland Revenue as a taxable emolument. In 2006-07 The monetary value of benefits in kind covers any benefits provided by the

Principal Civil Service Pension Scheme (audited)

<u>pensions.gov.uk</u>). accounts of the Cabinet Office: Civil Superannation (www.civilservicethe scheme as at 31 March 2003. You can find details in the resource its share of the underlying assets and liabilities. The scheme actuary valued employer defined benefit scheme but The Rent Service is unable to identify The Principal Civil Service Pension Scheme (PCSPS) is an unfunded multi-

existing pensioners. when the member retires, and not the benefits paid during this period to set to meet the cost of the benefits accruing during 2006-07 to be paid will be revised but the rates will remain the same. The contribution rates are four years following a full scheme valuation. From 2007-08, the salary bands salary bands. The scheme's Actuary reviews employer contributions every per cent (2005-06: 16.2 to 24.6 per cent) of pensionable pay, based on PCSPS (2005-06 £932,081) at one of four rates in the range 17.1 to 25.5 For 2006-07, employers' contributions of £1,102,795 were payable to the

£341 (2005-06 £0), 0.8 per cent of pensionable pay were payable to the to 3 per cent of pensionable pay. In addition, employer contributions of beusiousple pay. Employers also match employee contributions up contributions are age-related and range from 3 to 12.5 per cent of ot a panel of three appointed stakeholder pension providers. Employer Employers' contributions of £3,106 (2005-06 £0) were paid to one or more pension account, a stakeholder pension with an employer contribution. Employees joining after 1 October 2002 can opt to open a partnership

> Employees joining after 1 October 2002 can opt to open a partnership pension account, a stakeholder pension with an employer contribution. Employers' contributions of £3,106 (2005-06 £0) were paid to one or more of a panel of three appointed stakeholder pension providers. Employer contributions are age-related and range from 3 to 12.5 per cent of pensionable pay. Employers also match employee contributions up to 3 per cent of pensionable pay. In addition, employer contributions of £341 (2005-06 £0), 0.8 per cent of pensionable pay were payable to the

For 2006-07, employers' contributions of £1,102,795 were payable to the PCSPS (2005-06 £932,081) at one of four rates in the range 17.1 to 25.5 per cent (2005-06: 16.2 to 24.6 per cent) of pensionable pay, based on salary bands. The scheme's Actuary reviews employer contributions every four years following a full scheme valuation. From 2007-08, the salary bands will be revised but the rates will remain the same. The contribution rates are set to meet the cost of the benefits accruing during 2006-07 to be paid when the member retires, and not the benefits paid during this period to existing pensioners.

The Principal Civil Service Pension Scheme (PCSPS) is an unfunded multiemployer defined benefit scheme but The Rent Service is unable to identify its share of the underlying assets and liabilities. The scheme actuary valued the scheme as at 31 March 2003. You can find details in the resource accounts of the Cabinet Office: Civil Superannuation (www.civilservicepensions.gov.uk).

Principal Civil Service Pension Scheme (audited)

The monetary value of benefits in kind covers any benefits provided by the Agency and treated by the Inland Revenue as a taxable emolument. In 2006-07 this relates to the provision of a season ticket loan (Norman Foster).

'Salary' includes gross salary; performance pay or bonuses; overtime; reserved rights to London weighting or London allowances; recruitment and retention allowances; and any other allowance to the extent that it is subject to UK taxation.

Remuneration Report

Remuneration Report | 83

 \oplus

PCSPS to cover the cost of the future provision of lump sum benefits on death in service and ill health retirement of these employees. Contributions due to the partnership pension providers at the balance sheet date were $\pounds 0$. Contributions prepaid at that date were $\pounds 0$.

Local Government Pension Scheme (audited)

Details of the Local Government Pension Scheme is shown in the Statement of accounting policies at 1(f).

The Cash Equivalent Transfer Value (CETV)

Columns 7 & 8 of the table shown on page 82, shows the member's Cash Equivalent Transfer Value (CETV) accrued at the beginning and the end of the reporting period. Column 9 reflects the increase in CETV effectively funded by the employer. It takes account of the increase in accrued pension due to inflation, contributions paid by the employee (including the value of any benefits transferred from another pension scheme or arrangement) and uses common market valuation factors for the start and end of the period.

A CETV is the actuarially assessed capitalised value of the pension scheme benefits accrued by a member at a particular point in time. The benefits valued are the member's accrued benefits and any contingent spouse's pension payable from the scheme. A CETV is a payment made by a pension scheme or arrangement to secure pension benefits in another pension scheme or arrangement when the member leaves a scheme and chooses to transfer the benefits accrued in their former scheme. The pension figures shown relate to the benefits that the individual has accrued as a consequence of their total membership of the pension scheme, not just their service in a senior capacity to which disclosure applies. The CETV figures, and from 2003-04 the other pension details, include the value of any pension benefit in another scheme or arrangement which the individual has transferred to the CSP arrangements and for which the Cabinet Office's Civil Superannuation Vote has received a transfer payment commensurate to the additional pension liabilities being assumed. They also include any additional pension benefit accrued to the member as a result of their purchasing additional

benefit accrued to the member as a result of their purchasing additional pension liabilities being assumed. They also include any additional pension Vote has received a transfer payment commensurate to the additional CSP arrangements and for which the Cabinet Office's Civil Superannation in another scheme or arrangement which the individual has transferred to the 2003-04 the other pension details, include the value of any pension benefit a senior capacity to which disclosure applies. The CETV figures, and from of their total membership of the pension scheme, not just their service in shown relate to the benefits that the individual has accrued as a consequence to transfer the benefits accrued in their former scheme. The pension figures scheme or arrangement when the member leaves a scheme and chooses scheme or arrangement to secure pension benefits in another pension pension payable from the scheme. A CETV is a payment made by a pension valued are the member's accrued benefits and any contingent spouse's benefits accrued by a member at a particular point in time. The benefits A CETV is the actuarially assessed capitalised value of the pension scheme

Columns 7 & 8 of the table shown on page 82, shows the member's Cash Equivalent Transfer Value (CETV) accrued at the beginning and the end of the reporting period. Column 9 reflects the increase in CETV effectively due to inflation, contributions paid by the employee (including the value of any benefits transferred from another pension scheme or arrangement) and uses common market valuation factors for the start and end of the period.

Details of the Local Government Pension Scheme is shown in the Statement of accounting policies at 1(f).

PCSPS to cover the cost of the future provision of lump sum benefits on death in service and ill health retirement of these employees. Contributions due to the partnership pension providers at the balance sheet date were £0.

 \oplus

JoqaA noitsianmaA

Local Government Pension Scheme (audited)

The Cash Equivalent Transfer Value (CETV)

years of pension service in the scheme at their own cost. CETVs are calculated within the guidelines and framework prescribed by the Institute and Faculty of Actuaries.

Beharn hg le .

Patrick Boyle Dated: 15 June 2007 Patrick Boyle Accounting Officer Dated: 15 June 2007

Patricen Byle.

years of pension service in the scheme at their own cost. CETVs are calculated within the guidelines and framework prescribed by the Institute and Faculty of Actuaries.

Remuneratic

Remuneration Report | 85

 \oplus

 \oplus

n Report


Remuneration Report | 85

 \oplus

+

ili

. .



Financial Statements



Financial Statements

Statement of the Agency's and Chief Executive's **Responsibilities**

Under Section 7(2) of the Government Resources and Accounts Act 2000, HM Treasury has directed The Rent Service to prepare a statement of accounts for each financial year in the form and on the basis set out in the accounts direction. The accounts are prepared on an accruals basis and must give a true and fair view of the Agency's state of affairs at the yearend and of its income and expenditure, recognised gains and losses and cash flows for the financial year.

In preparing the accounts the Agency is required to:

- observe the accounts direction issued by HM Treasury, including the relevant accounting and disclosure requirements, and apply suitable accounting policies on a consistent basis;
- make judgements and estimates on a reasonable basis;
- · state whether applicable accounting standards as set out in the Financial Reporting Manual have been followed, and disclose and explain any material departures in the financial statements; and
- prepare the financial statements on the going concern basis, unless it is inappropriate to presume the Agency will continue in operation.

The Accounting Officer for the DWP has designated the Chief Executive of The Rent Service as the Accounting Officer. His relevant responsibilities as Accounting Officer, including his responsibility for the propriety and regularity of the public finances for which he is answerable and for the keeping of proper records, are set out in the Agency's Framework Document and the Accounting Officers' Memorandum, issued by HM Treasury and published in Government Accounting.

cash flows for the financial year. end and of its income and expenditure, recognised gains and losses and must give a true and fair view of the Agency's state of attairs at the yearaccounts direction. The accounts are prepared on an accruals basis and accounts for each financial year in the torm and on the basis set out in the HM Treasury has directed The Rent Service to prepare a statement of Under Section 7(2) of the Government Resources and Accounts Act 2000,

Responsibilities statement of the Agency's and Chief Executive's

In preparing the accounts the Agency is required to:

- accounting policies on a consistent basis; relevant accounting and disclosure requirements, and apply suitable • observe the accounts direction issued by HM Treasury, including the
- make judgements and estimates on a reasonable basis;
- material departures in the financial statements; and Reporting Manual have been followed, and disclose and explain any state whether applicable accounting standards as set out in the Financial
- inappropriate to presume the Agency will continue in operation. prepare the financial statements on the going concern basis, unless it is

. บังกุษเกพลุก Accounting. Accounting Officers' Memorandum, issued by HM Treasury and published proper records, are set out in the Agency's Framework Document and the of the public tinances for which he is answerable and for the keeping of Accounting Officer, including his responsibility for the propriety and regularity The Rent Service as the Accounting Officer. His relevant responsibilities as The Accounting Officer for the DWP has designated the Chief Executive of

Statement on Internal Control

Scope of Responsibility

Government Accounting. responsible, in accordance with the responsibilities assigned to me in sateguarding the public tunds and Agency assets for which I am personally policies, aims and objectives, set by the department's Ministers, whilst of internal control that supports the achievement of The Rent Service's As Accounting Officer, I have responsibility for maintaining a sound system

The Purpose of the System of Internal Control

reasonable and not absolute assurance of effectiveness. the policies, aims and objectives of the Agency; it can therefore only provide and reasonable level rather than eliminate risk altogether, whilst achieving The system of internal control is designed to manage risk to an acceptable

HIM Ireasury guidance. the date of approval of the annual report and accounts, and accords with place in The Rent Service for the year ended 31 March 2007 and up to ettectively and economically. The system of internal control has been in and the impact should they be realised, and to manage them efficiently, sims and objectives, to evaluate the likelihood of those risks being realised identity and prioritise the risks to the achievement of the Agency's policies, The system of internal control is based on an ongoing process designed to

Capacity to Handle Risk

Service operates. includes setting the risk management framework within which The Rent embedding a risk management culture within The Rent Service, which Senior Management Board (SMB) who are responsible for promoting and of the Agency's risk management processes rests with members of the ensure that the Agency's exposure to risk is minimised, overall leadership Whilst every member of staff within The Rent Service has a responsibility to

> Whilst every member of staff within The Rent Service has a responsibility to ensure that the Agency's exposure to risk is minimised, overall leadership of the Agency's risk management processes rests with members of the Senior Management Board (SMB) who are responsible for promoting and embedding a risk management culture within The Rent Service, which includes setting the risk management framework within which The Rent Service operates.

Capacity to Handle Risk

The system of internal control is based on an ongoing process designed to identify and prioritise the risks to the achievement of the Agency's policies, aims and objectives, to evaluate the likelihood of those risks being realised and the impact should they be realised, and to manage them efficiently, effectively and economically. The system of internal control has been in place in The Rent Service for the year ended 31 March 2007 and up to the date of approval of the annual report and accounts, and accords with HM Treasury guidance.

The system of internal control is designed to manage risk to an acceptable and reasonable level rather than eliminate risk altogether, whilst achieving the policies, aims and objectives of the Agency; it can therefore only provide reasonable and not absolute assurance of effectiveness.

The Purpose of the System of Internal Control

As Accounting Officer, I have responsibility for maintaining a sound system of internal control that supports the achievement of The Rent Service's policies, aims and objectives, set by the department's Ministers, whilst safeguarding the public funds and Agency assets for which I am personally responsible, in accordance with the responsibilities assigned to me in Government Accounting.

Scope of Responsibility

Pinancial Statements | 89

 \oplus

Statement on Internal Control

Financial Statements | 89

As Accounting Officer I act as the Risk Champion for the Agency, whilst lead responsibility for ensuring that appropriate mechanisms are in place for identifying, monitoring and controlling risk and advising SMB on the actions needed in order to comply with our corporate governance requirements rest with the Finance Director.

An important part of our risk management framework is to ensure that staff have the appropriate skills, knowledge and understanding to discharge their risk management responsibilities.

During the year 2006-07, we provided the necessary support to our managers and project workers by updating our risk framework and associated guidance, by arranging both formal and informal advice to individual managers. We have also provided advice to project boards, committees, management meetings and other internal working groups.

The Risk and Control Framework

The key strands of the Agency's risk management strategy are:

- to ensure that there is ownership and awareness of risk throughout the organisation;
- to ensure that a systematic process is in place for identifying, monitoring and controlling the key risks faced by the Agency in delivering its corporate agenda. This includes maintaining a structured system of risk registers which log risks at a strategic, directorate, office/team and project level;
- to manage risk in accordance with best practice;
- to provide risk management training;
- to promote and communicate risk awareness to staff at every available opportunity;
- to maintain, review, update and test the business continuity plans that are in place for all areas of the business where a potential event may have a catastrophic effect on the Agency and its business capability; and
- to operate a system of annual and mid-year stewardship reporting whereby at the end of each financial year and at the end of quarter two, each Director formally reports to the Accounting Officer on the effectiveness of the systems of internal control and action that they have taken to manage risk within their Directorate.
- **90** | The Rent Service Annual Report and Accounts

committees, management meetings and other internal working groups. individual managers. We have also provided advice to project boards, associated guidance, by arranging both formal and informal advice to managers and project workers by updating our risk framework and During the year 2006-07, we provided the necessary support to our

their risk management responsibilities. pave the appropriate skills, knowledge and understanding to discharge An important part of our risk management framework is to ensure that staff

requirements rest with the Finance Director. schons needed in order to comply with our corporate governance for identitying, monitoring and controlling risk and advising SMB on the lead responsibility for ensuring that appropriate mechanisms are in place As Accounting Officer I act as the Risk Champion for the Agency, whilst

The Risk and Control Framework

- The key strands of the Agency's risk management strategy are:
- the organisation; to ensure that there is ownership and awareness of risk throughout
- which log risks at a strategic, directorate, office/team and project level; agenda. This includes maintaining a structured system of risk registers and controlling the key risks taced by the Agency in delivering its corporate to ensure that a systematic process is in place for identifying, monitoring
- to manage risk in accordance with best practice;
- to provide risk management training;
- available opportunity; to promote and communicate risk awareness to staff at every
- catastrophic effect on the Agency and its business capability; and in place for all areas of the business where a potential event may have a • to maintain, review, update and test the business continuity plans that are
- risk within their Directorate. the systems of internal control and action that they have taken to manage Director formally reports to the Accounting Officer on the effectiveness of at the end of each financial year and at the end of quarter two, each to operate a system of annual and mid-year stewardship reporting whereby

90 | The Rent Service Annual Report and Accounts

Recovery Site (DRS). a predetermined and agreed level, from our Wimbledon backup Disaster provide assurance that we have the capability to deliver our business, to new IT equipment and our systems being reconfigured. The HQ test will January 2007 was deferred to the summer of 2007 due to the purchase of desktop exercise at our Preston office. The HQ test originally planned for updated our Business Continuity Plans (BCPs) and carried out a local office exercises facilitated by external consultants. We have also maintained and Recovery leam (SSRI) received training in the form of two separate desktop During the year, the Business Continuity Team (BCT) and Support Services

and took into account staff movements. to ensure they were effectively focussed, reflected organisational changes We continued to update our corporate and regional plans during the year

and improvements to our own systems and processes. dialogue has led to truttul discussion, exchanging information, reviewing business risk managers and corporate governance managers. This mechanisms, as well as attended meetings with DWP and their respective on emerging best practice for Corporate Governance and internal control Throughout 2006-07, we continued to seek advice from our internal auditors,

meetings with DWP's risk managers and corporate governance managers. a quarterly basis with DWP's Risk Assurance Division (RAD). This involves risk strategy and performance is also reported to and discussed on at least As one of the business units for the Department for Work and Pensions, our

sud processes. information in order to review and continuously improve our own systems in 2006-07. We will continue a dialogue of discussion and exchanging These discussions have given rise to the revisions to our risk reporting

Review of Effectiveness

their management letter and other reports. of the internal control tramework, and comments made by external audit in managers within The Rent Service who have responsibility for the development control is intormed by the work of the internal auditors and the senior of the system of internal control. My review of the effectiveness of internal As Accounting Officer, I have responsibility for reviewing the effectiveness

> As Accounting Officer, I have responsibility for reviewing the effectiveness of the system of internal control. My review of the effectiveness of internal control is informed by the work of the internal auditors and the senior managers within The Rent Service who have responsibility for the development of the internal control framework, and comments made by external audit in their management letter and other reports.

Review of Effectiveness

and processes.

These discussions have given rise to the revisions to our risk reporting in 2006-07. We will continue a dialogue of discussion and exchanging information in order to review and continuously improve our own systems

Throughout 2006-07, we continued to seek advice from our internal auditors, on emerging best practice for Corporate Governance and internal control mechanisms, as well as attended meetings with DWP and their respective business risk managers and corporate governance managers. This dialogue has led to fruitful discussion, exchanging information, reviewing and improvements to our own systems and processes.

We continued to update our corporate and regional plans during the year to ensure they were effectively focussed, reflected organisational changes and took into account staff movements.

During the year, the Business Continuity Team (BCT) and Support Services Recovery Team (SSRT) received training in the form of two separate desktop exercises facilitated by external consultants. We have also maintained and updated our Business Continuity Plans (BCPs) and carried out a local office desktop exercise at our Preston office. The HQ test originally planned for January 2007 was deferred to the summer of 2007 due to the purchase of new IT equipment and our systems being reconfigured. The HQ test will provide assurance that we have the capability to deliver our business, to a predetermined and agreed level, from our Wimbledon backup Disaster Recovery Site (DRS).

Financial Statementa | 91

 \oplus

As one of the business units for the Department for Work and Pensions, our risk strategy and performance is also reported to and discussed on at least a quarterly basis with DWP's Risk Assurance Division (RAD). This involves meetings with DWP's risk managers and corporate governance managers.

I have been advised of the implications of the result of my review of the effectiveness of the system of internal control by the Board, the Audit Committee and a plan to address weaknesses and ensure continuous improvement is in place.

The processes that have been put in place to maintain an effective system of internal control include:

- a Senior Management Board, which is comprised of the Agency Directors and key Corporate Heads, meets at least 10 times a year to consider the plans and the strategic direction of the Agency. It is responsible for ensuring that corporate risks are identified as early as possible, are properly managed, that cross directorate issues are considered and that the importance of risk management receives a high profile within individual directorates;
- an Audit Committee which meets at least 3 times a year and is responsible for ensuring, as far as possible, that appropriate mechanisms are in place within the Agency for the assessment and management of risk and advising the Accounting Officer on the effectiveness of the systems of internal control within the organisation prior to signing off the Statement on Internal Control;
- regular reports by internal audit, to Government Internal Audit Standards, which includes the Head of Internal Audit's independent opinion on the adequacy and effectiveness of the Agency's system of internal control together with recommendations for improvement;
- periodic reports from the Chair of Audit Committee, to the Agency's Advisory Board concerning internal control;
- regular reports to the Agency's Advisory Board and Senior Management Board on progress against the Agency's key targets, objectives and projects;
- the establishment of an appropriate delegated budget management framework;
- the establishment and further embedding of a system of mid year and end of year stewardship reporting by Directors;
- the further development of our risk management strategy, risk management framework and guidance which comply with best practice;

of internal control include: The processes that have been put in place to maintain an effective system

92 | The Rent Service Annual Report and Accounts

 \oplus

 \oplus

improvement is in place. Committee and a plan to address weaknesses and ensure continuous effectiveness of the system of internal control by the Board, the Audit I have been advised of the implications of the result of my review of the

- individual directorates; that the importance of risk management receives a high profile within properly managed, that cross directorate issues are considered and ensuring that corporate risks are identified as early as possible, are the plans and the strategic direction of the Agency. It is responsible for and key Corporate Heads, meets at least 10 times a year to consider • a Senior Management Board, which is comprised of the Agency Directors
- on Internal Control; internal control within the organisation prior to signing off the Statement advising the Accounting Otticer on the effectiveness of the systems of within the Agency for the assessment and management of risk and for ensuring, as far as possible, that appropriate mechanisms are in place • an Audit Committee which meets at least 3 times a year and is responsible
- together with recommendations for improvement; adequacy and effectiveness of the Agency's system of internal control which includes the Head of Internal Audit's independent opinion on the regular reports by internal audit, to Government Internal Audit Standards,
- Advisory Board concerning internal control; periodic reports from the Chair of Audit Committee, to the Agency's
- Board on progress against the Agency's key targets, objectives and projects; regular reports to the Agency's Advisory Board and Senior Management
- framework; • the establishment of an appropriate delegated budget management
- end of year stewardship reporting by Directors; the establishment and turther embedding of a system of mid year and
- management tramework and guidance which comply with best practice; • the turther development of our risk management strategy, risk

- Senior Management Board on a periodic basis (at least quarterly); which is supported by Directorate risk registers, and is reviewed by the the establishment and further embedding of our Strategic Risk Register,
- bns ;(2MA) mateve the management sees electronic records management system (EROS) and a new electronic physical and intellectual assets through the introduction of a new we improved the management, tracking and control of our information,
- our Project Management Guidance in 2006-07. we follow the DWP/OGC Gateway process. In addition, we also updated risk registers, in addition, for all large and potentially high-risk projects projects, which includes the development and maintenance of project the adoption of formal project management arrangements for all key

The 2006-07 Head of Internal Audit's opinion stated:

Agency's objectives. assurance regarding the effective and efficient achievement of the processes over risk, control and governance which provide reasonable in our detailed reports, in our opinion IRS has adequate and ettective Audit Sponsor, with the exception of the control weaknesses identified by the Audit Committee and limited to the audit scopes as agreed by the covering the financial period 1 April 2006 to 31 March 2007, as approved "Based on the internal audits completed in our Internal Audit Programme

:SAT nittiw Our Internal Audit Programme for the period covered 14 systems operating

- one project received "tull" assurance;
- 11 projects received "substantial" assurance;
- One project received "limited" assurance; and
- internal controls. of the valuations teams and did not specifically address the related an assurance rating because the report focussed on the efficiency Ihe QA Assurance Processes- Efficiency report was not provided with

". Jibue lennetio to to to formal audit." Overall, substantial or full assurance levels were achieved for 92% of the

> Overall, substantial or full assurance levels were achieved for 92% of the applicable systems subject to internal audit."

- The QA Assurance Processes- Efficiency report was not provided with an assurance rating because the report focussed on the efficiency of the valuations teams and did not specifically address the related internal controls.
- One project received "limited" assurance; and
- 11 projects received "substantial" assurance;
- one project received "full" assurance;
- within TRS:
- by the Audit Committee and limited to the audit scopes as agreed by the Audit Sponsor, with the exception of the control weaknesses identified in our detailed reports, in our opinion TRS has adequate and effective processes over risk, control and governance which provide reasonable assurance regarding the effective and efficient achievement of the Agency's objectives.

The 2006-07 Head of Internal Audit's opinion stated:

- asset management system (AMS); and • the adoption of formal project management arrangements for all key
- Senior Management Board on a periodic basis (at least quarterly);

 \oplus

• the establishment and further embedding of our Strategic Risk Register, which is supported by Directorate risk registers, and is reviewed by the

• we improved the management, tracking and control of our information, physical and intellectual assets through the introduction of a new electronic records management system (EROS) and a new electronic

projects, which includes the development and maintenance of project risk registers, in addition, for all large and potentially high-risk projects we follow the DWP/OGC Gateway process. In addition, we also updated our Project Management Guidance in 2006-07.

"Based on the internal audits completed in our Internal Audit Programme covering the financial period 1 April 2006 to 31 March 2007, as approved

Our Internal Audit Programme for the period covered 14 systems operating

Financial Statements

Significant Internal Control Problems

Through 2006-07 there have been no significant control weaknesses reported within TRS.

Our audit and internal management reporting continue to identify issues to be addressed within normal day to day business and none of these have identified significant control weaknesses.

Patricen Byle.

Patrick Boyle Accounting Officer Dated: 15 June 2007

Our audit and internal management reporting continue to identify issues to be addressed within normal day to day business and none of these have identified significant control weaknesses.

Through 2006-07 there have been no significant control weaknesses reported within TRS.

etnemetet Statements

Significant Internal Control Problems

Behaven hg le .

Patrick Boyle Dated: 15 June 2007

94 | The Rent Service Annual Report and Accounts

 \oplus

 \oplus

stnamatet2 Isionsni7

The Certificate and Report of the Comptroller and Auditor General to the House of Commons

I certify that I have audited the financial statements of The Rent Service for the year ended 31 March 2007 under the Government Resources and Accounts Act 2000. These comprise the Income and Expenditure Account and Statement of Recognised Gains and Losses, the Balance Sheet, the Deen prepared under the accounting policies set out within them. I have also audited the information in the Remuneration Report that is described in that report as having being audited.

Respective responsibilities of the Agency, the Chief Executive and Auditor

The Agency and Chief Executive, as Accounting Officer, are responsible for preparing the Annual Report, which includes the Remuneration Report, and Accounts Act 2000 and HM Treasury directions made thereunder and for ensuring the regularity of financial transactions. These responsibilities are set out in the Statement of Accounting Officer's Responsibilities.

My responsibility is to audit the financial statements and the part of the Remuneration Report to be audited in accordance with relevant legal and regulatory requirements, and with International Standards on Auditing (UK and Ireland).

I report to you my opinion as to whether the financial statements give a true and fair view and whether the financial statements and the part of the Remuneration Report to be audited have been properly prepared Resources and Accounts Act 2000. I report to you whether, in my opinion, Report information given in the Annual Report, which comprises the Annual the Remuneration Report, is consistent with the financial statements. I also the Remuneration Report, is consistent with the financial statements. I also been applied to the purposes intended by Parliament and the financial transactions conform to the authorities which govern them.

> I report to you my opinion as to whether the financial statements give a true and fair view and whether the financial statements and the part of the Remuneration Report to be audited have been properly prepared in accordance with HM Treasury directions issued under the Government Resources and Accounts Act 2000. I report to you whether, in my opinion, certain information given in the Annual Report, which comprises the Annual Report introduction, the Management Commentary and unaudited parts of the Remuneration Report, is consistent with the financial statements. I also report whether in all material respects the expenditure and income have been applied to the purposes intended by Parliament and the financial transactions conform to the authorities which govern them.

My responsibility is to audit the financial statements and the part of the Remuneration Report to be audited in accordance with relevant legal and regulatory requirements, and with International Standards on Auditing (UK and Ireland).

The Agency and Chief Executive, as Accounting Officer, are responsible for preparing the Annual Report, which includes the Remuneration Report, and the financial statements in accordance with the Government Resources and Accounts Act 2000 and HM Treasury directions made thereunder and for ensuring the regularity of financial transactions. These responsibilities are set out in the Statement of Accounting Officer's Responsibilities.

Respective responsibilities of the Agency, the Chief Executive and Auditor

I certify that I have audited the financial statements of The Rent Service for the year ended 31 March 2007 under the Government Resources and Accounts Act 2000. These comprise the Income and Expenditure Account and Statement of Recognised Gains and Losses, the Balance Sheet, the Cashflow Statement and the related notes. These financial statements have been prepared under the accounting policies set out within them. I have also audited the information in the Remuneration Report that is described in that report as having being audited.

The Certificate and Report of the Comptroller and Auditor General to the House of Commons

Financial Sta

Financial Statements | 95

 \oplus

tements

Financial Statements

In addition, I report to you if the Agency has not kept proper accounting records, if I have not received all the information and explanations I require for my audit, or if information specified by HM Treasury regarding remuneration and other transactions is not disclosed.

I review whether the Statement on Internal Control reflects the Agency's compliance with HM Treasury's guidance, and I report if it does not. I am not required to consider whether this statement covers all risks and controls, or to form an opinion on the effectiveness of the Agency's corporate governance procedures or its risk and control procedures.

I read the other information contained in the Annual Report and consider whether it is consistent with the audited financial statements. I consider the implications for my report if I become aware of any apparent misstatements or material inconsistencies with the financial statements. My responsibilities do not extend to any other information.

Basis of audit opinion

I conducted my audit in accordance with International Standards on Auditing (UK and Ireland) issued by the Auditing Practices Board. My audit includes examination, on a test basis, of evidence relevant to the amounts, disclosures and regularity of financial transactions included in the financial statements and the part of the Remuneration Report to be audited. It also includes an assessment of the significant estimates and judgments made by the Agency and Chief Executive in the preparation of the financial statements, and of whether the accounting policies are most appropriate to the Agency's circumstances, consistently applied and adequately disclosed.

I planned and performed my audit so as to obtain all the information and explanations which I considered necessary in order to provide me with sufficient evidence to give reasonable assurance that the financial statements and the part of the Remuneration Report to be audited are free from material misstatement, whether caused by fraud or error, and that in all material respects the expenditure and income have been applied to the purposes intended by Parliament and the financial transactions conform to the authorities which govern them. In forming my opinion I also evaluated the overall adequacy of the presentation of information in the financial statements and the part of the Remuneration Report to be audited.

96 | The Rent Service Annual Report and Accounts

 \oplus

the Agency's circumstances, consistently applied and adequately disclosed. I planned and performed my audit so as to obtain all the information and explanations which I considered necessary in order to provide me with aufficient evidence to give reasonable assurance that the financial statements misstatement, whether caused by fraud or error, and that in all material intended by Parliament and income have been applied to the purposes authorities which govern them. In forming my opinion I also evaluated the overall adequacy of the presentation Report to be audited.

I conducted my audit in accordance with International Standards on Auditing (UK and Ireland) issued by the Auditing Practices Board. My audit includes examination, on a test basis, of evidence relevant to the amounts, disclosures and the part of the Remuneration Report to be audited. It also includes an assessment of the significant estimates and judgments made includes an assessment of the significant estimates and judgments made statements, and of whether the accounting policies are most appropriate to statements, and of whether the accounting policies are most appropriate to the Agency's circumstances, consistently applied and adequately disclosed.

I read the other information contained in the Annual Report and consider whether it is consistent with the audited financial statements. I consider the implications for my report if I become aware of any apparent misstatements or material inconsistencies with the financial statements. My responsibilities do not extend to any other information.

I review whether the Statement on Internal Control reflects the Agency's compliance with HM Treasury's guidance, and I report if it does not. I am not required to consider whether this statement covers all risks and controls, or to form an opinion on the effectiveness of the Agency's corporate governance procedures or its risk and control procedures.

In addition, I report to you if the Agency has not kept proper accounting records, if I have not received all the information and explanations I require for my audit, or if information specified by HM Treasury regarding remuneration and other transactions is not disclosed.

etnemetel Statements

noiniqo tibus to sizea

snoiniq0

noiniqO fibuA

:uoiuido גm uj

- and cashilows for the year then ended; March 2007, and of the net operating cost, recognised gains and losses thereunder by HM Treasury, of the state of the Agency's attairs as at 31 Government Resources and Accounts Act 2000 and directions made • the financial statements give a true and fair view, in accordance with the
- 2000; and directions issued under the Government Resources and Accounts Act audited have been properly prepared in accordance with HM Treasury • the financial statements and the part of the Remuneration Report to be
- financial statements. unaudited part of the Remuneration Report, is consistent with the Introduction by the Chiet Executive, Management Commentary and the • the information given within the Annual Report, which comprises the

Audit Opinion on Regularity

transactions conform to the authorities which govern them. been applied to the purposes intended by Parliament and the financial In my opinion, in all material respects, the expenditure and income have

Report

I have no observations to make on these tinancial statements.

4S6 WIWS nobnol Victoria 157-197 Buckingham Palace Road National Audit Office

Comptroller and Auditor General John Bourn

6 July 2007

Opinions

Audit Opinion

In my opinion:

- and cashflows for the year then ended;
- 2000; and
- financial statements.

Audit Opinion on Regularity

Comptroller and Auditor General

Report

John Boun

John Bourn

6 July 2007

Financial Statements | 97

 \oplus

• the financial statements give a true and fair view, in accordance with the Government Resources and Accounts Act 2000 and directions made thereunder by HM Treasury, of the state of the Agency's affairs as at 31 March 2007, and of the net operating cost, recognised gains and losses

• the financial statements and the part of the Remuneration Report to be audited have been properly prepared in accordance with HM Treasury directions issued under the Government Resources and Accounts Act

• the information given within the Annual Report, which comprises the Introduction by the Chief Executive, Management Commentary and the unaudited part of the Remuneration Report, is consistent with the

In my opinion, in all material respects, the expenditure and income have been applied to the purposes intended by Parliament and the financial transactions conform to the authorities which govern them.

I have no observations to make on these financial statements.

National Audit Office 157-197 Buckingham Palace Road Victoria London SW1W 9SP

Financial Statements | 97

	Note	£'000	2006-07 £'000	£'000	2005-06 £'000
Income					
Other Income	5		7		6
Operating Costs					
Staff Costs	2a	(22,694)		(22,126)	
Depreciation	3	(2,502)		(3,477)	
Other Administration Costs	3 _	(10,583)	_	(10,896)	
Gross Operating Cost		_	(35,779)	_	(36,499)
Net Operating Cost	20		(35,772)		(36,493)

	Note	2006-07 £'000	2005-06 £'000
Net gain on revaluation of tangible fixed assets	14	40	63
Pension fund actuarial gain	13	3,714	719
Recognised gain for the financial year		3,754	782

782	3'754		Recognised gain for the financial year
612	3,714	51	Pension fund actuarial gain
63	40	14	Net gain on revaluation of tangible fixed assets
£,000 5002-06	£0006-07	ətoN	
۷۵	or the year ended 31 March 20	nt sassod bns sr	Statement of Recognised Gair

IIA income and expenditure are derived from o	o prinnitno:	erations			
Net Operating Cost	50	-	(32,772)		(36,493)
Gross Operating Cost		-	(677,85)		(36,499)
Other Administration Costs	Э	(10,583)		(968,01)	
Depreciation	Э	(2,502)		(774,8)	
staff Costs	53	(469,52)		(22,126)	
Operating Costs					
Other Income	G		2		9
Jncome					

000'3

€،000 500£-06	000,3	£°000
		Varch 2007

9joN

98 | The Rent Service Annual Report and Accounts

 \oplus

 \oplus

Fixed Assets

Intangible Assets

Tangible Assets

Current Assets

Debtors

Cash at bank and in hand

Creditors (due within one year)

Bank overdraft

Net current (liabilities)

Total Assets less Current Liabilities

Creditors (amounts falling due after more than one year):

Provisions for liabilities and charges

Provision for pension liability

Total Assets less liabilities

Financed By

General Fund

Revaluation Reserve

Accounting policies and notes forming part of the

Patricen Byle.

Patrick Boyle Accounting Officer Dated: 15 June 2007

Dated: 15 June 2007 Accounting Officer Patrick Boyle

Revaluation Reserve

Zotal Assets less liabilities

Provision for pension liability

Provisions for liabilities and charges

Total Assets less Current Liabilities

Creditors (due within one year)

Cash at bank and in hand

Creditors (amounts falling due after more

General Fund

Financed By

tuan one year):

Bank overdraft

Debtors

Current Assets

ztəzzA əldipnsT

Intangible Assets

etseeA bexi**7**

Net current (liabilities)

Accounting policies and notes forming part of these accounts are on pages 101 to 114

14

50

13

15

01

611

٩0

е6

L

9

9ĵ0N

Rehear hole.

(6,123)

(813,4)

(£21,4)

(742,4)

(062,5)

5,414

(ETO, f)

(655,5)

2,266

784,E

000'3

2002

(291)

(3,172)

38

2,228

2,893

769

000'3

(260,2)

(178,8)

3

2,254

4'113

185

000'3

395

(078'6)

(361,01)

(078'6)

(468,8)

(260,2)

680ʻl

(3,206)

(5,463)

7,257

4'562

000'3

5006

322

Financial Statements | 99

—

 \oplus

£'000	2007 £'000	£'000	2006 £'000
594		182	
2,893		4,113	
	3,487		4,295
2,228		2,254	
38		3	
	2,266		2,257
(3,172)		(3,371)	
(167)		(2,092)	
	(3,339)	-	(5,463)
	(1,073)		(3,206)
	2,414		1,089
	(2,290)		(2,035)
	(4,247)	_	(8,894)
	(4,123)	-	(9,840)
	(4,518)		(10,195)
	395	-	355
	(4,123)	_	(9,840)
	594 2,893 2,228 38 (3,172)	£'000 £'000 594	£'000 £'000 £'000 594 182 2,893 4,113 3,487 4,113 2,289 2,254 38 3 2,266 33 (3,172) (3,371) (167) (2,092) (1,073) 2,414 (2,290) (4,247) (4,123) - (4,518) 395

Cash Flow Statement for the ye	ar ende	d 31 March 2007	
	Note	2006-07 £'000	2005-06 £'000
Net cash outflow from operating activities	15a	(34,142)	(35,031)
Capital expenditure	15b	(1,792)	(963)
Payments of amounts due to the Consolidated Fund		(7)	(6)
Financing from the Consolidated Fund (Supply)	15c	37,901	33,626
Increase/(Decrease) in cash in the period	10	1,960	(2,374)

(2,374)	096'L	01	Increase/(Decrease) in cash in the period
33'626	106'28	12C	Financing from the Consolidated Fund (Supply)
(9)	(_)		Payments of amounts due to the Consolidated Fund
(863)	(267,1)	dðr	Capital expenditure
(32)(32)	(34,142)	вдГ	Net cash outflow from operating activities
€,000 5002-00	۲،000 کې ۲006-07	otoN	

100 | The Rent Service Annual Report and Accounts

100 | The Rent Service Annual Report and Accounts

 \oplus

Notes to the Accounts

21. Statement of accounting policies

material in relation to the accounts. pelow. I hey have been applied consistently in dealing with items considered The particular accounting policies adopted by the Agency are described 07 Government Financial Reporting Manual (FReM) issued by HM Treasury. The financial statements have been prepared in accordance with the 2006-

(a) Basis of Accounting

revaluation of fixed assets. prepared under the historical cost convention modified to account for the The accounts follow the accruals concept of accounting and have been

(b) Fixed Assets and Depreciation

i. Capitalisation threshold

in total valued at more than the capitalisation value. capitalised it they constitute integral parts of a composite asset that is excluding VAL. Individual items valued at less than this threshold are than one year and where the original cost of the item exceeds £2,000, Assets are capitalised where they have an expected useful life of more

ii. Land & Buildings

of landlords. The Agency occupies various premises rented or leased from a number The Agency does not hold any tinancial interest in land or buildings.

iii. Revaluation

nsing appropriate indices provided by HM Ireasury. The Agency re-values its tangible fixed assets in March of each year

IV. Depreciation

:swollot 26 916 asset lives currently applied to the Agency's main categories of assets estimated useful lives. The Agency reviews the asset lives annually. The less the estimated residual value by equal annual instalments over their provided at rates calculated to write off the valuation of fixed assets The straight line method of depreciation is used, i.e. depreciation is

Financial Statements | 101

 \oplus

ii. Land & Buildings

Assets are capitalised where they have an expected useful life of more than one year and where the original cost of the item exceeds £2,000, excluding VAT. Individual items valued at less than this threshold are capitalised if they constitute integral parts of a composite asset that is in total valued at more than the capitalisation value.

i. Capitalisation threshold

of landlords.

iii. Revaluation

iv. Depreciation

are as follows:

(b) Fixed Assets and Depreciation

revaluation of fixed assets.

(a) Basis of Accounting

The financial statements have been prepared in accordance with the 2006-07 Government Financial Reporting Manual (FReM) issued by HM Treasury. The particular accounting policies adopted by the Agency are described below. They have been applied consistently in dealing with items considered material in relation to the accounts.

Notes to the Accounts

1. Statement of accounting policies

The accounts follow the accruals concept of accounting and have been prepared under the historical cost convention modified to account for the

The Agency does not hold any financial interest in land or buildings. The Agency occupies various premises rented or leased from a number

The Agency re-values its tangible fixed assets in March of each year using appropriate indices provided by HM Treasury.

The straight line method of depreciation is used, i.e. depreciation is provided at rates calculated to write off the valuation of fixed assets less the estimated residual value by equal annual instalments over their estimated useful lives. The Agency reviews the asset lives annually. The asset lives currently applied to the Agency's main categories of assets

Financial Statements | 101

Telecoms and ICT 3-5 years Furniture and Office Equipment 2-5 years Leasehold Improvements up to 20 years (over the terms of the lease)

Leasehold Improvements are included within Furniture and Office Equipment in Note 7.

Depreciation is calculated from the month following that of acquisition and is charged in the month of asset disposal.

v. Intangible Fixed Assets and amortisation

Software licences are capitalised as Intangible Fixed Assets and shown in Note 6. These licences are amortised by equal annual instalments over the length of the licence.

vi. Assets under construction

These represent the accumulated expenditure incurred in constructing assets that enhance the Agency's infrastructure. Assets under construction are not depreciated until brought into use.

(c) Stocks

The Agency aims to hold stock at a level that is commensurate with immediate business needs. Therefore stock holdings are minimal and have no significant realisable value outside the Agency. It has been given a nil value in the Agency's accounts for the year ended 31 March 2007.

(d) Income

 \oplus

Income is accounted for on a receivable basis.

(e) Capital Charge

A charge, reflecting the cost of capital utilised by the Agency, is included in operating costs. The charge is calculated at the government's standard rate of 3.5% (2005-06 3.5%) in real terms on all assets less liabilities, except for donated assets, and cash balances with the Paymaster General, which do not attract a charge.

not attract a charge. donated assets, and cash balances with the Paymaster General, which do of 3.5% (2005-06 3.5%) in real terms on all assets less liabilities, except for operating costs. The charge is calculated at the government's standard rate A charge, reflecting the cost of capital utilised by the Agency, is included in

value in the Agency's accounts for the year ended 31 March 2007. in a navig nead sed if Agency. It has been given a nil immediate business needs. Therefore stock holdings are minimal and have The Agency aims to hold stock at a level that is commensurate with

construction are not depreciated until brought into use. assets that enhance the Agency's intrastructure. Assets under These represent the accumulated expenditure incurred in constructing

over the length of the licence. in Note 6. These licences are amortised by equal annual instalments Software licences are capitalised as Intangible Fixed Assets and shown

and is charged in the month of asset disposal. Depreciation is calculated from the month following that of acquisition

Equipment in Note 7. Leasehold Improvements are included within Furniture and Office

Leasehold Improvements up to 20 years (over the terms of the lease) Furniture and Office Equipment 2-5 years Telecoms and ICT 3-5 years

v. Intangible Fixed Assets and amortisation

vi. Assets under construction

(c) glocks

emosul (b)

Income is accounted for on a receivable basis.

ອອາເລີ ເອງເຊຍ (ອ)

102 The Rent Service Annual Report and Accounts

snoizna9 (†)

details of which are given in the Remuneration Report. provisions of the Principal Civil Service Pension Scheme (PCSPS), the 15.5) per cent of pensionable pay. Other employees are covered by the (2005-06 £3,308,000) were paid to the LGPS at a rate of 15.7% (2005-06 carried out as at 31 March 2004. For 2006-07 contributions of £2,675,000 for the Fund's membership. The latest formal valuation of the LGPS was the Agency must contribute to fully fund the payment of Scheme benefits actuaries carry out a valuation of the pension fund and set the rate at which administers the LGPS on behalf of the Agency. Every three years independent defined benefit scheme. The London Pensions Fund Authority (LPFA) Pension Scheme (LGPS). The LGPS is a funded multi-employer contributory The majority of the Agency's staff are members of the Local Government

(g) Early departure pension costs

who retire early until the employee reaches the normal retirement age. The Agency bears the full cost of the PCSPS and LGPS benefits for employees

are then charged annually against the provision. created. Payments to the retired employee until normal retirement age Expenditure account and a provision for future pension payments is For PCSPS employees, the total cost is charged to the Income and

charged to the Income and Expenditure account. For LGPS employees there is a one off cost which is paid up front and

(h) Operating Leases

Expenditure account in the year to which the payments relate. Rentals payable under operating leases are charged to the Income and

(h) Operating Leases

For LGPS employees there is a one off cost which is paid up front and charged to the Income and Expenditure account.

For PCSPS employees, the total cost is charged to the Income and Expenditure account and a provision for future pension payments is created. Payments to the retired employee until normal retirement age are then charged annually against the provision.

The Agency bears the full cost of the PCSPS and LGPS benefits for employees who retire early until the employee reaches the normal retirement age.

(g) Early departure pension costs

The majority of the Agency's staff are members of the Local Government Pension Scheme (LGPS). The LGPS is a funded multi-employer contributory defined benefit scheme. The London Pensions Fund Authority (LPFA) administers the LGPS on behalf of the Agency. Every three years independent actuaries carry out a valuation of the pension fund and set the rate at which the Agency must contribute to fully fund the payment of Scheme benefits for the Fund's membership. The latest formal valuation of the LGPS was carried out as at 31 March 2004. For 2006-07 contributions of £2,675,000 (2005-06 £3,308,000) were paid to the LGPS at a rate of 15.7% (2005-06 15.5) per cent of pensionable pay. Other employees are covered by the provisions of the Principal Civil Service Pension Scheme (PCSPS), the details of which are given in the Remuneration Report.

(f) Pensions

Financial Statements | 103

 \oplus

Rentals payable under operating leases are charged to the Income and Expenditure account in the year to which the payments relate.

Financial Statements

(i) Finance Leases

Where substantially all risks and rewards of ownership of a leased asset are borne by the Agency, the asset is recorded as a fixed asset and a debt is recorded to the lessor of the minimum lease payments discounted by the interest rate implicit in the lease. The interest element of the finance lease payment is charged to operating costs over the period of the lease at a constant rate in relation to the balance outstanding.

(j) Provisions

Onerous lease provisions are made for the future running costs associated with buildings which the Agency has moved out of.

Dilapidation provisions are made for leases on buildings which the Agency still occupies. The expected timing of payment is uncertain but would normally be when the buildings are vacated. Where buildings have already been vacated, these have been included in creditors.

> Dilapidation provisions are made for leases on buildings which the Agency still occupies. The expected timing of payment is uncertain but would normally be when the buildings are vacated. Where buildings have already been vacated, these have been included in creditors.

> Onerous lease provisions are made for the future running costs associated with buildings which the Agency has moved out of.

Where substantially all risks and rewards of ownership of a leased asset are borne by the Agency, the asset is recorded as a fixed asset and a debt is recorded to the lessor of the minimum lease payments discounted by the interest rate implicit in the lease. The interest element of the finance lease payment is charged to operating costs over the period of the lease at a constant rate in relation to the balance outstanding.

 \oplus

etnemetet Statements

(i) Finance Leases

snoisivor9 (į)

104 | The Rent Service Annual Report and Accounts

(a) Staff costs consist of:

S1

S1SOD	reigted	pue	sledminn	1161C .2	2

SISOD	reiated	pue	sjadmun	11616.12

Sub total

Pension costs

Non cash staff costs:

Early Retirement Costs

Social security costs

vages and salaries

Pension costs

Early Retirement Costs

Finance Directorate

Chief Executive's Office

South

North

Human Resources Directorate

was as follows:

Operations Directorate

FRS17 charges associated with the Local Government Pension Scheme has been analysed between pension costs £1,237,000 (2005-06 £912,000) and Early Retirement costs £956,000 (2005-06 £1,110,000). The overall net FRS 17 Pension cost recognised in the year is therefore £2,193,000 (2005-06 £2,022,000) as shown in note 13. In addition, pension costs include contributions of £1,106,000 (2005-06 £932,000) which were payable to the Principal Civil Service Pension Scheme.

include contributions of £1,106,000 (2005-06 £932,000) which were (2005-06 £2,022,000) as shown in note 13. In addition, pension costs net FRS 17 Pension cost recognised in the year is therefore £2,193,000 and Early Retirement costs £956,000 (2005-06 £1,10,000). The overall has been analysed between pension costs £1,237,000 (2005-06 £912,000) FR317 charges associated with the Local Government Pension Scheme

payable to the Principal Civil Service Pension Scheme.

:swollof se sew The Rent Service (including senior management) during the tinancial year (p) The average number of full-time equivalent persons employed by

112	289	32	929	
288	521	3	548	North
782	872	9L	563	South
				Operations Directorate
58	52	5	53	Human Resources Directorate
99	79	3	19	Finance Directorate
25	62	6	02	Chief Executive's Office
2005-06 Total 2005-06	۲0-3006-07 Total کotal	Vumber Others 2006-07	70-3006-07 Permanent Staff Number	

244

744

000'3

Others

2006-07

55,150

(482)

854

1,362

2,808

1,227

114,91

000'3 fing the staff Permanently

2009-02

52,694

(482)

854

1,362

2,808

1,227

996'9L

000'3

IstoT

2009-02

52,126

(982,1)

83

1,728

3,130

1,261

12,210

000'3

IstoT

 \oplus

2002-08

Financial Statements | 105

Pension costs Early Retirement Costs Non cash staff costs: Early Retirement Costs Pension costs

2. Staff numbers and related costs

(a) Staff costs consist of:

Wages and salaries Social security costs

Sub total

	2006-07 Permanently employed staff	2006-07 Others	2006-07 Total	2005-06 Total
£'0		£'000	£'000	£'000
	16,411	544	16,955	17,210
	1,227	_	1,227	1,261
	2,808	_	2,808	3,130
	1,362	_	1,362	1,728
	824	_	824	83
	(482)		(482)	(1,286)
	22,150	544	22,694	22,126

(b) The average number of full-time equivalent persons employed by The Rent Service (including senior management) during the financial year

2006-07 Permanent staff Number	2006-07 Others Number	2006-07 Total Number	2005-06 Total Number
70	9	79	52
51	3	54	56
23	2	25	28
263	15	278	287
248	3	251	288
655	32	687	711

Financial Statements | 105

Financial Statements

3. Other Administration costs

	£'000	2006-07 £'000	£'000	2005-06 £'000
Administration Costs				
Hire and use of office equipment	1,442		1,322	
Rent and Rates	4,626		4,894	
Professional services	597		357	
IT consultancy and expenditure	403		486	
Training and Conferences	852		605	
Travel and subsistence	1,210		1,198	
Dilapidations	3		(110)	
Internal Auditor's remuneration and expenses	91		65	
		9,224		8,817
Non-Cash Items				
Depreciation and amortisation	2,502		3,477	
Loss on disposal of fixed assets	84		84	
Cost of capital credit	(205)		(272)	
Impairment on tangible fixed assets	54		313	
Auditor's remuneration and expenses	46		45	
Other Provisions	11		359	
Other Finance Costs	(451)		(141)	
		2,041		3,865
Other expenditure		1,820		1,691
		13,085		14,373

Included in other provisions are increases in dilapidation provisions of \pounds 130,000 (2005-06 \pounds 7,000) and decreases in onerous lease provisions of \pounds 119,000 (2005-06 \pounds 352,000 increase) as shown in Note 12. Other Finance costs of \pounds (451,000) (2005-06 \pounds (141,000)) represents costs associated with the Local Government Pension Scheme as shown in Note 13.

Included in other provisions are increases in dilapidation provisions of $\pounds130,000$ (2005-06 $\pounds7,000$) and decreases in onerous lease provisions of $\pounds130,000$ (2005-06 $\pounds352,000$ increase) as shown in Note 12. Other Finance costs of $\pounds(451,000)$ (2005-06 $\pounds(141,000)$) represents costs associated with the Local Government Pension Scheme as shown in Note 13.

14'323		380,51		
169'1		1,820		Other expenditure
398,5		2'0 4 1		
	(141)		(451)	Other Finance Costs
	326		L L	Other Provisions
	42		97	Auditor's remuneration and expenses
	313		24	stesse bexit eldignet on tremisqml
	(272)		(202)	Cost of capital credit
	84		84	Loss on disposal of fixed assets
	274,E		2,502	Depreciation and amortisation

92	
(011)	
86lʻl	
909	
987	
367	
4,894	
	1,322

000'3	000'3	000,3
2002-06		2006-07

106 | The Rent Service Annual Report and Accounts

 \oplus

$| \stackrel{--}{\oplus}$

Financial Statements

3. Other Administration costs

000,3	
	steoD noitsiteinimbA
1,442	Hire and use of office equipment
4'626	Rent and Rates
269	Professional services
403	IT consultancy and expenditure
852	seonerences
012,1	Fravel and subsistence
3	snoitsbigsliQ
16	sesnegxe bns noiterenumer s'rotibuA Isnrein

smoth dash ltems

106 | The Rent Service Annual Report and Accounts

4. Net Programme costs

these statements. There were no programme costs incurred during the period covered by

5. Other Income

						ŧ	Jncome
000,3	000,3	000,3	000,3	000,3	000,3		
lstoT	biA-ni-A toN	biA-ni-A	letoT	biA-ni-A toN	biA-ni-A		
	2002-06			2006-07			

9	9	_	L	L	_	
5	5		L	L.	_	Other fees and charges to external customers
\checkmark	7	_	9	9	-	Interest receivable
						Other income analysed by classification and activity, is as follows:

income appropriated-in-aid. rent registers, and interest received on bank balances. It does not represent Other income of £7,000 (2005-06 £6,000) represents income from sale of

6. Intangible Fixed Assets

182	Net book value at 31 March 2006
769	Net book value at 31 March 2007
986	At 31 March 2007
(224)	Disposals
121	Charge in the year
ا '336	At 1 April 2006
	noitsationA
085,r	At 31 March 2007
(524)	Disposals
283	snoitibbA
1'251	At 1 April 2006
	Cost or valuation
0003	

Financial Statements | 107

Software Licences

 \oplus

4. Net Programme costs

There were no programme costs incurred during the period covered by these statements.

5. Other Income

	2006-07			2005-06		
	A-in-Aid £'000	Not A-in-Aid £'000	Total £'000	A-in-Aid £'000	Not A-in-Aid £'000	Total £'000
Income						
Other income analysed by classification and activity, is as follows:						
Interest receivable	-	6	6	_	4	4
Other fees and charges to external customers		1 7	1 7		2 6	2 6

Other income of £7,000 (2005-06 £6,000) represents income from sale of rent registers, and interest received on bank balances. It does not represent income appropriated-in-aid.

6. Intangible Fixed Assets

	Software Licences £000
Cost or valuation	
At 1 April 2006	1,521
Additions	583
Disposals	(524)
At 31 March 2007	1,580
Amortisation	
At 1 April 2006	1,339
Charge in the year	171
Disposals	(524)
At 31 March 2007	986
Net book value at 31 March 2007	594
Net book value at 31 March 2006	182

Financial Statements | **107**

7. Tangible Fixed Assets

	Furniture and Office	Telecoms and ICT	Assets under construction	Total
	Equipment £'000	£'000	£'000	£'000
Cost or valuation				
At 1 April 2006	5,754	9,684	_	15,438
Additions	559	298	352	1,209
Disposals	(655)	(1,965)	-	(2,620)
Permanent diminution in value	-	(258)	-	(258)
Revaluation Reserve	87	-	-	87
At 31 March 2007	5,745	7,759	352	13,856
Depreciation	1		1	1
At 1 April 2006	3,772	7,553	_	11,325
Charge in the year	826	1,505	_	2,331
Disposals	(573)	(1,963)	_	(2,536)
Permanent diminution in value	-	(204)	-	(204)
Revaluation	47	-	-	47
At 31 March 2007	4,072	6,891		10,963
Net book value at 31 March 2007	1,673	868	352	2,893
Net book value at 31 March 2006	1,982	2,131		4,113

8. Movements in working capital other than cash

	Note	2006-07 £'000	2005-06 £'000
(Decrease) in debtors	9a	(26)	(266)
Decrease in creditors	11a	199	756
		173	490

22e	(52)	ь9 БГГ	(Decrease) in debtors Decrease in creditors
ξ,000 ξ,000 5002-00	000,3 200902	ətoN	

8. Movements in working capital other than cash

Net book value at 31 March 2006	286,1	2,131		¢113		
Net book value at 31 March 2007	- 898 - 229'1	2,22 <u>355</u> <u>868</u> <u>357</u> , <u>868</u>			1 ² 22 888 322	2,893
7002 Aarch 2007	4,072	168,9		10,963		
Revaluation	27	-	-	LÞ		
Permanent diminution in value	-	(204)	-	(204)		
Disposals	(673)	(£96,1)	-	(2,536)		
Charge in the year	826	1,505	-	166,2		
800S lingA f 1A	3,77,8	2,553	-	11,325		

۲013 March 2007 کا March 2007	S47,8	692'2	325	13'826
Revaluation Reserve	28	_	-	28
Permanent diminution in value	-	(852)	-	(258)
Disposals	(999)	(396ʻL)	-	(028,2)
enoitibbA	699	862	362	۱,209
At 1 April 2006	792'9	789'6	-	12,438
noiteulev to teoD				
	tn∍mqiup∃ 000'3	000'3	000,3	000' 3

and Office Furniture

000'3	000'3	000'3
lstoT	Assets under construction	smoceleT TOI bns

108 | The Rent Service Annual Report and Accounts

\oplus

StessA bexi7 eldipneT. **T**

9a. Debtors

5,239	5,202	Sub total
-	48	Pension Contributions
142	85	ΤΑΥ
2,013	۲۲۵٬۲	Prepayments and accrued income
36	22	Other debtors
48	58	Deposits and advances
-	6	Trade debtors
		Amounts falling due within one year:
£,000 5002-00	€،000 5000-02	

	5,228	5,254
Prepayments	50	91
Amounts falling due after more than one year:	·	

9b. Intra-Government balances

than one year: due after more	gnillst stnuomA	nintiw əub gnillธt atnuomA :าธุรy əno		
€,000 5002-00	۲،000 ۲006-07	€،000 5002-00	000،3 2006-07	The following table analyses total debtor balances across the categories shown:
_	_	145	134	Balances with other central government bodies
_	_	982	218	Balances with local authorities
-	_	_	67	Balances with public corporations and trading funds
-	-	826	000ʻl	letot du2
91	50	115,1	1,202	Balances with bodies external to government
31	56	5,239	2,202	Total debtors at 31 March

Amounts falling due after more than one year:

9b. Intra-Government balances

Prepayments

Pension Contributions

9a. Debtors

Trade debtors

Other debtors

VAT

Sub total

Deposits and advances

Amounts falling due within one year:

Prepayments and accrued income

Pinancial Statements | 109

 \oplus

 \oplus

2006-07 £'000	2005-06 £'000
9	-
28	48
55	36
1,977	2,013
85	142
48	-
2,202	2,239
 1	

26	15

	Amounts	falling due within one year:	Amounts fallin	g due after more than one year:
The following table analyses total debtor balances across the categories shown:	2006-07 £'000	2005-06 £'000	2006-07 £'000	2005-06 £'000
Balances with other central government bodies	134	142	-	-
Balances with local authorities	817	786	_	-
Balances with public corporations and trading funds	49	_	_	-
Sub total	1,000	928	-	-
Balances with bodies external to government	1,202	1,311	26	15
Total debtors at 31 March	2,202	2,239	26	15

Financial Statements | 109

Financial Statements

10. Cash at Bank and in Hand

	2006-07 £'000	2005-06 £'000
Balance at 1 April	(2,089)	285
Net cash inflow/(outflow)	1,960	(2,374)
Balance at 31 March	(129)	(2,089)
The Office of HM Paymaster	(167)	(2,092)
Commercial banks and cash in hand	38	3
	(129)	(2,089)

11a. Creditors amounts falling due within one year

	2006-07 £'000	2005-06 £'000
Trade creditors	166	247
Other Creditors	804	784
Accruals and deferred income	1,151	1,428
Early departure costs	1,051	853
Pension Contributions		59
	3,172	3,371

11b. Intra-Government balances

	Amounts	alling due within one year:	Amounts fallin	g due after more than one year:
The following table analyses total creditor balances across the categories shown:	2006-07 £'000	2005-06 £'000	2006-07 £'000	2005-06 £'000
Balances with other central government bodies	579	303	_	_
Balances with local authorities	_	40	_	-
Balances with public corporations and trading funds	185	_	_	-
Sub total	764	343	-	-
Balances with bodies external to government	2,408	3,028		
Total creditors at 31 March	3,172	3,371		

110 | The Rent Service Annual Report and Accounts

 \oplus

than one year: g due after more	nilist strijomA	alling due year: ane year:	t stnuomA	
£,000 5002-00	۲006-07 2006-07	€،000 5002-00	۲006-07 2006-07	The following table analyses total creditor balances across the categories shown:
-	_	303	629	Balances with other central government bodies
-	-	40	-	Balances with local authorities
_	_	_	981	sbnuf gnibart and strotations and trading funds
-	-	343	7 92	Sub total
_		3,028	2,408	Balances with bodies external to government
_	_	175,5	3,172	Total creditors at 31 March

1/26'8	3,172	
69	_	Pension Contributions
823	130,1	Early departure costs
1,428	191'1	emooni benreda bns slaunooA
487	708	Other Creditors
247	991	Trade creditors
€،000 5002-00	£0000 5006-07	

11a. Creditors amounts falling due within one year

(2,089)	(129)	
E 3	38	Commercial banks and cash in hand
(260,2)	(791)	The Office of HM Paymaster
(2,089)	(129)	Balance at 31 March
(476,2)	096'L	Net cash inflow/(outflow)
585	(2,089)	Balance at 1 April
000,3	000,3	

$| \stackrel{--}{\oplus}$

stnamets Isionsni-T

10. Cash at Bank and in Hand

211b. Intra-Government balances

12. Provision for liabilities and charges

	4	0-9002		
lstoT 000' <u>3</u>	£3רוץ Departure £°000	noitsbiqsliD 000'3	Suorson Sesses Cnerous	
5,035	518	868	616	3005 lingA f JA
(083)	(133)	(184)	(263)	bisq struomA
832	824	130	(611)	(Released) / Provided for in year
5,290	606	844	229	At 31 March 2007
٤٥٤'١	206	322	62	Payable within one year
286	5	225	428	Payable after more than one year
5,290	606	844	283	At 31 March 2007

Financial Statements |

 \oplus

with buildings which the Agency has moved out of. Onerous lease provisions are made for the future running costs associated

been vacated, these have been included in creditors. normally be when the buildings are vacated. Where buildings have already still occupies. The expected timing of payment is uncertain but would Dilapidation provisions are made for leases on buildings which the Agency

> Dilapidation provisions are made for leases on buildings which the Agency still occupies. The expected timing of payment is uncertain but would normally be when the buildings are vacated. Where buildings have already been vacated, these have been included in creditors.

> Onerous lease provisions are made for the future running costs associated with buildings which the Agency has moved out of.

At 31 March 2007

Payable after more than one year

At 31 March 2007

At 1 April 2006

Amounts paid

Payable within one year

(Released) / Provided for in year

12. Provision for liabilities and charges

2006-07				
Onerous Leases £'000	Dilapidation £'000	Early Departure £'000	Total £'000	
919	898	218	2,035	
(263)	(184)	(133)	(580)	
(119)	130	824	835	
537	844	909	2,290	
79	322	907	1,308	
458	522	2	982	
537	844	909	2,290	

13. Pension Liability

For the purposes of Financial Reporting Standard 17, The Rent Service commissioned a qualified independent actuary to carry out an assessment of the LGPS as at 31 March 2007. The results of the actuarial assessment are shown below.

Assumptions as at		31/03/2007 % per annum	31/03/2006 % per annum
Inflation		3.2%	3.1%
Salary increases		4.7%	4.6%
Pension increases		3.2%	3.1%
Discount rate		5.4%	4.9%
Assets	Long Term Return % per Annum	Fund value at 31/03/2007 £'000	Fund value at 31/03/2006 £'000
Equities	7.7	32,026	28,948
Bonds	6.4	11,498	8,746
Property	6.8	6,520	5,414
Cash	4.9	1,380	2,821
Total	7.2	51,424	45,929
Net pensions deficit as at		31/03/2007 £'000	31/03/2006 £'000
Estimated Employer Assets		51,424	45,929
Present Value of Scheme Liabilities		55,252	54,487
Present Value of Unfunded Liabilities		419	336
Total value of Liabilities		55,671	54,823
Net Pension Deficit		(4,247)	(8,894)

The implication for the going concern basis for the preparation of the financial statements is explained on page 77.

% bet snnum 31/03/2006	% bet snnm 31/03/2002	
%I.E	3.2%	
%9 [.] 7	%L.A	
3:1%	3.2%	
%6'7	<u>%4.</u> 8	
ts eulav bru7 31/03/2006 £'000	fs eallev bruf 31/03/2007 5°000	Pong Term Return Return
58,948	32,026	2.7
977,8	867'11	4.8
5,414	9'250	8.9
2,821	085,1	6.4.9
42'659	21,424	2.7
€,000 31/03/2009	£,000 31/03/2002	
42'658	21'454	
784,48	22'525	
336	614	
24'853	129'99	
(48,8)	(742,4)	

 \oplus

te se enoitqmuseA

13. Pension Liability

are shown below. of the LGPS as at 31 March 2007. The results of the actuarial assessment commissioned a qualified independent actuary to carry out an assessment For the purposes of Financial Reporting Standard 17, The Rent Service

	Total value of Liabilities
	Present Value of Unfunded Liabilities
	Present Value of Scheme Liabilities
	Estimated Employer Assets
	Net pensions deficit as at
	lstoT
	dseJ
	Property
	Bonds
	Equities
d %	
г	stezzA
	Discount rate
	Pension increases
	Salary increases
	Inflation

Tinancial statements is explained on page 77. The implication for the going concern basis for the preparation of the

Net Pension Deficit

(468,8)	(742,4)	Deficit at end of the year
612	3,714	Actuarial Gains
141	491	Other Finance Costs
(114)	(11)	Impact of settlements and curtailments
(32)	-	Past Service Costs
50	50	Contributions in respect of Unfunded Benefits
3,288	5'622	Employer Contributions
(678,1)	(2,182)	Current Service Costs
(070,11)	(48,8)	Deficit at beginning of the year
31/03/2000 31/03/2000	31/03/2007 31/03/2007	Movement in Deficit During the Year
612	3,714	Actuarial gain in Pension Plan
7+0,3)	ΟΖΕ'Ε	Present Value of the Scheme Liabilities Present Value of the Scheme Liabilities
97)	(901)	zsperience losses arising on the scheme liabilities
6,818	449	Actual return less expected return on pension scheme assets
31/03/2000	31/03/2007 31/03/2007	o frametic of Anount Recognised in Statement of Recognised in Statement of Recognised in Statement of Recognise
14	197	steoD notration Det Administration
(2,448	(2,720)	Interest on Pension Scheme Liabilities
5'286	121'8	Expected Return on Employer Assets
31/03/2006	31/03/2007 31/03/2007	steoD noitsrtainimbA rented to Otherstration Costs
5,022	2,193	Total Operating Charge
711		Curtailments and Settlements
36	-	Sast Service Costs
878,1	2,182	Current Service Costs
£,000 31/03/2009	000, 3 2007/20/12	Amounts charged to staff cost

Amounts charged to staff cost

Current Service Costs

Past Service Costs

Curtailments and Settlements

Total Operating Charge

Amounts charged to Other Administration Co

Expected Return on Employer Assets

Interest on Pension Scheme Liabilities

Net Administration Costs

Analysis of Amount Recognised in Statement **Recognised Gains and Losses**

Actual return less expected return on pension scheme assets

Experience losses arising on the scheme liabilitie

Changes in Financial Assumptions Underlying the Present Value of the Scheme Liabilities

Actuarial gain in Pension Plan

Movement in Deficit During the Year

Deficit at beginning of the year

Current Service Costs

Employer Contributions

Contributions in respect of Unfunded Benefits

Past Service Costs

Impact of settlements and curtailments

Other Finance Costs

Actuarial Gains

Deficit at end of the year

Financial Statements | 13

 \oplus

 \oplus

	31/03/2007 £'000	31/03/2006 £'000
	2,182	1,873
	_	35
	11	114
	2,193	2,022
osts	31/03/2007 £'000	31/03/2006 £'000
	3,171	2,589
	(2,720)	(2,448)
	451	141
t of	31/03/2007 £'000	31/03/2006 £'000
	449	5,812
ies	(105)	(46)
he		(10)
no	3,370	(5,047)
	3,714	719
	31/03/2007 £'000	31/03/2006 £'000
	(8,894)	(11,040)
	(2,182)	(1,873)
	2,655	3,288
	20	20
	-	(35)
	(11)	(114)
	451	141
	3,714	719
	(4,247)	(8,894)

- +

Financial Statements

History of Experience Gains and Losses	31/03/2007 £'000	31/03/2006 £'000	31/03/2005 £'000	31/03/2004 £'000	31/03/2003 £'000
Difference Between the Expected and Actual Return on Assets	449	5,812	923	1,944	(4,493)
Value of Assets	51,424	45,929	33,660	16,129	11,074
Percentage of Assets	0.9%	12.7%	2.7%	12.1%	(40.6%)
Experience (Losses)/Gains on Liabilities	(105)	(46)	(253)	(44)	7
Total Present Value of Liabilities	55,671	54,823	44,700	19,954	16,712
Percentage of the Total Present Value of Liabilities	(0.2%)	(0.1%)	(0.6%)	(0.2%)	0.0%
Actuarial (Losses) / Gains Recognised in SRGL	3,714	719	(6,715)	1,900	(4,486)
Total Present Value of Liabilities	55,671	54,823	44,700	19,954	16,712
Percentage of the Total Present Value of Liabilities	6.7%	(1.0%)	(15.0%)	9.5%	(26.8%)

14. Revaluation Reserve

	2006-07 £'000	2005-06 £'000
Balance at 1 April	355	292
Arising on revaluation during the year	40	63
	395	355

The revaluation reserve reflects the unrealised element of the cumulative balance of indexation and revaluation adjustments.

The revaluation reserve reflects the unrealised element of the cumulative balance of indexation and revaluation adjustments.

322	<u>968</u>	
63	40	Arising on revaluation during the year
562	322	Balance at 1 April
ξ،000 Σ002-06	τ. 5006-07 2006-07	

£'000 31/03/2003	31/03/2004 31/03/2004	£,000 31/03/2002	31/03/2000	000'3 7002/20/15	listory of Experience Gains and Losses
(4,493)	740,1	623	5,812	644	Difference Between the Expected Difference Betwen on Assets
₽Z0'II	16,129	33'660	42'656	£1,424	stessA to euls'
(%9.04)	%1.21	%7.2	%7.21	%6'0	ercentage of Assets
L	(44)	(523)	(97)	(301)	snias)/Gains ni Liabilities
217,81	19,954	002'77	24,823	22'95	otal Present Value of Liabilities
%0`0	(%2.0)	(%9.0)	(%٢.0)	(%2.0)	'ercentage of the Total Present 'alue of Liabilities
(984,4)	006ʻl	(317,8)	612	3,714	,ctuarial (Losses) / Gains Recognised in SRGL
217,81	796'6L	002,44	24'853	129'99	seitilidai to eulaV treserd lato
(%8.8%)	%9`6	(%0.21)	(%0.٢)	%2'9	Percentage of the Total Present Alue of Liabilities

ztnamatst Isionsni-T

14. Revaluation Reserve

The Rent Service Annual Report and Accounts

 \oplus

15. Notes to the Cash Flow Statement

(32'031)	(34,142)		Net cash outflow from operating activities
(012)	(580)	12	Use of provisions
(067)	(671)	8	Adjust for movements in working capital other than cash
2,662	5,383	23 & 3	Adjust for non-cash transactions
(36,493)	(32,772)		Net operating cost
	· ·	operating cash flows	(a) Reconciliation of net operating cost to
€،000 5002-00	€,000 5006-07	əĵoN	

expenditure and financial investment	lstiqsɔ to sisylsnA (d)
--------------------------------------	-------------------------

(896)	(267,1)		Net cash outflow from investing activities
(068)	(02,1)	L	Tangible fixed asset additions
(23)	(283)	9	snoitibbs tesss bexit eldipnstnl

_	_	
of financing	sisyisnA ((ວ)

33,626	106'2E		Deinsnsnsteing
33'626	106'2E	50	From Consolidated Fund (Supply): current year

(d) Reconciliation of Net Cash Requirement to increase/(decrease) in cash

(2,374)	096ʻL	OL	
33'656	106'28	50	From Consolidated Fund (Supply): current year
(36,000)	(32'641)	21	Met Cash Requirement

16. Capital Commitments

provision has been made in these accounts were as follows: The Contracted capital commitments at 31 March 2007 for which no

		Electronic Intertace System
€،000 5002-00	£،000 5006-07	

	 Electronic Interface System
61	metav2 epetretal pigortpel3

15. Notes to the Cash Flow Statement

Electronic Interface System

Financial Statements | **115**

 \oplus

	Note	2006-07 £'000	2005-06 £'000
(a) Reconciliation of net operating cost to	operating	cash flows	
Net operating cost		(35,772)	(36,493)
Adjust for non-cash transactions	2a & 3	2,383	2,662
Adjust for movements in working capital other than cash	8	(173)	(490)
Use of provisions	12	(580)	(710)
Net cash outflow from operating activities		(34,142)	(35,031)
(b) Analysis of capital expenditure and fin	ancial inve	stment	
Intangible fixed asset additions	6	(583)	(73)
Tangible fixed asset additions	7	(1,209)	(890)
Net cash outflow from investing activities		(1,792)	(963)
(c) Analysis of financing	1	I	
From Consolidated Fund (Supply): current year	20	37,901	33,626
Net Financing		37,901	33,626
(d) Reconciliation of Net Cash Requirement	nt to increa	se/(decrease) in cash	
Net Cash Requirement	17	(35,941)	(36,000)
From Consolidated Fund (Supply): current year	20	37,901	33.626
·····	10	1,960	(2,374)

16. Capital Commitments

The Contracted capital commitments at 31 March 2007 for which no provision has been made in these accounts were as follows:

2006-07 £'000	2005-06 £'000
	12
	12

Financial Statements | 115

17. Reconciliation of net cash requirement

	2006-07 £'000	2005-06 £'000
Cash Payments	37,032	36,754
Cash Receipts	(1,091)	(754)
Net Cash Requirement	35,941	36,000

18. Commitments under operating leases

		2006-07		2005-06	
	Land & Buildings £'000	Other £'000	Land & Buildings £'000	Other £'000	
At 31 March the Agency was committed to making the following payments during the next year in respect of operating leases expiring:					
Within one year	89	48	14	13	
Between one and five years	594	138	726	115	
After five years	2,211		2,263		
	2,894	186	3,003	128	

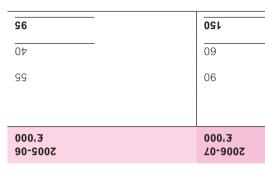
19. Contingent Liabilities

There are a number of legal claims against The Rent Service, the outcome of which cannot at present be stated with certainty. None of these claims have been settled. A cost of £90,000 has been estimated based on previous experience of similar claims. A cost of £60,000 has also been estimated for two pending Employment Tribunal cases. These costs have not been provided for in these financial statements.

	2006-07 £'000	2005-06 £'000
Costs associated with pending Judicial Reviews, and Employment Tribunal cases:		
Legal costs	90	55
Payment to individuals	60	40
	150	95

116 | The Rent Service Annual Report and Accounts

 \oplus



not been provided for in these financial statements. estimated for two pending Employment Tribunal cases. These costs have previous experience of similar claims. A cost of £60,000 has also been have been settled. A cost of £90,000 has been estimated based on of which cannot at present be stated with certainty. None of these claims There are a number of legal claims against The Rent Service, the outcome

128	3'003	981	2,894	-
_	2,263	- -	2,211	After five years
911	726	138	769	Between one and five years
13	14	48	68	Within one year
				At 31 March the Agency was committed to making the following payments during the next year in respect of operating leases expiring:
000'3	spriblina 000'3	000,3	sgniblin8 000'3	
Other	s puel	Other	8 bnsJ	
5005-06		2006-07		

36,000	32'04'	Jet Cash Requirement
(754)	(160,1)	Cash Receipts
792'98	37,032	stnemyash Payments
ξ،000 Σ002-00	£,000 \$	

17. Reconciliation of net cash requirement

\oplus

18. Commitments under operating leases

19. Contingent Liabilities

nployment Tribunal cases:	u
bras associated with pending Judicial Reviews, and	\mathcal{C}

regal costs

Payment to individuals

changes in general fund 20. Reconciliation of net operating cost to

(361,01)		(813,4)		
(48,8)		(742,4)		Pension Reserve
(105,1)		(172)		General Fund
				The above balance comprises:
(301,01)		(4,518)		General Fund
(186,2)		229'9		lncrease / (Decrease) in the General Fund
	(227)	-	(691)	Notional Costs
	33,626		106,75	Financing from the Consolidated Fund
	(9)		(_)	Payable to Consolidated Fund
	612		3,714	Pension Reserve actuarial gains
	(564,85)		(35,772)	Net operating cost for the year
(418,7)		(361,01)		General Fund at 1 April
000'3	000'3	000,3	000, 3	
200 2 -09		20-9002		

21. Statement of movement on Government Funds

(0 1 8,9)	(4,123)		Slosing Funds Balance
(186,2)	778,8	50	Movement on General Fund
63	40	14	Movement on Revaluation Reserve
(7,522)	(048,9)		Opening Funds Balance
£،000 5002-00	£,000 5006-07	əĵoN	

22. Authorised Date for Issue

and Pensions. by The Rent Service's management to the Secretary of State for Work tor issue. This is the date on which the certified accounts are despatched The Rent Service to disclose the date on which the accounts are authorised Commons by the Secretary of State for Work and Pensions. FRS 21 requires The Rent Service's financial statements are laid before the House of

Financial Statements | 17

 \oplus

20. Reconciliation of net operating cost to changes in general fund

	Note	2006-07 £'000	2005-06 £'000
Opening Funds Balance		(9,840)	(7,522)
Movement on Revaluation Reserve	14	40	63
Movement on General Fund	20	5,677	(2,381)
Closing Funds Balance		(4,123)	(9,840)

	Note	2006- £'0		2005-06 £'000
Opening Funds Balance		(9,84	40)	(7,522)
Novement on Revaluation Reserve	14		40	63
Novement on General Fund	20	5,6	377	(2,381)
Closing Funds Balance		(4,12	23)	(9,840)

21. Statement of movement on Government Funds

General Fund at 1 April

Notional Costs

General Fund

Net operating cost for the year Pension Reserve actuarial gains Payable to Consolidated Fund

Financing from the Consolidated Fund

The above balance comprises:

General Fund

and Pensions.

Pension Reserve

Increase / (Decrease) in the General Fund

	2006-07		2005-06
£'000	£'000	£'000	£'000
	(10,195)		(7,814)
(35,772)		(36,493)	
3,714		719	
(7)		(6)	
37,901		33,626	
(159)		(227)	
	5,677		(2,381)
	(4,518)		(10,195)
	(271)		(1,301)
	(4,247)		(8,894)
	(4,518)		(10,195)

22. Authorised Date for Issue

The Rent Service's financial statements are laid before the House of Commons by the Secretary of State for Work and Pensions. FRS 21 requires The Rent Service to disclose the date on which the accounts are authorised for issue. This is the date on which the certified accounts are despatched by The Rent Service's management to the Secretary of State for Work

Financial Statements | 117

The authorised date for issue is 20 July 2007.

23. Related-Party Transactions

During 2006-07 The Rent Service was an Executive Agency of the Department for Work and Pensions (DWP). The DWP is regarded as a related party. During the year, the Agency has had various material transactions with the DWP.

During the year ended 31 March 2007, none of the Board Members, members of the key management staff or other related parties has undertaken any transactions with the Agency.

24. Financial Instruments

The Agency's treasury operations are governed by the Rent Act 1977 as supplemented by the Framework Document agreed with DWP, which has been approved by HM Treasury.

Due to the non-trading nature of the Agency's activities and the way in which government agencies are financed, The Rent Service is not exposed to the degree of financial risk faced by business entities. The Agency has very limited powers to borrow or invest surplus funds. Financial assets and liabilities are generated by day to day operational activities and are not held to change the risks facing the Agency in undertaking its activities.

i. Interest rate risk

The Agency finances its operations totally through RfR2F. Cash is deposited monthly into the Agency's main bank account held at Office of HM Paymaster General by DWP. No interest is payable on this account.

ii. Liquidity risk

 \oplus

Resources voted annually by Parliament finance the Agency's gross running costs and capital expenditure requirements. The Agency is not therefore exposed to significant liquidity risks.

iii. Foreign currency risk

The Agency has no dealings in foreign currency and therefore is not exposed to any foreign currency risk.

> Printed in the UK for The Stationery Office Limited on behalf of the Controller of Her Majesty's Stationery Office ID5563058 07/07

Printed on Paper containing 75% recycled fibre content minimum.

118 | The Rent Service Annual Report and Accounts

Printed on Paper containing 75% recycled fibre content minimum.

exposed to any toreign currency risk. The Agency has no dealings in foreign currency and therefore is not

of HM Paymaster General by DWP. No interest is payable on this account. deposited monthly into the Agency's main bank account held at Office The Agency tinances its operations totally through RtR2F. Cash is

to change the risks facing the Agency in undertaking its activities. liabilities are generated by day to day operational activities and are not held limited powers to borrow or invest surplus tunds. Financial assets and degree of financial risk faced by business entities. The Agency has very government agencies are tinanced, The Rent Service is not exposed to the Due to the non-trading nature of the Agency's activities and the way in which

peen approved by HM Treasury. supplemented by the Framework Document agreed with DWP, which has The Agency's treasury operations are governed by the Rent Act 1977 as

undertaken any transactions with the Agency. members of the key management staff or other related parties has During the year ended 31 March 2007, none of the Board Members,

the year, the Agency has had various material transactions with the DWP. for Work and Pensions (DWP). The DWP is regarded as a related party. During During 2006-07 The Rent Service was an Executive Agency of the Department

\oplus

The authorised date for issue is 20 July 2007.

23. Related-Party Transactions

24. Financial Instruments

i. Interest rate risk

ii. Liquidity risk

therefore exposed to significant liquidity risks. running costs and capital expenditure requirements. The Agency is not Resources voted annually by Parliament tinance the Agency's gross

iii. Foreign currency risk

ID2263058 on behalf of the Controller of Her Majesty's Stationery Office Printed in the UK for The Stationery Office Limited