

May 2022

DWP research report no. 1031

A report of research carried out by RAND Europe on behalf of the Department for Work and Pensions.

Crown copyright 2022.

You may re-use this information (not including logos) free of charge in any format or medium, under the terms of the Open Government Licence. To view this licence, visit http://www.nationalarchives.gov.uk/doc/open-government-licence/ or write to the Information Policy Team, The National Archives, Kew, London TW9 4DU, or email psi@nationalarchives.gov.uk.

This document/publication is also available on our website at: https://www.gov.uk/government/organisations/department-for-work-pensions/about/research#research-and-analysis-publications

If you would like to know more about DWP research, email socialresearch@dwp.gov.uk

First published July 2023.

ISBN: 978-1-78659-532-4

Views expressed in this report are not necessarily those of the Department for Work and Pensions or any other government department.

Executive summary

This report summarises evidence on living together fraud and error (LTFE) and the social and economic context in which LTFE is embedded, with a view to informing DWP's living together policy and its application to reserved GB benefits. LTFE refers to situations where a claimant has a partner but is receiving benefits as a single person (whether intentionally – i.e. fraud – or due to error). LTFE is a widespread issue in the UK, costing the taxpayer an estimated £760m per year. The evidence review on which this report is based employed a literature search (quick scoping review) complemented by in-depth interviews with subject experts.

Although claims for Universal Credit (UC) are made on an individual basis, in couple households both partners' circumstances are taken into consideration in determining the benefit amount. Reflecting the economies of scale associated with living with a partner, the couple rate is lower than the amount paid to single adults. DWP guidance on Living Together as a Married Couple (LTAMC)² is used by decision makers to assess whether unmarried adults living in the same household are a couple. UC payments are usually paid to one adult in the household, although under certain circumstances (e.g. domestic abuse) separate payments may be made to each partner.

An important finding from this evidence review is that there is little evidence on LTFE and how this is shaped by living together policy. Despite the lack of direct evidence, the wider literature points to factors that may affect or contribute to LTFE. Research suggests that living together policy may discourage some people from living with a partner (although there is scarce evidence on whether these factors also contribute to LTFE). Claimants may be concerned about the financial implications of being jointly assessed with a partner, for example whether their income will go down (reflecting the couple rate) and whether they will have full access to benefit income and control over how it is spent (particularly if UC is paid to a partner). However, conclusions about the effects of living together policy on claimant experiences and behaviour should be taken as indicative only, due to the lack of direct evidence on this topic.

Living together policy inevitably reflects assumptions and expectations about who will financially support each other, and in what circumstances. Certain principles underpinning living together policy may be out of step with the behaviour and preferences of some couples. For instance, living together policy is based on the idea that couples pool resources and that financial support in couples is coterminous with living together, but evidence suggests that, increasingly, couples choose to keep their income separate. However, there is a lack of direct evidence on how changing social norms and behaviours contribute to LTFE, so conclusions must remain tentative.

¹ UK Government (2021) 'Fraud and error in the benefit system for financial year ending 2021' (viewed on 2 March 2022) <a href="https://www.gov.uk/government/statistics/fraud-and-error-in-the-benefit-system-financial-year-2020-to-2021-estimates/fraud-and-error-in-the-benefit-system-for-financial-year-ending-2021#def-1

² UK Government (2013) 'Advice for decision makers: staff guide', Chapter E4, Universal credit – Living Together as a Married Couple, London: Department for Work and Pensions (viewed on 6 May 2022) https://assets.publishing.service.gov.uk/government/uploads/system/uploads/attachment_data/file/661551/adme4.pdf

Drawing on the available evidence, this report considers whether there is scope to reform living together policy with a view to reducing LTFE. Reflecting the complexity of the issue and the lack of policy evaluations in this space, the policy discussion is descriptive rather than directive (i.e. no recommendations are made). Reducing reliance on household means-testing represents one option for reform, for instance by taking certain components out of UC and establishing them as separate, individual benefits. However, household means-testing is designed to target support to those most at risk of experiencing financial hardship (who are disproportionately adults living without a partner). Another policy option is to only take a partner's income into consideration above a certain threshold of individual income. This would in effect mean that the couple rate for UC would only apply to those earning above this threshold. Widening the circumstances in which split payments can be used or making this the default might also help to address LTFE. Finally, it has been suggested that DWP could introduce a transition period in which couples do not have to undergo joint assessment. This would entail an initial period, for example the first six months that the couple is living together, when the partners can still be assessed individually if they choose to be.

Contents

Ack	nowledgements	6
The	authors	7
Glos	ssary	8
Abb	previations	10
Вох	es	11
Figu	ures	12
Tab	oles	13
1.	Introduction	14
2.	The changing context of living together fraud and error	20
3.	UK policy and living together fraud & error	35
4.	Options for policy reform	49
5.	Conclusions	62
Ann	nex 1: Search protocol	64
Ann	nex 2: Interview topic guide	69

Acknowledgements

This research was commissioned by DWP. Grateful thanks are owed to the following experts who took part in an interview (in alphabetical order): Dr Silva Avram, Fran Bennett, Dr Julia Carter, Professor Simon Duncan, Dr Michael Fletcher, Professor John Haskey, Professor Sue Himmelweit, Dr Rita Griffiths, Miranda Phillips, Professor Holly Sutherland. Thanks are also owed to RAND Europe colleagues Lillian Flemons and Lucy Hocking, for their helpful feedback on work produced for this study. All interviewees gave their permission to be named in this report.

The authors

Dr Madeline Nightingale, RAND Europe Giulia Lanfredi, RAND Europe Joanna Hofman, RAND Europe Lucy Gilder, RAND Europe Dr Chris van Stolk, RAND Europe

Glossary

Benefit error (claimant error): This refers to when a claimant unintentionally claims a benefit they are not entitled to – either because they have provided inaccurate or incomplete information or because they have failed to report a change in their circumstances promptly – but DWP assesses the claimant's intent as having been not fraudulent.

Source: National Audit Office (2015)³

Benefit error (official error): This refers to when DWP pays the wrong amount because of a lack of action, delay or mistaken assessment by DWP, a Local Authority or Her Majesty's Revenue and Customs.

Source: National Audit Office (2015)⁴

Benefit fraud: This refers to when a claimant intentionally claims a benefit they are not entitled to, for example by deliberately providing false information or withholding information.

Fraud occurs when the following three conditions apply:

- 1. the claimant does not meet basic conditions for receipt of the benefit or the rate of benefit
- 2. it is reasonable to expect the claimant to be aware of the effect on their entitlement of providing incomplete or wrong information
- 3. benefit is stopped or reduced as a result of DWP's review

Source: National Audit Office (2015)⁵

Benefit unit (or unit of assessment): This refers to the unit that is used for the purposes of calculating benefit entitlement or payment; it could be a single claimant, a couple (joint claimants) or a household (joint claimants).

Source: UK Government (2013)6

Individualisation: A fully individualised means-tested social security system would have the following four main aspects:

 each person would have an individual right to claim financial support, and no one would be able to claim support simply as an adult dependent of another claimant

³ National Audit Office (2015) 'Understanding fraud and error in benefits and tax credits: a primer', London: Department for Work and Pensions (viewed on 4 May 2022) https://www.nao.org.uk/wp-content/uploads/2015/09/Understanding-fraud-and-error-a-primer.pdf

⁴ National Audit Office (2015) 'Understanding fraud and error in benefits and tax credits: a primer', London: Department for Work and Pensions (viewed on 4 May 2022) https://www.nao.org.uk/wp-content/uploads/2015/09/Understanding-fraud-and-error-a-primer.pdf

primer.pdf

5 National Audit Office (2015) 'Understanding fraud and error in benefits and tax credits: a primer', London: Department for Work and Pensions (viewed on 4 May 2022) https://www.nao.org.uk/wp-content/uploads/2015/09/Understanding-fraud-and-error-a-primer.pdf

primer.pdf

⁶ UK Government (2013) 'Advice for decision makers: staff guide', Chapter E2, Benefit unit, awards and maximum amount, London: Department for Work and Pensions (viewed on 5 May 2022)

https://assets.publishing.service.gov.uk/government/uploads/system/uploads/attachment_data/file/1040207/adme2.pdf

- assessments of financial need would take place on an individual basis, without taking into account the needs or resources of other adults in the family or household
- the award would cover the needs of that individual only and would not include any payments for adult 'dependants'
- payments would be made to the individual, so that each individual adult would receive money in their own right

In technical terms, this means that the individual becomes the assessment unit, the resource unit and the payment unit.

Source: Millar (2004)⁷

Living together fraud and error: This refers to cases where a claimant declares to be single when they actually live with another person and maintain a joint household.

Source: DWP (2020)8

Means-tested benefits (or conditional benefits): This is a type of selective benefit (cash transfers and services limited to individuals or households with limited resources), access to which requires the DWP to check applicants' resources (i.e. incomes, assets or both).

Source: Gugushvili and Hirsch (2014)9

Universal benefits (or unconditional benefits): These are cash transfers or services that are available to all citizens or residents or to large categories of citizens (e.g. pensioners) without a means-testing requirement or other form of selectivity. The term 'universal' encompasses some benefits that to do not go to everybody – they may be demographically targeted or dependent on prior contributions, without being specifically targeted at less well-off households.

Source: Gugushvili and Hirsch (2014)¹⁰

Millar, J (2004) 'Squaring the circle? Means testing and individualisation in the UK and Australia', Social Policy and Society, 3 (1), 67-74

Department for Work and Pensions (2020) 'Fraud and error in the benefit system: background information and methodology', London: Department for Work and Pensions (viewed on 5 May 2022)

https://assets.publishing.service.gov.uk/government/uploads/system/uploads/attachment_data/file/888425/fraud-and-error-statistics-background-and-methodology-revised-29-may-2020.pdf

⁹ Gugushvili, D and Hirsch, D (2014) 'Means-tested and universal approaches to poverty: international evidence and how the UK compares', working paper 640, Loughborough: Centre for Research in Social Policy

¹⁰ Gugushvili, D and Hirsch, D (2014) 'Means-tested and universal approaches to poverty: international evidence and how the UK compares', working paper 640, Loughborough: Centre for Research in Social Policy

Abbreviations

APA	Alternative payment arrangement
DM	Decision makers
DWP	Department for Work and Pensions
EU	European Union
EU-SILC	European Union Statistics on Income and Living Conditions
JSP	Jobseeker Payment
LAT	Living apart together
LTAHAW	Living Together as Husband and Wife
LTAMC	Living Together as a Married Couple
LFT	Living together fraud
LTFE	Living together fraud and error
OECD	Organisation for Economic Co-operation and Development
ONS	Office for National Statistics
QSR	Quick scoping review
UC	Universal Credit
YA	Youth Allowance

Boxes

Box 2.1: Economic models explaining the division of household finances	33
Box 3.1: Historical evolution of the cohabitation rule	38
Box 4.1: Options for policy reform	49
Box 4.2: International example: Australia	52
Box 4.3: International example: New Zealand	57
Box A1.1: Research questions	64
Box A1.2: Data sources	65

Figures

Figure 2.1: Marriage rates in England and Wales (1972 to 2018)	23
Figure 2.2: Divorce rates in England and Wales (1972 to 2019)	25
Figure 2.3: Rate of people at risk of poverty in the UK, by household type (20	
2018)	
= • · • / · · · · · · · · · · · · · · · ·	

Tables

Table 1.1: Definitions of fraud and error in the welfare system	14
Table 1.2: Rate of fraud and error (2019 to 2021), in terms of percentage of	
expenditures overpaid and underpaid	15
Table 1.3: Main reasons for Universal Credit fraud overpayments (2021)	15
Table 1.4: Universal Credit overpayments due to living together fraud and error (20 and 2021)	
Table 2.1: Trends in household formation in the UK and EU (2010 to 2020)	
Table A1.1: Search terms that we used in our search (Google Scholar and Web of	
Science)	66
Table A1.2: Inclusion and exclusion criteria	67
Table A1.3: Data extraction tool	67

1. Introduction

This report presents findings from an evidence review conducted by RAND Europe on behalf of the Department for Work and Pensions (DWP) about household formation and LTFE in the UK and other OECD¹¹ countries.

Living together fraud and error

Benefit fraud is where the conditions for receipt of benefit (or the rate of benefit in payment) are not being met and the claimant can reasonably be expected to be aware of this. ¹² The distinction between welfare fraud and error (**Table 1.1**) relates to whether behaviour is deliberate or reflects an unintentional mistake on behalf of claimants or officials. Welfare fraud and error can result in overpayment, reducing the money available for other government services, or underpayment, reducing the amount that claimants receive, potentially causing hardship and distress. ¹³ Both fraud and error create administrative costs for departments as they try to identify and correct errors. ¹⁴

Table 1.1: Definitions of fraud and error in the welfare system

Name	Definition
Fraud	People deliberately declare false information or withhold information in a claim
Claimant error	People mistakenly declare the wrong information in a claim
Official error	Departmental staff make mistakes when checking awards or do not respond quickly in processing information

Source: National Audit Office 15

The rate of overpayment and underpayment for all UK benefits and UC is shown in **Table 1.2.** Across all benefits, overpayment represented 3.9% of expenditure in 2021, compared with 2.1% in 2019. For UC, the overpayment rate was 14.5% in 2021, compared with 8.7% in 2019.

¹¹ Organisation for Economic Co-operation and Development (viewed on 4 May 2022) https://www.oecd.org/about/members-and-partners/

and-partners/

12 UK Government (2021) 'Fraud and error in the benefit system for financial year ending 2021' (viewed on 2 March 2022)
https://www.gov.uk/government/statistics/fraud-and-error-in-the-benefit-system-financial-year-2020-to-2021-estimates/fraud-and-error-in-the-benefit-system-for-financial-year-ending-2021#def-1

13 National Audit Office (2015) 'Understanding fraud and error in benefits and tax credits: a primer', London: Department for

¹³ National Audit Office (2015) 'Understanding fraud and error in benefits and tax credits: a primer', London: Department for Work and Pensions (viewed on 4 May 2022) https://www.nao.org.uk/wp-content/uploads/2015/09/Understanding-fraud-and-error-a-primer.pdf

error-a-primer.pdf

14 National Audit Office (2015) 'Understanding fraud and error in benefits and tax credits: a primer', London: Department for Work and Pensions (viewed on 4 May 2022) https://www.nao.org.uk/wp-content/uploads/2015/09/Understanding-fraud-and-error-a-primer.pdf

error-a-primer.pdf

15 National Audit Office (2015) 'Understanding fraud and error in benefits and tax credits: a primer', London: Department for Work and Pensions (viewed on 4 May 2022) https://www.nao.org.uk/wp-content/uploads/2015/09/Understanding-fraud-and-error-a-primer.pdf

Table 1.2: Rate of fraud and error¹⁶ (2019 to 2021), in terms of percentage of expenditures overpaid and underpaid

Overpaid	2019	2020	2021
All benefits	2.1%	2.4%	3.9%
Universal Credit	8.7%	9.4%	14.5%
Underpaid	2019	2020	2021
All benefits	1.1%	1.1%	1.2%
Universal Credit	1.3%	1.1%	1.4%

Source: DWP¹⁷

LTFE refers to situations where a claimant has a partner but is receiving benefits as a single person. LTFE was the third-largest reason for UC overpayments in 2020 and 2021, as illustrated in Table 1.3.

Table 1.3: Main reasons for Universal Credit fraud overpayments (2021)

	Total overpayments	Overpayments due to
		fraud
Self-employed earnings fraud	3.8%	3.6%
Capital	2.5%	2.2%
Living together fraud and error	2.0%	2.0%

Source: DWP¹⁸

UC overpayments related to living together were higher in 2021 than in 2020 (£760m compared with £215m), as illustrated in Table 1.4.

Table 1.4: Universal Credit overpayments due to living together fraud and error (2020 and 2021)

Overpayments	2020	2021
Amount	£215m	£760m
Percentage	1.2%	2.0%

Source: DWP¹⁹

¹⁶ Sum of fraud, claimant error and official error.

¹⁷ UK Government (2021) 'Tables: fraud and error in the benefit system, 2020 to 2021 estimates (XLS)' (viewed on 4 May 2022) https://www.gov.uk/government/statistics/fraud-and-error-in-the-benefit-system-financial-year-2020-to-2021-estimates

¹⁸ UK Government (2021) 'Tables: fraud and error in the benefit system, 2020 to 2021 estimates (XLS)' (viewed on 4 May 2022) https://www.gov.uk/government/statistics/fraud-and-error-in-the-benefit-system-financial-year-2020-to-2021-estimates

19 UK Government (2021) 'Tables: fraud and error in the benefit system, 2020 to 2021 estimates (XLS)' (viewed on 4 May 2022)

https://www.gov.uk/government/statistics/fraud-and-error-in-the-benefit-system-financial-year-2020-to-2021-estimates

Living together policy

Although claims for UC are made on an individual basis, in couple households, both partners' circumstances are taken into consideration in determining the benefit amount. Reflecting the economies of scale associated with living with a partner, the couple rate is lower than the amount paid to single adults.

The current DWP definition in legislation classifies couples living together as either:

a. two people who are married to, or civil partners of, each other and are members of the same household

or

b. two people who are not married to, or civil partners of, each other but are Living Together as a Married Couple

DWP guidance on LTAMC²⁰ is used by decision makers to assess whether unmarried adults living in the same household are a couple. UC payments are usually paid to one adult in the household, although under certain circumstances separate payments may be made to each partner. DWP's living together policy is described in more detail in **Chapter 3**.

Research questions

The aim of this evidence review is to gather evidence on how the UK's LTAMC policy affects LTFE and how this relates to such contextual factors as changing social attitudes, gender relations and patterns of household formation. While the review focuses on the UK context, where possible international evidence is used to locate the UK in an international perspective, drawing on examples from other OECD countries.²¹

This evidence review seeks to answer five research questions:

- 1. What are the prevailing attitudes and approaches to household formation in the UK and internationally (OECD countries)?
 - a. Do these attitudes impact on the dynamic cycle of household formation and break up?
 - b. Do these approaches impact welfare fraud and error rates?
- 2. How can a household or benefit unit be defined in social policy?
 - a. What are the criteria for a stable or unstable household unit in the UK?
 - b. What types of households are re-partnering in the UK?
 - c. How does this compare with international policy (OECD countries)?

 Does this impact on welfare fraud and error rates?
- 3. What is the relationship between household composition and household finances?

²⁰ UK Government (2013) 'Advice for decision makers: staff guide', Chapter E4, Universal credit – Living Together as a Married Couple', London: Department for Work and Pensions (viewed on 6 May 2022)

https://assets.publishing.service.gov.uk/government/uploads/system/uploads/attachment_data/file/661551/adme4.pdf

21 Organisation for Economic Co-operation and Development (viewed on 4 May 2022) https://www.oecd.org/about/members-and-partners/

- a. Is it shaped by socio-economic, geographical or age factors?
- b. How has this changed over time?
- c. How does this compare internationally (OECD countries)? Is this reflected in social policy?

4. What is the role of women in the household?

- a. Do women want, need or seek financial independence from male partners?
- b. Has this changed over time? And is this represented in UK and international social policy (OECD countries)?
- c. How does this impact on welfare fraud and error rates?
- 5. Does the living together policy affect partnering and cohabitation decisions? If so, how?

Methodology

This evidence review is based on a review of literature and in-depth interviews with experts.

Literature review

Two quick scoping reviews (QSRs) were conducted, one focusing on how to define the household or benefit unit for the purposes of social policy and the other on broader social and economic changes: household formation and composition, household finances and money management. QSR was chosen over more systematic approaches to evaluating evidence (i.e. systematic review, rapid evidence assessment) because of the broad scope of the research and the fact that critically appraising the evidence was not a key consideration for this study.²² The choice of QSR was also informed by pragmatic considerations about the timeline of the research, which took place between November 2021 and March 2022.

The QSRs focused on sources published in English, relating to the UK or other OECD countries and published between 2011 and 2021. The search strategy is outlined in **Annex 1**. Additional sources were identified via snowballing,²³ including some highly relevant sources published prior to 2011. Additional targeted searches were conducted to follow up on areas of interest where fewer sources were identified from the structured search, for instance living together policies in other countries.

After being assessed against inclusion and exclusion criteria, data from included sources were input in a data extraction template in Excel (see **Annex 1**), enabling systematic analysis against key themes and questions.

In-depth interviews with experts

Interviews were conducted to complement the QSRs and fill any outstanding gaps in understanding of the LTAMC policy, its effects on LTFE or the role of contextual

²² Collins, AM Coughlin, D Miller, J and Kirk, S (2015) 'The production of quick scoping reviews and rapid evidence assessments: a how to guide', London: Department for Environment, Food and Rural Affairs https://assets.publishing.service.gov.uk/government/uploads/system/uploads/attachment_data/file/560521/Production_of_quick_scoping_reviews_and_rapid_evidence_assessments.pdf

²³ This term refers to using the reference list of one or more selected papers to identify additional papers that are relevant to the review.

factors. A total of 10 interviews were conducted, in February and March 2022. Interview participants were selected among academic and policy experts in the field of household formation and welfare fraud in the EU and OECD countries. Two main approaches were used to compile a list of potential interviewees:

- literature-based approach: authors of key bibliographical sources deemed particularly insightful during the literature review phase were shortlisted as potential interviewees
- snowballing approach: interviewees were asked for recommendations of other relevant experts to approach to take part in an interview

The list of potential interviewees was approved by DWP before experts were invited to take part in an interview. A total of 10 interviews were conducted to enable data to be gathered from experts with differing backgrounds and expertise, within a small and specialised research community.

Interviews were conducted remotely via Microsoft Teams and lasted approximately 60 minutes each. Interviews were semi-structured to enable comparability while allowing some flexibility to tailor the discussion according to the interests and expertise of the individual. The topic guide for the interviews can be found in **Annex 2**. Interviews were recorded (with the interviewee's permission) and the transcripts were analysed thematically.²⁴

Strengths and limitations of this evidence review

This study brings together the available evidence on LTFE in the UK context, providing a novel synthesis of current knowledge. The review was conducted in a structured, comprehensive and transparent way, drawing on evidence published in the past 10 years. The report is informed by interviews with key experts who are leading research and policy analysis in this area.

A number of limitations to this methodology should be noted. While it takes a structured approach, a QSR does not follow the same levels of rigour as a systematic review or rapid evidence assessment.²⁵ It is possible that certain relevant sources were missed, particularly those published prior to 2011. The focus on English-language sources may, likewise, have resulted in certain findings being excluded. Although the review focused on the past 10 years, some sources may have been published (or draw on data published) prior to important policy changes, such as the introduction of UC in 2013. In terms of the qualitative research, the study draws on a relatively small number of in-depth interviews; different viewpoints or additional findings might have emerged if the pool of interviewees had been larger.

As an evidence review, the study is constrained by the nature of the evidence available on the topic of household formation and LTFE. Relatively few studies addressing LTFE directly were identified as part of this evidence review, and literature in this area is predominantly comprised of small-scale, qualitative studies. In addition, the evidence

²⁴ Due to technical issues, one interview was not recorded. In this case, analysis was based on interview notes.

²⁵ Collins, AM Coughlin, D Miller, J and Kirk, S (2015) 'The production of quick scoping reviews and rapid evidence assessments: a how to guide', London: Department for Environment, Food and Rural Affairs https://assets.publishing.service.gov.uk/government/uploads/system/uploads/attachment_data/file/560521/Production_of_quick_scoping_reviews_and_rapid_evidence_assessments.pdf

gathered approached policy analysis mainly from a theoretical point of view, and there is a lack of empirical studies and policy evaluations in this area. While these studies generate rich data and valuable insights, no impact assessments of living together policy were identified from which to draw causal inferences. Conclusions about the effects of living together policy on claimant experiences and behaviour should therefore be taken as indicative rather than definitive.

Structure of this report

Drawing on evidence from the UK and other OECD countries, Chapter 2 summarises the changing context in which LTFE is situated in terms of household formation and composition, household finances and money management. Chapter 3 focuses on UK policy and how the configuration of the benefits system may affect or contribute to LTFE. Informed by evidence from the UK and overseas, Chapter 4 considers policy options that might be used to address or mitigate LTFE. Chapter 5 draws out key implications of the findings for LTAMC policy.

2. The changing context of living together fraud and error

This chapter summarises evidence from the UK and other OECD countries on the social and economic context in which LTFE is situated, focusing on patterns of household formation and composition, households at risk of experiencing financial hardship, and the management of money within households, including gendered roles and expectations. The sociodemographic changes described in this chapter set the backdrop for living together policy and LTFE. However, it was not possible to identify any evidence to link these changes directly to the policy context. The data and evidence presented in this chapter are intended to add contextual insights rather than to draw direct lessons about LTFE and living together policy.

Patterns of household formation and composition

Increase in the number of adults living without a partner

Data from the past 10 years show an increase in the number of households in the UK, driven by a surge in the number of people living alone.²⁶ These trends are observed across EU member states too. The latest Office for National Statistics bulletin²⁷ on families and households²⁸ estimated that in 2020 there were 27.8 million households in the UK²⁹, representing a 5.9% increase over the previous 10 years. The average household size in the UK was 2.4 people.³⁰ Overall, the number of people living alone (single-person households) in the UK has been growing at a rate of 4% over the past decade.³¹ A quantitative study focusing on demographic changes in the UK reported that the proportion of families with dependent children headed by a lone parent has tripled in the past 40 years.³² Furthermore, an EU study from 2012 based on an analysis of the European Union Statistics on Income and Living Conditions (EU-SILC) survey data found that the UK and Ireland had the highest rates of lone parents in the EU.³³

²⁶ Office for National Statistics (2021) 'Families and households in the UK: 2020' (viewed on 14 March 2022) https://www.ons.gov.uk/peoplepopulationandcommunity/birthsdeathsandmarriages/families/bulletins/familiesandhouseholds/202

^{0/27} Office for National Statistics (2021) 'Families and households in the UK: 2020' (viewed on 14 March 2022) https://www.ons.gov.uk/peoplepopulationandcommunity/birthsdeathsandmarriages/families/bulletins/familiesandhouseholds/202

On the Office for National Statistics defines a household as "one person living alone, or a group of people (not necessarily related) living at the same address who share cooking facilities and share a living room, sitting room and dining area. A household can consist of more than one family, or no families in the case of a group of unrelated people" (viewed on 25 March 2022)

https://www.ons.gov.uk/peoplepopulationandcommunity/birthsdeathsandmarriages/families/bulletins/familiesandhouseholds/201 2-11-01

²⁹ This figure refers to all households of all types.

³⁰ Office for National Statistics (2021) 'Families and households in the UK: 2020' (viewed on 14 March 2022) https://www.ons.gov.uk/peoplepopulationandcommunity/birthsdeathsandmarriages/families/bulletins/familiesandhouseholds/202

<sup>0
31</sup> Office for National Statistics (2021) 'Families and households in the UK: 2020' (viewed on 14 March 2022)
https://www.ons.gov.uk/peoplepopulationandcommunity/birthsdeathsandmarriages/families/bulletins/familiesandhouseholds/202

⁰ 32 Falkingham, J, Evandrou, M and Vlachantoni, A (2014) 'Exploring the link between demographic change and poverty in the UK', ESRC Centre for Population Change Working Paper 54, Southampton: University of Southampton (viewed on 04 May 2022) https://eprints.soton.ac.uk/368121/

³³ Chzhen, Y and Bradshaw, J (2012) 'Lone parents, poverty and policy in the European Union', Journal of European Social Policy, 22 (5), 487-506

Data by Eurostat³⁴ showed that during the decade 2010 to 2020, the total number of households in the EU increased by 7.2%. In 2020, the average household size in the EU was 2.3 people, and all member states recorded a decrease in the average number of persons per household in the past decade. Single-adult households (i.e. households consisting of only one adult, living with or without children) increased by 19.5% over the decade 2010 to 2020.

Table 2.1: Trends in household formation in the UK and EU (2010 to 2020)

Household formation	UK	EU
Increase in the number of households (2010 to 2020)	5.9%	7.2%
Average household size (2020)	2.4	2.3
Increase in single-adult households (2010 to 2020)	4%	19.5%

Source: ONS³⁵ and Eurostat³⁶

Fewer people are choosing to get married, and marriage occurs later in life

A trend that emerged clearly, both in the UK and in the EU, is the increase of cohabitation as a living arrangement. According to the ONS, 37 the share of unmarried adults living with a partner in England and Wales increased from 11.3% of the population aged 16+ in 2010 to 13.1% in 2020. However, 'married' or 'in a civil partnership' remained the most common partnership statuses in 2020, accounting for 50.6% of the adult population. In 2020, the highest number of people (in absolute terms) cohabitating without having been previously married or in a civil partnership in the UK was in the 16 to 29 years age bracket (1.98m people), followed by the 30 to 34 years age bracket (997,393 people).³⁸ A quantitative study³⁹ conducted in the EU based on census data found similar trends to the UK, estimating that in most EU member states, people aged 25 to 34 are most likely to choose cohabitation as a living arrangement.

The ONS estimated that, in 2020, the highest number of people cohabitating while having been previously married or in a civil partnership was in the 55 to 59 years cohort (248,535), followed by the 50 to 54 years cohort (201,569).40 According to a

³⁴ Eurostat (2021) 'Household composition statistics – statistics explained' (viewed on 14 March 2022) https://ec.europa.eu/eurostat/statistics-explained/index.php?title=Household composition statistics

³⁵ Office for National Statistics (2021) 'Families and households in the UK: 2020' (viewed on 14 March 2022) https://www.ons.gov.uk/peoplepopulationandcommunity/birthsdeathsandmarriages/families/bulletins/familiesandhouseholds/202

³⁶ Eurostat (2021) 'Household composition statistics – statistics explained' (viewed on 14 March 2022)

https://ec.europa.eu/eurostat/statistics-explained/index.php?title=Household composition statistics / 37 Office for National Statistics (2021) 'Population estimates by marital status and living arrangements, England and Wales: 2020' (viewed on 14 March 2022)

https://www.ons.gov.uk/peoplepopulationandcommunity/populationandmigration/populationestimates/bulletins/populationestimat

esbymaritalstatusandlivingarrangements/2020

38 Office for National Statistics (2021) 'Population estimates by marital status and living arrangements, England and Wales: 2020' (viewed on 14 March 2022)

https://www.ons.gov.uk/peoplepopulationandcommunity/populationandmigration/populationestimates/datasets/populationestima tesbymaritalstatusandlivingarrangements

³⁹ Habartová, P (2018) 'Recent household trends in Europe: a cross-country analysis', Demografie, 60 (2), 98-110

⁴⁰ Office for National Statistics (2021) 'Population estimates by marital status and living arrangements, England and Wales: 2020' (viewed on 14 March 2022)

https://www.ons.gov.uk/peoplepopulationandcommunity/populationandmigration/populationestimates/datasets/populationestima tesbymaritalstatusandlivingarrangements

quantitative study based on ONS data, 41 this is part of a broader trend that has seen a progressive move away from the 'traditional' family formation (i.e. the nuclear family of a married couple with or without dependent children) and the rise of 'new' family forms, such as cohabiting couple families, single-parent families⁴² and blended families. ⁴³ The same trend was identified also at EU level, mostly driven by changes in societal and family norms and economic contexts - as explained in a recent policy brief.44 A qualitative study⁴⁵ exploring the meaning of 'commitment' in different types of relationships among a sample of young heterosexual women in the UK found that a committed relationship is not necessarily associated with marriage and that other relationship forms (such as cohabitation or living apart together) can involve equal, if not more, commitment. Nonetheless, research found that cohabitating couples are overall more likely to dissolve in comparison with married couples – as explored later in the chapter. Qualitative social research on social norms around partnership status found that in the UK, cohabitation has begun to take on new meanings, with other indicators of commitment, such as childbearing and shared housing, becoming more important than marriage in defining a relationship.⁴⁶

⁴¹ Falkingham, J, Evandrou, M and Vlachantoni, A (2014) 'Exploring the link between demographic change and poverty in the UK', ESRC Centre for Population Change Working Paper 54, Southampton: University of Southampton (viewed on 04 May 2022) https://eprints.soton.ac.uk/368121/

⁴² Single parent families are formed by a parent raising one or more children living in a household without a partner. Single parenthood typically results from separation, divorce or the death of a parent. Other factors include the absence of a parent for prolonged periods (e.g., due to migration), unintended pregnancy or the choice to raise a child alone. From: Jordan, V and Janta, B (2019) 'Mechanisms supporting single parents across the European Union', Luxembourg: Publications Office of the European Union (viewed on 6 April 2022)

https://ec.europa.eu/social/main.jsp?catId=738&langId=en&pubId=8234&furtherPubs=yes

⁴³ A blended family is formed by a couple who have one or more children together, as well as (a) child(ren) from previous

relationships.

44 Picken, N and Janta, B (2019) 'Leave policies and practice for non-traditional families', Luxembourg: Publications Office of the European Union (viewed on 6 April 2022)

https://ec.europa.eu/social/main.jsp?catld=738&langId=en&pubId=8239&furtherPubs=ves

⁴⁵ Carter, J (2012) 'What is commitment? Women's accounts of intimate attachment', Families, Relationships and Societies, 1

^{âe} Perelli-Harris, B and Bernardi, L (2015) 'Exploring social norms around cohabitation: the life course, individualization, and culture', Demographic Research, 33, 701-732

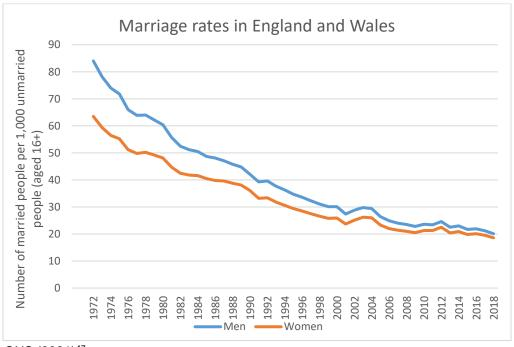


Figure 2.1: Marriage rates in England and Wales (1972 to 2018)

Source: ONS (2021)47

The other side of the rise in cohabitation is **the decline of marriage** – in terms of both the number of people getting married and the cultural role that this institution seems to hold. The British Social Attitude survey showed major changes in marital behaviour in Britain the past 30 years, with growing numbers of people not getting married or delaying this step. A major trend associated with this phenomenon is couples choosing cohabitation as a precursor to marriage. When the British Social Attitudes survey began, in 1983, the majority of couples (7 out of 10) did not live together before getting married. Nowadays, marriage without first living together is as unusual as premarital cohabitation was in the 1970s⁵⁰: ONS data show that in 2018, 88.5% of men and women in opposite-sex couples cohabited before getting married. A quantitative study on cohabitation and marriage in Britain found that the decline of marriage is especially prevalent among younger cohorts, as recent data from the ONS show. A land that the decline of marriage is especially prevalent among younger cohorts, as recent data from the ONS show. In fact, Figure 2.1 illustrates how the overall number of married people in England and Wales has decreased over the past four decades. Similarly, a quantitative study exploring the meaning of cohabitation across Europe through the analysis of the

⁴⁷ Office for National Statistics (2021) 'Marriages in England and Wales' (viewed on 14 March 2022) https://www.ons.gov.uk/people-populationandcommunity/birthsdeathsandmarriages/marriagesohabitationandcivilpartnerships/datasets/marriagesinenglandandwales2013

⁴⁸ British Social Attitudes 30 – personal relationships

⁴⁹ British Social Attitudes 30 – personal relationships

⁵⁰ Beaujouan, É and Bhrolcháin, MN (2011) 'Cohabitation and marriage in Britain since the 1970s', Population Trends, 145 (1), 35-59

Office for National Statistics (2021) 'Marriages in England and Wales' (viewed on 14 March 2022)
 https://www.ons.gov.uk/peoplepopulationandcommunity/birthsdeathsandmarriages/marriagecohabitationandcivilpartnerships/dat_asets/marriagesinenglandandwales2013
 Deaujouan, É and Bhrolcháin, MN (2011) 'Cohabitation and marriage in Britain since the 1970s', Population Trends, 145 (1),

Beaujouan, E and Bhrolcháin, MN (2011) 'Cohabitation and marriage in Britain since the 1970s', Population Trends, 145 (1), 35-59

⁵³ Hiekel, N Liefbroer, AC and Poortman, AR (2014) 'Understanding diversity in the meaning of cohabitation across Europe', European Journal of Population, 30 (4), 391-410.

Generations and Gender Programme surveys found that most participants⁵⁴ were reluctant to prescribe a specific time point for marriage. This indicates that the sequence or timing of marriage is no longer normative in most European countries.

Research found that, overall, cohabitating couples in the UK are less stable than married ones. A quantitative study using data from the ONS Longitudinal Study on couples found that 82% of adults aged 16 to 54 who were married in 1991 were living with the same partner in 2001, while only 61% of those cohabitating 1991 remained with the same partner in 2001.⁵⁵ Among those who remained with the same partner, around two thirds had converted their cohabitation to a marriage by 2001.⁵⁶ These figures are consistent with an analysis based on the first wave of the Generations and Gender Programme surveys (2004 to 2011): in the UK, nearly 40% of individuals whose first union was a cohabiting relationship not leading to marriage have dissolved their union.⁵⁷ The percentage of couples dissolving their partnership then drops to slightly more than 10% for individuals who cohabited before marrying, and to less than 10% for those whose first union was a marriage (not preceded by cohabitation).⁵⁸ A study by the Centre for Population Change, based on the Understanding Society Survey, explained that instability of cohabitation is mostly attributed to the sociodemographic circumstances of the couple in this arrangement.⁵⁹ In fact, cohabitants, on average, are younger and have lower incomes - both characteristics that are associated with a higher risk of partnership instability.⁶⁰ For example, data from the The Way We Are Now survey, conducted in the UK in 2016, showed that the biggest external strain on relationships is financial worries, with 26% of respondents experiencing this pressure.61

٠

⁵⁴ With the exception of Italians and Poles, who advised marriage before childbearing.

⁵⁵ Office for National Statistics (2010) 'Do partnerships last? Comparing marriage and cohabitation using longitudinal census data', Newport: Office for National Statistics (viewed on 14 March 2022) https://calls.ac.uk/wp-content/uploads/PopTrends04 tcm77-161305.pdf

⁵⁶ Office for National Statistics (2010) 'Do partnerships last? Comparing marriage and cohabitation using longitudinal census data', Newport: Office for National Statistics (viewed on 14 March 2022) https://calls.ac.uk/wp-content/uploads/PopTrends04 tcm77-161305.pdf

⁵⁷ Institute for Family Studies (2016) 'Cohabitation, marriage, and union instability in Europe' (viewed on 14 March 2022) https://ifstudies.org/blog/cohabitation-marriage-and-union-instability-in-europe

⁵⁸ Institute for Family Studies (2016) 'Cohabitation, marriage, and union instability in Europe' (viewed on 14 March 2022) https://ifstudies.org/blog/cohabitation-marriage-and-union-instability-in-europe

⁵⁹ Centre for Population Change (2015) 'Cohabitation trends and patterns in the UK', Southampton: Centre for Population Change (viewed on 14 March 2022) http://citeseerx.ist.psu.edu/viewdoc/download?doi=10.1.1.728.8517&rep=rep1&type=pdf
⁶⁰ Centre for Population Change (2015) Cohabitation trends and patterns in the UK', Southampton: Centre for Population Change (viewed on 14 March 2022) http://citeseerx.ist.psu.edu/viewdoc/download?doi=10.1.1.728.8517&rep=rep1&type=pdf

⁶¹ Relate (2017) It takes two: couples relationships in the UK', Doncaster: Relate (viewed on 14 March 2022) https://www.relate.org.uk/sites/default/files/the_way_we_are_now_- it_takes_two.pdf

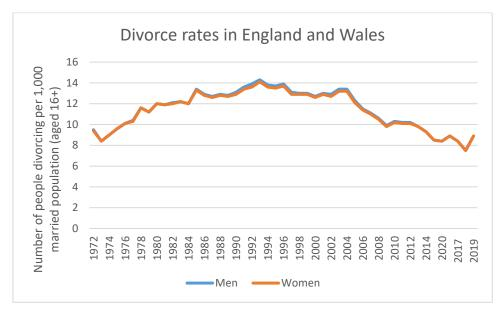


Figure 2.2: Divorce rates in England and Wales (1972 to 2019)

Source: ONS (2020)62

Note: The ONS dataset provides only disaggregated data for men and women.

The greater dissolution of cohabitating couples is among the reasons that explain why, overall, **divorce rates are declining.** A quantitative study based on the National Survey of Family Growth in the USA argued that the dissolution of a cohabitating union is, in many ways, an 'averted divorce'. ⁶³ This explanation is in line with trends identified in England and Wales by ONS data, where divorce rates have been declining since the early 2000s, as compared with the 1980s and 1990s (**Figure 2.2**). In older cohorts, people would have faced stronger societal pressures to marry, and these people experienced the same relationship problems that led to marital dissolution. ⁶⁴ The pressure to marry has decreased, and people are more likely to cohabit if they are not strongly interested in marriage. ⁶⁵ This is visible in ONS data (**Figure 2.1**), which show that the UK marriage rate has been steadily decreasing since the 1970s.

Consistent with the trends described above, the number of children born out of wedlock or from single parents is on the rise. Data from ONS shows that births outside of marriage in the UK went from 39.5% in 2000, to 46.8% in 2010, to 49% in 2020. 66 Similarly, in the EU, the proportion increased from 27.3% in 2000 to 42.6% in

⁶² Office for National Statistics (2021) 'Divorces in England and Wales: 2020' (viewed on 14 March 2022) https://www.ons.gov.uk/peoplepopulationandcommunity/birthsdeathsandmarriages/divorce/bulletins/divorcesinenglandandwales/2020

⁶³ Guzzo, KB (2014) 'Trends in cohabitation outcomes: compositional changes and engagement among never-married young adults', Journal of Marriage and Family, 76 (4), 826-842

⁶⁴ Guzzo, KB (2014) 'Trends in cohabitation outcomes: compositional changes and engagement among never-married young adults', Journal of Marriage and Family, 76 (4), 826-842

⁶⁵ Institute for Family Studies (2018) 'Why is divorce declining in the UK?' (viewed on 14 March 2022) https://ifstudies.org/blog/why-is-divorce-declining-in-the-uk

⁶⁶ Office for National Statistics (2021) 'Births in England and Wales: summary tables' (viewed on 14 March 2022) https://www.ons.gov.uk/peoplepopulationandcommunity/birthsdeathsandmarriages/livebirths/datasets/birthsummarytables

2016.⁶⁷ The British Social Attitudes survey observed a concurrent change in social and cultural attitudes.⁶⁸ In 1989, 71% of people agreed with the statement "people who want children ought to get married" and 17% disagreed. In 2013, only 42% agreed, while 34% disagreed with the same statement. A more recent edition (2020) of the British Social Attitudes survey reported that between 1996 and 2017, the proportion of dependent children living in cohabitating households rose from 7% to 15%, and slightly more than one fifth lived in lone-parent families in 2020.⁶⁹

Research has shown that a growing number of couples in the UK decide to live apart while being together (in a relationship) – especially among the older and higher-income cohorts. This arrangement is in line with the rise of 'new' family formations over 'traditional' ones. A mixed methods study exploring the living apart together (LAT) phenomenon⁷⁰ explained that a new relationships paradigm is emerging and that family life is no longer equated with the married couple.⁷¹ Among the reasons mentioned for deciding to live apart while in a relationship, 31% of participants in a mixed methods study conducted in 2013 said that they live apart because the relationship is at an early stage and they do not feel ready to cohabit yet.⁷² At the same time, 30% of participants expressed a preference for not living together due to wanting to keep their own home, prioritising other responsibilities over the relationship (including own children), and 'just not wanting to live together'. Furthermore, 12% reported geographical constraints, such as their partner having a job or studying elsewhere or living in an institution (i.e. a nursing home or prison).⁷⁴ The active decision to live apart while being together seems to be perceived as holding considerable benefits, especially among older cohorts.⁷⁵

A review of the literature⁷⁶ on couples found that among the main advantages of this arrangement is an increase in autonomy for women (who in this way can avoid being burdened with additional unpaid domestic work); the enhanced ability to manage relationships with own children, parents and friends; and the reduced risk of asset depletion in the face of a relationship breakdown. This last element was identified by another study (based on the analysis of the Household, Income and Labour Dynamics survey) as the main reason why 73% of the older (over 45), previously married cohort

⁶⁷ Picken, N and Janta, B (2019) 'Leave policies and practice for non-traditional families', Luxembourg: Publications Office of the European Union (viewed on 6 April 2022)

https://ec.europa.eu/social/main.jsp?catld=738&langId=en&pubId=8239&furtherPubs=yes

⁶⁸ Park, A, Bryson, C, Clery, E, Curtice, J and Phillips, M (eds) (2013) 'British social attitudes: the 30th report', London: National Centre for Social Research (viewed on 25 March 2022) https://www.bsa.natcen.ac.uk/media/1146/bsa30 personal relationships final.pdf

⁶⁹ Curtice, J, Hudson, N and Montagu, I (eds) (2020) 'British social attitudes: the 37th report', London: National Centre for Social Research (viewed on 25 March 2022) https://www.bsa.natcen.ac.uk/media/39410/bsa37 family-life.pdf

 ^{10 &#}x27;Living apart together' refers to couples who self-identify as being in a relationships without living in the same household.
 11 Duncan, S and Phillips, M (2008) 'New families? Tradition and change in partnering and relationships', in Park, A, Curtice, J, Thomson, K, Phillips, M, Johnson, MC and Clery, E (eds) British Social Attitudes: the 24th Report, London: SAGE Publications

⁷² Duncan, S, Phillips, M, Roseneil, S, Carter, J and Stoilova, M (2013) Living apart together: uncoupling intimacy and coresidence', Sociology Teacher, 3 (1), 4-11

⁷³ Duncan, S, Phillips, M, Roseneil, S, Carter, J and Stoilova, M (2013) Living apart together: uncoupling intimacy and coresidence', Sociology Teacher, 3 (1), 4-11

⁷⁴ Duncan, S, Phillips, M, Roseneil, S, Carter, J and Stoilova, M (2013) Living apart together: uncoupling intimacy and coresidence', Sociology Teacher, 3 (1), 4-11

⁷⁵ Duncan, S, Phillips, M, Roseneil, S, Carter, J and Stoilova, M (2013) Living apart together: uncoupling intimacy and coresidence', Sociology Teacher, 3 (1), 4-11

⁷⁶ Upton-Davis, K (2012) 'Living apart together relationships (LAT): severing intimacy from obligation', Gender Issues, 29 (1-4) 25-38

in Australia had made a definite decision to live apart.⁷⁷ Further quantitative research conducted in the UK on the phenomenon found that older individuals and those who have experienced divorce or widowhood are more likely to be in a LAT union than married, mostly for reasons of independence.⁷⁸ Conversely, younger people are more likely to say that they are not ready to live together.⁷⁹ Overall, though, living apart seems to be less feasible for low-income couples, because having fewer financial resources makes it a necessity to share household expenses (i.e. housing, food, bills), and the term LAT itself seems to be associated more with the middle class.

Decisions about household formation and composition are partly influenced by economic and financial factors

This section presents evidence on how economic and financial factors have been found to play a role in shaping decisions on household formation. This is especially relevant in the context of the LTAMC rule discussed in Chapter 3, which determines that two individuals living together (in a sexual and romantic partnership) are to be assessed jointly for benefit purposes.

In some European countries, **the high social and economic cost of divorce** acts as a deterrent to the dissolution of households. One quantitative study found that in Italy and Poland, both characterised by strong (Catholic) religious views, the process of getting a divorce is often lengthy and expensive, and this discourages couples from taking this path.⁸⁰ Another element that acts as a deterrent is women's economic dependence on men, which results in some women struggling to separate from their spouse due to a lack of means to support themselves financially.⁸¹ For these reasons, separation is more than just a short-term transition to divorce, as many separated couples avoid official divorce proceedings and remain legally married despite being *de facto* separated.⁸² All these factors figure as drivers of low divorce rates.

Living in a welfare state influences marriage and fertility rates, due to the ways in which public policies (i.e. benefits, tax deductions) provide financial support to families. A quantitative study of OECD countries found that **the amount of public social spending in support of families has an impact on trends of family formation**. For example, living in a generous welfare state (i.e. a welfare state with larger public social spending) increased both marriage and divorce rates, with a stronger effect on the former. The research also found a positive association with fertility rates, especially among non-married couples. The authors' argument is that this association happens because welfare states tend to subsidise births by providing benefits and tax

⁷⁷ Reimondos, A, Evans, A and Gray, E (2011) 'Living-apart-together (LAT) relationships in Australia', Family Matters, 87, 43-55 ⁷⁸ Liefbroer, AC Poortman, AR and Seltzer, JA (2015) 'Why do intimate partners live apart? Evidence on LAT relationships across Europe', Demographic Research, 32, 251-286

⁷⁹ Liefbroer, AC Poortman, AR and Seltzer, JA (2015) 'Why do intimate partners live apart? Evidence on LAT relationships across Europe', Demographic Research, 32, 251-286

⁸⁰ Steinbach, A, Kuhnt, A-K and Knüll, M (2016) 'The prevalence of single-parent families and stepfamilies in Europe: can the Hajnal line help us to describe regional patterns?', History of the Family, 21, 4, 578-595

⁸¹ Steinbach, A, Kuhnt, A-K and Knüll, M (2016) 'The prevalence of single-parent families and stepfamilies in Europe: can the Hajnal line help us to describe regional patterns?', History of the Family, 21, 4, 578-595

⁸² Steinbach, A, Kuhnt, A-K and Knüll, M (2016) 'The prevalence of single-parent families and stepfamilies in Europe: can the Hajnal line help us to describe regional patterns?', History of the Family, 21, 4, 578-595

⁸³ Halla, M, Lackner, M and Scharler, J (2016) 'Does the welfare state destroy the family? Evidence from OECD member countries', Scandinavian Journal of Economics, 118 (2), 292-323

⁸⁴ Halla, M, Lackner, M and Scharler, J (2016) 'Does the welfare state destroy the family? Evidence from OECD member countries', Scandinavian Journal of Economics, 118 (2), 292-323

deductions in support of families with children. The authors also explained that welfare states take on some of the financial burden of the support functions that would traditionally be provided within the family – such as care for children and older people, and support in case of unemployment and illness. Consequently, they concluded, welfare states support family formation.⁸⁵

Conversely, when insufficient support is provided by the state, intergenerational households can afford protection from financial hardship. Quantitative research conducted in the EU and the USA shows that, while in the past households composed of multiple generations were meant to provide care for their elders, now families that choose this living arrangement tend to do so to draw on the financial support their elders can provide. In fact, this type of co-residence is generally opted for by groups that experience socio-economic disadvantage. It is also more prevalent among women, the widowed, those with lower education, those without paid employment and those from a migrant background. In Romania, for example, the decision to live with grandparents as a coping strategy for financial hardship is driven by two factors: (i) the high number of parents who have migrated abroad for work and have left the extended family to look after their children; and (ii) the system of social assistance benefits being largely tied to earnings, which therefore favours middle-class working parents. Thus, lower-income and jobless families, as well as those with irregular work histories, tend to rely more on relatives for financial support.

Financial considerations also influence decisions about cohabitation. A mixed methods study exploring the phenomenon of intermittent cohabitation in the USA reported that women in this arrangement did so primarily for practical motives. ⁸⁹ In particular, the financial dimension was found to be particularly important for mothers, who often decided to cease cohabitation if a partner no longer contributed adequately to the household, regardless of romantic feelings. ⁹⁰ Similarly, housing policy was found to strongly determine mothers' ability to cohabit. ⁹¹ The article explained that public housing vouchers in the USA generally include only the mother and her children, and there are specific provisions regulating who else is allowed to stay in the home. Therefore, mothers reported undergoing involuntary separations when they felt under scrutiny, for fear of losing the entitlement. ⁹² Housing benefits in the UK are now part of UC, but one interviewee remembered encountering a similar situation when conducting research on housing benefits under the 'legacy' system. ⁹³ They mentioned the episode

⁸⁵ Halla, M, Lackner, M and Scharler, J (2016) 'Does the welfare state destroy the family? Evidence from OECD member countries', Scandinavian Journal of Economics, 118 (2), 292-323

 ⁸⁶ Glaser, K, Stuchbury, R, Price, D, Di Gessa, G, Ribe, E and Tinker, A (2018) 'Trends in the prevalence of grandparents living with grandchild(ren) in selected European countries and the United States', European Journal of Ageing, 15 (3), 237-250
 ⁸⁷ Glaser, K, Stuchbury, R, Price, D, Di Gessa, G, Ribe, E and Tinker, A (2018) 'Trends in the prevalence of grandparents living with grandchild(ren) in selected European countries and the United States', European Journal of Ageing, 15 (3), 237-250
 ⁸⁸ Glaser, K, Stuchbury, R, Price, D, Di Gessa, G, Ribe, E and Tinker, A (2018) 'Trends in the prevalence of grandparents living with grandchild(ren) in selected European countries and the United States', European Journal of Ageing, 15 (3), 237-250
 ⁸⁹ Cross-Barnet, C, Cherlin, A and Burton, L (2011) 'Bound by children: intermittent cohabitation and living together apart,'
 Family Relations, 60 (5), 633-647

⁹⁰ Cross-Barnet, C, Cherlin, A and Burton, L (2011) 'Bound by children: intermittent cohabitation and living together apart,' Family Relations. 60 (5), 633-647

⁹¹ Cross-Barnet, C, Cherlin, A and Burton, L (2011) 'Bound by children: intermittent cohabitation and living together apart,' Family Relations, 60 (5), 633-647

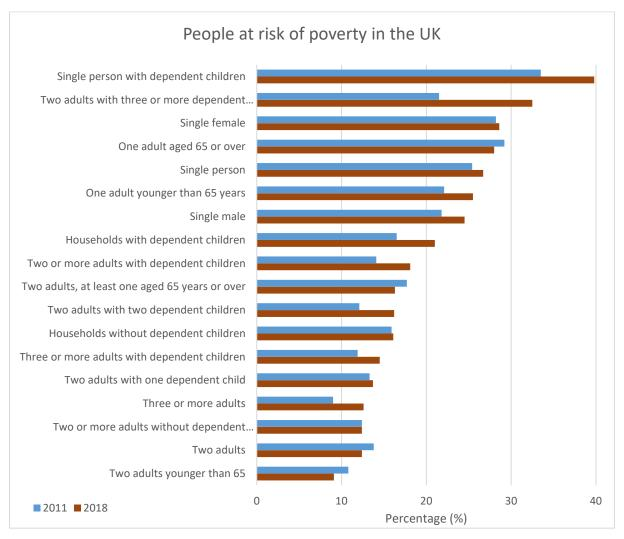
⁹² Cross-Barnet, C, Cherlin, A and Burton, L (2011) 'Bound by children: intermittent cohabitation and living together apart,' Family Relations, 60 (5), 633-647

⁹³ The system that preceded Universal Credit.

of a woman whose husband was posted overseas and was not financially supporting her. She was therefore on housing benefits. When he came home, he could not stay at his parents' house, though, and ended up staying with his wife, who was later prosecuted for benefit fraud.

Households at risk of experiencing financial hardship

Figure 2.3: Rate of people at risk of poverty in the UK, by household type (2011 and 2018)



Source: Eurostat (2022)94

Adults living without a partner (alone or as a single parent) face an elevated risk of poverty

Quantitative evidence shows that **poverty is concentrated in smaller households**, such as single-person households (especially single pensioners) and single-parent

⁹⁴ Eurostat (2022) 'At-risk-of-poverty rate by poverty threshold and household type – EU-SILC and ECHP surveys [ilc_li03]', (viewed on 14 March 2022) https://appsso.eurostat.ec.europa.eu/nui/show.do?dataset=ilc_li03&lang=en

households (especially single mothers) (Figure 2.3). 95 96 97 98 Couples, with or without children, on the other hand, are less exposed to the risk of poverty.99 According to a recent study, this is partly due to the way in which welfare provision is directed at families with children, leaving single-person households with less support from the state. 100 Furthermore, experts interviewed as part of this study pointed to the fact that living together provides some financial advantages, such as sharing housing costs and economies of scale. Quantitative research found that in all European Union countries, 101 the relative risk of a child being poor is higher in lone-parent households (47% of families in this group are at risk of poverty) than in two-parent households (21% of families in this group are at risk of poverty). 102 However, solo living is more strongly associated with poverty in Nordic and north-western European countries (including the UK) compared with eastern and southern European countries. 103 According to Eurostat data from 2017, the UK had the third highest number of single adults with dependent children at risk of poverty in the EU (almost 60%), behind Bulgaria and Ireland. 104 Additionally, the risk of experiencing income poverty is more strongly positively associated with having two or more children in the household (rather than one), as well as with the lone parent being single or separated (rather than widowed or divorced), the single parent being a woman (rather than a man), not having upper secondary education, and not being in full-time employment. 105 106

Female poverty stands out as a relevant pattern across Europe. Results from a multilevel regression study showed that children are significantly less likely to be poor if they live with lone fathers rather than with lone mothers, everything else being equal. A quantitative study conducted in the UK confirmed this pattern, and illustrated that 60% of lone mothers experience poverty, versus 30% of lone fathers. In Furthermore, as shown in **Figure 2.3**, single female adults are, overall, poorer than single male adults in the UK.

⁹⁵ Antonelli, MA and De Bonis, V (2021) 'Economic poverty: does the break-up of families matter?' Social Sciences, 10 (6), 224

⁹⁶ Falkingham, J, Evandrou, M and Vlachantoni, A (2014) 'Exploring the link between demographic change and poverty in the UK', ESRC Centre for Population Change Working Paper 54, Southampton: University of Southampton

⁹⁷ Iacovu, M (2017) 'Household structure, income poverty and subjective hardship', in Atkinson, AB, Guio, AC and Marlier, E (eds) (2017) 'Monitoring social inclusion in Europe', Luxembourg: Publications Office of the European Union

 ⁹⁸ Jordan, V and Janta, B (2019) 'Mechanisms supporting single parents across the European Union', Luxembourg: Publications Office of the European Union (viewed on 6 April 2022) https://op.europa.eu/en/publication-detail/-/publication/3ade5c22-b4d7-11e9-9d01-01aa75ed71a1/language-en
 ⁹⁹ Antonelli, MA and De Bonis, V (2021) 'Economic poverty: does the break-up of families matter?' Social Sciences, 10 (6), 224

⁹⁹ Antonelli, MA and De Bonis, V (2021) 'Economic poverty: does the break-up of families matter?' Social Sciences, 10 (6), 224 ¹⁰⁰ Antonelli, MA and De Bonis, V (2021) 'Economic poverty: does the break-up of families matter?' Social Sciences, 10 (6), 224 ¹⁰¹ This still includes the UK, as the analysis used 2017 data.

¹⁰² Jordan, V and Janta, B (2019) 'Mechanisms supporting single parents across the European Union', Luxembourg: Publications Office of the European Union (viewed on 6 April 2022) https://op.europa.eu/en/publication-detail/-/publication/3ade5c22-b4d7-11e9-9d01-01aa75ed71a1/language-en; Chzhen, Y and Bradshaw, J (2012) 'Lone parents, poverty and policy in the European Union', Journal of European Commission Social Policy, 22 (5), 487-506

¹⁰³ Iacovu, M (2017) Household structure, income poverty and subjective hardship, in Atkinson, AB, Guio, AC and Marlier, E (eds) (2017) 'Monitoring social inclusion in Europe', Luxembourg: Publications Office of the European Union

¹⁰⁴ Jordan, V and Janta, B (2019) 'Mechanisms supporting single parents across the European Union', Luxembourg: Publications Office of the European Union (viewed on 6 April 2022) https://op.europa.eu/en/publication-detail/-/publication/3ade5c22-b4d7-11e9-9d01-01aa75ed71a1/language-en

[/]publication/3ade5c22-b4d7-11e9-9d01-01aa75ed71a1/language-en

105 Chzhen, Y and Bradshaw, J (2012) 'Lone parents, poverty and policy in the European Union', Journal of European Commission Social Policy, 22 (5), 487-506

Jordan, V and Janta, B (2019) 'Mechanisms supporting single parents across the European Union', Luxembourg:
 Publications Office of the European Union (viewed on 6 April 2022) https://op.europa.eu/en/publication-detail/-/publication/3ade5c22-b4d7-11e9-9d01-01aa75ed71a1/language-en
 Chzhen, Y and Bradshaw, J (2012) 'Lone parents, poverty and policy in the European Union', Journal of European

¹⁰⁷ Chzhen, Y and Bradshaw, J (2012) 'Lone parents, poverty and policy in the European Union', Journal of European Commission Social Policy, 22 (5), 487-506

¹⁰⁸ Dermott, E and Pantazis, C (2014) 'Poverty and Gender: Initial Findings PSE 2012', Poverty and Social Exclusion

The configuration of the benefits system can also contribute to financial hardship

Households relying on benefits in the UK may be exposed to financial hardship due to the practical implications of policy design. A mixed methods study exploring the provision of UC in the UK found that this benefit was not designed to reflect changes in family circumstances in a dynamic way. ¹⁰⁹ Entitlement to UC depends on the income and earnings of both members of a couple (for as long as they cohabit) and on family needs and costs (i.e. housing and childcare). This makes it more difficult for claimants to budget for the upcoming month if they have experienced a change in family circumstances. Low-income families, though, often face multiple and unexpected alterations in type or amount of income, housing costs and household composition – which all have an impact on the amount of payment they are entitled to receive. Some of these changes are inherently short-term and unstable, such as children in separated families living at intermittence with either parent, and the system is slower to adapt to variations in terms of family composition, in comparison with variations of other circumstances (i.e. wages) – as the report explained:

"With UC monthly assessment, if claimants report a change of circumstances before their assessment date, it will apply for the whole of the month prior to that date. Hence UC is likely to be more responsive to wages (via the Real Time Information system) than other changes, and so may be unpredictable, making it more difficult for claimants to budget. UC was intended as a 'dynamic' benefit in relation to the labour market, focused on changing 'pro-work social norms', rather than dynamic in relation to family circumstances." 110

In fact, as described in Chapter 3, UC inherited the household as the unit of assessment from the previous, 'legacy' system.

Gender equality and household income

Increasingly, couples choose not to pool all financial resources

Social research has found that the 'unitary model' of the household (see Box 2.1) is no longer well aligned with people's preferences and behaviour in terms of managing household finances. According to an EU-level study based on EU-SILC data, a significant proportion of adults reported keeping at least some of their personal income separate from that of their partner, and overall fewer than half (45%) of households were fully pooling resources. 111 Similarly, data from the 2012 Poverty and Social Exclusion Survey in the UK showed that 49% of couples pooled and managed finances jointly (with a further 15% pooling some of the money and keeping the rest

¹⁰⁹ Howard, M (2018) 'Universal credit and financial abuse: making the links', London: Women's Budget Group

¹¹⁰ Howard, M (2018) 'Universal credit and financial abuse: making the links', London: Women's Budget Group

¹¹¹ Ponthieux, S (2017) 'Intra-household pooling and sharing of resources: a tentative "modified" equivalised income', in Atkinson, AB, Guio, AC and Marlier, E (eds) Monitoring social inclusion in Europe, Luxembourg: Publications Office of the European Union

separate), and 23% stated that one member of the couple is responsible for all the household money except for the other partner's personal spending money. 112

Quantitative evidence also showed that, although the majority of couples do not pool all their income, the unitary model (see **Box 2.1**) is still more likely to be true for couple households (compared with other types of multi-person households). The Furthermore, a traditional division of work between spouses (where the man is the sole breadwinner and the woman is a full-time homemaker) increases the likelihood of full income pooling, while dual-earner couples and unmarried couples are less likely to report full income pooling the couple's earnings of the woman's earnings represent more than 30% of the couple's earnings dependent children together, being retired (suggesting a generation effect but also, perhaps, signalling lower incomes), being in a long-term relationship and being from older demographic cohorts. In contrast, people who are financially tied to other households (e.g. blended families In contrast, people who resources, as are higher-educated and higher-income couples, and couples in the early stages of their relationship.

On the whole, research estimated that, considering the trends of decreasing marriage and increasing cohabitation, as well as the increasing proportions of dual-earner couples, the share of 'full pooling' households is likely to continue decreasing. 123 as one interviewee pointed out, socio-cultural norms around finances are becoming increasingly more individualised, and overall, at societal level, there is a greater desire for individual resources, even when people are part of a couple.

¹¹² Howard, M and Bennett, F (2021) 'Distribution of money within the household and current social security issues for couples in the UK', London: Women's Budget Group

¹¹³ Ponthieux, S (2017) 'Intra-household pooling and sharing of resources: a tentative "modified" equivalised income', in Atkinson, AB, Guio, AC and Marlier, E (eds) Monitoring social inclusion in Europe, Luxembourg: Publications Office of the European Union

¹¹⁴ Ponthieux, S (2017) 'Intra-household pooling and sharing of resources: a tentative "modified" equivalised income', in Atkinson, AB, Guio, AC and Marlier, E (eds) Monitoring social inclusion in Europe, Luxembourg: Publications Office of the European Union

¹¹⁵ Sonnenberg, SJ, Burgoyne, CB and Routh, DA (2011) 'Income disparity and norms relating to intra-household financial organisation in the UK: a dimensional analysis', Journal of Socio-Economics, 40 (5), 573-582

¹¹⁶ Ponthieux, S (2013) 'Income pooling and equal sharing within the household – what can we learn from the 2010 EU-SILC module', Eurostat methodologies and working papers, Luxembourg: Publications Office of the European Union

¹¹⁷ Ponthieux, S (2013) 'Income pooling and equal sharing within the household – what can we learn from the 2010 EU-SILC module', Eurostat methodologies and working papers, Luxembourg: Publications Office of the European Union

¹¹⁸ Barlow, A, Burgoyne, C and Smithson, J (2007) 'The living together campaign – an investigation of its impact on legally aware cohabitants', London: Ministry of Justice

¹¹⁹ Picken, N and Janta, B (2019) 'Leave policies and practice for non-traditional families', Luxembourg: Publications Office of the European Union (viewed on 6 April 2022)

https://ec.europa.eu/social/main.jsp?catId=738&langId=en&pubId=8239&furtherPubs=yes

¹²⁰ Ponthieux, S (2013) 'Income pooling and equal sharing within the household – what can we learn from the 2010 EU-SILC module', Eurostat methodologies and working papers, Luxembourg: Publications Office of the European Union

¹²¹ Kelly, S (2007) 'Ruling on cohabitation: a critical study of the cohabitation rule in UK social security law', PhD thesis, University of Edinburgh (viewed on 25 March 2022) https://era.ed.ac.uk/handle/1842/29192

¹²² According to the British Social Attitudes Survey (Gender Roles edition), in the mid-1980s, close to half the public agreed that is "a man's job is to earn money; a woman's job is to look after the home and family", while just 13% subscribed to this view in 2013. This decline is primarily a result of generational replacement, with new generations adhering less to traditional gender roles.

¹²³ Ponthieux, S (2017) 'Intra-household pooling and sharing of resources: a tentative "modified" equivalised income', in Atkinson, AB, Guio, AC and Marlier, E (eds) Monitoring social inclusion in Europe, Luxembourg: Publications Office of the European Union

Box 2.1: Economic models explaining the division of household finances

Economic theory has identified two major ways in which people who are part of the same household use their financial resources to support their living.

- The unitary model ¹²⁴: In this approach, the household is assumed to behave as a single entity, a rational consumer maximising a unique utility function under a single budget constraint. For households to function 'as if' they were individuals, two main assumptions have to be met: (i) individual preferences have to converge, so that the household can be considered a single decision unit; and (ii) household members' resources have to be pooled and (enhanced by economies of scale) subjected to only one budget constraint. The fact that individuals' preferences may diverge is overlooked, and issues of intra-household distribution (i.e. inequalities among members of the household) are bypassed. Individuals are not discernible within the household, which operates as a 'black box'. No account is taken of the possibility that some members of the family are rich while others are poor. Individuals' economic well-being is conventionally measured on the basis of household-level information and is assumed to be the same for all household members.
- Alternative, non-unitary models 125: Non-unitary models consider that each household member (most models consider two decision makers) has their own utility function, and incomes are not assumed to be pooled. Estimating these models, though, is also quite complex and not easy to operate for statistical purposes. There seems to be consensus that applying a unitary model logic overlooks inequalities present within the household (in terms of distribution of resources) but that operationalising alternatives is not a simple task. For example, understanding how and to what extent resources are pooled requires an in-depth understanding of the individual household situation, which is not always attainable with statistical computations.

Women are more concerned than men about autonomy and independence around household finances. Both the literature and interviews highlighted that pooling income into a joint bank account does not necessarily entail joint management of finances or equal power. For example, a quantitative study examining intrahousehold distribution of consumption in 12 countries found that equal sharing rarely happens, creating gender inequality in consumption and poverty, with men benefiting from a larger share of resources. Abusive partners may also force their partners to use a joint bank account, and this financial dependence can prevent the victim from seeking support or make it more difficult for them to do so. Overall, qualitative research found that women seem to value the access to an independent income more, either from wages or benefits, as compared with men. This reveals a desire for individual control over financial decision making within the household, and for being

¹²⁴ Ponthieux, S (2017) 'Intra-household pooling and sharing of resources: a tentative "modified" equivalised income', in Atkinson, AB, Guio, AC and Marlier, E (eds) Monitoring social inclusion in Europe, Luxembourg: Publications Office of the European Union

¹²⁵ Ponthieux, S (2017) 'Intra-household pooling and sharing of resources: a tentative "modified" equivalised income', in Atkinson, AB, Guio, AC and Marlier, E (eds) Monitoring social inclusion in Europe, Luxembourg: Publications Office of the European Union

¹²⁶ Bennett, F and Sung, S (2013), 'Gender implications of UK welfare reform and government equality duties: evidence from qualitative studies', Oñati Socio-Legal Series, 3 (7), 1202-1221

¹²⁷ Lechene, V, Pendakur, K and Wolf, A (2019) 'OLS estimation of the intra-household distribution of consumption', Working Paper W19/19, London: Institute for Fiscal Studies

¹²⁸ Bennett, F and Sung, S (2013), 'Gender implications of UK welfare reform and government equality duties: evidence from qualitative studies', Oñati Socio-Legal Series, 3 (7), 1202-1221

¹²⁹ Bennett, F and Sung, S (2013), 'Gender implications of UK welfare reform and government equality duties: evidence from qualitative studies', Oñati Socio-Legal Series, 3 (7), 1202-1221

able to spend money in autonomy without having to justify this to a partner. 130 Qualitative research found that women in low-income households in the UK expressed a preference to maintain a certain degree of autonomy from the partner. 131

.

¹³⁰ Bennett, F and Sung, S (2013), 'Gender implications of UK welfare reform and government equality duties: evidence from qualitative studies', Oñati Sociol, enal Series, 3 (7), 1202-1221

qualitative studies', Oñati Socio-Legal Series, 3 (7), 1202-1221

131 Bennett, F and Sung, S (2013), 'Gender implications of UK welfare reform and government equality duties: evidence from qualitative studies', Oñati Socio-Legal Series, 3 (7), 1202-1221

UK policy and living together fraud & error

This chapter introduces DWP's living together policy and summarises the evidence on how this policy may affect LTFE.

Defining the household or benefit unit

The UK relies to a great extent on household means-testing

Welfare systems in different countries rely on targeted (rather than universal) benefits to varying degrees, 132 and they take different approaches to this. The unit of assessment (or benefit unit)¹³³ can be an individual or a household. ¹³⁴ In most OECD countries, the unit of assessment is the household or the family, usually defined in terms of the nuclear family, i.e. the spouse or partner and any dependent children. 135 However, there are different ways of defining the household or family for the purposes of social policy. In some OECD countries (Austria, Japan and Luxembourg), other nondependent adults who live together (i.e. those who do not have a romantic or sexual relationship) form part of the benefit unit. 136 In some OECD countries (Austria, Germany, Japan and Switzerland), financial support from family members outside the household – parents, grandparents and even siblings – is taken into account when determining the level of benefit. 137 This cross-national variation reflects assumptions and expectations about who will financially support each other, and in what circumstances. Within the same country, the unit of assessment may differ across different types of benefits. This is the case in the UK, which, as described by one interviewee, does not have – and has never had – a single benefit unit; it varies across different benefits. However, the introduction of UC in the UK means that a larger proportion of social welfare is directed towards a single benefit unit.

This evidence review identified relatively few sources addressing LTFE in countries other than the UK. LTFE may be less prevalent, or the issue may be less high on the policy plan in countries where there is greater reliance on contributory benefits and means-tested welfare occupies a more residual position (there is less scope for LTFE where there is greater reliance on the household as the unit of assessment). Administrative factors, such as the existence of comprehensive population registers (which do not exist in the UK), may also make LTFE less prevalent in other countries, although this could not be established from the literature. The emphasis placed on LTFE in the UK may also reflect the relatively large number of

¹³² Marchal, S and Van Lancker, W (2019) 'The measurement of targeting design in complex welfare states: a proposal and empirical applications', Social Indicators Research, 143, 693-726

¹³³ The unit that is used for the purposes of calculating benefit entitlement or payment.

 ¹³⁴ McLaughlin, E, Yeates, N and Kelly, G (2001) 'Social security units of assessment: an international survey of the UK, Netherlands, Republic of Ireland and Australia and its implications for UK policy reform', London: Trades Union Congress
 ¹³⁵ Eardley, T (2013) 'Means-testing for social assistance: UK policy in an international perspective', in Coyle, D, Lunt, N, McLaverty, P and Sorensen, J (eds) Welfare and policy: issues and agendas, London: Taylor and Francis, page 58-77
 ¹³⁶ Eardley, T (2013) 'Means-testing for social assistance: UK policy in an international perspective', in Coyle, D, Lunt, N, McLaverty, P and Sorensen, J (eds) Welfare and policy: issues and agendas, London: Taylor and Francis, page 58
 ¹³⁷ Eardley, T (2013) 'Means-testing for social assistance: UK policy in an international perspective', in Coyle, D, Lunt, N, McLaverty, P and Sorensen, J (eds) Welfare and policy: issues and agendas, London: Taylor and Francis, page 58

single-parent households in the population. 138 139 International evidence is predominantly drawn from Australia and New Zealand (see Box 4.2 and Box 4.3: in Chapter 4), two countries which share with the UK a strong emphasis on means-tested welfare.

In the UK, a key element of targeting is the household means-test, which has come to occupy a more central position in the benefits system over time. 140 The rationale for targeting based on household income is to direct resources at those most at risk of experiencing financial hardship. Targeting based on household income also accounts for economies of scale associated with living with a partner.

Unmarried couples form a single benefit unit if they are Living Together as a Married Couple

Under the current system, UC claims are made by individual claimants, and, where relevant, this claim is linked to a claim from a partner. In couple households, both partners' circumstances will be taken into consideration when determining the benefit amount. 141 For the purposes of assessing eligibility for UC, DWP guidance 142 states that two people should be considered a couple if they live in the same household and are one of the following:

- married to each other
- civil partners of each other
- living together as if they were married

DWP guidance states that the household should be given "its normal everyday meaning ... It [the household] is a domestic establishment containing the essentials of home life". 143 According to this guidance, members of a household share a dwelling, 144 and both members should live there regularly. In addition to sharing a dwelling, other factors that may be considered in assessing whether individuals form a joint household include: 145

the circumstances in which the two people came to be living in the same house

¹³⁸ Eardley, T (2013) 'Means-testing for social assistance: UK policy in an international perspective', in Coyle, D, Lunt, N, McLaverty, P and Sorensen, J (eds) Welfare and policy: issues and agendas, London: Taylor and Francis, page 58

¹³⁹ For comparative statistics on the proportion of the single parent households, see OECD (2011) 'OECD Family Database'

⁽viewed on 28 March 2022) https://www.oecd.org/els/family/database.htm
¹⁴⁰ McLaughlin, E, Yeates, N and Kelly, G (2001) 'Social security units of assessment: an international survey of the UK, Netherlands, Republic of Ireland and Australia and its implications for UK policy reform', London: Trades Union Congress ¹⁴¹ Department for Work and Pensions (2010) 'Universal credit: welfare that works' (viewed on 25 March 2022) https://assets.publishing.service.gov.uk/government/uploads/system/uploads/attachment_data/file/48897/universal-credit-full-

document.pdf

142 UK Government (2021) 'Universal credit: further information for couples' (viewed on 25 March 2022) https://www.gov.uk/government/publications/universal-credit-and-couples-an-introduction/universal-credit-further-information-for-

couples

143 UK Government (2013) 'Advice for decision makers: staff guide', Chapter E4, universal credit – Living Together as a Married Couple (viewed on 6 May 2022)

https://assets.publishing.service.gov.uk/government/uploads/system/uploads/attachment_data/file/661551/adme4.pdf

144 However, people living at the same dwelling do not necessarily form a household, for instance lodgers; UK Government (2013) 'Advice for decision makers: staff guide', Chapter E4, Universal credit – Living Together as a Married Couple (viewed on

https://assets.publishing.service.gov.uk/government/uploads/system/uploads/attachment_data/file/661551/adme4.pdf

145 UK Government (2013) 'Advice for decision makers: staff guide', Chapter E4, Universal credit – Living Together as a Married Couple (viewed on 6 May 2022)

- the arrangements for paying for the accommodation
- the arrangements for the storage and cooking of food
- the eating arrangements (whether separate or not)
- the domestic arrangements, such as cleaning, gardening and minor household maintenance
- the financial arrangements (who pays which bills? is there a joint bank account? whose name is shown on utility bills?)
- evidence of family life

If they are not married or in a registered partnership, two individuals who are members of the same household need to be LTAMC to be considered a couple and therefore subject to joint assessment. The LTAMC rule (known until 2005 as Living Together as Husband and Wife) exists to ensure that people who are living together and not married are not treated any more favourably than people who are married (see **Box 3.1**). The term Living Together as a Married Couple is not defined in legislation. Decision makers must determine on the basis of available evidence whether the relationship of two people who are not married to each other is comparable to that of a couple who are married.

The LTAMC definition is complex because it considers several different dimensions, not all of which have to be present. According to the guidance. 148 "Marriage is where two people join together with the intention of sharing the rest of their lives. There is no single template of what the relationship of a married couple is. It is a stable partnership, not just based on economic dependency but also on an emotional relationship of lifetime commitment rather than one of convenience, friendship, companionship or the living together of lovers". Various characteristics of the relationship may be considered, including mutual love, faithfulness, endurance, interdependence and devotion. 149 Other factors taken into consideration are the management of household finances ("in most marriages it would be reasonable to expect financial support of one partner by the other, or the sharing of household costs"), the stability of the relationship (including whether such activities as shopping, cooking, cleaning and caring are undertaken jointly), having children, public acknowledgement of the relationship (for instance, in claiming benefits, from friends or family members or sharing a surname) and shared plans for the future. 150 A signed statement or letter from the claimant that they are LTAMC or intend to marry

¹⁴⁶ UK Government (2013) 'Advice for decision makers: staff guide', Chapter E4, Universal credit – Living Together as a Married Couple (viewed on 6 May 2022)

https://assets.publishing.service.gov.uk/government/uploads/system/uploads/attachment_data/file/661551/adme4.pdf

147 UK Government (2013) 'Advice for decision makers: staff guide', Chapter E4, Universal credit – Living Together as a Married Couple (viewed on 6 May 2022)

https://assets.publishing.service.gov.uk/government/uploads/system/uploads/attachment_data/file/661551/adme4.pdf

148 UK Government (2013) 'Advice for decision makers: staff guide', Chapter E4, Universal credit – Living Together as a Married Couple (viewed on 6 May 2022)

https://assets.publishing.service.gov.uk/government/uploads/system/uploads/attachment_data/file/661551/adme4.pdf

149 UK Government (2013) 'Advice for decision makers: staff guide', Chapter E4, Universal credit – Living Together as a Married Couple (viewed on 6 May 2022)

https://assets.publishing.service.gov.uk/government/uploads/system/uploads/attachment_data/file/661551/adme4.pdf

150 UK Government (2013) 'Advice for decision makers: staff guide', Chapter E4, Universal credit – Living Together as a Married Couple (viewed on 6 May 2022)

or enter into a civil partnership is considered sufficient evidence of LTAMC.¹⁵¹ Due to the complexity of the LTAMC policy, claimant guidance refers simply to "a partner moving in".

Box 3.1: Historical evolution of the cohabitation rule

The LTAMC policy has been in effect since 2005. Prior to this date, a similar policy existed, known as Living Together as Husband and Wife (LTAHAW), dating back to 1977. Following the introduction of civil partnerships, in April 2005, the LTAHAW rule was further extended to same sex couples and renamed to reflect gender-neutral language.

Source: Griffiths (2016)¹⁵²

Continuity between Universal Credit and the 'legacy' system

The emphasis on household means-testing in the current UK benefits system is not new. UC – introduced in 2013 – replaced six means-tested benefits. Although it represents a radical change in creating a single, unified system, UC maintains the focus on the household as the unit of assessment. In the words of one interviewee, "fundamentally, the way in which a household unit is conceived [in UK social policy] hasn't changed". The rule is the same under UC as it was under the previous, 'legacy' system. However, one notable change under UC is that benefit is paid to one adult on behalf of the household by default. Split payments are possible in certain circumstances (domestic abuse, serious financial mismanagement), but these alternative payment arrangements (APAs) are used infrequently, and generally are only on a temporary basis. 154

Implications of the benefit unit for living together fraud and error

There is relatively little research on the topic of living together fraud and error

Only two of the sources identified in this evidence¹⁵⁵ ¹⁵⁶ review describe living together fraud or welfare fraud.¹⁵⁷ Other sources acknowledge that the phenomena they describe could contribute to what would for official purposes be deemed fraud but state that evaluating or assessing this falls outside their remit.¹⁵⁸ Other sources reject the term fraud on the grounds that such behaviour is often inadvertent or accidental (i.e.

¹⁵¹ UK Government (2013) 'Advice for decision makers: staff guide', Chapter E4, Universal credit – Living Together as a Married Couple (viewed on 6 May 2022)

https://assets.publishing.service.gov.uk/government/uploads/system/uploads/attachment_data/file/661551/adme4.pdf

¹⁵² Griffiths, R (2016) 'No love on the dole: the influence of the UK means-tested welfare system on partnering and family structure', PhD thesis

¹⁵³ Child Tax Credit, Housing Benefit, Income Support, Income-based Job Seeker's Allowance (JSA), Income-related Employment and Support Allowance (ESA), Working Tax Credit.

¹⁵⁴ Howard, M (2018) Universal credit and financial abuse: making the links', London: Women's Budget Group

¹⁵⁵ Kelly, S (2007) 'Ruling on cohabitation: a critical study of the cohabitation rule in UK social security law', PhD thesis, University of Edinburgh (viewed on 25 March 2022) https://era.ed.ac.uk/handle/1842/29192

¹⁵⁶ Koch, I (2015) "The state has replaced the man": women, family homes, and the benefit system on a council estate in England', Focaal, 73, 84-96

¹⁵⁷ None of the identified sources focused on (claimant or official) error in living together policies.

¹⁵⁸ Hirsch, D (2012) 'Does the tax and benefit system create a couple penalty?' York: Joseph Rowntree Foundation (viewed on 25 March 2022 www.jrf.org.uk/sites/default/files/jrf/migrated/files/benefits-tax-families-full.pdf

error)¹⁵⁹ or that the discussion around welfare fraud often fails to recognise the complex reasons why it occurs.¹⁶⁰ One interviewee acknowledged that this can be a grey area: people may deliberately downplay the existence or seriousness of their relationship, but this does not constitute fraud if they genuinely maintain separate households:

"I wouldn't call it fraud, because if somebody is living in a separate household, then that isn't fraud. It [fraud] is only when partners are living there, quite clearly, and don't have alternative households and so on. So, in terms of those unintended consequences of women living apart from the partner, I would call it 'living apart together', which is what it's called in the sort of middle class, well not just in the literature. But people do it right throughout the income spectrum, don't they, but it's called different things depending on whether you're claiming benefits or not, so I wouldn't call it fraud."

The distinction between fraud and error also constitutes a grey area. In practice, it may be difficult to distinguish between deliberate actions and inadvertent mistakes and misunderstandings (which is why this report refers to 'living together fraud and error' rather than 'living together fraud'). Despite the **lack of direct evidence on welfare fraud**, the literature points to mechanisms that may plausibly affect or contribute to LTFE. It is important to recognise, however, that these relationships are often not directly tested or evaluated. Conclusions about the effects of living together policy on claimant experiences and behaviour should be taken as indicative rather than definitive.

The couple rate may create financial disincentives to living with a partner

The couple rate (i.e. the lower benefit rate paid to claimants living with a partner compared with those who are single), means that some households may be worse off financially if they live together compared with if they live apart. According to analysis by the Institute for Fiscal Studies¹⁶² the majority of couple households in the UK (68%) would be better off if they were living apart,¹⁶³ rising to 95% of couples with children. However, another study (which takes into consideration economies of scale associated with living with a partner) suggests greater variation in the financial implications of living together as a joint household.¹⁶⁴ This source finds that financial disincentives to living with a partner are greater for working families (particularly dual-earner families) compared with families where both partners are unemployed or economically inactive.¹⁶⁵ However, there is a lack of up-to-date evidence on the financial implications

¹⁵⁹ Healey, O and Curtin, J (2019) 'Relationship status and the welfare system in Aotearoa New Zealand', report prepared for the Peter McKenzie Project

¹⁶⁰ Kelly, S (2007) 'Ruling on cohabitation: a critical study of the cohabitation rule in UK social security law', PhD thesis, University of Edinburgh (viewed on 25 March 2022) https://era.ed.ac.uk/handle/1842/29192

¹⁶¹ Healey, O and Curtin, J (2019) 'Relationship status and the welfare system in Aotearoa New Zealand', report prepared for the Peter McKenzie Project

¹⁶² Adam, S and Brewer, M (2010) 'Couples penalties and premiums in the UK tax and benefit system' (viewed on 25 March 2022) https://ifs.org.uk/publications/4856

¹⁶³ In the academic literature and the media, this is sometimes referred to as a 'couple penalty'.

¹⁶⁴ Hirsch, D (2012) 'Does the tax and benefit system create a couple penalty?' York: Joseph Rowntree Foundation (viewed on 25 March 2022) www.irf.org.uk/sites/default/files/jrf/migrated/files/benefits-tax-families-full.pdf

¹⁶⁵ Hirsch, D (2012) 'Does the tax and benefit system create a couple penalty?' York: Joseph Rowntree Foundation (viewed on 25 March 2022) www.irf.org.uk/sites/default/files/irf/migrated/files/benefits-tax-families-full.pdf

of living with a partner (and how this is shaped by the benefit system). The two studies cited above were published in 2010 and 2012, prior to the introduction of UC. Compared with the previous system, UC is designed to direct more resources to couples (particularly those with children) relative to single adults. A large proportion of couple households with children have seen an increase in their entitlement under UC compared with the previous system. In light of this, further research is needed to establish whether there are financial disincentives to living with a partner under UC.

Regardless of the economic realities, research highlights a perception among benefit claimants that they may be worse off living with a partner compared with living alone. 168 169 170 Griffiths found that the expectation of loss or reduction in entitlement to benefits associated with moving in with a partner could deter low-income mothers from taking this step. 171 Some women who took part in this research study commented that they would be worse off financially under joint assessment with a partner compared with living as a single mother. In the words of one of claimant interviewed as part of this research study:

"I work part time and ... get Working Tax Credits ... Housing Benefit and help towards childcare costs.... That gets me by.... I'd lose all that if I moved in with him.... We'd have to live on his wage if we were living together ... we'd have hardly anything to live on.... We struggle as it is ... so we just can't do it at the moment". (Miriam, 23, one child aged 18 months) 172

Financial support may extend beyond couple relationships, and **couples may share resources and support one another financially even if they do not live together**. Claimants interviewed as part of one study commented on how economies of scale may be present in other types of households that are not considered to form a benefit unit and subject to joint assessment.¹⁷³ In the words of one claimant interviewed by Griffiths et al.:

"[When we first moved in together] I wasn't entitled to Universal Credit at all, but I was when I was living with my parents, so that made no sense to me.... I don't get, like, why people who live with their parents are entitled to it, more than ... someone who lives with their partner ... because when you live with your partner ... he shouldn't be, like, fully, like, responsible for me because we're living together". (Isla, joint claimant, female, Cumbria, single-earner couple, two children)¹⁷⁴

¹⁶⁶ Brewer, M, Browne, J and Wenchao, J (2011) 'Universal credit: a preliminary analysis', Briefing Note 116, London: Institute for Fiscal Studies

¹⁶⁷ House of Lords Economic Affairs Committee (2020) 'Universal credit isn't working: proposal for reform' (viewed on 25 March 2022) https://publications.parliament.uk/pa/ld5801/ldselect/ldeconaf/105/105.pdf

¹⁶⁸ Griffiths, R (2017) 'No love on the dole: the influence of the UK means-tested welfare system on partnering and family structure', Journal of Social Policy, 46 (3), 543-561

¹⁶⁹ Griffiths, R (2020) 'For better or for worse: does the UK means-tested social security system encourage partnership dissolution?' Journal of Poverty and Social Justice, 28 (1), 79-98

¹⁷⁰ Griffiths, R, Wood, M Bennett, F and Millar, J (2020) 'Uncharted territory: universal credit, couples and money'

¹⁷¹ Griffiths, R (2017) 'No love on the dole: the influence of the UK means-tested welfare system on partnering and family structure', Journal of Social Policy, 46 (3), 543-561

¹⁷² Griffiths, R (2017) 'No love on the dole: the influence of the UK means-tested welfare system on partnering and family structure', Journal of Social Policy, 46 (3), 543-561, page 549

¹⁷³ Griffiths, R, Wood, M Bennett, F and Millar, J (2020) 'Uncharted territory: universal credit, couples and money'

¹⁷⁴ Griffiths, R, Wood, M Bennett, F and Millar, J (2020) 'Uncharted territory: universal credit, couples and money'

Interviewees discussed the possibility of couples who are LAT (who are not considered to form a household for the purposes of joint assessment) financially supporting one another. LAT couples may be considered couples according to other aspects of a relationship considered by decision makers, for instance public recognition of the relationship:

"Most people living apart together in our sample wouldn't be seen as living together in those terms. Some of those terms would apply, like being recognised by others, or acting as a sort of couple in a social sense. But of course most of them had different houses and different bank accounts and that sort of thing."

Financial support may also be offered by other (resident or non-resident) adults, such other family members, particularly in more complex family forms:

"Extended families living within a single domestic unit might provide ... financial support for a nuclear family within that that's not recognised by the system at all."

Research highlights **low awareness and understanding of the rules around cohabitation and benefit entitlement**. Qualitative research from the UK suggests that many people living on low incomes are unaware of how their household circumstances affect eligibility for means-tested benefits. ¹⁷⁵ ¹⁷⁶ ¹⁷⁷ For instance, several of Griffiths' research participants were surprised to find themselves better off after splitting up with a partner. ¹⁷⁸ There is low awareness and understanding of the LTAMC rule and how it is applied; for instance, there is a widespread myth among claimants that staying over for at least three nights a week constitutes LTAMC. This suggests that the financial implications of moving in with a partner – or disclosing such a move to the authorities – may not be a central factor in decision making, even for those for whom there may be negative financial implications.

It has been stressed in the literature¹⁷⁹ that **claimants' decision making is not purely rational and motivated by self-interest**. As one interviewee argued, individuals do not act with a strict economic rationality, motivated simply to take the course of action where they will be financially better off:

"My worry is that [DWP] are focusing ... [on] decision making as being a rational economic choice when it's actually more of a moral and social choice".

Research on couples LAT indicates that entitlement for benefits can be a motivating factor for a small proportion (around 1%) of such couples, although the evidence base is not robust enough to draw firm conclusions about this. Although there is some evidence to suggest that older couples sometimes decide to LAT to preserve pension

¹⁷⁵ Griffiths, R (2017) 'No love on the dole: the influence of the UK means-tested welfare system on partnering and family structure', Journal of Social Policy, 46 (3), 543-561

¹⁷⁶ Griffiths, R (2020) 'For better or for worse: does the UK means-tested social security system encourage partnership dissolution?' Journal of Poverty and Social Justice, 28 (1), 79-98

¹⁷⁷ Kelly, S (2007) 'Ruling on cohabitation: a critical study of the cohabitation rule in UK social security law', PhD thesis, University of Edinburgh (viewed on 25 March 2022) https://era.ed.ac.uk/handle/1842/29192

¹⁷⁸ Griffiths, R (2020) For better or for worse: does the UK means-tested social security system encourage partnership dissolution?' Journal of Poverty and Social Justice, 28 (1), 79-98

¹⁷⁹ Kelly, S (2007) 'Ruling on cohabitation: a critical study of the cohabitation rule in UK social security law', PhD thesis, University of Edinburgh (viewed on 25 March 2022) https://era.ed.ac.uk/handle/1842/29192

entitlements or to avoid taking on a partner's debt, experts commented that financial considerations, particularly relating to means-testing and benefits, were rarely mentioned by their research participants in relation to decisions about partnership and household formation. There was also some scepticism among interviewees about the idea that benefit entitlement was a key factor affecting partnership decisions and household formation:

"People will not make major decisions in their lives because of a benefit. It might temporarily play some role, but they are not going to decide 'I'm going to marry someone' just to get a benefit or 'I'm going to divorce someone' just to get a benefit."

Similarly, while financial stability and independence are important factors, most people on low incomes reject the idea that decisions about partnership are influenced by benefit entitlement. 180 181 Research suggests that many claimants do not want to be dependent on benefits. Recent research with couples claiming UC found that claimants "wanted to escape the constant scrutiny, their feeling of a lack of control, the fluctuations in income, and the time and effort involved in managing their [UC] claim". 182 Furthermore, people on low incomes are acutely aware of the severe consequences that could befall them if they are caught committing welfare fraud. 183 184 185 Some interviewees talked about the challenges of conducting research in this area because stigma associated with welfare fraud may make people hesitant to discuss anything that could be considered potentially fraudulent.

In sum, the couple rate, or at least an expectation of being worse off when living with a partner, may affect decisions about partnership and household formation (although there is no evidence to link this directly to LTFE). However, financial considerations do not exist in a vacuum; they sit alongside a range of other factors in shaping decision making in this area.

Partnership decisions may be driven by concerns about financial independence and autonomy

Research highlights the **high value placed on financial independence and autonomy in relationships.** Couples who LAT are a diverse group, with varying circumstances, but a desire for financial independence is identified as a key factor motivating decisions to LAT. Qualitative studies highlight the importance of financial

¹⁸⁰ Griffiths, R (2017) 'No love on the dole: the influence of the UK means-tested welfare system on partnering and family structure', Journal of Social Policy, 46 (3), 543-561

¹⁸¹ Griffiths, R (2020) 'For better or for worse: does the UK means-tested social security system encourage partnership dissolution?' Journal of Poverty and Social Justice, 28 (1), 79-98

¹⁸² Griffiths, R, Wood, M Bennett, F and Millar, J (2020) Uncharted territory: universal credit, couples and money', page 129 ¹⁸³ Griffiths, R (2017) 'No love on the dole: the influence of the UK means-tested welfare system on partnering and family structure', Journal of Social Policy, 46 (3), 543-561

¹⁸⁴ Kelly, S (2007) 'Ruling on cohabitation: a critical study of the cohabitation rule in UK social security law', PhD thesis, University of Edinburgh (viewed on 25 March 2022) https://era.ed.ac.uk/handle/1842/29192

¹⁸⁵ Koch, I (2015) "The state has replaced the man": women, family homes, and the benefit system on a council estate in England', Focaal, 73, 84-96

independence and autonomy to people on low incomes specifically, ¹⁸⁶ ¹⁸⁷ ¹⁸⁸ ¹⁸⁹ ¹⁹⁰ particularly those who have experience of controlling or abusive relationships. ¹⁹¹ As described in Chapter 2, financial independence is particularly important for women, ¹⁹² who are more likely to be responsible for day-to-day management of household finances and who are more likely than men to have experienced financial abuse. ¹⁹³

Qualitative research shows how concerns about financial independence and autonomy can influence decisions about partnership and household formation. ^{194, 195} Griffiths' research, conducted with 51 low-income mothers in the UK, found that in some cases women chose not to move in with a partner because they were concerned about the loss of financial independence associated with living as a couple, including undergoing joint assessment for benefits. ¹⁹⁶ Conversely, not having (full) access to joint income could be a factor contributing to the decision to end a relationship. ¹⁹⁷ For Griffiths' research participants:

"Rather than simply the absolute value of household income or the aggregate monetary value of benefits to which a household may be entitled, more influential in decisions affecting partnering dissolution was thus the extent to which the female partner had access to, and some level of control over, the family's income and benefits." 198

Financial independence and autonomy are particularly important for people who have reasons to doubt the reliability of their partner, for instance if their partner is over-indebted; has a history of insecure employment; or has issues with drug, alcohol or gambling addiction. 199 200 201 202 As a broad trend, people tend to partner with individuals who have a similar educational and income profile to them – a phenomenon known as 'homogamy'. 203 This means that many benefit claimants, who tend to be on

¹⁸⁶ Griffiths, R (2017) 'No love on the dole: the influence of the UK means-tested welfare system on partnering and family structure', Journal of Social Policy, 46 (3), 543-561

¹⁸⁷ Griffiths, R (2020) 'For better or for worse: does the UK means-tested social security system encourage partnership dissolution?' Journal of Poverty and Social Justice, 28 (1), 79-98

¹⁸⁸ Kelly, S (2007) 'Ruling on cohabitation: a critical study of the cohabitation rule in UK social security law', PhD thesis, University of Edinburgh (viewed on 25 March 2022) https://era.ed.ac.uk/handle/1842/29192

¹⁸⁹ Koch, I (2015) "The state has replaced the man": women, family homes, and the benefit system on a council estate in England', Focaal, 73, 84-96

¹⁹⁰ Griffiths, R, Wood, M Bennett, F and Millar, J (2020) 'Uncharted territory: universal credit, couples and money'

¹⁹¹ Griffiths, R, Wood, M Bennett, F and Millar, J (2020) 'Uncharted territory: universal credit, couples and money'

¹⁹² Bennett, F and Sung, S (2013), 'Gender implications of UK welfare reform and government equality duties: evidence from qualitative studies', Oñati Socio-Legal Series, 3 (7), 1202-1221

¹⁹³ Bennett, F and Sung, S (2013), 'Gender implications of UK welfare reform and government equality duties: evidence from qualitative studies', Oñati Socio-Legal Series, 3 (7), 1202-1221

¹⁹⁴ Griffiths, R (2017) 'No love on the dole: the influence of the UK means-tested welfare system on partnering and family structure', Journal of Social Policy, 46 (3), 543-561

¹⁹⁵ Griffiths, R (2020) 'For better or for worse: does the UK means-tested social security system encourage partnership dissolution?' Journal of Poverty and Social Justice, 28 (1), 79-98

¹⁹⁶ Griffiths, R (2017) 'No love on the dole: the influence of the UK means-tested welfare system on partnering and family structure', Journal of Social Policy, 46 (3), 543-561

 ¹⁹⁷ Griffiths, R (2020) 'For better or for worse: does the UK means-tested social security system encourage partnership dissolution?' Journal of Poverty and Social Justice, 28 (1), 79-98
 198 Griffiths, R (2020) 'For better or for worse: does the UK means-tested social security system encourage partnership

¹⁹⁸ Griffiths, R (2020) 'For better or for worse: does the UK means-tested social security system encourage partnership dissolution?' Journal of Poverty and Social Justice, 28 (1), 79-98, page 93

¹⁹⁹ Griffiths, R (2020) 'For better or for worse: does the UK means-tested social security system encourage partnership dissolution?' Journal of Poverty and Social Justice, 28 (1), 79-98, page 93

²⁰⁰ Griffiths, R (2017) 'No love on the dole: the influence of the UK means-tested welfare system on partnering and family structure', Journal of Social Policy, 46 (3), 543-561, page 555

²⁰¹ Kelly, S (2007) 'Ruling on cohabitation: a critical study of the cohabitation rule in UK social security law', PhD thesis, University of Edinburgh (viewed on 25 March 2022) https://era.ed.ac.uk/handle/1842/29192
²⁰² Koch, I (2015) "The state has replaced the man": women, family homes, and the benefit system on a council estate in

Roch, I (2015) "The state has replaced the man": women, family homes, and the benefit system on a council estate in England', Focaal, 73, 84-96

²⁰³ Domański, H and Przybysz, D (2007) 'Educational homogamy in 22 European countries', European Societies, 9 (4), 495-526

the lower end of the income distribution, may be considering moving in with a partner who does not offer strong prospects for financial stability. For Griffiths' research participants, being assessed as a single parent offered greater financial stability than being jointly assessed with an unreliable partner:

"Although lone motherhood was not without its own challenges and risks, the financial safety net provided by the welfare state was perceived by these mothers to offer a better chance of security and family stability than becoming dependent on an unreliable 'breadwinner' or on a new, unproven partner."204

After conducting interviews with benefit claimants who have failed to disclose a partner to the authorities, Kelly observed that in several cases, this failure was because the partner was perceived to be unreliable or unpredictable. 205 People may also be reluctant to rely financially on or expose their children to a new partner whose reliability has not yet been established.²⁰⁶ In instances when the new partner is not the (biological) parent, there may be concerns about whether they will expect to financially support children in the household, or whether they will do so in practice, particularly if they are paying child support to children in a another household from a previous relationship. 207 Uncertainty about relationships is a key factor affecting decisions about household formation²⁰⁸ ²⁰⁹ ²¹⁰; when people are still testing out the stability of a relationship, joint assessment raises the stakes associated with committing to and moving in with a partner. In the words of one expert interviewed as part of this study:

"There's such a huge risk on the part of [claimants], particularly when lone parents were re-partnering with somebody who wasn't the father of their child. To actually give up all of your financial independence and all your own benefits and expect to be supported by a new partner that you haven't potentially lived with before is a massive ask".

Protecting benefit income for dependent children may be a particular concern under UC since benefits are not earmarked.²¹¹ Historically, there has been a drive to label specific benefits as targeted for children (e.g. Child Benefit, 212 Child Tax Credit 213) and directing these benefits towards mothers, with a view to increasing the likelihood of that money being spent on children.²¹⁴ Although child benefit remains a separate benefit, Child Tax Credit has been replaced by UC, and low-income mothers may be

²⁰⁴ Griffiths, R (2017) 'No love on the dole: the influence of the UK means-tested welfare system on partnering and family structure', Journal of Social Policy, 46 (3), 543-561, page 555

²⁰⁵ Kelly, S (2007) 'Ruling on cohabitation: a critical study of the cohabitation rule in UK social security law', PhD thesis, University of Edinburgh (viewed on 25 March 2022) https://era.ed.ac.uk/handle/1842/2919

²⁰⁶ Kelly, S (2007) 'Ruling on cohabitation: a critical study of the cohabitation rule in UK social security law', PhD thesis, University of Edinburgh (viewed on 25 March 2022) https://era.ed.ac.uk/handle/1842/29192

²⁰⁷ Kelly, S (2007) 'Ruling on cohabitation: a critical study of the cohabitation rule in UK social security law', PhD thesis, University of Edinburgh (viewed on 25 March 2022) https://era.ed.ac.uk/handle/1842/29192

²⁰⁸ Griffiths, R (2017) No love on the dole: the influence of the UK means-tested welfare system on partnering and family structure', Journal of Social Policy, 46 (3), 543-561

²⁰⁹ Kelly, S (2007) 'Ruling on cohabitation: a critical study of the cohabitation rule in UK social security law', PhD thesis, University of Edinburgh (viewed on 25 March 2022) https://era.ed.ac.uk/handle/1842/29192

²¹⁰ Koch, I (2015) "The state has replaced the man": women, family homes, and the benefit system on a council estate in England['], Focaal, 73, 84-96

Howard, M and Bennett, F (2021) 'Distribution of money within the household and current social security issues for couples in the UK', London: Women's Budget Group

²¹² UK Government (2022) 'Claim child benefit' (viewed on 5 April 2022) https://www.gov.uk/child-benefit ²¹³ UK Government (2022) 'Claim child benefit' (viewed on 5 April 2022) https://www.gov.uk/child-benefit

²¹⁴ Howard, M and Bennett, F (2021) 'Distribution of money within the household and current social security issues for couples in the UK', London: Women's Budget Group

concerned that the portion intended for children may be 'lost' if their partner has full or partial control over this money.

Under UC, claimants are jointly liable for benefit repayments, including those incurred by their partner under a previous claim. 215 216 217 In signing up for a joint claim, claimants take on any debt owed to the government by their partner. This may deter claimants from moving in with a partner or disclosing a partner to the authorities. This was not addressed directly in any of the identified sources, although one interviewee mentioned that a desire to avoid taking on a partner's debt came up in their research as a factor motivating the decision to live separately from a partner.

Particularly when paid to only one member of the household (as is the default under UC), benefit income may not be shared equally among household members. One partner may have greater control over household resources and restrict the other partner's access to benefit income, even in cases where UC is paid into a joint bank account. 218 219 220 This could lead to financial or material hardship for the other partner. even in households not officially counted as living under the poverty line.²²¹ Research suggests there is a gender dimension to this issue, where men are more likely to exert disproportionate control over household resources, including income from benefits.²²² ²²³ One source described this as "enforced financial dependency", ²²⁴ since claimants may find themselves reliant on their partner to share benefit income equally or fairly. Qualitative research highlights how financial dependence can adversely affect relationship dynamics, for instance making the partner who contributes less financially feeling less able to speak up and assert themselves. 225 226 227 228 229 Having access to independent income may give the individual more 'say' in household finances. 230 In the words of one source based on interviewees with UC claimants:

²¹⁵ Howard, M and Bennett, F (2021) 'Distribution of money within the household and current social security issues for couples in the UK', London: Women's Budget Group

²¹⁶ Griffiths, R, Wood, M Bennett, F and Millar, J (2020) 'Uncharted territory: universal credit, couples and money' ²¹⁷ Howard, M (2018) 'Universal credit and financial abuse: making the links', London: Women's Budget Group

²¹⁸ Howard, M and Bennett, F (2021) 'Distribution of money with in the household and current social security issues for couples in the UK', London: Women's Budget Group

²¹⁹ Griffiths, R (2020) 'For better or for worse: does the UK means-tested social security system encourage partnership dissolution?' Journal of Poverty and Social Justice, 28 (1), 79-98

²²⁰ Bennett, F and Sung, S (2013), 'Gender implications of UK welfare reform and government equality duties: evidence from qualitative studies', Oñati Socio-Legal Series, 3 (7), 1202-1221 ²²¹ Howard, M and Bennett, F (2021) 'Distribution of money with in the household and current social security issues for couples

in the UK', London: Women's Budget Group

²²² Griffiths, R (2020) 'For better or for worse: does the UK means-tested social security system encourage partnership dissolution?' Journal of Poverty and Social Justice, 28 (1), 79-98

²²³ Howard, M and Bennett, F (2021) 'Distribution of money with in the household and current social security issues for couples in the UK', London: Women's Budget Group

²²⁴ Griffiths, R (2017) 'No love on the dole: the influence of the UK means-tested welfare system on partnering and family structure', Journal of Social Policy, 46 (3), 543-561, page 553

²²⁵ Griffiths, R (2017) 'No love on the dole: the influence of the UK means-tested welfare system on partnering and family structure', Journal of Social Policy, 46 (3), 543-561

²²⁶ Griffiths, R, Wood, M Bennett, F and Millar, J (2020) 'Uncharted territory: universal credit, couples and money'

²²⁷ Howard, M and Bennett, F (2021) 'Distribution of money with in the household and current social security issues for couples in the UK', London: Women's Budget Group

²²⁸ Howard, M (2018) 'Universal credit and financial abuse: making the links', London: Women's Budget Group

²²⁹ Bennett, F and Sung, S (2013), 'Gender implications of UK welfare reform and government equality duties: evidence from qualitative studies', Oñati Socio-Legal Series, 3 (7), 1202-1221

 $^{^{230}}$ Bennett, F and Sung, S (2013), 'Gender implications of UK welfare reform and government equality duties: evidence from qualitative studies', Oñati Socio-Legal Series, 3 (7), 1202-1221

"Having to ask the other partner for money could change the relationship dynamic and undermine a sense of equality; it was described by some as demeaning and infantilising, though partners might not realise this". ²³¹

Concerns have been raised that assessment may increase the risk of financial and other forms of domestic abuse

Some of the identified sources expressed concerns about the potential for joint assessment – particularly when combined with single payment – to place claimants and their children at greater risk of domestic abuse. ²³² ²³³ ²³⁴ Domestic abuse is a widespread and gendered issue in the UK, affecting an estimating 1.6 million women per year. ²³⁵ Financial abuse may affect up to one in five adults, disproportionately affecting women on low incomes. ²³⁶ Financial abuse involves "a pattern of controlling behaviour in which one partner seeks to control the other's ability to acquire, use and maintain financial resources". ²³⁷ Given historic gendered expectations about financial control and money management described in Chapter 2, financially abusive behaviour could in some instances be inadvertent, reflecting culturally conditioned preferences and expectations, whereas in other instances it may be driven more directly by a desire to control and disempower a partner.

Concerns have been raised in the literature that **joint assessment (and payment) may enable financial abuse**, ²³⁸ but further research is needed to substantiate this. Qualitative research with UC claimants highlights examples of benefit income being redirected from much-needed household costs and used by a partner to pay off debts or fund an alcohol or drug dependency. ²³⁹ The single payment system consolidates control over finances and makes it harder for the other partner to strengthen their financial capabilities. ²⁴⁰ An abusive partner may restrict access to jointly assessed income, placing the other partner at risk of experiencing material or financial hardship and making it more difficult for them to leave the relationship. ²⁴¹ ²⁴² ²⁴³ In this way, joint assessment and single payment may contribute to other forms of domestic abuse (e.g. physical, psychological and sexual abuse), which are frequently present alongside financial abuse. ²⁴⁴ However, it is important to note that while a link between abuse, on the one hand, and joint assessment and single payment, on the other, has

²³¹ Griffiths, R, Wood, M Bennett, F and Millar, J (2020) 'Uncharted territory: universal credit, couples and money', page 14

²³² Griffiths, R, Wood, M Bennett, F and Millar, J (2020) 'Uncharted territory: universal credit, couples and money

²³³ Griffiths, R (2020) 'For better or for worse: does the UK means-tested social security system encourage partnership dissolution?' Journal of Poverty and Social Justice, 28 (1), 79-98

²³⁴ Howard, M and Bennett, F (2021) 'Distribution of money with in the household and current social security issues for couples in the UK', London: Women's Budget Group

²³⁵ Office for National Statistics (2020) 'Domestic abuse victim characteristics, England and Wales: year ending March 2020' (viewed on 25 March 2022)

https://www.ons.gov.uk/peoplepopulationandcommunity/crimeandjustice/articles/domesticabusevictimcharacteristicsenglandand wales/yearendingmarch2020

²³⁶ Howard, M (2018) 'Universal credit and financial abuse: making the links', London: Women's Budget Group

Howard, M (2018) 'Universal credit and financial abuse: making the links', London: Women's Budget Group page 9

²³⁸ Howard, M (2018) 'Universal credit and financial abuse: making the links', London: Women's Budget Group

 ²³⁹ Griffiths, R, Wood, M Bennett, F and Millar, J (2020) 'Uncharted territory: universal credit, couples and money'
 240 Howard, M (2018) 'Universal credit and financial abuse: making the links', London: Women's Budget Group

²⁴¹ Griffiths, R, Wood, M Bennett, F and Millar, J (2020) 'Uncharted territory: universal credit, couples and money'

Howard, M (2018) 'Universal credit and financial abuse: making the links', London: Women's Budget Group

Howard, M (2018) 'Universal credit and financial abuse: making the links', London: women's Budget Group 243 Howard, M and Bennett, F (2021) 'Distribution of money within the household and current social security issues for couples in

the UK', London: Women's Budget Group, London: Women's Budget Group
²⁴⁴ Howard, M and Bennett, F (2021) Distribution of Money with in the Household and Current Social Security Issues for Couples

²⁴⁴ Howard, M and Bennett, F (2021) Distribution of Money with in the Household and Current Social Security Issues for Couples in the UK.

been theorised in the literature, to date there is no empirical research to substantiate this.

The risk of financial abuse associated with joint assessment and single payment is recognised by claimants, as highlighted by one study based on interviews with UC claimants. Survivors of financial abuse are resistant to the idea of their partner being the nominated payee under UC. Idea Claimants may seek to avoid joint assessment, either through choosing to live separately from a partner or by failing to disclose a coresident partner, because they wish to avoid situations that could expose them (or their children) to abuse. This point is speculative, however, and it was not addressed in any of the identified sources or interviews. The identified literature does show, however, that financial abuse is often a factor contributing to relationship breakdown, including for couples undergoing joint assessment. In the identified of the identified sources or interviews.

Financial abuse is one of the situations in which APAs for UC can be used, including splitting the benefit payment between two bank accounts. However, concerns have been raised that people experiencing financial or domestic abuse may be reluctant to share their experiences with officials, in part because of the risk of the abuser retaliating after becoming aware of the disclosure. However, this evidence review did not identify any empirical research on APAs and how their use may be shaped by relationship dynamics and abuse.

The process of being assessed as LTAMC may deter some claimants from undergoing joint assessment

Other factors that may deter claimants from moving in with a partner (or declaring a coresident partner) include a desire to avoid the bureaucratic implications of registering a change of status.²⁵⁰ ²⁵¹ In Koch's ethnographic study of a council estate in England, claimants resented the time and effort required for registering a new partner with the authorities, especially if their partner was perceived to be unreliable or the arrangement was likely to be short-lived.²⁵² One interviewee suggested that being assessed for the purposes of LTAMC may be perceived to be intrusive by claimants, although this was not mentioned in the identified literature.

One interviewee expressed concerns that the assessment process may be "a bit subjective at the edges ... the boundaries of those categories [e.g. couple, household, LTAMC] might be a bit fluid". Another interviewee talked about experiences of their research participants where it was deemed that they had committed living together fraud when actually their partner was not a resident, but did not have another address to use for official purposes. However, the possibility that claimants might perceive the assessment process as subjective or unfair (and therefore be reluctant or unwilling to

²⁴⁵ Griffiths, R, Wood, M Bennett, F and Millar, J (2020) 'Uncharted territory: universal credit, couples and money'

²⁴⁶ Griffiths, R, Wood, M Bennett, F and Millar, J (2020) 'Uncharted territory: universal credit, couples and money' ²⁴⁷ Griffiths, R, Wood, M Bennett, F and Millar, J (2020) 'Uncharted territory: universal credit, couples and money'

²⁴⁸ Griffiths, R (2020) 'For better or for worse; does the UK mean-tested social security system encourage partnership

dissolution?' Journal of Poverty and Social Justice, 28 (1), 79-98

249 Howard, M (2018) 'Universal credit and financial abuse: making the links', London: Women's Budget Group

²⁵⁰ Koch, I (2015) "The state has replaced the man": women, family homes, and the benefit system on a council estate in England', Focaal, 73, 84-96

²⁵¹ Kelly, S (2007) 'Ruling on cohabitation: a critical study of the cohabitation rule in UK social security law', PhD thesis, University of Edinburgh (viewed on 25 March 2022) https://era.ed.ac.uk/handle/1842/29192

²⁵² Koch, I (2015) "The state has replaced the man": women, family homes, and the benefit system on a council estate in England', Focaal, 73, 84-96

engage with it) was not raised in any of the identified literature sources. One interviewee also commented that it is quite hard to prove that someone is not living a partner.

Discussion

Few of the studies cited in this chapter relate directly to LTFE, but there is some evidence to suggest that the benefits system may discourage some people from living with a partner. The couple rate may create (real or perceived) financial disincentives to living with a partner, and claimants may also have concerns about access to benefit income and how joint assessment will affect relationship dynamics, including the risk of financial and other forms of domestic abuse. In addition to their effect on partnership decisions, these factors may lead some claimants to misrepresent their circumstances to the authorities. There is a need for further research to explore whether these factors contribute to LTFE and, if so, how this might be addressed by living together policy.

Issues described in this chapter may in some respects be more pronounced under UC compared with under the previous, 'legacy' system. Some authors noted that the 'all or nothing' quality of UC assessment²⁵³ creates higher stakes for claimants who may be considering a joint claim. As expressed in one source, "In many ways – and even more than under the previous means-tested system – the presence, resources and needs, and actions of one partner affect the other [under UC]."254 The issues explored in this chapter are not new. To some extent, they are an inevitable consequence of means-testing at the household level. However, with UC consolidating multiple benefits into a single payment, paid - in the vast majority of cases - to one adult in the household, these issues are more pertinent than ever.

The following chapter considers policy options to address or mitigate these issues, drawing on international examples as well as evidence from the UK.

²⁵³ Bennett, F and Sung, S (2013), 'Gender implications of UK welfare reform and government equality duties: evidence from qualitative studies, Offati Socio-Legal Series, 3 (7), 1202-1221

⁵⁴ Griffiths, R, Wood, M Bennett, F and Millar, J (2020) 'Uncharted territory: universal credit, couples and money', page 8

Options for policy reform

This chapter presents options for policy reform, drawing on evidence from the UK and other OECD countries, as well as expert interviews. There is a lack of empirical research and policy evaluations in this area from which to draw firm conclusions about what 'works' (or does not work) in preventing LTFE. Reflecting the complexity of the issue and the lack of policy evaluations in this space, the policy discussion is descriptive rather than directive (i.e. no recommendations are made). However, the chapter does reflect on the advantages and disadvantages of different policy options, in as much as these were discussed in the identified literature and expert interviews.

Box 4.1: Options for policy reform

The main options for policy reform discussed in the literature are:

Move away from the household as the unit of assessment, for instance by placing greater emphasis on benefits and services that are not meanstested or by taking certain elements out of UC and establishing them as separate, individual benefits. This represents radical change, which may not be affordable or desirable from the perspective of targeting resources at households most at risk of poverty (disproportionately lone parents or single adults living alone).

Introduce individual allowances and replace the joint income test with a partner income test. This approach excludes the spouses or partners of high earners from accessing means-tested benefits, without assuming that all income is shared within couple households.

Make split payments the default under UC or widen the circumstances in which these can be used. This would enable access to independent income, which is particularly important in the context of financial abuse and coercive relationships.

Allow greater flexibility in who should be considered a couple for the purposes of joint assessment, for instance by allowing a transition period for new relationships or allowing claimants or decision makers greater input into how relationships are classified. This would make the decision to move in with a new partner less risky for claimants, but flexibility might result in inconsistency.

Move away from the household as the unit of assessment

In term individualisation is sometimes used to refer to a reform agenda in which **social security systems move towards a basis of individual entitlements and away from household means-testing**. ²⁵⁵ As described by Millar, ²⁵⁶ full individualisation describes a benefit system in which:

²⁵⁵ McLaughlin, E, Yeates, N and Kelly, G (2001) 'Social security units of assessment: an international survey of the UK, Netherlands, Republic of Ireland and Australia and its implications for UK policy reform', London: Trades Union Congress ²⁵⁶ Millar, J (2004) 'Squaring the circle? Means testing and individualisation in the UK and Australia', Social Policy and Society, 3 (1), 67-74

- each person has an individual right to claim; no one can apply in the capacity of an adult dependent of another claimant
- assessments of financial need would take place on an individual basis, without taking into account the needs or resources of other adults in the family or household
- the award would cover the needs of that individual only and would not include any payments for adult 'dependants'
- payments would be made to the individual, so that each individual adult would receive money in their own right

Elements of the UK benefits system are 'individualised', since claims are made on an individual basis and cannot be made on behalf of other dependent adults. In other respects, the UK system does not confirm to the individualisation model, since benefit eligibility and entitlement is set according to household (rather than individual) needs and resources, and under UC the default is for payment to be made to one adult on behalf of the household. Taking steps towards individualisation was suggested by several interviewees as a means to address LTFE. In the words of one expert interviewed:

"It's not necessarily about how you operationalise the definition of the household; it's the fact that you are looking at the household in the first place that introduces a lot of these guite intractable issues".

Living together fraud and error would cease to exist in a fully individualised welfare system

A fully individualised benefits system does not incentivise or reward certain household types, removing disincentives to co-residential partnering that may be created by the current system of household means-testing. From the same perspective, individualising the benefits system removes any potential incentive not to declare a partner to the authorities. Put simply, LTFE ceases to exist when the household is no longer the unit of assessment. Full individualisation avoids concerns about disparities in treatment between married and unmarried (or civil partnered) couples, since relationship status is no longer a factor taken into consideration. Individualisation has been advocated for on the grounds of gender equality, since it gives women access to independent income and improves work incentives for second earners.

²⁵⁷ Griffiths, R (2017) 'No love on the dole: the influence of the UK means-tested welfare system on partnering and family structure', Journal of Social Policy, 46 (3), 543-561²⁵⁸ Griffiths, R (2016) 'No love on the dole: the influence of the UK means-tested welfare system on partnering and family

²⁵⁸ Griffiths, R (2016) 'No love on the dole: the influence of the UK means-tested welfare system on partnering and family structure', PhD thesis

²⁵⁹ McLaughlin, E, Yeates, N and Kelly, G (2001) 'Social security units of assessment: an international survey of the UK, Netherlands, Republic of Ireland and Australia and its implications for UK policy reform', London: Trades Union Congress ²⁶⁰ Millar, J (2004) 'Squaring the circle? Means testing and individualisation in the UK and Australia', Social Policy and Society, 3 (1), 67-74

Despite the advantages of full individualisation, this option is generally not considered viable or realistic. ²⁶¹ ²⁶² A key argument against full individualisation is the heavy financial cost it would incur, ²⁶³ since a larger proportion of the population would be eligible for means-tested welfare. However, one interviewee argued that certain costs associated with the current system – such as additional public money spent on housing supporting two households rather than one – are rarely acknowledged or factored into decision making. In addition to the financial impact, full individualisation has been rejected on the grounds that it would direct resources to low-earning adults who enjoy a good standard of living because of their household circumstances. ²⁶⁴ However, one interviewee expressed scepticism about whether this group would claim individualised benefits in large numbers if there were additional requirements (e.g. work conditions imposed) associated with doing so. Full individualisation was widely expected by interviewees to be rejected by policymakers.

Steps may be taken towards individualisation without abandoning the household as the unit of assessment

Although full individualisation is generally not regarded as a realistic prospect, there could be scope to take steps towards individualisation within the UK benefits system.²⁶⁵ Partial individualisation can take different forms, but broadly speaking it refers to policy adjustments that individualise certain elements of the welfare system or reduce reliance on household means-testing. Although not clearly defined in the literature, partial individualisation might relate to a range of policy reforms:

- Benefit structure and design. This would involve removing benefit income intended for certain purposes from joint assessment and directing it to the individual in a way that is not tied to their partner's income or resources.
- Whether claims are made on an individual or household basis. This would involve ensuring that claims are made on an individual basis; not allowing claims to made on behalf of other adults classed as dependent.
- Assessment and means-testing. In the most extreme form, this would involve
 not taking into consideration the income or resources of a partner; under more
 moderate reforms, the income or resources of a partner might be taken into
 consideration in a partial or restricted way, for instance only after individual
 allowances are taken into account (see Box 4.2 for an example of this from
 Australia).
- Payment of benefits. Even when income is jointly assessed, payment is made to the individual.

²⁶¹ Griffiths, R (2017) 'No love on the dole: the influence of the UK means-tested welfare system on partnering and family structure', Journal of Social Policy, 46 (3), 543-561

²⁶² Griffiths, R (2016) 'No love on the dole: the influence of the UK means-tested welfare system on partnering and family structure', PhD thesis²⁶³ Griffiths, R (2017) 'No love on the dole: the influence of the UK means-tested welfare system on partnering and family

²⁶³ Griffiths, R (2017) 'No love on the dole: the influence of the UK means-tested welfare system on partnering and family structure', Journal of Social Policy, 46 (3), 543-561

²⁶⁴ Griffiths, R (2016) 'No love on the dole: the influence of the UK means-tested welfare system on partnering and family structure', PhD thesis

²⁶⁵ Millar, J (2004) 'Squaring the circle? Means testing and individualisation in the UK and Australia', Social Policy and Society, 3 (1), 67-74

As described by one source, "some combination of an individual- and family-based system may be the best way to recognise both independence and interdependence in people's lives". 266 One interviewee argued that, to address LTFE, "the relative importance of living as a couple should be downgraded in our benefits system".

Box 2.2: International example: Australia

Sharing with the UK a strong emphasis on means-testing, 267 268 Australia represents an example of partial individualism in the welfare system. 269 270 Policy reforms introduced in Australia in 1995 abolished the joint income test for couples. Entitlement to benefits was established on an individual basis, with eligibility based on being a jobseeker (available for and seeking work), a parent (caring for children aged under 16) or a partner (this latter category was introduced to offer protection for women born before 1995 who lacked recent employment experience).²⁷¹ To counteract the high economic cost of an individualised benefits system, 272 the Australian government replaced the joint income test with a partner income test (discussed below), 273 meaning that the spouses or partners of high earners would not be eligible for social assistance.

Rather than a joint income test, the Australian system has an individual (claimant) **income test and a partner income test for couples.** An income test applies to a number of social security benefits in Australia: Jobseeker Payment (JSP), Youth Allowance (YA), Austudy payment and Parenting Payment (Partnered) (PPP).²⁷⁴ The income test is applied sequentially, first for the individual claimant and then for their partner.²⁷⁵ The individual's ordinary fortnightly income²⁷⁶ is assessed to see whether it falls below the 'free area' of AUS \$150 for JSP, PPP and YA job seeker or AUS \$437 for YA students or Austudy recipients, i.e. the area that is discounted from the income test.²⁷⁷ Any income above the 'free area' reduces the benefit amount. For example, for JSP there is a reduction of 50 cents for every dollar for income between AUS \$150 and AUS \$256 and a reduction of 60 cents for every dollar for income over AUS \$256 (for single parents the benefit reduction is set at a flat rate of 40 cents for every dollar for income over AUS \$150). 278 There is a cap whereby the

²⁶⁶ Millar, J (2004) 'Squaring the circle? Means testing and individualisation in the UK and Australia', Social Policy and Society, 3 (1), 67-74, page 72

²⁶⁷ Prenzler T (2011) 'Welfare fraud in Australia: dimensions and issues', Trends and Issues in Crime and Criminal Justice 421, Canberra: Australian Institute of Criminology (viewed on 25 March 2022) https://www.aic.gov.au/publications/tandi/tandi421 ²⁶⁸ Saunders, P (1999) 'Social security in Australia and New Zealand: means-tested or just mean?' Social Policy and Administration, 33 (5), 493-515

²⁶⁹ Millar, J (2004) 'Squaring the circle? Means testing and individualisation in the UK and Australia', Social Policy and Society, 3

 $[\]frac{276}{1}$ Whiteford, P and Angenent, A (2001) 'The Australian system of social protection: an overview', Canberra: Department of Family and Community Services

Millar, J (2004) 'Squaring the circle? Means testing and individualisation in the UK and Australia', Social Policy and Society, 3

 $^{^{272}}$ Saunders, P (1995) 'Improving work incentives in a means-tested welfare system: the 1994 Australian social security reforms', Fiscal Studies, 16 (2), 45-70

²⁷³ Millar, J (2004) 'Squaring the circle? Means testing and individualisation in the UK and Australia', Social Policy and Society, 3 (1), 67-74

Australian Government (2022) 'Guides to social policy law: social security guide', 4.2.2, Benefits income test and limits (viewed on 25 March 2022) https://guides.dss.gov.au/social-security-guide/4/2/

²⁷⁵ Millar, J (2004) 'Squaring the circle? Means testing and individualisation in the UK and Australia', Social Policy and Society, 3

<sup>(1), 67-74

276</sup> Certain types of income are discounted, for instance income from most government benefits and child support. For more labSocker payment' (viewed on 25 March 2022) https://www.servicesaustralia.gov.au/income?context=51411

Australian Government (2022) 'Guides to social policy law: social security guide', 4.2.2, Benefits income test and limits'(viewed on 25 March 2022) https://guides.dss.gov.au/social-security-guide/4/2

²⁷⁸ Services Australia (2022) 'Income test for JobSeeker payment' (viewed on 25 March 2022) https://www.servicesaustralia.gov.au/income-test-for-jobseeker-payment?context=51411

individual is not entitled to any support if their fortnightly income or assets²⁷⁹ exceed a certain level.²⁸⁰ The threshold applied depends on whether the claimant is single or partnered. whether they live with dependent children and (for assets) whether they are a homeowner.²⁸¹ For claimants living with a partner (and whose income and assets do not exceed these thresholds), a partner income test is also applied to the remaining benefit. For JSP, for instance, the benefit amount will be reduced by 60 cents for every dollar of income the partner has beyond the 'free area' of AUS \$1,157 per fortnight.²⁸² Payment for benefits is individualised in Australia, i.e. both partners receive their own benefit payment.²⁸³ These policy reforms resulted in a significant transfer of benefit payments from men to women.²⁸⁴

Partial individualisation in the Australian benefits system was not introduced with the explicit aim of reducing LTFE. The primary intention of the 1995 reforms was to strengthen work incentives by reducing high effective marginal tax rates.²⁸⁵ The purpose of the reforms was to encourage unemployed workers to take up part-time, casual or temporary work, as well as to stimulate inactive partners or unemployed workers to join the labour market.²⁸⁶ ²⁸⁷ There is some evidence to suggest that the reforms had a positive effect on employment, with an increase seen in the number of social assistance recipients in paid work. 288 289 It was not possible to identify any evidence as part of this evidence review that directly addresses if and how these reforms affected LTFE.

It was not possible to identify any estimates of the prevalence of LTFE in Australia and how this has changed over time. The Australian government does not provide estimates of welfare fraud but does report on detected errors and fraud prosecutions.²⁹⁰ Although 'undeclared family relationships' is identified as a key area of welfare fraud in Australia, 291 the government does not publish figures for the number of prosecutions relating to living together fraud. The overall number of prosecutions for welfare fraud in Australia has fallen sharply since 2010.²⁹² However, this may reflect a less punitive approach to welfare fraud – Wilcock describes a shift away from a 'prosecution first' mentality²⁹³ – rather than a

²⁷⁹ Assets might include property and home contents, financial investments, sole traders, partnerships, private trusts and private companies. See: Services Australia (2022) 'Asset type - JobSeeker payment' (viewed on 25 March 2022)

https://www.servicesaustralia.gov.au/asset-types?context=51411

280 Prenzler T (2011) 'Welfare fraud in Australia: dimensions and issues', Trends and Issues in Crime and Criminal justice 421, Canberra: Australian Institute of Criminology (viewed on 25 March 2022) https://www.aic.gov.au/publications/tandi/tandi421 ²⁸¹ Services Australia (2022) 'Income and asset tests for JobSeeker payment' (viewed on 25 March 2022) https://www.servicesaustralia.gov.au/income-and-assets-tests-for-jobseeker-payment?context=51411
282 Services Australia (2022) 'Income test for JobSeeker payment' (viewed on 25 March 2022)

https://www.servicesaustralia.gov.au/income-test-for-jobseeker-payment?context=51411

²⁸³ Millar, J (2004) 'Squaring the circle? Means testing and individualisation in the UK and Australia', Social Policy and Society, 3 (1), 67-74 ²⁸⁴ Millar, J (2004) 'Squaring the circle? Means testing and individualisation in the UK and Australia', Social Policy and Society, 3

<sup>(1), 67-74

285</sup> Saunders, P (1995) 'Improving work incentives in a means-tested welfare system: the 1994 Australian social security

²⁸⁶ Saunders, P (1995) 'Improving work incentives in a means-tested welfare system: the 1994 Australian social security reforms', Fiscal Studies, 16 (2), 45-70

²⁸⁷ Harbridge, R and Bagley, P´(2002) 'Social protection and labour market outcomes in Australia' in Sarfati, H and Bonoli, G (eds), Labour market and social protection reforms in international perspective, Abingdon: Routledge ²⁸⁸ Warburton, M, Vuong, I and Evert, H (1999) 'An evaluation of the working nation income test changes for unemployed

people', Canberra: Department of Family and Community Services

289 Millar, J (2004) 'Squaring the circle? Means testing and individualisation in the UK and Australia', Social Policy and Society, 3

²⁹⁰ Prenzler T (2011) 'Welfare fraud in Australia: dimensions and issues', Trends and Issues in Crime and Criminal Justice 421, Canberra: Australian Institute of Criminology (viewed on 25 March 2022) https://www.aic.gov.au/publications/tandi/tandi421 ²⁹¹ Services Australia (2019) 'Annual Report 2018-2019' (viewed on 25 March 2022) https://www.transparency.gov.au/annualreports/services-australia/reporting-year/2018-2019-62

²⁹² Wilcock, S (2019) '(De-)criminalizing welfare? The rise and fall of social security fraud prosecutions in Australia', British Journal of Criminology, 59 (6), 1498-1519

²⁹³ Wilcock, S (2019) (De-)criminalizing welfare? The rise and fall of social security fraud prosecutions in Australia', British Journal of Criminology, 59 (6), 1498-1519

decrease in fraud per se. Only the strongest cases are pursued, and the vast majority of prosecutions result in convictions.²⁹⁴

Since a partner's income is still taken into consider in determining benefit level, the complex question of how to define the couple still applies in Australia. In the Australian system, a person is a member of a couple if they have a relationship with another person, they are committed to each other on a permanent or indefinite basis and are either married, in a registered relationship or in a 'de facto relationship'. ²⁹⁵ In determining whether two people are in a couple relationship, the following factors are considered (not all factors need to be present):296

- the financial aspects of the relationship
- the nature of the household
- the social aspects of the relationship
- any sexual relationship between the people
- the nature of the people's commitment to each other

An exception is made in instances where there is known to be domestic violence, in which case two people can be considered not to be a couple regardless of the factors outlined above.²⁹⁷ Both partners may be interviewed, asked to confirm and asked to provide additional information.²⁹⁸ In some cases, a referee (who cannot be a family member or an ex-partner) may be asked to verify the claimant's relationship status. 299

While there was considerable support for partial individualisation among interviewees, the way in which this principle should be implemented or applied in practice was felt to be a complex issue. Several interviewees suggested that the UK might look to Australia for policy lessons in this regard, since Australia's approach – see **Box 4.2** for more details - factors in a partner's income while allowing the individual a personalised allowance. Some interviewees argued for building up contributory (social insurance) benefits to reduce reliance on means-tested welfare (social assistance). Another interviewee saw scope to separate out certain elements of support from UC, for instance benefit income intended for children or job seekers, redesigning these as an individual rather than household benefit.

Widen the circumstances in which payment can be split

Making split payments the default under UC – or widening the circumstances in which they can be used – is another option for policy reform. As described earlier in this

²⁹⁴ Prenzler T (2011) 'Welfare fraud in Australia: dimensions and issues', Trends and Issues in Crime and Criminal Justice 421, Canberra: Australian Institute of Criminology (viewed on 25 March 2022) https://www.aic.gov.au/publications/tandi/tandi/21

²⁹⁵ Australian Government (2022) 'Guides to social policy law: social security guide', 1.1.M.120, Member of a couple (viewed on 25 March 2022) https://guides.dss.gov.au/social-security-guide/1/1/m/120

²⁹⁶ Australian Government (2022) 'Guides to social policy law: social security guide', 1.1.M.120, Member of a couple (viewed on 25 March 2022) https://guides.dss.gov.au/social-security-guide/1/1/m/120
²⁹⁷ Australian Government (2022) 'Guides to social policy law: social security guide', 2.2.5.10, Determining a de facto

relationship (viewed on 25 March 2022) https://guides.dss.gov.au/social-security-guide/2/2/5/10

²⁹⁸ Australian Government (2022) 'Guides to social policy law: social security guide', 2.2.5.10, Determining a de facto relationship (viewed on 25 March 2022) https://guides.dss.gov.au/social-security-guide/2/2/5/10

²⁹⁹ Services Australia (2022) 'Your relationship status' (viewed on 25 March 2022) https://www.servicesaustralia.gov.au/yourrelationship-status?context=22151

chapter, one element of individualisation is the payment unit³⁰⁰ (which may not be the same as the resource unit, i.e. the unit whose assets and resources are taken into consideration in assessing eligibility for means-tested welfare). Even if the household is the resource unit, the payment unit may be the individual. This is the case under UC, although the individual is paid on behalf of the household, leading to concerns around independent income and financial abuse described in Chapter 3. One policy option widely discussed is splitting UC payments by default or making it easier for claimants to choose to do so.

Split payments would mitigate some of the issues described in this report, such as unequal access to income from benefits.³⁰¹ If split payments were the default, this would reduce the potential risks associated with domestic abuse survivors requesting APAs.³⁰³ Introducing new terminology – for instance, 'separate payments' rather than 'split payments' - could help to distinguish a new system, in which split payments are the default or widely used, from the existing system, in which they are an APA to be considered in exceptional circumstances (abuse or financial mismanagement).304

While single payment is the default in England and Wales, a different approach is taken in some of the devolved nations. In Northern Ireland, couples can choose whether to receive UC into a single account or split equally between two bank accounts. However, take-up of split payments in Northern Ireland has been extremely low. 305 A consultation by the Scottish government found broad support for split payments; three guarters (76%) of responses to the consultation 306 supported making this the default. 307 Following the Social Security (Scotland) Bill 2018, split payments are the default, but claimants can opt for a single payment if they prefer. 308 Qualitative research suggests that some UC claimants in England and Wales would prefer a split payment system. 309

If a split payment system becomes the norm (or a more widely used option), this raises questions about how the award should be split across the two partners. 310 There are different approaches available to splitting payments, and each has advantages and disadvantages:

³⁰⁰ Millar, J (2004) 'Squaring the circle? Means testing and individualisation in the UK and Australia', Social Policy and Society, 3

 $^{^{&#}x27;}$ Griffiths, R (2017) 'No love on the dole: the influence of the UK means-tested welfare system on partnering and family structure', Journal of Social Policy, 46 (3), 543-561

³⁰² Howard, M (2018) 'Universal credit and financial abuse: making the links', London: Women's Budget Group

³⁰³ Howard, M (2018) 'Universal credit and financial abuse: making the links', London: Women's Budget Group 304 Howard, M (2018) 'Universal credit and financial abuse: making the links', London: Women's Budget Group

³⁰⁵ UK Parliament (2019) 'Welfare policy in Northern Ireland' (viewed on 25 March 2022) https://publications.parliament.uk/pa/cm201719/cmselect/cmniaf/2100/210004.htm#:~:text=In%20Northern%20Ireland%2C%20 a%20couple,claims%20making%20use%20of%20them.

306 The consultation received 100 responses, 70 of which were from organisations and the remaining 30 of which were from

³⁰⁷ Scottish Government (2022) 'Universal credit: split payments' (viewed on 25 March 2022)

https://www.gov.scot/binaries/content/documents/govscot/publications/foi-eir-release/2018/05/foi-18-01007/documents/foi-18-01007/document 01007-paper-shared-stakeholders-prior-15-december-meeting-pdf/foi-18-01007-paper-shared-stakeholders-prior-15-decembermeeting-pdf/govscot%3Adocument/FOI-18-01007%2B-

^{%2}BPaper%2Bshared%2Bwith%2Bstakeholders%2Bprior%2Bto%2B15%2BDecember%2Bmeeting.pdf

³⁰⁸ Howard, M (2018) 'Universal credit and financial abuse: making the links', London: Women's Budget Group

³⁰⁹ Griffiths, R, Wood, M Bennett, F and Millar, J (2020) 'Uncharted territory: universal credit, couples and money'

³¹⁰ Howard, M (2018) 'Universal credit and financial abuse: making the links', London: Women's Budget Group

- Using a percentage approach: This can be either a 50/50 split or weighted towards one partner. An equal split sends a clear message about equality but may be less appropriate in circumstances where the resources and responsibilities of the two partners differ;311 this approach may also raise difficulties in situations where, for instance, one partner's earnings increase and the other partner's benefit decreases as a result.
- Directing certain elements e.g. the child element to one partner (the lead carer): This would help to ensure that payments intended for children are spent on them. 312 However, not all couples are comfortable with the notion of a lead carer, viewing themselves as equal co-parents. 313 This principle could be extended to other elements of UC, for instance payments related to limited work capacity.
- Allowing the couple to decide for themselves how to split the payment: Allowing claimants to decide on the payment approach creates greater flexibility in adapting to individual preferences and circumstances but could be problematic in the context of abusive or coercive relationships.

Among UC claimants who preferred split payments, views differed on the best way to approach this.314 Some people felt that equal payments for both partners would be best, whereas others - most commonly women with children - felt that this would disadvantage the partner who took on a greater share of the caring responsibilities.³¹⁵

Allow greater flexibility in deciding who should be considered a couple household

If the household is retained as the unit of assessment and payment continues to be made to one partner on behalf of the household under UC, then scope for policy reform is more limited. However, some suggestions for reform relate to the process of deciding whether or not two people are in a relationship (and therefore subject to joint assessment), including introducing a transition period, trusting claimants to define their own relationship status and allowing decision makers greater discretion.

A transition period might help couples to decide if they want to undergo joint assessment together

Introducing a transition period (for instance, 6 to 12 months) where couples are not obligated to undergo joint assessment could help to mitigate the 'all or nothing' quality³¹⁶ to joint assessment for UC.³¹⁷ ³¹⁸ A transition period would enable couples to make a more informed decision about whether they want to form a joint household.

³¹¹ Howard, M (2018) 'Universal credit and financial abuse: making the links', London: Women's Budget Group

³¹² Howard, M (2018) 'Universal credit and financial abuse: making the links', London: Women's Budget Group

Toward, M. (2010) Gilversal credit and illiaridal abase. Hailing the limits, periodic volumes and money's foriffiths, R, Wood, M Bennett, F and Millar, J (2020) 'Uncharted territory: universal credit, couples and money' 315 Griffiths, R, Wood, M Bennett, F and Millar, J (2020) 'Uncharted territory: universal credit, couples and money' 315 Griffiths, R, Wood, M Bennett, F and Millar, J (2020) 'Uncharted territory: universal credit, couples and money'

³¹⁶ Bennett, F and Sung, S (2013), 'Gender implications of UK welfare reform and government equality duties: evidence from qualitative studies', Oñati Socio-Legal Series, 3 (7), 1202-1221

³¹⁷ Griffiths, R (2017) 'No love on the dole: the influence of the UK means-tested welfare system on partnering and family structure', Journal of Social Policy, 46 (3), 543-561

³¹⁸ Griffiths, R (2016) 'No love on the dole: the influence of the UK means-tested welfare system on partnering and family structure', PhD thesis

However, wider issues of joint assessment, such as lack of access to independent income, would be deferred rather than circumvented.³¹⁹ ³²⁰ A similar approach has been suggested in relation to OECD countries, such as New Zealand (see **Box 4.3**), facing similar challenges to the UK.

Box 4.3: International example: New Zealand

There are parallels between UK and New Zealand benefit systems in terms of their treatment of partnered and unpartnered claimants. Living together fraud (LTF) accounts for around one third of prosecutions for welfare fraud in New Zealand. 321 as in the UK, the welfare system in New Zealand relies heavily on means-testing at the household level. 322 323 In New Zealand, means-tested benefits (e.g. Supported Living Payment, Sole Parent Support) are paid at a higher rate for single adults with children compared with those who are married, in a civil union or in 'a relationship in the nature of marriage'. 324 This reflects the economies of scale associated with living with a partner, although commentators have pointed out that this also applies to other forms of co-residence. 325 A couple rate also applies to benefits in New Zealand, but only a small proportion of benefit claimants in New Zealand (<10%) are from couple households.

It has been suggested that the benefits system in New Zealand relies on outdated assumptions about financial dependence in relationships, assuming that income from benefits is shared (equally) when evidence suggests this is frequently not the case. 326 327 328 An assumption is made that a new partner will take responsibility for caring and providing for dependent children in the household, which may not align with preferences and behaviour. 329 330

The government in New Zealand takes into consideration a range of factors when deciding whether two people are in a relationship: the level of commitment in a relationship and the presence of financial dependence, as well as other factors, such as living together at the same address or frequently staying overnight, shared responsibilities (including childcare), shared bank accounts or credit cards, joint household bills, emotional

³¹⁹ Griffiths, R (2017) 'No love on the dole: the influence of the UK means-tested welfare system on partnering and family structure', Journal of Social Policy, 46 (3), 543-561

³²⁰ Griffiths, R (2016) 'No love on the dole: the influence of the UK means-tested welfare system on partnering and family structure', PhD thesis

³²¹ Ministry of Social Development (2013) 'Tackling welfare fraud and welfare debt recovery: regulatory impact statement', Wellington: Ministry of Social Development (viewed on 25 March 2022)

https://www.treasury.govt.nz/publications/risa/regulatory-impact-statement-tackling-welfare-fraud-and-welfare-debt-recovery

322 Eligibility for the following benefits is based on household income: New Zealand Superannuation, Student Allowance,
Accommodation Supplement and Childcare and Out-of-School care subsidies, Temporary Additional Supplement, Working for
Families tax credits, Winter Energy Payment; Fletcher, M (2018) 'Individualising entitlements in New Zealand's benefit and
social assistance schemes: a report prepared for Superu' (viewed on 25 March 2022)
https://thehub.swa.govt.nz/assets/Uploads/NEW-Individualisation-of-benefits-FINAL.pdf

323 Fletcher, M (2018) 'Individualising entitlements in New Zealand's benefit and social assistance schemes: a report prepared

³²³ Fletcher, M (2018) 'Individualising entitlements in New Zealand's benefit and social assistance schemes: a report prepared for Superu' (viewed on 25 March 2022) https://thehub.swa.govt.nz/assets/Uploads/NEW-Individualisation-of-benefits-FINAL.pdf
³²⁴ Healey, O and Curtin, J (2019) 'Relationship status and the welfare system in Aotearoa New Zealand', report prepared for the Peter McKenzie Project

³²⁵ Fletcher, M (2018) 'Individualising entitlements in New Zealand's benefit and social assistance schemes: a report prepared for Superu' (viewed on 25 March 2022) https://thehub.swa.govt.nz/assets/Uploads/NEW-Individualisation-of-benefits-FINAL.pdf
³²⁶ St John, S, MacLennan, C, Anderson, H and Fountain, R (2014) 'The complexities of "relationship" in the welfare system and the consequences for children', Auckland: Child Poverty Action Group

³²⁷ Fletcher, M (2018) 'Individualising entitlements in New Zealand's benefit and social assistance schemes: a report prepared for Superu' (viewed on 25 March 2022) https://thehub.swa.govt.nz/assets/Uploads/NEW-Individualisation-of-benefits-FINAL.pdf
³²⁸ Healey, O and Curtin, J (2019) 'Relationship status and the welfare system in Aotearoa New Zealand', report prepared for the Peter McKenzie Project 2019.

³²⁹ Fletcher, M (2018) 'Individualising entitlements in New Zealand's benefit and social assistance schemes: a report prepared for Superu' (viewed on 25 March 2022) https://thehub.swa.govt.nz/assets/Uploads/NEW-Individualisation-of-benefits-FINAL.pdf
³³⁰ Healey, O and Curtin, J (2019) 'Relationship status and the welfare system in Aotearoa New Zealand', report prepared for the Peter McKenzie Project

support and public recognition of the relationship.³³¹ Critics have described this as "an arbitrary checklist", ³³² resulting in a lack of clarity about how relationships will be assessed and evaluated. ³³³ ³³⁴ This lack of clarity about decision making may contribute to LTFE. ³³⁵ There is also a certain amount of subjectivity involved in making assessments about relationship status. ³³⁶

It has been argued that a clearer definition of the distinction between partnered and single people is needed, enabling more effective and consistent decision making from government agencies and offering claimants greater clarity on the process.³³⁷ In 2013, a 'relationship status verification' procedure was introduced, requiring claimants to ask another adult (non-family member) to verify that they are not³³⁸ in a relationship.³³⁹ There is a lack of research on the impact of this policy and the impact it has on claimants (or potential claimants). Accusations of LTF are generally made by concerned neighbours or acquaintances, but only a small proportion (2 to 5%) result in prosecutions.³⁴⁰ The process of investigating LTF in New Zealand has been described as "protracted and intimidating".³⁴¹ Penalties (repayments or imprisonment) are harsh compared with such offences as tax evasion,³⁴² ³⁴³ and this has implications for child welfare and child poverty.³⁴⁴

Commentators have argued that the welfare system in New Zealand discourages (re)partnering, 345 346 347 echoing arguments made about the benefits system in the UK (see Chapter 3). Benefit claimants may avoid entering a new relationship while claiming benefits for fear of prosecution and imprisonment. 348 With parallels to the UK, claimants who are in unstable or unsupportive relationships face challenges, as do those with dependent children as they may fear that relaying on a partner rather than the state will provide a less generous or stable income for their family. 349

³³¹ Healey, O and Curtin, J (2019) 'Relationship status and the welfare system in Aotearoa New Zealand', report prepared for the Peter McKenzie Project

³³² Healey, O and Curtin, J (2019) 'Relationship status and the welfare system in Aotearoa New Zealand', report prepared for the Peter McKenzie Project, page 11

³³³ Fletcher, M (2018) 'Individualising entitlements in New Zealand's benefit and social assistance schemes: a report prepared for Superu' (viewed on 25 March 2022) https://thehub.swa.govt.nz/assets/Uploads/NEW-Individualisation-of-benefits-FINAL.pdf
334 Healey, O and Curtin, J (2019) 'Relationship status and the welfare system in Aotearoa New Zealand', report prepared for the Peter McKenzie Project

³³⁵ Fletcher, M (2018) 'Individualising entitlements in New Zealand's benefit and social assistance schemes: a report prepared for Superu' (viewed on 25 March 2022) https://thehub.swa.govt.nz/assets/Uploads/NEW-Individualisation-of-benefits-FINAL.pdf
³³⁶ Fletcher, M (2018) 'Individualising entitlements in New Zealand's benefit and social assistance schemes: a report prepared for Superu' (viewed on 25 March 2022) https://thehub.swa.govt.nz/assets/Uploads/NEW-Individualisation-of-benefits-FINAL.pdf
³³⁷ Fletcher, M (2018) 'Individualising entitlements in New Zealand's benefit and social assistance schemes: a report prepared for Superu' (viewed on 25 March 2022) https://thehub.swa.govt.nz/assets/Uploads/NEW-Individualisation-of-benefits-FINAL.pdf
³³⁸ Verification is not used to support the claim that two people are in a relationship.

³³⁹ St John, S, MacLennan, C, Anderson, H and Fountain, R (2014) 'The complexities of "relationship" in the welfare system and the consequences for children', Auckland: Child Poverty Action Group

³⁴⁰ Healey, O and Curtin, J (2019) 'Relationship status and the welfare system in Aotearoa New Zealand', report prepared for the Peter McKenzie Project

³⁴¹ St John, S, MacLennan, C, Anderson, H and Fountain, R (2014) 'The complexities of "relationship" in the welfare system and the consequences for children', Auckland: Child Poverty Action Group

³⁴² Marriott, L (2018) 'Governing the poor: evidence from New Zealand's tax and welfare systems', Journal of New Zealand Studies, 27, 110-129

³⁴³ Marriott, L (2017) 'The construction of crime: the presumption of blue-collar guilt and white-collar innocence', Social Policy and Society, 16 (2), 237-251

³⁴⁴ St John, S, MacLennan, C, Anderson, H and Fountain, R (2014) 'The complexities of "relationship" in the welfare system and the consequences for children', Auckland: Child Poverty Action Group

³⁴⁵ St John, S, MacLennan, C, Anderson, H and Fountain, R (2014) 'The complexities of "relationship" in the welfare system and the consequences for children', Auckland: Child Poverty Action Group

³⁴⁶ Fletcher, M (2018) 'Individualising entitlements in New Zealand's benefit and social assistance schemes: a report prepared for Superu' (viewed on 25 March 2022) https://thehub.swa.govt.nz/assets/Uploads/NEW-Individualisation-of-benefits-FINAL.pdf
³⁴⁷ Healey, O and Curtin, J (2019) 'Relationship status and the welfare system in Aotearoa New Zealand', report prepared for the Peter McKenzie Project

³⁴⁸ St John, S, MacLennan, C, Anderson, H and Fountain, R (2014) 'The complexities of "relationship" in the welfare system and the consequences for children', Auckland: Child Poverty Action Group

³⁴⁹ St John, S, MacLennan, C, Anderson, H and Fountain, R (2014) 'The complexities of "relationship" in the welfare system and the consequences for children', Auckland: Child Poverty Action Group

Reforms introduced in the Social Security (Fraud Measures and Debt Recovery) Amendment Act 2014 mean that the spouse or partner of someone convicted of LTF is themselves liable for prosecution or debt repayment if they knowingly benefited from the fraud or if they 'ought to have known' they were benefiting.³⁵⁰ These reforms were designed to enable fairer and more equitable accountability for LTF and to facilitate debt recovery.³⁵¹ Commentators have argued that these reforms are unduly harsh because partners are not held responsible for other financial offences, such as tax avoidance.³⁵²

In response to these issues, some commentators have suggested removing or reducing reliance on the couple-based unit of assessment, moving towards greater individualisation in the benefits system. 353 354 It has been argued that it would be possible to completely individualise the welfare system in New Zealand, removing the need for any kind of relationship test. 355 However, this would be a highly costly option. 356 Assuming household-level means-testing of welfare is retained, other suggestions include individualising certain elements of the welfare system (i.e. disassociating eligibility for certain benefits from a partner's income), 357 placing greater emphasis on co-residence, 358 allowing claimants to self-define when their relationship is 'in the nature of marriage' 359 and introducing a transition period where claimants can retain their benefit for a period of time after entering a new relationship. 360 361

Moving away from a 'checklist' approach could allow for greater nuance and diversity in what it means to be a couple

The process of assessing who is (and is not) in a couple relationship could be adjusted to move away from a 'checklist' approach. At the most extreme end, some have argued that the government should allow claimants to define for themselves whether they are part of a couple or living in a shared household. ³⁶² In the view of some commentators, the government should have more trust in people to share truthful information about their circumstances. ³⁶³ One interviewee described the government's lack of trust in people to tell the truth about their living circumstances as "a huge underestimation of

³⁵⁰ Marriott, L (2017) 'The construction of crime: the presumption of blue-collar guilt and white-collar innocence', Social Policy and Society, 16 (2), 237-251

³⁵¹ Ministry of Social Development (2013) 'Tackling welfare fraud and welfare debt recovery: regulatory impact statement', Wellington: Ministry of Social Development' (viewed on 25 March 2022) https://www.treas.urv.govt.nz/publications/risa/regulatory-impact-statement-tackling-welfare-fraud-and-welf

https://www.treasury.govt.nz/publications/risa/regulatory-impact-statement-tackling-welfare-fraud-and-welfare-debt-recovery 352 Marriott, L (2017) 'The construction of crime: the presumption of blue-collar guilt and white-collar innocence', Social Policy and Society, 16 (2), 237-251

³⁵³ St John, S, MacLennan, C, Anderson, H and Fountain, R (2014) 'The complexities of "relationship" in the welfare system and the consequences for children', Auckland: Child Poverty Action Group

³⁵⁴ Fletcher, M (2018) 'Individualising entitlements in New Zealand's benefit and social assistance schemes: a report prepared for Superu' (viewed on 25 March 2022) https://thehub.swa.govt.nz/assets/Uploads/NEW-Individualisation-of-benefits-FINAL.pdf
³⁵⁵ Fletcher, M (2018) 'Individualising entitlements in New Zealand's benefit and social assistance schemes: a report prepared for Superu' (viewed on 25 March 2022) https://thehub.swa.govt.nz/assets/Uploads/NEW-Individualisation-of-benefits-FINAL.pdf
³⁵⁷ Fletcher, M (2018) 'Individualising entitlements in New Zealand's benefit and social assistance schemes: a report prepared for Superu' (viewed on 25 March 2022) https://thehub.swa.govt.nz/assets/Uploads/NEW-Individualisation-of-benefits-FINAL.pdf
³⁵⁸ Fletcher, M (2018) 'Individualising entitlements in New Zealand's benefit and social assistance schemes: a report prepared for Superu' (viewed on 25 March 2022) https://thehub.swa.govt.nz/assets/Uploads/NEW-Individualisation-of-benefits-FINAL.pdf
³⁵⁹ Healey, O and Curtin, J (2019) 'Relationship status and the welfare system in Aotearoa New Zealand', report prepared for the Peter McKenzie Project

³⁶⁰ Fletcher, M (2018) 'Individualising entitlements in New Zealand's benefit and social assistance schemes: a report prepared for Superu' (viewed on 25 March 2022) https://thehub.swa.govt.nz/assets/Uploads/NEW-Individualisation-of-benefits-FINAL.pdf
³⁶¹ Healey, O and Curtin, J (2019) 'Relationship status and the welfare system in Aotearoa New Zealand', report prepared for the Peter McKenzie Project

³⁶² Kelly, S (2007) 'Ruling on cohabitation: a critical study of the cohabitation rule in UK social security law', PhD thesis, University of Edinburgh (viewed on 25 March 2022) https://era.ed.ac.uk/handle/1842/29192

³⁶³ Kelly, S (2007) 'Ruling on cohabitation: a critical study of the cohabitation rule in UK social security law', PhD thesis, University of Edinburgh (viewed on 25 March 2022) https://era.ed.ac.uk/handle/1842/29192

people, of the public". Another interviewee observed that placing greater trust in claimants might be mutually reinforcing, i.e. claimants may respond with greater trust and honesty:

"I think it would be quite a useful thing to do [placing greater trust in claimants] and I think it would send quite a good signal to the person concerned, or the couple concerned, that you were really trying to be helpful and give them, and I think it would be trust, being forwarded to them, and they hopefully would respond and would forward trust and honestly back to you."

Allowing decision makers greater discretion could allow LTAMC assessments to take into consideration a broader range of factors. As argued by some sources³⁶⁴ and interviewees, allowing decision makers greater discretion would allow them to get to know an individual or couple better and to develop an in-depth understanding of their situation. This could reduce the likelihood of couples being misclassified, as well as enabling decision makers to be more responsive to such factors as the risk of domestic violence. As one interviewee explained:

"I think one thing that's kind of stuck with me from looking at different income support systems is that [on one hand] you can have an approach that's quite bureaucratised, which is the UK approach. So we have a set of rules and we try and apply them in the same way to everyone. And [on the other hand] you can have something that's closer maybe to some of the Nordic countries where they have much more discretion, right? The manager gets to know the person much better, has fewer people to deal with. They try to understand their situation and ... the goal is not just to give them some money, but to try and help them achieve some kind of financial independence, try to help them sustain themselves financially. What works for one person might not necessarily work for another".

However, discretion in the welfare system is a divisive issue, and other interviewees argued against it. A system with greater discretion is more costly to implement and leaves greater room for bias and discrimination. In the words of one expert interviewed:

"It's too easy for discretion to actually be misused or become racist or become personalised or whatever, so you happen to strike someone who's pretty strict on exercising the discretion or you happen to look like the 'wrong sort of person', or you don't appear polite enough or whatever and you pay the price."

Discussion

There are compelling arguments for greater individualisation in the benefits system, not least because the less reliant the benefit system is on the household as the unit of assessment, the more limited the scope for LTFE. However, focusing on the household rather than the individual enables resources to be directed to those most at risk of experiencing financial hardship, and poverty is disproportionately concentrated in households comprised of an adult living without a partner (with or without dependent

³⁶⁴ Eardley, T (2013) 'Means-testing for social assistance: UK policy in an international perspective', in Coyle, D, Lunt, N, McLaverty, P and Sorensen, J (eds) Welfare and policy: issues and agendas, London: Taylor and Francis, page 58

children). Between the two extremes of a fully individualised and household-based approach lies a grey area comprised of a multitude of possible policy arrangements. Elements of individualisation may be introduced without abandoning the household as the unit of assessment, for instance by introducing individual allowances or making the individual the default payment unit for UC.

Defining what it means to be a couple or to live in a joint household is inherently complex, and some have argued for greater flexibility in how the LTAMC rule is applied. The application of the LTAMC rule in practice will inevitably assume financial support where there is none, and vice versa. There have been calls for more flexibility in decision making, allowing claimants to self-define their relationship status or giving decision makers greater discretion to take the individual's circumstances into account. However, these approaches are not without their limitations. Individuals may not be truthful about their circumstances (particularly if they stand to lose out financially), and greater discretion in decision making increases the risk of bias and discrimination. Another option for applying the LTAMC rule is to introduce a transition period for couples in new relationships, i.e. a period of a few months during which they can opt out of joint assessment. While a transition period delays rather than circumvents most of the issues associated with household means-testing, it enables claimants to test out the strength of the relationship and the reliability of their partner, allowing them to make a more informed choice about undergoing joint assessment.

This is a complex policy area, with no clear or easy solutions. Options for reform discussed in this chapter are all associated with advantages, disadvantages and tradeoffs. There is a lack of empirical research and policy evaluations in this area, and this limits our understanding of what works (or does not work) in preventing LTFE.

5. Conclusions

Drawing together the evidence on living together policy and LTFE for the first time, this report highlights limitations associated with the evidence base on this topic:

- Few research studies directly address or refer to LTFE, whether in the UK
 or in other OECD countries. Despite the lack of direct evidence, the reviewed
 literature points to certain mechanisms that may plausibly affect or contribute to
 LTFE, although it is important to note that in some cases these mechanisms
 have not be empirically tested.
- Literature in this area is predominantly comprised of small-scale, qualitative studies. While these studies generate rich data and valuable insights, no impact assessments of living together policy were identified from which to draw causal inferences. Conclusions about the effects of living together policy on claimant experiences and behaviour should therefore be taken as indicative rather than definitive.
- In some areas, links between living together policy and LTFE are theorised but not empirically tested or substantiated. For instance, there is a need for further research to explore whether joint assessment or single payment for UC contributes to financial and other forms of domestic abuse.

Despite these limitations, the available literature provides some insight into the social and political context in which LTFE is embedded and points to how policy change might be levered to create a welfare system where the risk of LTFE is lower. There is, however, a need for further research to substantiate the extent to which these factors have an effect on LTFE, as well as to evaluate the effect of policy reforms introduced in the UK and other OECD countries to address the issue.

The increasing instability and plurality of family forms may make it more complex to delineate the couple and identify the benefit unit. A growing number of people are rejecting marriage or delaying it until later in life. Cohabitation is on the rise, whether as an alternative or a precursor to marriage. Cohabiting partnerships are on average more unstable than marriages, although this may reflect differences in the characteristics of people who chose cohabitation relative to marriage. A growing number of couples are living apart together (i.e. in separate households), for a variety of reasons. Increasingly, society is comprised of a diversity of family forms: single-parent families, blended families, extended families, etc. It was not possible to identify any evidence to link these sociodemographic changes to LTFE. However, these changes may make the application of living together policy more complex, and they may call some of the assumptions on which it is based (for instance, about financial support) into question.

The configuration of the UK benefits system may discourage some people from living with a partner and could theoretically deter people from declaring a partner to the authorities. The couple rate may deter some claimants from living with a partner, particularly if it expected that they will be worse off financially. People may also avoid joint assessment with a partner as a means of protecting their financial

independence and autonomy. Research has highlighted the importance of financial independence to people on low incomes, particularly women. Claimants may not have (full) access to jointly assessed income from benefits, particularly if it is paid into a single bank account, as is the default under UC. These concerns are particularly important for claimants who have reasons to doubt the reliability of their partner – for instance if their partner is over-indebted; has a history of insecure employment; or has issues with drugs, alcohol or gambling – or who are in a new relationship. Undergoing joint assessment with a partner may be risky from the perspective of financial and other forms of domestic abuse, although further research is needed to substantiate this.

This is a complex policy area, with no clear or easy solutions. Different approaches are associated with advantages, disadvantages and trade-offs. LTFE ceases to exist if the household is no longer the unit of assessment. However, a fully 'individualised' benefits system would be costly and less effective at targeting resources at those most at risk of experiencing financial hardship. Steps may be taken towards individualisation without abandoning the household as the unit of assessment. In this regard, the UK might look to Australia's partially individualised welfare system for policy lessons. The Australian system relies on a partner income test rather than a couple income test – an individual allowance is applied before the partner's income is taken into consideration. Another form of individualisation would be to make split payments the default under UC or widen the circumstances in which these can be applied. However, this raises complex questions about how the award should be split across the two partners (50/50, reflecting roles and responsibilities or allowing couples to decide). The impact of the LTAMC rule on LTFE might be mitigated by allowing couples greater freedom, whether by introducing a transition period in which couples do not have to undergo joint assessment or by allowing claimants the autonomy to define their own relationship status.

Annex 1: Search protocol

This document outlines the databases, search terms, criteria and procedures used in Evidence Review 4 (ER4).

Objective of the review

The aim of this review (ER4) was to gather evidence on the UK's LTAMC policy,³⁶⁵ specifically: (a) how the LTAMC policy contributes to welfare fraud and error; (b) how this relates to contextual factors, such as changing social attitudes, gender relations and patterns of household formation; and (c) how the LTAMC policy compares with international examples from other OECD countries.

Box A1.1: Research questions

- 1. What are the prevailing attitudes and approaches to household formation in the UK and internationally (OECD countries)?
 - c. Do these attitudes impact on the dynamic cycle of household formation and break up?
 - d. Do these approaches impact welfare fraud and error rates?
- 2. How can a household or benefit unit be defined in social policy?
 - d. What is the criteria for a stable or unstable household unit in the UK?
 - e. What type of households are re-partnering in the UK?
 - f. How does this compare with international policy (OECD countries)? Does this impact on welfare fraud and error rates?
- 3. What is the relationship between household composition and household finances?
 - d. Are these shaped by socio-economic or geographical or age factors?
 - e. How has this changed over time?
 - f. How does this compare internationally (OECD countries)? Is this reflected in social policy?
- 4. What is the role of women in the household?
 - d. Do women want, need or seek financial independence from male partners?
 - e. Has this changed over time, and is this represented in UK and international social policy (OECD countries)?
 - f. How does this impact welfare fraud and error rates?
- 5. Does the living together policy affect partnering and cohabitation decisions? If so, how?

³⁶⁵ The LTAMC policy aims to ensure that unmarried couples are treated in the same way as married couples. The LTAMC definition enables officials to recognise which relationships are 'a couple' for the purpose of administering universal credit and other benefits. The term LTAMC is not defined in legislation. Decision makers must determine on the basis of available evidence whether the entire relationship of two people who are not married to each other is comparable to that of a couple who are married. The LTAMC definition is complex because it considers several different dimensions, not all of which have to be present. The first consideration in deciding whether two people are LTAMC is whether they are members of the same household. The household is not defined in legislation. It is a domestic environment containing the essentials of home life. To be members of the same household, two people should share a dwelling and live there regularly.

Overview of the approach

Two QSRs were conducted:

Evidence Review 4A covered patterns in household formation and the relationship between household type and financial status: RQ1, RQ1a, RQ3, RQ3a, RQ3b, RQ3c, RQ4, RQ4a, RQ4b, RQ5.

Evidence Review 4B covered how households are defined for the purposes of social policy and the implication of this for benefit fraud and error: RQ1b, RQ2, RQ2a, RQ2b, RQ2c, RQ3c, RQ4b, RQ4c, RQ5.

Steps followed as part of this review

Step 1: Identify and refine databases, search terms and inclusion and exclusion criteria

We carried out a targeted search of key data sources (Evidence Review 4A), as well as a structured search of **Web of Science** and **Google Scholar** (screening the first 30 results for each database)³⁶⁶ to identify relevant academic literature (Evidence Review 4A and Evidence Review 4B).

Targeted search

For Evidence Review 4A, we conducted a targeted search of key data sources (**Box A1.2**) to gather data on patterns and trends pertinent to the search questions.

Box A1.2: Data sources

Attitudes to household formulation

- o British Social Attitudes Survey (UK)³⁶⁷: attitudes to marriage
- o International Social Survey Programme (international)³⁶⁸: attitudes to family

• Patterns of household formation

- Eurostat (EU + UK): distribution of households by household type³⁶⁹
- Household composition and household finances
 - Eurostat (EU + UK): distribution of households by household type and income
- · The role of women in the household
 - British Social Attitudes Survey (UK): attitudes to gender roles and women's work outside the home
 - o ISSP (international): attitudes to gender roles

Structured search

The structured search for Evidence Review 4A and Evidence Review 4B used a Boolean search string to ensure the relevance of results (see **Table A1.1**). We conducted four separate

³⁶⁶ Due to the open nature of Google Scholar, it is necessary to place some restrictions on the number of results to be screened. Pilot searches indicate that limiting the screening exercise to the first 50 results should generate a sufficient number of relevant results, although we will assess this parameter as we conduct the search and update or adapt the approach as needed.

³⁶⁷ NatCen (####) British Social Attitudes 38 (viewed on 25 March 2022) https://www.bsa.natcen.ac.uk/

³⁶⁸ ISSP (2012) 'Family and changing gender roles IV' (viewed on 25 March 2022) https://www.gesis.org/en/issp/modules/issp-modules-by-topic/family-and-changing-gender-roles/2012

³⁶⁹ Eurostat (2022) 'Distribution of households by household type from 2003 onwards – EU-SILC survey [ilc_lvph02]' (viewed on 25 March 2022) https://appsso.eurostat.ec.europa.eu/nui/show.do?dataset=ilc_lvph02&lang=en

searches (see **Table A1.1**), repeating each twice, once for the UK and once for other OECD countries.³⁷⁰ We drew upon the search strings suggested in our proposal, refined in consultation with the DWP and our expert team, and tested we these strings for relevance.

Table A1.1: Search terms that we used in our search (Google Scholar and Web of Science)

	Web of Science	and Go	ogle Sch	olar	Web of Science	Google Scholar
	ER4A				("Australia" OR	
	("household type"				"Austria" OR	
	OR "household				"Belgium" OR	
	composition" OR				"Canada" OR "Chile"	
Dottowns	"lone parent" OR				OR "Colombia" OR	
Patterns of	"stable relationship"				"Costa Rica" OR	
	OR "marriage" OR			OR	"Czech*" OR	
household	"partnership				"Denmark" OR	
formation	decision*") AND				"Estonia" OR	("EU" or "Europe" or "OECD")
	("patterns OR				"Finland" OR "France"	
	"trends" OR				OR "Germany" OR	
	"changes")				"Greece" OR	
	("household	AND			"Hungary" OR	
	composition" OR		("UK")		"Iceland" OR "Ireland"	
	"household type"				OR "Israel" OR "Italy"	
Household	"lone parent") AND				OR "Japan" OR	
type and	("income" OR				"Korea" OR "Latvia"	
finances	"poverty" OR				OR "Lithuania" OR	
	"deprivation" OR "low				"Luxembourg" OR	
	income")				"Mexico" OR	
	ER4B				"Netherlands" OR	
Household					"New Zealand" OR	
as a	("household target*"				"Norway" OR "Poland"	
benefit	OR "benefit unit")				OR "Slovak*" OR	
unit	, , , , , , , , , , , , , , , , , , ,				"Slovenia" OR "Spain"	
Welfare	("benefit fraud" AND				OR "Sweden" OR	
fraud and	"living together" OR				"Turkey" OR "United	
error	"cohabit*)				States")	
J 01	223010 /					

Note: All searches were restricted to sources published between 2011 and 2021; geographical indicators differ because Google Scholar allows fewer search terms than Web of Science.

Step 2: Carry out the search

We conducted the full search (using the above parameters) and collected all sources (first 30 sources for each search).

Step 3: Remove duplicates, screen and select sources for the review

We removed duplicates that resulted from searches in multiple databases.

We screened titles and abstracts against inclusion or exclusion criteria (see **Table A1.2**) to confirm whether each source would be selected for full-text review.

³⁷⁰ Piloting the search terms suggested that some relevant sources for the UK may be missed from Google Scholar if we review only the first 30 results when we include the UK along with other countries.

Literature was screened by one researcher, with a sample screened also by a second researcher to ensure that inclusion or exclusion criteria were applied consistently. Up to 50 sources were included following screening.

Table A1.2: Inclusion and exclusion criteria

Inclusion criteria	Exclusion criteria
Academic articles and grey literature	Commentaries, editorials and features
Articles published in 2011 or later	Articles published before 2011
Articles relating to the UK or other OECD country	Articles publishes outside both the UK and the OECD
Articles published in English	Articles published in languages other than English

Step 4: Review full texts

We reviewed the full text of sources identified from the previous steps. We first reassessed the full text against inclusion or exclusion criteria to ensure their relevance and then extracted information relevant to the research questions.

To structure each review, we developed a data extraction tool (**Table A1.3**) to record information from the reviewed sources, including capturing the details of the source and the data needed to respond to research questions.

Table A1.3: Data extraction tool

Citation information		Full reference	
		URL	
		Authors	
		Publication date	
		Abstract	
		Publication type (book, journal article, report, survey etc.)	
		Geographic scope	
Research method		Methodology type (e.g. quantitative – primary data collection)	
		Methodology detail	
		Main outcome or indicator	
Volidity		Does the indicator capture the phenomenon we are interested in? – note	
	Validity	any concerns	
	Generalisability	Are the findings restricted to a specific population group? – note any	
Data		limitations	
quality	Reliability	Is there anything to suggest the results would not be replicated if the	
quanty		research were reproduced under the same conditions? – note any	
		concerns	
	Transparency	Is the method clear, including assumptions made? – note any concerns	
	Overall	Overall quality assessment (low, medium, high)	
		Attitudes to household formation and gender roles within the household	
Findings	Household formation	Patterns or trends in household formation	
		Factors affecting decisions about household formation	
		Relationship between household composition and finances (and mediating	
		factors, e.g. socio-economic or geographical or age)	
		Prevalence of LTFE (including change over time)	
	Living together	Variation across groups (including household types) and risk factors for	
	fraud and error	living together fraud and error	

		Factors contributing to LTFE
		Policy changes recommended (reducing LTFE)
	Defining the household for the purposes of social policy	Name of policy
		Definition of household or benefit unit
		Assessment criteria and decision-making process
		Debates or controversies
		Impact on welfare fraud and error
		Effect on household formation
		Other outcomes or impact or implication associated with policy
		Policy changes recommended (defining the household for the purposes of
		social policy)
		How and where was source identified (structured search or snowballing,
		database)
General	Citation	List relevant sources to follow up
	tracking	List relevant sources to follow up
		Exclude source (Y/N)
		Reason for excluding source
	Notes	Anything else relevant to add

We reviewed up to 50 sources in this way.

Step 5: Snowball search

We reviewed the bibliographies of studies identified for inclusion in this study to assess whether they reference other relevant studies (snowballing). We compiled a list of these studies and followed the same steps as detailed above to determine whether full-text review and data extraction were pertinent.

Annex 2: Interview topic guide

Introduction

1. To start us off, it would be great if you could introduce yourself and give a brief overview of your work and research in this area.

UK policy context (LTAMC)

The discussion will focus on how to define the household (or benefit unit) for the purposes of assessing eligibility for household-level benefits. I would first like to focus on **definitions of the household or benefit unit in UK social policy**.

2. What are the key challenges associated with defining the household or benefit unit in UK social policy?

Prompts

- What are the implications of this?
- To what extent and why are these challenges specific to the UK context?
 - 3. To the best of your knowledge, how does the Department for Work and Pensions (DWP) define living together as a household or benefit unit?

Prompts

- Who makes these decisions?
- What information is used to inform these decisions?
- What criteria are used to assess whether people are in a relationship or part of the same household?

I would now like to discuss some of the strengths and limitations of the LTAMC policy.

4. In your view, what are the main strengths and limitations of the LTAMC policy?

- What is working well about the LTAMC policy?
- What is working less well?
 - 5. What assumptions underpin the LTAMC policy? To what extent are these reasonable assumptions and why?

Prompts

- assumptions about **relationships:** commitment, fidelity or monogamy, stability, predictability, longevity, emotional bond, shared surname, sexual component
- assumptions about **financial dependence**: sharing resources, taking financial responsibility for one another
 - 6. How well aligned is the LTAMC policy with the reality of how people form domestic partnerships? What (if any) are the areas of discontent or misalignment?

Prompts

- stability: how frequently relationships begin and end
- regularity: how often a couple share a residence and how predictable this is
- definition: how clearly relationships are defined and articulated
- **financial arrangements:** if and how partners share financial resources and desire independence from one another
 - 7. How, if at all, have broader social and economic changes over time affected the relevance and impact of the LTAMC policy?

Prompts

- patterns of household formation and dissolution
- the relationship between household composition and household finances
- the role of women in the economy and society
- expectations around **financial (in)dependence** in relationships

Thinking now about the implications and consequences of the Living Together as a Married Couple (LTAMC) policy ...

8. What unexpected or unanticipated consequences might the LTAMC policy have?

- What are the implications of this?
 - 9. What consequences (if any) does the LTAMC policy have for how people make decisions regarding partnership and co-residence?

Prompts		

- forming and formalising a relationship
- sharing a residence all or some of the time
- sharing financial information with a partner
- making joint financial decisions
- dissolving a relationship or leaving a partner
- How (if at all) has this changed over time and why?

10. What consequences (if any) does the LTAMC policy have for women's equality and independence?

Prompts

- financial (in)dependence
- risk of domestic violence or ability to leave an abusive relationship
- risk of economic abuse
- How (if at all) has this changed over time and why?

11. What consequences (if any) does the LTAMC policy have for fraud and error in the welfare system?

Prompts

- the rate of fraud and error
- risk factors or groups associated with fraud and error
- How (if at all) has this changed over time and why?

12. What changes (if any) would you make to the LTAMC policy and why?

- What would be the implications of this change for ...?
 - the rate of welfare fraud and error
 - risk factors or groups affected by welfare fraud and error
 - decisions regarding partnership and co-residence
 - women's equality and independence

International policy context

Now thinking about how other OECD countries approach this issue ...

[The focus is on other OECD countries, but examples from non-OECD countries can be included if highly pertinent]

13. What different approaches are taken internationally to defining the household or benefit unit for the purposes of social policy?

Prompts

- country or countries
- policy name or description
- How does this policy or approach differ from the UK?

[For each policy or approach mentioned]

14. What are the main strengths and shortcomings of this policy or approach?

Prompts

- What is working well about this policy or approach?
- What is working less well?
- How does this compare to the UK?
 - 15. What assumptions underpin this policy or approach? To what extent are these reasonable assumptions and why?

- assumptions about **relationships:** commitment, fidelity or monogamy, stability, predictability, longevity, emotional bond, shared surname, sexual component
- assumptions about **finance dependence:** sharing resources, taking financial responsibility for one another
- How does this compare to the UK?
 - 16. What consequences (if any) does this policy or approach have for how people make decisions regarding partnership and co-residence?

Prompts	

- forming and formalising a relationship
- sharing a residence all or some of the time
- sharing financial information with a partner
- making joint financial decisions
- dissolving a relationship or leaving a partner
- How does this compare to the UK?

17. What consequences (if any) does this policy or approach have for women's equality and independence?

Prompts

- financial (in)dependence
- risk of domestic violence or ability to leave an abusive relationship
- risk of economic abuse
- How does this compare to the UK?

18. What consequences (if any) does this policy or approach have for fraud and error in the welfare system?

Prompts

- the **rate** of fraud and error
- risk factors or groups associated with fraud and error
- How does this compare to the UK?

19. What could the UK apply or learn from this/these approach(es)?

Prompts

- To what extent is this policy or approach (or elements of it) transferable to the UK context and why?
- What implications would it have if the UK took this approach?

Living together fraud and error

We have touched on the implications of defining the household or benefit unit for welfare fraud and error, and I would like to focus on this for the rest of the discussion.

20. How common is living together fraud (and error) in the UK?

Prompts

- To what extent is the true rate of living together fraud (and error) in the UK reflected in official statistics? Is it over- or under-reported and why?
- How (if at all) has the prevalence of living together fraud (and error) in the UK changed over time?

21. How does the rate of living together fraud (and error) in the UK compare to other OECD counties and why?

Prompts

• Which countries **perform well** in minimising the rate of living together fraud (and error)?

[For countries identified as good performers]

22. What is it about [country name] that reduces or minimises the rate of living together fraud (and error)?

Prompts

- policy factors definition of the household and assessment criteria, complexity of welfare system, reliance on targeting or means-testing, unit of targeting or meanstesting (individual, household), assessment process
- economic factors inequality, poverty or material deprivation
- **social or cultural factors** attitudes to relationships, patterns of household formation and dissolution, prevalence of different household types
- What could the UK learn from [country name]?

23. What are the key drivers contributing to living together fraud (and error) in the UK and internationally?

- How well understood are the drivers of living together fraud (and error) by research?
 And by and policymakers?
- How have the drivers of living together fraud (and error) changed over time and why?
- How does the UK compare to other countries and why?
- How important is the policy context, in particular the definition of the household or benefit unit?

24. To what extent is living together fraud intentional or deliberate, i.e. to what extent does it reflect error rather than fraud?

Prompts

- What makes you say that?
- What are the implications of this?

Conclusion/wrap-up

25. If you could change one thing to reduce the rate of living together fraud (and error) in the UK, what would it be and why?

- And if you could change one thing in relation to government policy (LTAMC), what would it be?
 - 26. Is there anything else that you would like to add that we haven't mentioned so far?
 - 27. Are you able to recommend anyone else with expertise in this area that we might interview as part of this study?