

Marine Management Organisation

South 7d Regional Fisheries Group

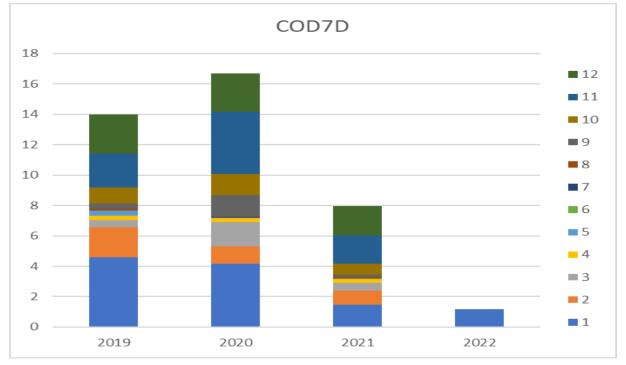
Quota Review

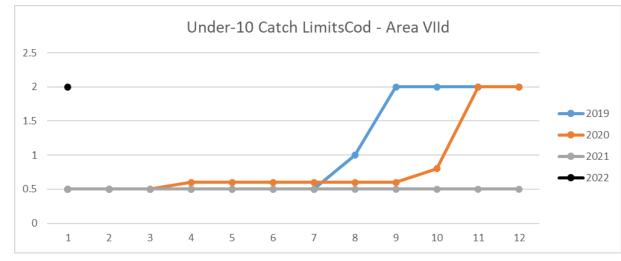
Katie James Dr Sarah Allison Edward Baker

...ambitious for our seas and coasts

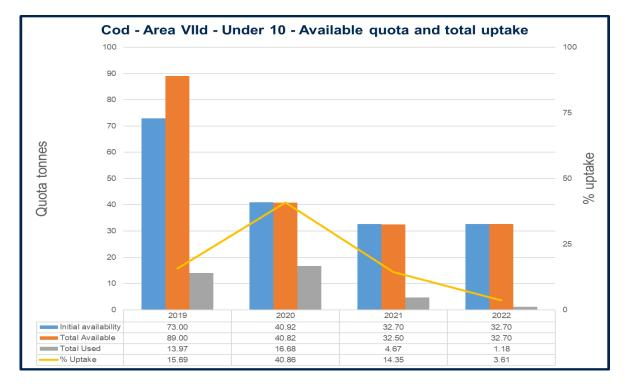


<u>Cod 7d</u>





These are provisional TACS and are yet to be confirmed



| Current Catch limit: | U10 = 2t |
|----------------------|------------------|
| | O10 = 1 t |
| Uptake to date | U10's = 1.18t |
| | O10's = 0.006t |
| Current availability | U10's = 32.7t |

52 U10 Vessels have landed 7D cod in 2022 so far top fisher landed 300kg – **O10s only 1 vessel landed 0.006t** No change to catch limits suggested

Plaice 7d & 7e



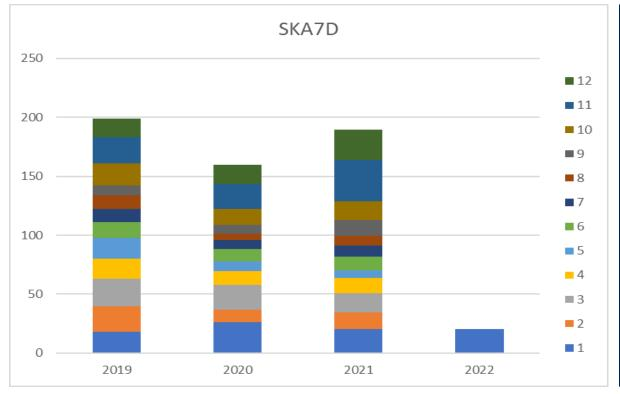


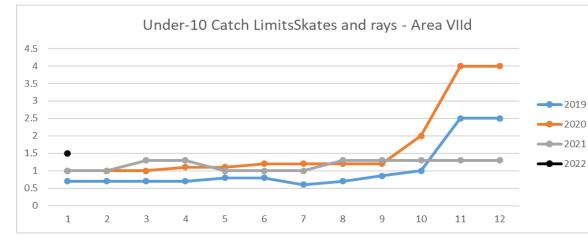
These are provisional TACS and are yet to be confirmed

Current Catch limit: U10 = 12t **010 = 8t** Uptake to date – U10's 8t **010's - 0.52t**

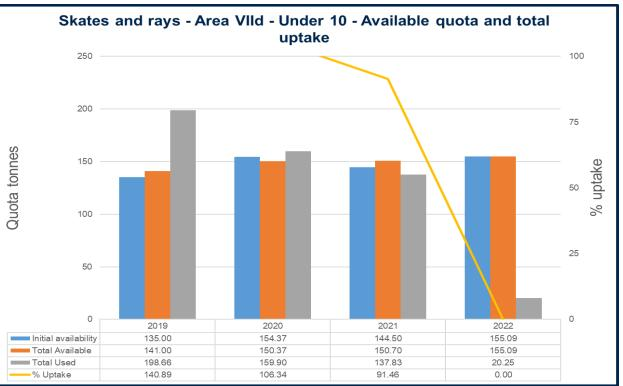
Current Quota allocation – U10 = **585.6t**

127 U10 vessel have landed PLE in 2022= 1t top fisher, 0.5t second highest fisher **11 O10 Vessels have landed PLE in 2022 = 0.14 and 0.13 top 2 highest fishers** No suggested changes to catch limits Skates & Rays 7d





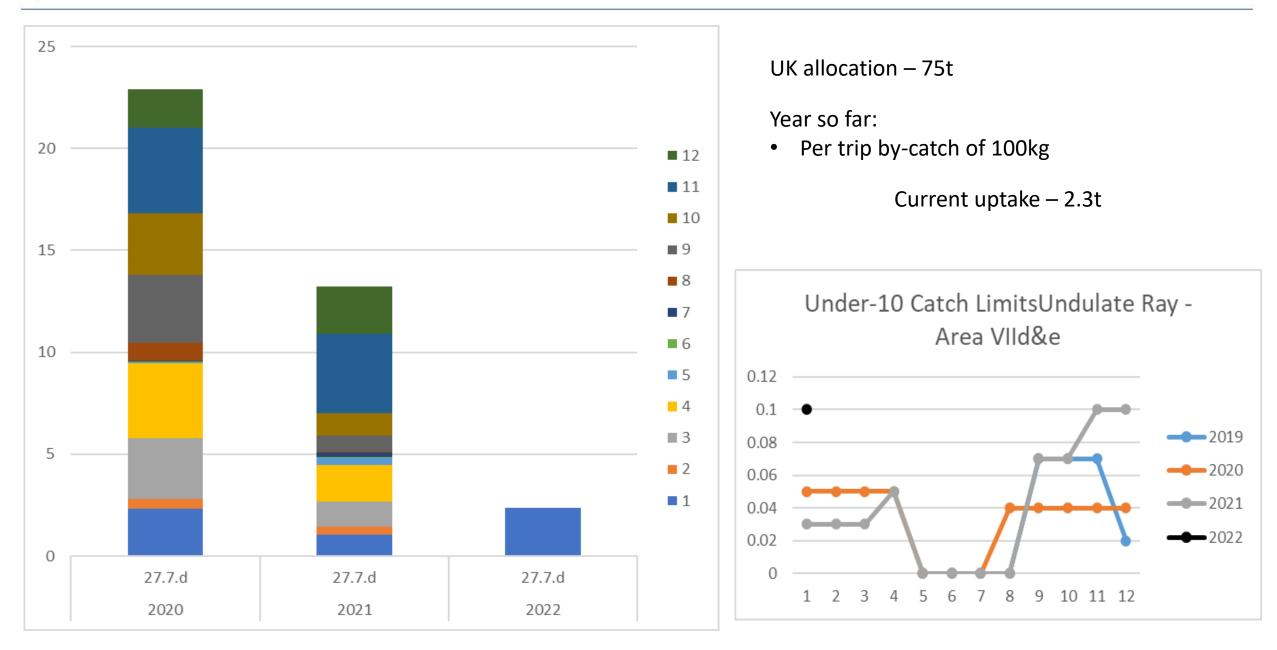
These are provisional TACS and are yet to be confirmed



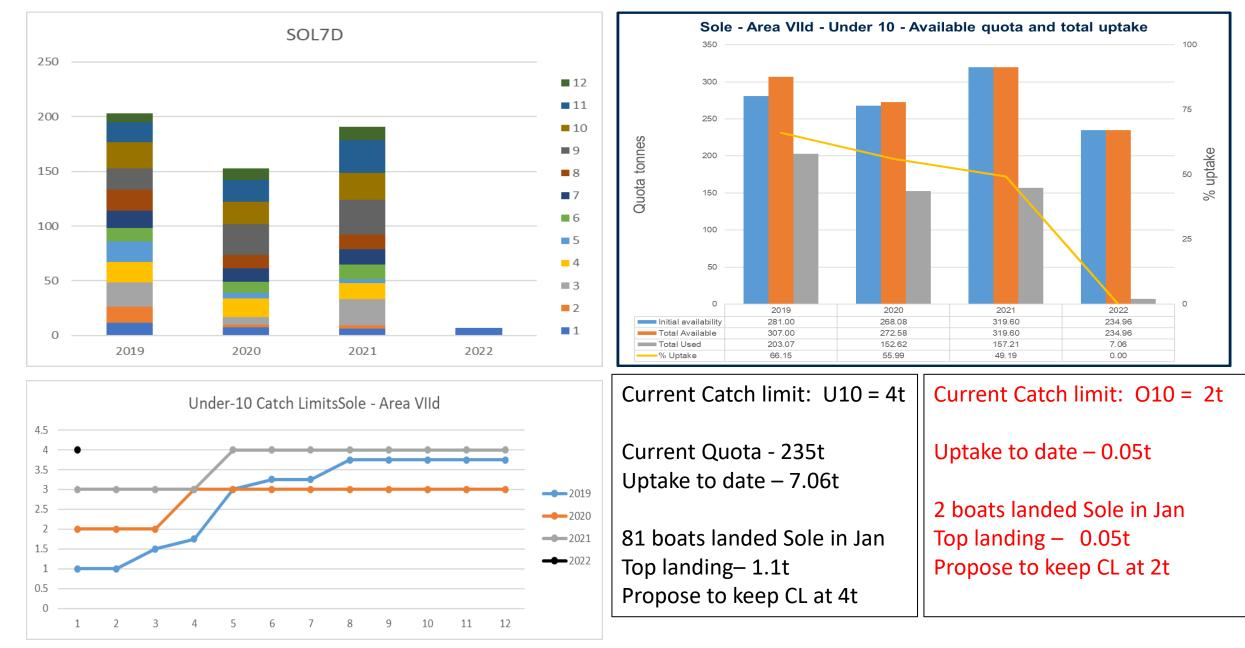
Current Catch limit: U10 = 1.5t O10's = 1t

Uptake to date – U10's 20.25t 010's = 0.24t

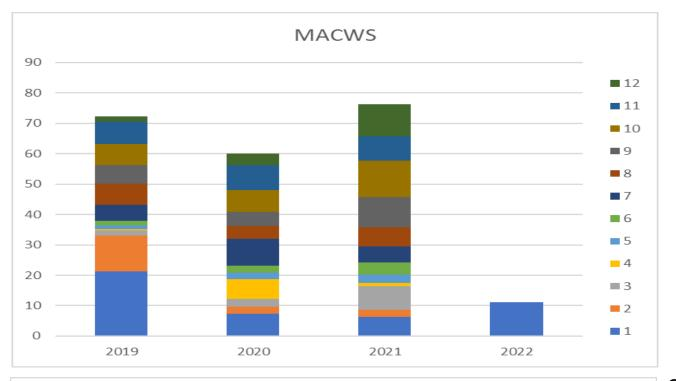
Current Quota allocation – U10's = 155t 78 U10 vessels have landed S&R in January top 3 fishers are over 1t **3 O10's vessels have landed S&R in January top fisher = 0.15** Do we need to reconsider the catch limits for U10's? Marine Management Organisation

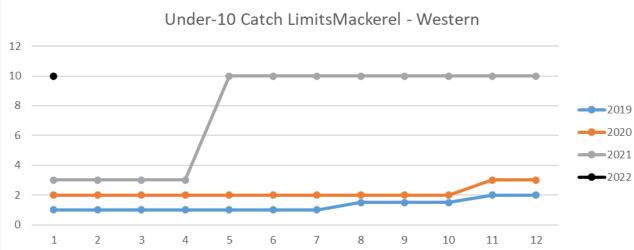


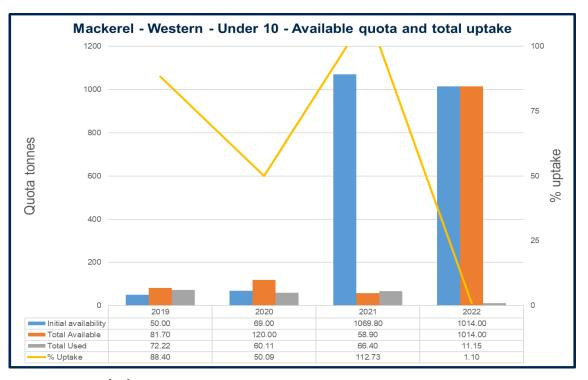
<u>Sole 7d</u>



Mackerel – Western





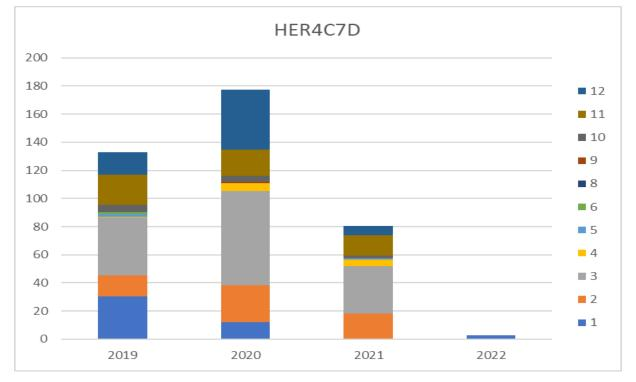


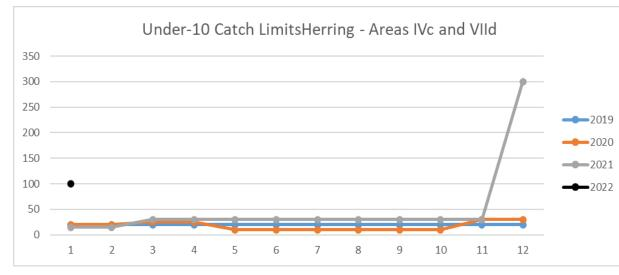
Current Catch limit: U10 = 10t **010 = 10t** Uptake to date – U10's = 11.15t **010's = 0.044t**

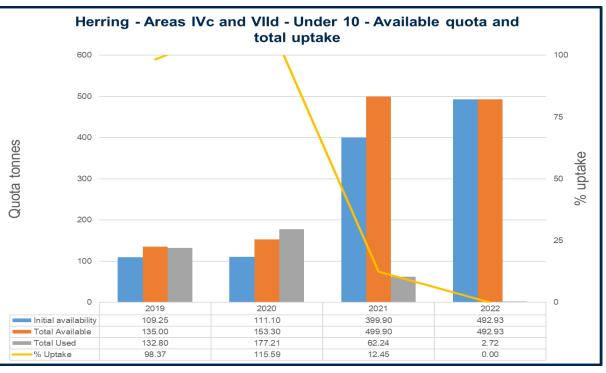
Current Quota allocation – U10's 1014t 58 U10 vessels landed Mackerel in January Top fisher – 2.04t

2 O10 vessels landed Mackerel in January Top Landing0.04t Propose to keep CL at 10t for both

Herring 4c/7d







Current Catch limit:U10 = 100tO10's = 75tUptake to date -U10's = 2.72tO10's = 0.003tCurrent Quota allocationU10's = 492.93t

20 U10 vessels landed Herring 4C & 7D in January **1 - O10 boat landed Herring in January** Not the uptake we were expecting – why? Propose to keep CL at U10's 100t & **O10's 75t**



<u>Useful Links</u>

l Organisation Uptake Statistics <u>https://www.gov.uk/government/statistical-data-sets/quota-use-statistics</u>

Catch limits

Management

Under-10m <u>https://www.gov.uk/government/publications/current-catch-limits-10-metres-and-under-pool</u> Over-10m <u>https://www.gov.uk/government/publications/current-catch-limits-over-10-metre-non-sector-pool</u>

Trading <u>https://www.gov.uk/government/publications/fishing-quota-trading-and-</u> <u>swaps</u>

Catch limit consultation (front page of MMO website during last 7-10 days of each month)

https://www.gov.uk/government/organisations/marine-managementorganisation

...ambitious for our seas and coasts

