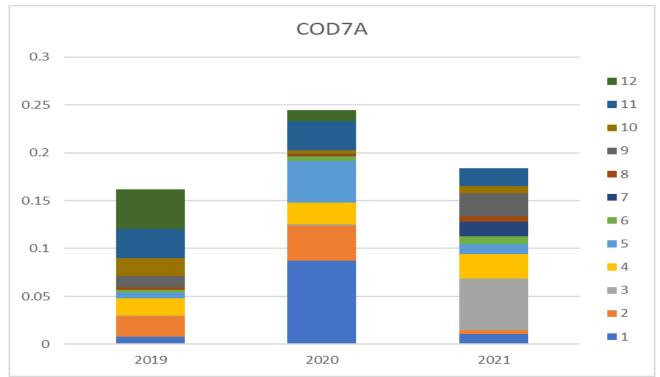


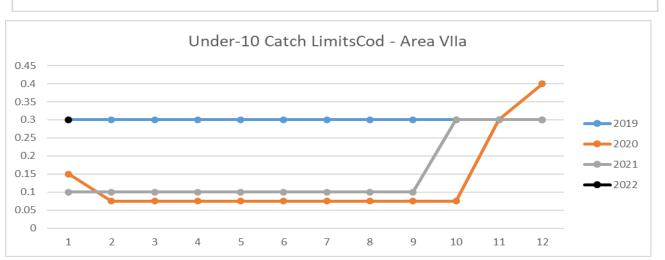
NW Quota Presentation

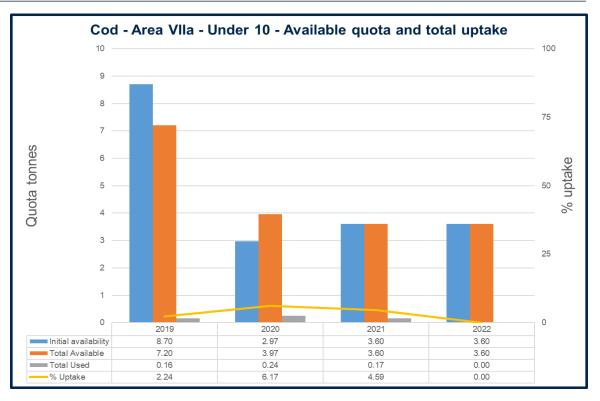
Katie James Dr Sarah Allison Edward Baker

...ambitious for our seas and coasts

Cod 7a





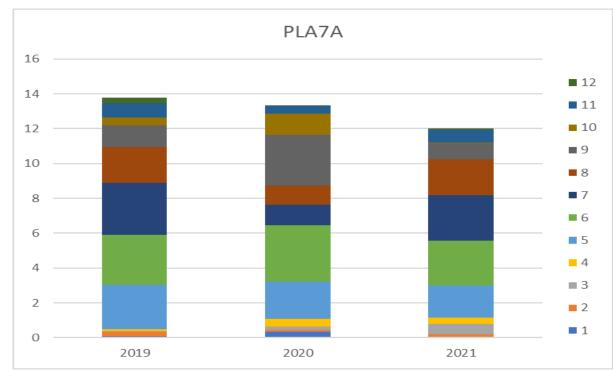


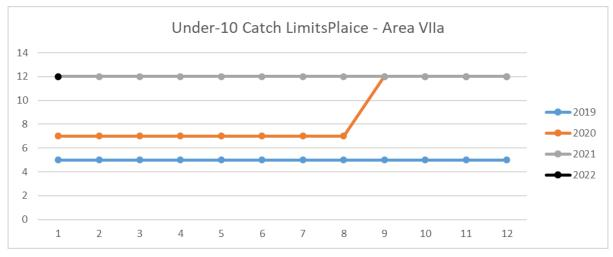
Catch Limit - U10 = 300kg Quarterly - O10 = 50kg Quarterly

Current Allocation -U10 = 3.6t- O10 = 0.1t

Current uptake - U10 = 0t - O10 = 0t

Plaice 7a





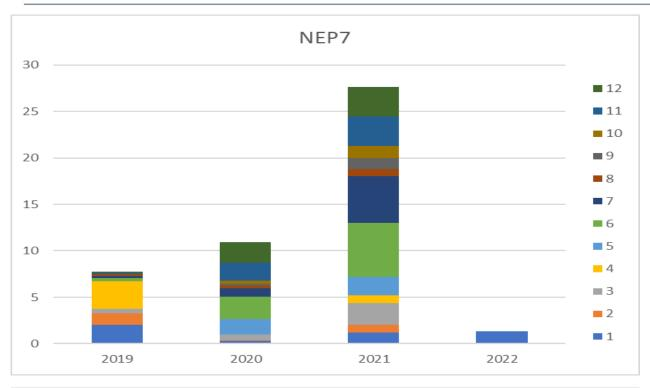


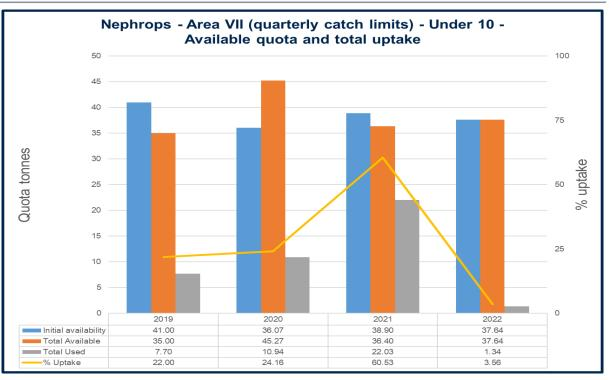
- U10 = 12t - O10 = 3t

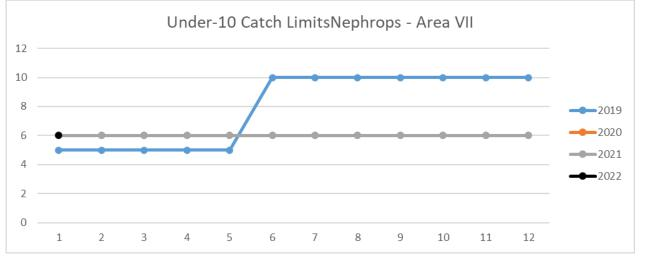
Current Allocation - U10 = 182.5t- O10 = 11.9t

Current Uptake -U10 = 0t- O10 = 0t

Nephrops 7







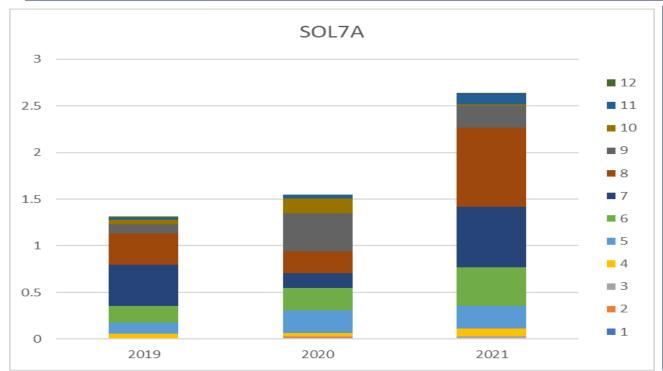
Current Allocation-
$$U10 = 37.64t$$

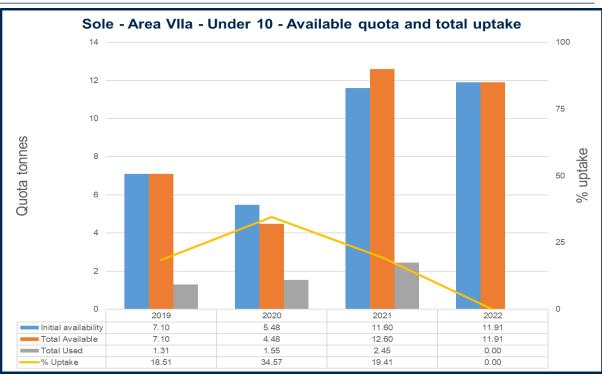
- $O10 = 13.4t$

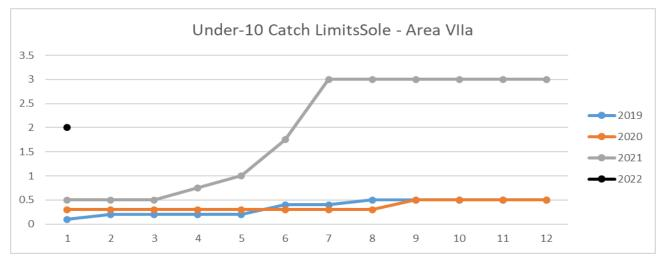
Current Uptake - U10 =
$$1.34t$$

O10 = $0.064t$

Sole 7a





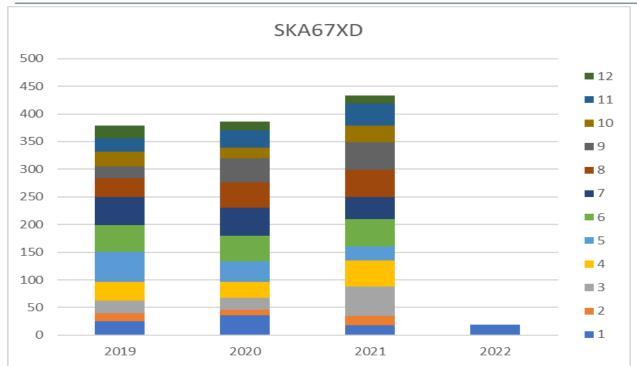


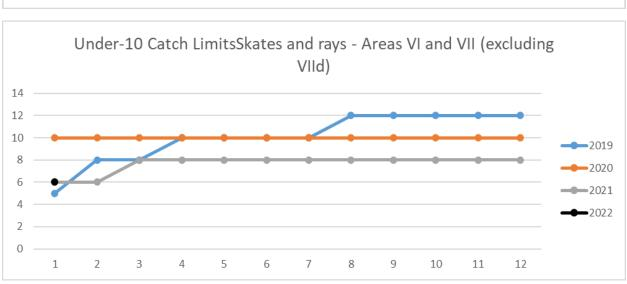
Catch limit
$$-U10 = 2t$$

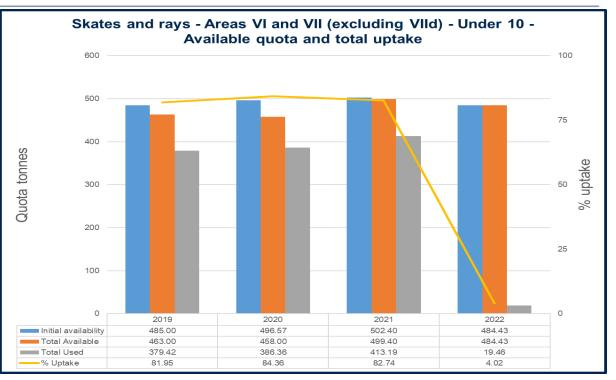
 $-O10 = 0.1t$
Current Allocation $-U10 = 11.91t$
 $-O10 = 0.8t$

We are actively swapped in 26t 7A sole for the fleet to utilise. Do catch limits need to go up in April?

Skates & Rays 6&7AKXD







Catch Limit - U10 = 6t

-010 = 15t

Current allocation – U10 = 484.4t

-010 = 93t

Current Uptake - U10 = 19.46t

-010 = 5.33t

82 U10 vessels landed in Jan – Top fisher 2.28t

9 O10 vessels landed in Jan - Top fisher 3.1t

Catch limits likely to come down in Feb for O10s



Useful Links

Uptake Statistics

https://www.gov.uk/government/statistical-data-sets/quota-use-statistics

Catch limits

Under-10m https://www.gov.uk/government/publications/current-catch-limits-10-metres-and-under-pool

Over-10m https://www.gov.uk/government/publications/current-catch-limits-over-10-metre-non-sector-pool

Trading

https://www.gov.uk/government/publications/fishing-quota-trading-andswaps

Catch limit consultation (front page of MMO website during last 7-10 days of each month)

https://www.gov.uk/government/organisations/marine-management-organisation

...ambitious for our seas and coasts





