

Supporting Families Programme evaluation 2015 to 2020

Department for Levelling Up, I Housing & Communities

Supporting Families programme 2015 to 2020:

£920M targeted at 400,000 families at risk:





Largest data linking exercise undertaken in HMG to date sharing administrative data from MoJ, DWP and DfE for over one million individuals. ONS undertook the linking.



Impact evaluation was quasi-experimental in design.

Propensity Score Matching (PSM) controlled for differences between families on the programme and a comparison group of families not on the programme. This allowed DLUHC to isolate the impact of the programme, and measure its effect on outcomes.

Methodology



Impact analysis findings fed into a Cost Benefit Analysis (CBA). The CBA applied unit costs to outcomes, multiplying these by the number of individuals or families calculated to have experienced each benefit (or disbenefit), as a result of the programme.

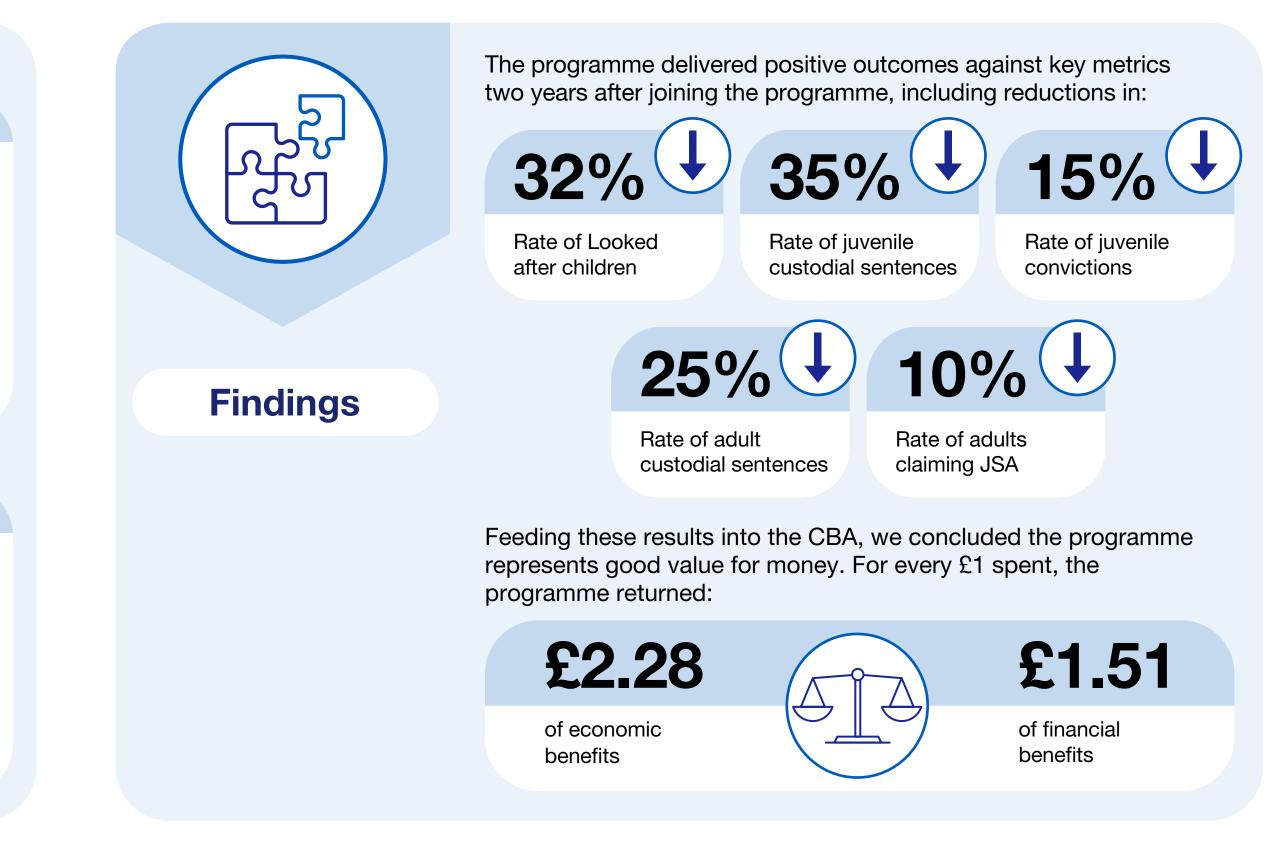


Process evaluation was

conducted to understand how the programme was implemented and adapted. Longitudinal research was conducted with key workers and families to understand their experience of the programme.

- Crime or anti-social behaviour
- Not attending school regularly
- Financial exclusion

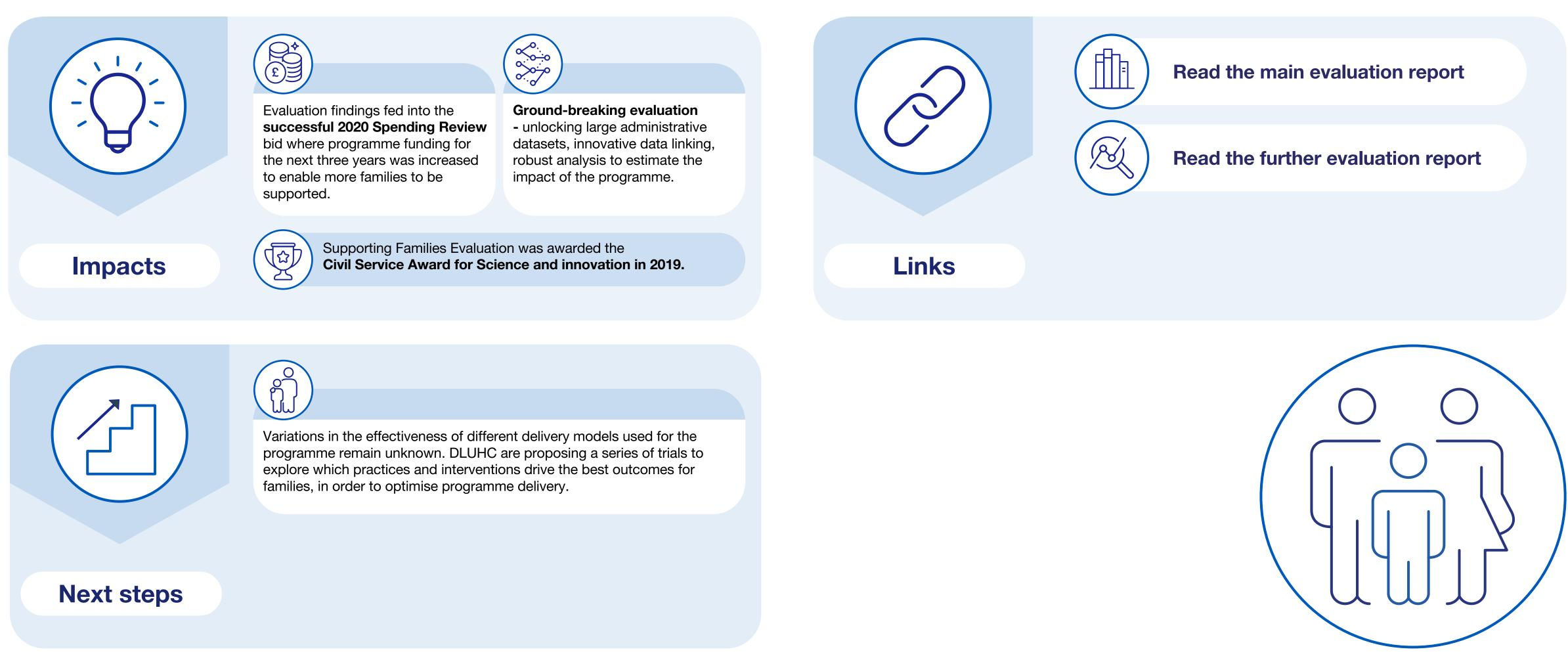
- Children needing help or with **Child Protection Plan**
- Domestic violence and abuse
- Health problems

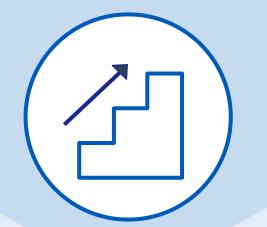














Supporting Families Programme evaluation 2015 to 2020

